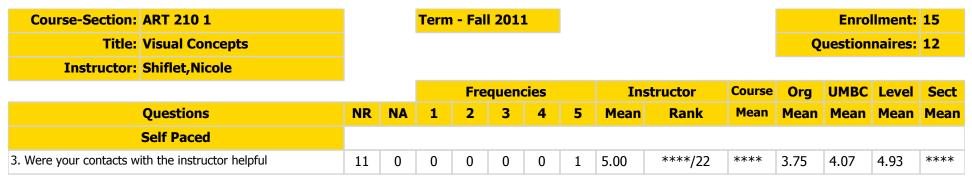
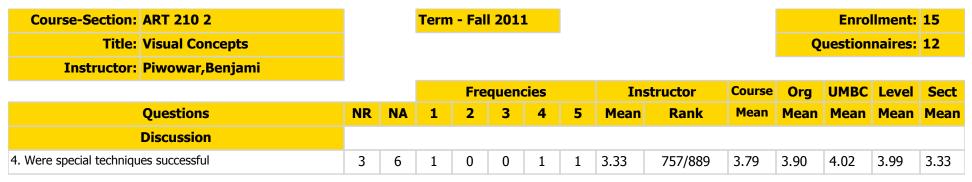
Course-Section:	ART 210 1			Term	- Fal	l 201	L						Enro	llment:	15
Title:	Visual Concepts											Q	uestion	naires:	12
Instructor:	Shiflet,Nicole														
					Fre	quen	cies		In	structor	Course	Org	UMBC	Level	Sect
	Questions	NR	NA	1	2	3	4	5	Mean	Rank	Mean	Mean	Mean	Mean	Mean
	General														
1. Did you gain new insi	ghts,skills from this course	0	0	2	2	3	3	2	3.08	1496/1520	3.82	4.32	4.31	4.36	3.08
2. Did the instructor mal	ke clear the expected goals	0	0	0	4	3	2	3	3.33	1420/1520	3.99	4.23	4.27	4.34	3.33
3. Did the exam question	ns reflect the expected goals	0	9	0	1	0	1	1	3.67	1136/1291	4.39	4.32	4.33	4.44	3.67
4. Did other evaluations	reflect the expected goals	0	1	1	2	2	3	3	3.45	1352/1483	4.10	4.21	4.23	4.28	3.45
5. Did assigned readings	s contribute to what you learned	0	6	1	0	3	1	1	3.17	1314/1417	3.36	3.73	4.08	4.14	3.17
6. Did written assignmer	nts contribute to what you learned	0	3	4	0	4	1	0	2.22	1395/1405	2.90	3.63	4.12	4.13	2.22
7. Was the grading system	em clearly explained	0	1	0	3	3	4	1	3.27	1395/1504	3.56	3.89	4.16	4.15	3.27
8. How many times was	class cancelled	0	0	0	0	0	4	8	4.67	956/1519	4.86	4.57	4.70	4.64	4.67
9. How would you grade	e the overall teaching effectiveness	0	0	1	1	3	6	1	3.42	1317/1495	3.92	4.09	4.11	4.16	3.42
	Lecture														
1. Were the instructor's	lectures well prepared	0	0	0	1	0	4	7	4.42	953/1459	4.28	4.41	4.47	4.52	4.42
2. Did the instructor see	m interested in the subject	0	0	0	0	2	5	5	4.25	1338/1460	4.49	4.78	4.74	4.80	4.25
3. Was lecture material	presented and explained clearly	0	0	0	3	1	4	4	3.75	1241/1455	3.98	4.31	4.32	4.39	3.75
4. Did the lectures contr	ibute to what you learned	0	0	0	2	3	2	5	3.83	1203/1456	4.00	4.29	4.34	4.46	3.83
5. Did audiovisual techni	iques enhance your understanding	0	0	0	1	3	4	4	3.92	819/1316	3.99	4.40	4.03	4.18	3.92
	Discussion									·					
1. Did class discussions	contribute to what you learned	0	0	0	1	4	6	1	3.58	1028/1243	3.85	4.09	4.17	4.22	3.58
2. Were all students acti	vely encouraged to participate	0	0	0	0	5	3	4	3.92	982/1241	4.32	4.35	4.33	4.38	3.92
3. Did the instructor enc	ourage fair and open discussion	0	0	0	1	3	2	6	4.08	923/1236	4.27	4.50	4.40	4.45	4.08
4. Were special techniqu	ies successful	0	6	0	1	2	1	2	3.67	653/889	3.79	3.90	4.02	3.99	3.67

Course-Section: ART 210 1			Term	- Fal	l 201:	1						Enro	llment:	15
Title: Visual Concepts											Q	uestion	naires:	12
Instructor: Shiflet,Nicole														
				Fre	quen	cies		In	structor	Course	Org	UMBC	Level	Sect
Questions	NR	NA	1	2	3	4	5	Mean	Rank	Mean	Mean	Mean	Mean	Mean
Laboratory														
1. Did the lab increase understanding of the material	10	1	0	0	0	1	0	4.00	****/164	****	****	4.15	4.57	****
2. Were you provided with adequate background information	11	0	0	0	1	0	0	3.00	****/165	****	****	4.19	4.40	****
Seminar														
1. Were assigned topics relevant to the announced theme	10	1	0	0	1	0	0	3.00	****/67	****	5.00	4.60	4.33	****
2. Was the instructor available for individual attention	10	0	0	1	1	0	0	2.50	****/66	****	4.85	4.55	4.34	****
3. Did research projects contribute to what you learned	10	0	1	0	1	0	0	2.00	****/62	****	4.77	4.54	4.48	****
4. Did presentations contribute to what you learned	10	0	0	0	2	0	0	3.00	****/68	****	4.94	4.59	4.59	****
5. Were criteria for grading made clear	10	1	0	1	0	0	0	2.00	****/66	****	4.49	4.20	4.34	****
Field Work														
1. Did field experience contribute to what you learned	11	0	0	1	0	0	0	2.00	****/32	****	****	4.36	4.37	****
2. Did you clearly understand your evaluation criteria	11	0	1	0	0	0	0	1.00	****/31	****	****	4.15	4.11	****
Self Paced														
1. Did self-paced system contribute to what you learned	11	0	0	0	0	1	0	4.00	****/24	****	4.25	4.17	4.60	****



Credits E	arned	Cum. GP/	4	Expected	Grades	Reasons		Туре		Majors	
00-27	6	0.00-0.99	0	А	6	Required for Majors	9	Graduate	0	Major	10
28-55	1	1.00-1.99	0	В	5						
56-83	0	2.00-2.99	1	С	0	General	0	Under-grad	12	Non-major	2
84-150	0	3.00-3.49	0	D	0						
Grad.	0	3.50-4.00	1	F	0	Electives	1	**** - Means th	ere are not	enough responses	
				Р	0			to be significan	t		
				I	0	Other	1				
				?	1						

Course-Section: ART 210 2				Term	- Fal	<mark>l 201</mark> :	1						Enro	llment:	15
Title: Visual Concepts												Q	uestion	naires:	12
Instructor: Piwowar,Benjami															
					Fre	quen	cies		Ins	structor	Course	Org	UMBC	Level	Sect
Questions	N	IR	NA	1	2	3	4	5	Mean	Rank	Mean	Mean	Mean	Mean	Mean
General								-					_		
1. Did you gain new insights, skills from this course		0	0	0	1	1	7	3	4.00	1118/1520	3.82	4.32	4.31	4.36	4.00
2. Did the instructor make clear the expected goals	5	0	0	0	1	1	5	5	4.17	972/1520	3.99	4.23	4.27	4.34	4.17
3. Did the exam questions reflect the expected go	als	0	10	0	0	0	1	1	4.50	****/1291	4.39	4.32	4.33	4.44	****
4. Did other evaluations reflect the expected goals		0	0	0	0	1	6	5	4.33	713/1483	4.10	4.21	4.23	4.28	4.33
5. Did assigned readings contribute to what you le	arned	0	8	0	0	3	0	1	3.50	1187/1417	3.36	3.73	4.08	4.14	3.50
6. Did written assignments contribute to what you	learned	1	1	0	2	6	0	2	3.20	1306/1405	2.90	3.63	4.12	4.13	3.20
7. Was the grading system clearly explained		0	0	1	1	4	3	3	3.50	1318/1504	3.56	3.89	4.16	4.15	3.50
8. How many times was class cancelled		0	1	0	0	0	1	10	4.91	592/1519	4.86	4.57	4.70	4.64	4.91
9. How would you grade the overall teaching effect	tiveness	2	0	0	0	4	3	3	3.90	1022/1495	3.92	4.09	4.11	4.16	3.90
Lecture															
1. Were the instructor's lectures well prepared		0	0	0	0	1	6	5	4.33	1028/1459	4.28	4.41	4.47	4.52	4.33
2. Did the instructor seem interested in the subject	. (	0	0	0	0	0	3	9	4.75	903/1460	4.49	4.78	4.74	4.80	4.75
3. Was lecture material presented and explained c	early	0	0	0	0	2	6	4	4.17	989/1455	3.98	4.31	4.32	4.39	4.17
4. Did the lectures contribute to what you learned		0	0	0	1	1	5	5	4.17	1015/1456	4.00	4.29	4.34	4.46	4.17
5. Did audiovisual techniques enhance your under	standing	0	0	0	0	2	3	7	4.42	392/1316	3.99	4.40	4.03	4.18	4.42
Discussion															
1. Did class discussions contribute to what you lea	rned	3	0	0	0	1	6	2	4.11	732/1243	3.85	4.09	4.17	4.22	4.11
2. Were all students actively encouraged to partici	oate :	3	0	0	0	0	4	5	4.56	520/1241	4.32	4.35	4.33	4.38	4.56
3. Did the instructor encourage fair and open discu	ission	3	0	0	0	1	4	4	4.33	781/1236	4.27	4.50	4.40	4.45	4.33



Credits E	arned	Cum. GP/	4	Expected	Grades	Reasons		Туре		Majors	
00-27	1	0.00-0.99	0	А	6	Required for Majors	6	Graduate	0	Major	4
28-55	1	1.00-1.99	0	В	3						
56-83	1	2.00-2.99	0	С	2	General	0	Under-grad	12	Non-major	8
84-150	0	3.00-3.49	1	D	0						
Grad.	0	3.50-4.00	1	F	0	Electives	2	**** - Means th	ere are not	enough responses	
				Р	0			to be significan	t		
				Ι	0	Other	2				
				?	1						

Course-Section:	ART 210 3			Term	- Fal	<mark>l 201</mark>	1						Enro	llment:	14
Title:	Visual Concepts											Q	uestion	naires:	13
Instructor:	Panfile,Natalia														
					Fre	quen	cies		In	structor	Course	Org	UMBC	Level	Sect
	Questions	NR	NA	1	2	3	4	5	Mean	Rank	Mean	Mean	Mean	Mean	Mean
	General														
1. Did you gain new insi	ghts,skills from this course	0	0	0	1	3	3	6	4.08	1076/1520	3.82	4.32	4.31	4.36	4.08
2. Did the instructor mal	ke clear the expected goals	0	0	0	1	3	3	6	4.08	1041/1520	3.99	4.23	4.27	4.34	4.08
3. Did the exam question	ns reflect the expected goals	1	4	0	0	1	2	5	4.50	546/1291	4.39	4.32	4.33	4.44	4.50
4. Did other evaluations	reflect the expected goals	1	0	0	0	4	2	6	4.17	895/1483	4.10	4.21	4.23	4.28	4.17
5. Did assigned readings	s contribute to what you learned	0	10	0	0	2	0	1	3.67	****/1417	3.36	3.73	4.08	4.14	****
6. Did written assignmer	nts contribute to what you learned	0	1	1	1	3	4	3	3.58	1156/1405	2.90	3.63	4.12	4.13	3.58
7. Was the grading system	em clearly explained	0	0	1	0	8	2	2	3.31	1390/1504	3.56	3.89	4.16	4.15	3.31
8. How many times was	class cancelled	0	0	0	0	0	0	13	5.00	1/1519	4.86	4.57	4.70	4.64	5.00
9. How would you grade	e the overall teaching effectiveness	3	0	0	1	4	3	2	3.60	1247/1495	3.92	4.09	4.11	4.16	3.60
	Lecture														
1. Were the instructor's	lectures well prepared	1	0	0	1	3	4	4	3.92	1278/1459	4.28	4.41	4.47	4.52	3.92
2. Did the instructor see	m interested in the subject	1	0	0	0	2	4	6	4.33	1303/1460	4.49	4.78	4.74	4.80	4.33
3. Was lecture material	presented and explained clearly	2	0	0	0	5	3	3	3.82	1214/1455	3.98	4.31	4.32	4.39	3.82
4. Did the lectures contr	ibute to what you learned	1	0	0	1	1	6	4	4.08	1060/1456	4.00	4.29	4.34	4.46	4.08
5. Did audiovisual techni	iques enhance your understanding	1	1	0	2	2	3	4	3.82	883/1316	3.99	4.40	4.03	4.18	3.82
	Discussion														
1. Did class discussions	contribute to what you learned	8	0	1	0	1	1	2	3.60	1021/1243	3.85	4.09	4.17	4.22	3.60
2. Were all students acti	vely encouraged to participate	8	0	0	0	2	2	1	3.80	1036/1241	4.32	4.35	4.33	4.38	3.80
3. Did the instructor enc	ourage fair and open discussion	8	0	1	0	1	2	1	3.40	1161/1236	4.27	4.50	4.40	4.45	3.40
4. Were special techniqu	ies successful	8	3	0	0	1	1	0	3.50	****/889	3.79	3.90	4.02	3.99	****

Course-Section:	ART 210 3			Term	ı - Fal	<mark>l 201</mark> :	1						Enro	llment:	14
Title:	Visual Concepts											Q	uestion	naires:	13
Instructor:	Panfile, Natalia														
					Fre	quen	cies		In	structor	Course	Org	UMBC	Level	Sect
	Questions	NR	NA	1	2	3	4	5	Mean	Rank	Mean	Mean	Mean	Mean	Mean
	Laboratory														
1. Did the lab increase u	nderstanding of the material	12	0	0	0	0	0	1	5.00	****/164	****	****	4.15	4.57	****
2. Were you provided wi	th adequate background information	12	0	0	0	0	0	1	5.00	****/165	****	****	4.19	4.40	****
3. Were necessary mate	rials available for lab activities	12	0	0	0	0	1	0	4.00	****/160	****	****	4.45	4.74	****
4. Did the lab instructor	provide assistance	12	0	0	0	0	1	0	4.00	****/158	****	****	4.36	4.63	****
5. Were requirements fo	r lab reports clearly specified	12	0	0	0	0	1	0	4.00	****/150	****	****	4.05	4.59	****
	Seminar														
1. Were assigned topics	relevant to the announced theme	12	0	0	1	0	0	0	2.00	****/67	****	5.00	4.60	4.33	****
2. Was the instructor ava	ailable for individual attention	12	0	0	0	0	0	1	5.00	****/66	****	4.85	4.55	4.34	****
3. Did research projects	contribute to what you learned	12	0	0	0	0	1	0	4.00	****/62	****	4.77	4.54	4.48	****
4. Did presentations con	tribute to what you learned	12	0	0	0	0	1	0	4.00	****/68	****	4.94	4.59	4.59	****
5. Were criteria for grad	ing made clear	12	0	0	0	1	0	0	3.00	****/66	****	4.49	4.20	4.34	****
	Field Work														
1. Did field experience co	ontribute to what you learned	12	0	0	0	0	0	1	5.00	****/32	****	****	4.36	4.37	****
2. Did you clearly unders	stand your evaluation criteria	12	0	0	0	0	0	1	5.00	****/31	****	****	4.15	4.11	****
3. Was the instructor ava	ailable for consultation	12	0	0	0	0	0	1	5.00	****/23	****	****	4.48	4.65	****
4. To what degree could	you discuss your evaluations	12	0	0	0	0	0	1	5.00	****/27	****	****	4.23	4.67	****
5. Did conferences help	you carry out field activities	12	0	0	0	0	0	1	5.00	****/20	****	****	4.23	4.53	****
	Self Paced														
1. Did self-paced system	contribute to what you learned	12	0	0	0	0	0	1	5.00	****/24	****	4.25	4.17	4.60	****
2. Did study questions m	nake clear the expected goal	12	0	0	0	0	0	1	5.00	****/15	****	****	4.17	4.87	****
3. Were your contacts w	ith the instructor helpful	12	0	0	0	0	0	1	5.00	****/22	****	3.75	4.07	4.93	****

Course-Section:	ART 210 3			Term	- Fall	l 201	L						Enro	llment:	14
Title:	Visual Concepts											Q	uestion	naires:	13
Instructor:	Panfile, Natalia														
					Fre	quen	cies		Ins	structor	Course	Org	UMBC	Level	Sect
	Questions	NR	NA	1	2	3	4	5	Mean	Rank	Mean	Mean	Mean	Mean	Mean
	Self Paced														
4. Was the feedback/tute	oring by proctors helpful	12	0	0	0	0	0	1	5.00	****/15	****	****	4.06	4.85	****
5. Were there enough pr	octors for all the students	12	0	0	0	0	0	1	5.00	****/12	****	****	4.16	4.86	****

Credits Ea	arned	Cum. GP/	4	Expected	Grades	Reasons		Туре		Majors	
00-27	1	0.00-0.99	0	А	5	Required for Majors	11	Graduate	0	Major	8
28-55	3	1.00-1.99	0	В	6						
56-83	0	2.00-2.99	1	С	0	General	0	Under-grad	13	Non-major	5
84-150	1	3.00-3.49	0	D	0						
Grad.	0	3.50-4.00	1	F	0	Electives	0	**** - Means the	ere are not	enough responses	
				Р	0			to be significan	t		
				I	0	Other	0				
				?	2						

Course-Section:	ART 210 4			Term	- Fal	<mark>l 201</mark>	1						Enro	llment:	15
Title:	Visual Concepts											Q	uestion	naires:	9
Instructor:	Gardner,Symmes														
					Fre	quen	cies		In	structor	Course	Org	UMBC	Level	Sect
	Questions	NR	NA	1	2	3	4	5	Mean	Rank	Mean	Mean	Mean	Mean	Mean
	General														
1. Did you gain new insi	ghts,skills from this course	0	0	0	0	1	2	6	4.56	543/1520	3.82	4.32	4.31	4.36	4.56
2. Did the instructor mal	ke clear the expected goals	0	0	0	1	0	0	8	4.67	360/1520	3.99	4.23	4.27	4.34	4.67
3. Did the exam question	ns reflect the expected goals	0	2	0	0	0	0	7	5.00	1/1291	4.39	4.32	4.33	4.44	5.00
4. Did other evaluations	reflect the expected goals	0	1	0	0	0	2	6	4.75	222/1483	4.10	4.21	4.23	4.28	4.75
5. Did assigned readings	contribute to what you learned	0	0	1	1	0	4	3	3.78	1028/1417	3.36	3.73	4.08	4.14	3.78
6. Did written assignmer	nts contribute to what you learned	0	1	1	1	2	0	4	3.63	1136/1405	2.90	3.63	4.12	4.13	3.63
7. Was the grading system	em clearly explained	0	0	0	0	2	1	6	4.44	516/1504	3.56	3.89	4.16	4.15	4.44
8. How many times was	class cancelled	0	0	0	0	0	1	8	4.89	632/1519	4.86	4.57	4.70	4.64	4.89
9. How would you grade	the overall teaching effectiveness	2	1	0	0	0	1	5	4.83	118/1495	3.92	4.09	4.11	4.16	4.83
	Lecture														
1. Were the instructor's	lectures well prepared	1	0	0	0	0	2	6	4.75	463/1459	4.28	4.41	4.47	4.52	4.75
2. Did the instructor see	m interested in the subject	1	0	0	0	0	0	8	5.00	1/1460	4.49	4.78	4.74	4.80	5.00
3. Was lecture material	presented and explained clearly	1	0	1	0	0	1	6	4.38	795/1455	3.98	4.31	4.32	4.39	4.38
4. Did the lectures contr	ibute to what you learned	1	0	1	0	0	0	7	4.50	683/1456	4.00	4.29	4.34	4.46	4.50
5. Did audiovisual techni	iques enhance your understanding	1	1	2	0	0	1	4	3.71	958/1316	3.99	4.40	4.03	4.18	3.71
	Discussion								-		-				
1. Did class discussions	contribute to what you learned	4	0	1	0	0	0	4	4.20	660/1243	3.85	4.09	4.17	4.22	4.20
2. Were all students acti	vely encouraged to participate	4	0	0	0	0	0	5	5.00	1/1241	4.32	4.35	4.33	4.38	5.00
3. Did the instructor enc	ourage fair and open discussion	4	0	0	0	0	0	5	5.00	1/1236	4.27	4.50	4.40	4.45	5.00
4. Were special techniqu	ies successful	4	2	0	0	0	0	3	5.00	1/889	3.79	3.90	4.02	3.99	5.00

Course-Section: ART 210 4			Term	- Fal	<mark>l 201</mark>	1						Enro	llment:	15
Title: Visual Concepts											Q	uestion	naires:	9
Instructor: Gardner,Symmes														
				Fre	quen	cies		Ins	tructor	Course	Org	UMBC	Level	Sect
Questions	NR	NA	1	2	3	4	5	Mean	Rank	Mean	Mean	Mean	Mean	Mean
Field Work														
1. Did field experience contribute to what you learned	8	0	0	0	0	0	1	5.00	****/32	****	****	4.36	4.37	****
2. Did you clearly understand your evaluation criteria	8	0	0	0	0	0	1	5.00	****/31	****	****	4.15	4.11	****
3. Was the instructor available for consultation	8	0	0	0	0	0	1	5.00	****/23	****	****	4.48	4.65	****
4. To what degree could you discuss your evaluations	8	0	0	0	0	1	0	4.00	****/27	****	****	4.23	4.67	****
5. Did conferences help you carry out field activities	8	0	0	0	0	0	1	5.00	****/20	****	****	4.23	4.53	****
Self Paced														
1. Did self-paced system contribute to what you learned	8	0	0	0	0	0	1	5.00	****/24	****	4.25	4.17	4.60	****
2. Did study questions make clear the expected goal	8	0	0	0	0	0	1	5.00	****/15	****	****	4.17	4.87	****
3. Were your contacts with the instructor helpful	8	0	0	0	0	0	1	5.00	****/22	****	3.75	4.07	4.93	****
4. Was the feedback/tutoring by proctors helpful	8	0	0	0	0	0	1	5.00	****/15	****	****	4.06	4.85	****
5. Were there enough proctors for all the students	8	0	0	0	0	0	1	5.00	****/12	****	****	4.16	4.86	****

#### **Frequency Distribution**

Credits E	arned	Cum. GPA	•	Expected
00-27	0	0.00-0.99	0	A
28-55	0	1.00-1.99	0	В
56-83	4	2.00-2.99	3	С
84-150	0	3.00-3.49	2	D
Grad.	1	3.50-4.00	0	F
				Р
				Ι

?

Grades	Reasons	
5	Required for Majors	2
3		
0	General	1
0		
0	Electives	4
0		
0	Other	1
1		

Туре		Majors	
Graduate	1	Major	1
Under-grad	8	Non-major	8
	re are not	enough responses	
to be significant			

Titler				rem	і - гаі	<b>  201</b> :	L						EULO	llment:	15
nue:	Visual Concepts											Q	uestion	naires:	11
Instructor:	Kachadourian,Ga														
					Fre	quen	cies		Ins	structor	Course	Org	UMBC	Level	Sect
	Questions	NR	NA	1	2	3	4	5	Mean	Rank	Mean	Mean	Mean	Mean	Mean
	General														
1. Did you gain new insig	hts,skills from this course	0	0	1	2	2	4	2	3.36	1450/1520	3.82	4.32	4.31	4.36	3.36
2. Did the instructor make	e clear the expected goals	0	0	0	1	3	5	2	3.73	1291/1520	3.99	4.23	4.27	4.34	3.73
3. Did the exam question	s reflect the expected goals	0	9	0	0	0	1	1	4.50	****/1291	4.39	4.32	4.33	4.44	****
4. Did other evaluations r	eflect the expected goals	0	0	0	1	1	8	1	3.82	1177/1483	4.10	4.21	4.23	4.28	3.82
5. Did assigned readings	contribute to what you learned	0	8	1	0	1	0	1	3.00	1348/1417	3.36	3.73	4.08	4.14	3.00
6. Did written assignment	s contribute to what you learned	0	2	6	0	2	0	1	1.89	1404/1405	2.90	3.63	4.12	4.13	1.89
7. Was the grading system	n clearly explained	0	0	0	4	3	1	3	3.27	1395/1504	3.56	3.89	4.16	4.15	3.27
8. How many times was o	class cancelled	0	0	0	0	0	2	9	4.82	773/1519	4.86	4.57	4.70	4.64	4.82
9. How would you grade	the overall teaching effectiveness	2	2	0	0	3	2	2	3.86	1060/1495	3.92	4.09	4.11	4.16	3.86
	Lecture														
1. Were the instructor's le	ectures well prepared	1	0	0	1	2	3	4	4.00	1230/1459	4.28	4.41	4.47	4.52	4.00
2. Did the instructor seem	n interested in the subject	1	0	0	0	4	1	5	4.10	1376/1460	4.49	4.78	4.74	4.80	4.10
3. Was lecture material p	resented and explained clearly	1	0	1	0	3	2	4	3.80	1220/1455	3.98	4.31	4.32	4.39	3.80
4. Did the lectures contrib	oute to what you learned	1	0	2	1	1	3	3	3.40	1339/1456	4.00	4.29	4.34	4.46	3.40
5. Did audiovisual techniq	ues enhance your understanding	1	0	0	2	0	3	5	4.10	668/1316	3.99	4.40	4.03	4.18	4.10
	Discussion		-			-		-				_			
1. Did class discussions co	ontribute to what you learned	2	0	0	1	2	4	2	3.78	921/1243	3.85	4.09	4.17	4.22	3.78
2. Were all students activ	ely encouraged to participate	2	0	0	0	2	2	5	4.33	713/1241	4.32	4.35	4.33	4.38	4.33
3. Did the instructor enco	urage fair and open discussion	2	0	0	0	0	4	5	4.56	606/1236	4.27	4.50	4.40	4.45	4.56

Course-Section:	ART 210 5			Term	- Fall	<b>201</b>	L						Enro	llment:	15
Title:	Visual Concepts											Q	uestion	naires:	11
Instructor:	Kachadourian,Ga														
					Fre	quen	cies		Ins	tructor	Course	Org	UMBC	Level	Sect
	Questions	NR	NA	1	2	3	4	5	Mean	Rank	Mean	Mean	Mean	Mean	Mean
	Discussion														
4. Were special techniqu	es successful	2	2	1	2	1	1	2	3.14	806/889	3.79	3.90	4.02	3.99	3.14

Credits E	arned	Cum. GP/	4	Expected	Grades	Reasons		Туре		Majors	
00-27	1	0.00-0.99	1	А	8	Required for Majors	9	Graduate	1	Major	8
28-55	0	1.00-1.99	0	В	2						
56-83	1	2.00-2.99	0	С	0	General	0	Under-grad	10	Non-major	3
84-150	1	3.00-3.49	2	D	0						
Grad.	1	3.50-4.00	2	F	0	Electives	1	**** - Means the	ere are not	enough responses	
				Р	0			to be significan	t		
				I	0	Other	1				
				?	1						

Course-Section:	ART 211 1			Term	ı - Fal	<mark>l 201</mark>	1						Enro	llment:	18
Title:	Visual Concepts II/Cam											Q	uestion	naires:	15
Instructor:	Thompson,Calla														
					Fre	quen	cies		In	structor	Course	Org	UMBC	Level	Sect
	Questions	NR	NA	1	2	3	4	5	Mean	Rank	Mean	Mean	Mean	Mean	Mean
	General														
1. Did you gain new insi	ghts,skills from this course	0	0	0	0	2	1	12	4.67	399/1520	4.63	4.32	4.31	4.36	4.67
2. Did the instructor mal	ke clear the expected goals	0	0	0	0	1	3	11	4.67	360/1520	4.71	4.23	4.27	4.34	4.67
3. Did the exam question	ns reflect the expected goals	0	4	0	0	2	2	7	4.45	621/1291	4.51	4.32	4.33	4.44	4.45
4. Did other evaluations	reflect the expected goals	0	0	0	0	1	3	11	4.67	324/1483	4.66	4.21	4.23	4.28	4.67
5. Did assigned readings	s contribute to what you learned	0	0	2	1	5	4	3	3.33	1253/1417	3.69	3.73	4.08	4.14	3.33
6. Did written assignmer	nts contribute to what you learned	0	0	3	1	5	3	3	3.13	1317/1405	3.73	3.63	4.12	4.13	3.13
7. Was the grading system	em clearly explained	0	0	0	0	0	9	6	4.40	569/1504	4.50	3.89	4.16	4.15	4.40
8. How many times was	class cancelled	1	0	0	0	0	4	10	4.71	899/1519	4.64	4.57	4.70	4.64	4.71
9. How would you grade	the overall teaching effectiveness	4	0	0	0	0	6	5	4.45	417/1495	4.47	4.09	4.11	4.16	4.45
	Lecture														
1. Were the instructor's	lectures well prepared	2	0	0	0	1	3	9	4.62	696/1459	4.78	4.41	4.47	4.52	4.62
2. Did the instructor see	m interested in the subject	2	0	0	0	0	2	11	4.85	701/1460	4.91	4.78	4.74	4.80	4.85
3. Was lecture material	presented and explained clearly	3	0	0	0	1	3	8	4.58	547/1455	4.76	4.31	4.32	4.39	4.58
4. Did the lectures contr	ibute to what you learned	2	0	0	0	1	4	8	4.54	651/1456	4.74	4.29	4.34	4.46	4.54
5. Did audiovisual techni	iques enhance your understanding	2	1	0	0	2	2	8	4.50	312/1316	4.65	4.40	4.03	4.18	4.50
	Discussion		-	-	_	-		-					-	-	
1. Did class discussions	contribute to what you learned	4	0	0	0	1	4	6	4.45	460/1243	4.72	4.09	4.17	4.22	4.45
2. Were all students acti	vely encouraged to participate	3	0	0	0	1	1	10	4.75	324/1241	4.79	4.35	4.33	4.38	4.75
3. Did the instructor enc	ourage fair and open discussion	3	0	0	0	1	1	10	4.75	404/1236	4.85	4.50	4.40	4.45	4.75
4. Were special techniqu	ies successful	4	1	0	1	2	3	4	4.00	456/889	4.07	3.90	4.02	3.99	4.00

Course-Section: ART 211 1			Term	- Fal	<b>201</b>	L						Enro	Iment:	18
Title: Visual Concepts II/Cam											Q	uestion	naires:	15
Instructor: Thompson,Calla														
				Fre	queno	cies		Ins	structor	Course	Org	UMBC	Level	Sect
Questions	NR	NA	1	2	3	4	5	Mean	Rank	Mean	Mean	Mean	Mean	Mean
Laboratory														
1. Did the lab increase understanding of the material	14	0	0	0	0	0	1	5.00	****/164	****	****	4.15	4.57	****
2. Were you provided with adequate background information	14	0	0	0	0	0	1	5.00	****/165	****	****	4.19	4.40	****
3. Were necessary materials available for lab activities	14	0	0	0	0	1	0	4.00	****/160	****	****	4.45	4.74	****
4. Did the lab instructor provide assistance	14	0	0	0	0	0	1	5.00	****/158	****	****	4.36	4.63	****

Credits E	arned	Cum. GP/	4	Expected	Grades	Reasons		Туре		Majors	
00-27	3	0.00-0.99	0	А	11	Required for Majors	12	Graduate	0	Major	9
28-55	1	1.00-1.99	0	В	2						
56-83	3	2.00-2.99	3	С	0	General	0	Under-grad	15	Non-major	6
84-150	0	3.00-3.49	2	D	0						
Grad.	0	3.50-4.00	1	F	0	Electives	1	**** - Means th	ere are not	enough responses	
				Р	0			to be significan	t		
				I	0	Other	0				
				?	2						

Course-Section: ART 211 2			Term	ı - Fal	<mark>l 201</mark>	1						Enro	llment:	17
Title: Visual Concepts II/Cam											Q	uestion	naires:	15
Instructor: Thompson,Calla														
				Fre	quen	cies		In	structor	Course	Org	UMBC	Level	Sect
Questions	NR	NA	1	2	3	4	5	Mean	Rank	Mean	Mean	Mean	Mean	Mean
General														
1. Did you gain new insights, skills from this course	0	0	0	0	0	3	12	4.80	230/1520	4.63	4.32	4.31	4.36	4.80
2. Did the instructor make clear the expected goals	0	0	0	0	0	1	14	4.93	80/1520	4.71	4.23	4.27	4.34	4.93
3. Did the exam questions reflect the expected goals	0	5	0	0	1	2	7	4.60	442/1291	4.51	4.32	4.33	4.44	4.60
4. Did other evaluations reflect the expected goals	0	0	0	0	1	1	13	4.80	171/1483	4.66	4.21	4.23	4.28	4.80
5. Did assigned readings contribute to what you learned	0	0	0	1	4	3	7	4.07	767/1417	3.69	3.73	4.08	4.14	4.07
6. Did written assignments contribute to what you learned	ed O	4	1	0	2	2	6	4.09	798/1405	3.73	3.63	4.12	4.13	4.09
7. Was the grading system clearly explained	0	1	0	0	0	5	9	4.64	291/1504	4.50	3.89	4.16	4.15	4.64
8. How many times was class cancelled	1	0	0	0	0	10	4	4.29	1293/1519	4.64	4.57	4.70	4.64	4.29
9. How would you grade the overall teaching effectivener	ss <u>1</u>	1	0	0	0	3	10	4.77	152/1495	4.47	4.09	4.11	4.16	4.77
Lecture														
1. Were the instructor's lectures well prepared	1	0	0	0	0	0	14	5.00	1/1459	4.78	4.41	4.47	4.52	5.00
2. Did the instructor seem interested in the subject	1	0	0	0	0	1	13	4.93	435/1460	4.91	4.78	4.74	4.80	4.93
3. Was lecture material presented and explained clearly	1	0	0	0	0	0	14	5.00	1/1455	4.76	4.31	4.32	4.39	5.00
4. Did the lectures contribute to what you learned	1	0	0	0	1	0	13	4.86	257/1456	4.74	4.29	4.34	4.46	4.86
5. Did audiovisual techniques enhance your understandir	ng 1	0	0	0	0	1	13	4.93	64/1316	4.65	4.40	4.03	4.18	4.93
Discussion														
1. Did class discussions contribute to what you learned	3	0	0	0	0	2	10	4.83	178/1243	4.72	4.09	4.17	4.22	4.83
2. Were all students actively encouraged to participate	3	0	0	0	0	0	12	5.00	1/1241	4.79	4.35	4.33	4.38	5.00
3. Did the instructor encourage fair and open discussion	3	0	0	0	0	0	12	5.00	1/1236	4.85	4.50	4.40	4.45	5.00

Course-Section:	ART 211 2			Term	- Fall	201	L						Enro	llment:	17
Title:	Visual Concepts II/Cam											Q	uestion	naires:	15
Instructor:	Thompson,Calla														
					Fre	quene	cies		Ins	tructor	Course	Org	UMBC	Level	Sect
	Questions	NR	NA	1	2	3	4	5	Mean	Rank	Mean	Mean	Mean	Mean	Mean
	Discussion														
4. Were special techniqu	es successful	3	1	0	0	0	2	9	4.82	89/889	4.07	3.90	4.02	3.99	4.82

Credits E	arned	Cum. GP/	4	Expected	Grades	Reasons		Туре		Majors	
00-27	1	0.00-0.99	0	А	11	Required for Majors	10	Graduate	0	Major	6
28-55	0	1.00-1.99	0	В	3						
56-83	1	2.00-2.99	1	С	0	General	0	Under-grad	15	Non-major	9
84-150	0	3.00-3.49	2	D	0						
Grad.	0	3.50-4.00	1	F	0	Electives	4	**** - Means the	ere are not	enough responses	
				Р	0			to be significan	t		
				I	0	Other	0				
				?	1						

Course-Section: ART 211 3			Tern	<mark>ı - Fal</mark>	<mark>l 201</mark>	1						Enro	llment:	16
Title: Visual Concepts II/Ca	n										Q	uestion	naires:	16
Instructor: Silberg,Steven														
				Fre	quen	cies		Ins	structor	Course	Org	UMBC	Level	Sect
Questions	NR	NA	1	2	3	4	5	Mean	Rank	Mean	Mean	Mean	Mean	Mean
General														
1. Did you gain new insights, skills from this course	0	0	0	0	2	2	12	4.63	452/1520	4.63	4.32	4.31	4.36	4.63
2. Did the instructor make clear the expected goals	0	0	0	0	0	6	10	4.63	415/1520	4.71	4.23	4.27	4.34	4.63
3. Did the exam questions reflect the expected goals	0	3	0	0	1	5	7	4.46	606/1291	4.51	4.32	4.33	4.44	4.46
4. Did other evaluations reflect the expected goals	0	0	0	0	1	7	8	4.44	593/1483	4.66	4.21	4.23	4.28	4.44
5. Did assigned readings contribute to what you learn	ed 0	0	0	2	0	6	8	4.25	614/1417	3.69	3.73	4.08	4.14	4.25
6. Did written assignments contribute to what you lea	irned 0	0	1	1	1	10	3	3.81	1034/1405	3.73	3.63	4.12	4.13	3.81
7. Was the grading system clearly explained	0	0	0	0	2	6	8	4.38	606/1504	4.50	3.89	4.16	4.15	4.38
8. How many times was class cancelled	0	0	0	0	0	3	13	4.81	773/1519	4.64	4.57	4.70	4.64	4.81
9. How would you grade the overall teaching effective	eness 1	0	0	0	1	9	5	4.27	650/1495	4.47	4.09	4.11	4.16	4.27
Lecture														
1. Were the instructor's lectures well prepared	0	0	0	0	0	2	14	4.88	251/1459	4.78	4.41	4.47	4.52	4.88
2. Did the instructor seem interested in the subject	0	0	0	0	0	2	14	4.88	622/1460	4.91	4.78	4.74	4.80	4.88
3. Was lecture material presented and explained clea	rly 1	0	0	0	0	2	13	4.87	205/1455	4.76	4.31	4.32	4.39	4.87
4. Did the lectures contribute to what you learned	0	0	0	0	0	3	13	4.81	303/1456	4.74	4.29	4.34	4.46	4.81
5. Did audiovisual techniques enhance your understa	nding 0	1	0	0	0	7	8	4.53	288/1316	4.65	4.40	4.03	4.18	4.53
Discussion							-					-		
1. Did class discussions contribute to what you learned	d 1	0	0	0	1	4	10	4.60	339/1243	4.72	4.09	4.17	4.22	4.60
2. Were all students actively encouraged to participat	e 1	0	0	0	2	5	8	4.40	666/1241	4.79	4.35	4.33	4.38	4.40
3. Did the instructor encourage fair and open discuss	on 1	0	0	1	0	3	11	4.60	564/1236	4.85	4.50	4.40	4.45	4.60

Course-Section:	ART 211 3			<b>Term</b>	- Fal	<mark>l 201</mark> :	1						Enro	llment:	16
Title:	Visual Concepts II/Cam											Q	uestion	naires:	16
Instructor:	Silberg,Steven														
					Fre	quen	cies		Ins	tructor	Course	Org	UMBC	Level	Sect
	Questions	NR	NA	1	2	3	4	5	Mean	Rank	Mean	Mean	Mean	Mean	Mean
	Discussion														
4. Were special technique	es successful	1	9	0	1	2	3	0	3.33	757/889	4.07	3.90	4.02	3.99	3.33

Credits Ea	arned	Cum. GP/	4	Expected	Grades	Reasons		Туре		Majors	
00-27	6	0.00-0.99	1	А	9	Required for Majors	14	Graduate	1	Major	14
28-55	3	1.00-1.99	1	В	6						
56-83	3	2.00-2.99	0	С	1	General	0	Under-grad	15	Non-major	2
84-150	1	3.00-3.49	3	D	0						
Grad.	1	3.50-4.00	1	F	0	Electives	0	**** - Means the	ere are not	enough responses	
				Р	0			to be significan	t		
				Ι	0	Other	2				
				?	0						

Course-Section: ART 211 4				Term	- Fal	l 201	1						Enro	llment:	16
Title: Visual Conc	epts II/Cam											Q	uestion	naires:	15
Instructor: Silberg,Stev	ven														
					Fre	quen	cies		Ins	structor	Course	Org	UMBC	Level	Sect
Questions		NR	NA	1	2	3	4	5	Mean	Rank	Mean	Mean	Mean	Mean	Mean
General															
1. Did you gain new insights, skills from	this course	0	0	0	0	0	3	12	4.80	230/1520	4.63	4.32	4.31	4.36	4.80
2. Did the instructor make clear the exp	pected goals	0	0	0	0	2	0	13	4.73	271/1520	4.71	4.23	4.27	4.34	4.73
3. Did the exam questions reflect the example of th	xpected goals	0	2	0	0	2	1	10	4.62	432/1291	4.51	4.32	4.33	4.44	4.62
4. Did other evaluations reflect the exp	ected goals	0	0	0	0	2	0	13	4.73	243/1483	4.66	4.21	4.23	4.28	4.73
5. Did assigned readings contribute to	what you learned	0	0	0	3	2	4	6	3.87	963/1417	3.69	3.73	4.08	4.14	3.87
6. Did written assignments contribute t	o what you learned	0	0	0	1	2	3	9	4.33	575/1405	3.73	3.63	4.12	4.13	4.33
7. Was the grading system clearly expla	ained	0	0	0	0	2	1	12	4.67	272/1504	4.50	3.89	4.16	4.15	4.67
8. How many times was class cancelled		0	0	0	0	0	2	13	4.87	672/1519	4.64	4.57	4.70	4.64	4.87
9. How would you grade the overall tea	aching effectiveness	1	1	0	0	0	6	7	4.54	324/1495	4.47	4.09	4.11	4.16	4.54
Lecture															
1. Were the instructor's lectures well pr	epared	0	0	0	1	0	1	13	4.73	498/1459	4.78	4.41	4.47	4.52	4.73
2. Did the instructor seem interested in	the subject	0	0	0	0	0	0	15	5.00	1/1460	4.91	4.78	4.74	4.80	5.00
3. Was lecture material presented and	explained clearly	0	0	0	0	1	2	12	4.73	361/1455	4.76	4.31	4.32	4.39	4.73
4. Did the lectures contribute to what y	ou learned	0	0	0	0	0	2	13	4.87	246/1456	4.74	4.29	4.34	4.46	4.87
5. Did audiovisual techniques enhance	your understanding	0	0	0	0	1	2	12	4.73	157/1316	4.65	4.40	4.03	4.18	4.73
Discussion															
1. Did class discussions contribute to w	hat you learned	6	0	0	0	0	1	8	4.89	142/1243	4.72	4.09	4.17	4.22	4.89
2. Were all students actively encourage	d to participate	6	0	0	0	0	0	9	5.00	1/1241	4.79	4.35	4.33	4.38	5.00
3. Did the instructor encourage fair and	l open discussion	6	0	0	0	0	0	9	5.00	1/1236	4.85	4.50	4.40	4.45	5.00

Course-Section:	ART 211 4			Term	- Fall	201	1						Enro	llment:	16
Title:	Visual Concepts II/Cam											Q	uestion	naires:	15
Instructor:	Silberg,Steven														
					Fre	quene	cies		Ins	structor	Course	Org	UMBC	Level	Sect
	Questions	NR	NA	1	2	3	4	5	Mean	Rank	Mean	Mean	Mean	Mean	Mean
	Discussion														
4. Were special techniqu	es successful	6	0	0	1	0	2	6	4.44	227/889	4.07	3.90	4.02	3.99	4.44

Credits E	arned	Cum. GP/	4	Expected	Grades	Reasons		Туре		Majors	
00-27	2	0.00-0.99	0	А	8	Required for Majors	11	Graduate	0	Major	8
28-55	0	1.00-1.99	0	В	6						
56-83	5	2.00-2.99	2	С	0	General	0	Under-grad	15	Non-major	7
84-150	2	3.00-3.49	3	D	0						
Grad.	0	3.50-4.00	2	F	0	Electives	2	**** - Means the	ere are not	enough responses	
				Р	0			to be significan	t		
				I	0	Other	0				
				?	1						

Course-Section:	ART 211 5			Term	- Fal	<mark>l 201</mark>	1						Enro	llment:	15
Title:	Visual Concepts II/Cam											Q	uestion	naires:	15
Instructor:	Seley,Alexandra														
					Fre	quen	cies		In	structor	Course	Org	UMBC	Level	Sect
	Questions	NR	NA	1	2	3	4	5	Mean	Rank	Mean	Mean	Mean	Mean	Mean
	General														
1. Did you gain new insi	ghts,skills from this course	0	0	0	0	2	7	6	4.27	914/1520	4.63	4.32	4.31	4.36	4.27
2. Did the instructor ma	ke clear the expected goals	0	0	0	0	2	2	11	4.60	443/1520	4.71	4.23	4.27	4.34	4.60
3. Did the exam question	ns reflect the expected goals	1	9	0	0	0	3	2	4.40	696/1291	4.51	4.32	4.33	4.44	4.40
4. Did other evaluations	reflect the expected goals	0	0	0	0	2	1	12	4.67	324/1483	4.66	4.21	4.23	4.28	4.67
5. Did assigned readings	s contribute to what you learned	0	0	4	0	6	3	2	2.93	1369/1417	3.69	3.73	4.08	4.14	2.93
6. Did written assignmer	nts contribute to what you learned	0	1	1	2	4	6	1	3.29	1283/1405	3.73	3.63	4.12	4.13	3.29
7. Was the grading syste	em clearly explained	0	0	0	0	3	3	9	4.40	569/1504	4.50	3.89	4.16	4.15	4.40
8. How many times was	class cancelled	0	0	0	0	0	7	8	4.53	1097/1519	4.64	4.57	4.70	4.64	4.53
9. How would you grade	e the overall teaching effectiveness	2	0	0	0	2	5	6	4.31	605/1495	4.47	4.09	4.11	4.16	4.31
	Lecture														
1. Were the instructor's	lectures well prepared	2	0	0	0	1	2	10	4.69	568/1459	4.78	4.41	4.47	4.52	4.69
2. Did the instructor see	m interested in the subject	2	0	0	0	0	1	12	4.92	435/1460	4.91	4.78	4.74	4.80	4.92
3. Was lecture material	presented and explained clearly	2	0	0	0	1	3	9	4.62	512/1455	4.76	4.31	4.32	4.39	4.62
4. Did the lectures contr	ibute to what you learned	2	0	0	0	1	3	9	4.62	566/1456	4.74	4.29	4.34	4.46	4.62
5. Did audiovisual techn	iques enhance your understanding	2	0	0	0	1	4	8	4.54	288/1316	4.65	4.40	4.03	4.18	4.54
	Discussion		_	-		-	-	-				-	-		
1. Did class discussions	contribute to what you learned	4	0	0	0	0	2	9	4.82	192/1243	4.72	4.09	4.17	4.22	4.82
2. Were all students acti	vely encouraged to participate	4	0	0	0	1	0	10	4.82	262/1241	4.79	4.35	4.33	4.38	4.82
3. Did the instructor end	ourage fair and open discussion	4	0	0	0	0	1	10	4.91	214/1236	4.85	4.50	4.40	4.45	4.91
4. Were special techniqu	ies successful	4	3	0	0	3	4	1	3.75	618/889	4.07	3.90	4.02	3.99	3.75

Course-Section: ART 211 5			Term	ı - Fal	l 201	1						Enro	llment:	15
Title: Visual Concepts II/Cam											Q	uestion	naires:	15
Instructor: Seley,Alexandra														
				Fre	quen	cies		In	structor	Course	Org	UMBC	Level	Sect
Questions	NR	NA	1	2	3	4	5	Mean	Rank	Mean	Mean	Mean	Mean	Mean
Laboratory														
1. Did the lab increase understanding of the material	13	1	0	0	1	0	0	3.00	****/164	****	****	4.15	4.57	****
2. Were you provided with adequate background information	14	0	0	0	0	1	0	4.00	****/165	****	****	4.19	4.40	****
3. Were necessary materials available for lab activities	14	0	0	0	1	0	0	3.00	****/160	****	****	4.45	4.74	****
4. Did the lab instructor provide assistance	14	0	0	0	1	0	0	3.00	****/158	****	****	4.36	4.63	****
Seminar														
3. Did research projects contribute to what you learned	14	0	0	0	1	0	0	3.00	****/62	****	4.77	4.54	4.48	****
4. Did presentations contribute to what you learned	14	0	0	0	1	0	0	3.00	****/68	****	4.94	4.59	4.59	****
Field Work														
1. Did field experience contribute to what you learned	14	0	1	0	0	0	0	1.00	****/32	****	****	4.36	4.37	****
2. Did you clearly understand your evaluation criteria	14	0	1	0	0	0	0	1.00	****/31	****	****	4.15	4.11	****
Self Paced		-				-				-				-
1. Did self-paced system contribute to what you learned	14	0	0	0	1	0	0	3.00	****/24	****	4.25	4.17	4.60	****

Credits E	arned	Cum. GP/	4	Expected	l Grades	Reasons		Туре		Majors	
00-27	1	0.00-0.99	0	А	10	Required for Majors	11	Graduate	0	Major	5
28-55	3	1.00-1.99	0	В	1						
56-83	1	2.00-2.99	1	С	0	General	0	Under-grad	15	Non-major	10
84-150	0	3.00-3.49	2	D	0						
Grad.	0	3.50-4.00	2	F	0	Electives	0	**** - Means the	ere are not	enough responses	
				Р	0			to be significan	t		
				I	0	Other	1				
				?	4						

Course-Section:	ART 212 1			Term	ı - Fal	<mark>l 201</mark>	L						Enro	llment:	13
Title:	Visual Concepts III/3D											Q	uestion	naires:	12
Instructor:	Bradley,Stephen														
					Fre	quen	cies		In	structor	Course	Org	UMBC	Level	Sect
	Questions	NR	NA	1	2	3	4	5	Mean	Rank	Mean	Mean	Mean	Mean	Mean
	General														
1. Did you gain new insi	ghts,skills from this course	0	0	6	1	2	2	1	2.25	1515/1520	3.58	4.32	4.31	4.36	2.25
2. Did the instructor ma	ke clear the expected goals	0	0	3	4	4	1	0	2.25	1513/1520	3.56	4.23	4.27	4.34	2.25
3. Did the exam question	ns reflect the expected goals	0	10	0	0	1	1	0	3.50	****/1291	5.00	4.32	4.33	4.44	****
4. Did other evaluations	reflect the expected goals	0	1	4	1	3	1	2	2.64	1472/1483	3.74	4.21	4.23	4.28	2.64
5. Did assigned readings	s contribute to what you learned	0	7	3	0	1	1	0	2.00	1409/1417	3.15	3.73	4.08	4.14	2.00
6. Did written assignmen	nts contribute to what you learned	0	1	5	1	3	2	0	2.18	1396/1405	3.13	3.63	4.12	4.13	2.18
7. Was the grading system	em clearly explained	0	2	5	2	2	1	0	1.90	1497/1504	3.52	3.89	4.16	4.15	1.90
8. How many times was	class cancelled	0	0	0	0	0	0	12	5.00	1/1519	4.75	4.57	4.70	4.64	5.00
9. How would you grade	e the overall teaching effectiveness	2	0	2	1	3	3	1	3.00	1415/1495	3.51	4.09	4.11	4.16	3.00
	Lecture														
1. Were the instructor's	lectures well prepared	2	0	2	2	4	1	1	2.70	1451/1459	4.08	4.41	4.47	4.52	2.70
2. Did the instructor see	m interested in the subject	2	0	1	0	1	1	7	4.30	1319/1460	4.64	4.78	4.74	4.80	4.30
3. Was lecture material	presented and explained clearly	2	0	2	2	3	2	1	2.80	1428/1455	3.92	4.31	4.32	4.39	2.80
4. Did the lectures contr	ibute to what you learned	2	0	3	2	1	1	3	2.90	1417/1456	4.02	4.29	4.34	4.46	2.90
5. Did audiovisual techn	iques enhance your understanding	2	0	4	0	0	2	4	3.20	1172/1316	4.23	4.40	4.03	4.18	3.20
	Discussion		-		-	-	-								c
1. Did class discussions	contribute to what you learned	3	0	2	1	1	3	2	3.22	1151/1243	3.93	4.09	4.17	4.22	3.22
2. Were all students acti	vely encouraged to participate	3	0	0	2	3	0	4	3.67	1090/1241	4.32	4.35	4.33	4.38	3.67
3. Did the instructor end	ourage fair and open discussion	3	0	4	0	1	1	3	2.89	1212/1236	4.33	4.50	4.40	4.45	2.89
4. Were special techniqu	ies successful	3	3	1	3	0	2	0	2.50	876/889	3.54	3.90	4.02	3.99	2.50

Course-Section:	ART 212 1			Term	- Fall	2 <b>01</b>	1						Enro	llment:	13
Title:	Visual Concepts III/3D											Q	uestion	naires:	12
Instructor:	Bradley,Stephen														
					Fre	quen	cies		Ins	structor	Course	Org	UMBC	Level	Sect
	Questions	NR	NA	1	2	3	4	5	Mean	Rank	Mean	Mean	Mean	Mean	Mean
	Field Work														
2. Did you clearly unders	stand your evaluation criteria	11	0	1	0	0	0	0	1.00	****/31	****	****	4.15	4.11	****

Credits Ea	arned	Cum. GP/	4	Expected	Grades	Reasons		Туре		Majors	
00-27	0	0.00-0.99	0	А	5	Required for Majors	10	Graduate	0	Major	10
28-55	2	1.00-1.99	0	В	4						
56-83	2	2.00-2.99	1	С	1	General	0	Under-grad	12	Non-major	2
84-150	1	3.00-3.49	3	D	0						
Grad.	0	3.50-4.00	1	F	0	Electives	0	**** - Means th	ere are not	enough responses	
				Р	0			to be significan	t		
				Ι	0	Other	0				
				?	2						

Course-Section:	ART 212 2			Term	- Fal	<mark>l 201</mark>	L						Enro	llment:	16
Title:	Visual Concepts III/3D											Q	uestion	naires:	13
Instructor:	Shiflet,Nicole														
					Fre	quen	cies		In	structor	Course	Org	UMBC	Level	Sect
	Questions	NR	NA	1	2	3	4	5	Mean	Rank	Mean	Mean	Mean	Mean	Mean
	General														
1. Did you gain new insi	ghts,skills from this course	0	0	0	1	2	4	6	4.15	1016/1520	3.58	4.32	4.31	4.36	4.15
2. Did the instructor mal	ke clear the expected goals	0	0	0	0	1	4	8	4.54	541/1520	3.56	4.23	4.27	4.34	4.54
3. Did the exam question	ns reflect the expected goals	0	9	0	0	0	0	4	5.00	1/1291	5.00	4.32	4.33	4.44	5.00
4. Did other evaluations	reflect the expected goals	0	0	0	1	0	2	10	4.62	386/1483	3.74	4.21	4.23	4.28	4.62
5. Did assigned readings	s contribute to what you learned	0	1	0	2	4	2	4	3.67	1097/1417	3.15	3.73	4.08	4.14	3.67
6. Did written assignmer	nts contribute to what you learned	0	3	0	1	1	5	3	4.00	843/1405	3.13	3.63	4.12	4.13	4.00
7. Was the grading system	em clearly explained	0	0	0	1	0	1	11	4.69	242/1504	3.52	3.89	4.16	4.15	4.69
8. How many times was	class cancelled	0	0	0	0	0	1	12	4.92	473/1519	4.75	4.57	4.70	4.64	4.92
9. How would you grade	e the overall teaching effectiveness	2	0	0	0	2	8	1	3.91	1022/1495	3.51	4.09	4.11	4.16	3.91
	Lecture														
1. Were the instructor's	lectures well prepared	0	0	0	0	1	0	12	4.85	304/1459	4.08	4.41	4.47	4.52	4.85
2. Did the instructor see	m interested in the subject	0	0	0	0	0	3	10	4.77	884/1460	4.64	4.78	4.74	4.80	4.77
3. Was lecture material	presented and explained clearly	0	0	0	0	0	1	12	4.92	130/1455	3.92	4.31	4.32	4.39	4.92
4. Did the lectures contr	ibute to what you learned	1	0	0	0	2	1	9	4.58	599/1456	4.02	4.29	4.34	4.46	4.58
5. Did audiovisual techni	iques enhance your understanding	0	0	1	0	0	2	10	4.54	288/1316	4.23	4.40	4.03	4.18	4.54
	Discussion														
1. Did class discussions	contribute to what you learned	3	0	0	0	0	3	7	4.70	271/1243	3.93	4.09	4.17	4.22	4.70
2. Were all students acti	vely encouraged to participate	3	0	0	0	1	0	9	4.80	273/1241	4.32	4.35	4.33	4.38	4.80
3. Did the instructor enc	ourage fair and open discussion	3	0	0	0	0	0	10	5.00	1/1236	4.33	4.50	4.40	4.45	5.00
4. Were special techniqu	ies successful	3	2	0	1	1	2	4	4.13	411/889	3.54	3.90	4.02	3.99	4.13

Course-Section:	ART 212 2			Term	ı - Fal	l 201	1						Enro	llment:	16
Title:	Visual Concepts III/3D											Q	uestion	naires:	13
Instructor:	Shiflet,Nicole														
					Fre	quen	cies		Ins	structor	Course	Org	UMBC	Level	Sect
	Questions	NR	NA	1	2	3	4	5	Mean	Rank	Mean	Mean	Mean	Mean	Mean
	Laboratory														
1. Did the lab increase u	nderstanding of the material	12	0	0	0	1	0	0	3.00	****/164	****	****	4.15	4.57	****
2. Were you provided w	ith adequate background information	12	0	0	0	0	0	1	5.00	****/165	****	****	4.19	4.40	****
3. Were necessary mate	rials available for lab activities	12	0	0	0	1	0	0	3.00	****/160	****	****	4.45	4.74	****
	Seminar														
2. Was the instructor av	ailable for individual attention	12	0	0	0	1	0	0	3.00	****/66	****	4.85	4.55	4.34	****
3. Did research projects	contribute to what you learned	12	0	0	0	1	0	0	3.00	****/62	****	4.77	4.54	4.48	****
4. Did presentations con	tribute to what you learned	12	0	0	0	0	1	0	4.00	****/68	****	4.94	4.59	4.59	****
5. Were criteria for grad	ing made clear	12	0	0	0	1	0	0	3.00	****/66	****	4.49	4.20	4.34	****
	Field Work														
1. Did field experience c	ontribute to what you learned	12	0	0	1	0	0	0	2.00	****/32	****	****	4.36	4.37	****
2. Did you clearly under	stand your evaluation criteria	12	0	0	0	0	0	1	5.00	****/31	****	****	4.15	4.11	****
3. Was the instructor av	ailable for consultation	12	0	0	0	1	0	0	3.00	****/23	****	****	4.48	4.65	****
5. Did conferences help	you carry out field activities	12	0	0	1	0	0	0	2.00	****/20	****	****	4.23	4.53	****
	Self Paced														
1. Did self-paced system	o contribute to what you learned	11	0	0	0	1	0	1	4.00	****/24	****	4.25	4.17	4.60	****
2. Did study questions m	nake clear the expected goal	11	1	0	0	1	0	0	3.00	****/15	****	****	4.17	4.87	****

Course-Section:	ART 212 2			Term	- Fal	<mark>l 201</mark> :	1						Enro	llment:	16
Title:	Visual Concepts III/3D											Q	uestion	naires:	13
Instructor:	Shiflet,Nicole														
					Fre	quen	cies		Ins	structor	Course	Org	UMBC	Level	Sect
	Questions	NR	NA	1	2	3	4	5	Mean	Rank	Mean	Mean	Mean	Mean	Mean
	Self Paced														
3. Were your contacts w	ith the instructor helpful	11	0	0	0	1	0	1	4.00	****/22	****	3.75	4.07	4.93	****

Credits E	arned	Cum. GP/	4	Expected	Grades	Reasons		Туре		Majors	
00-27	2	0.00-0.99	0	А	11	Required for Majors	13	Graduate	0	Major	13
28-55	2	1.00-1.99	0	В	1						
56-83	4	2.00-2.99	1	С	1	General	0	Under-grad	13	Non-major	0
84-150	2	3.00-3.49	1	D	0						
Grad.	0	3.50-4.00	8	F	0	Electives	0	**** - Means th	ere are not	enough responses	
				Р	0			to be significan	t		
				I	0	Other	0				
				?	0						

Course-Section:	ART 212 3			Term	- Fal	<mark>l 201</mark> :	1						Enro	llment:	16
Title: \	/isual Concepts III/3D											Q	uestion	naires:	14
Instructor: F	Faura,Joseph J.														
					Fre	quen	cies		In	structor	Course	Org	UMBC	Level	Sect
(	Questions	NR	NA	1	2	3	4	5	Mean	Rank	Mean	Mean	Mean	Mean	Mean
	General														
1. Did you gain new insigl	hts,skills from this course	0	0	0	1	2	3	8	4.29	894/1520	3.58	4.32	4.31	4.36	4.29
2. Did the instructor make	e clear the expected goals	0	0	0	1	1	4	8	4.36	785/1520	3.56	4.23	4.27	4.34	4.36
3. Did the exam questions	s reflect the expected goals	0	12	0	0	0	1	1	4.50	****/1291	5.00	4.32	4.33	4.44	****
4. Did other evaluations re	eflect the expected goals	0	0	0	2	0	6	6	4.14	917/1483	3.74	4.21	4.23	4.28	4.14
5. Did assigned readings of	contribute to what you learned	0	5	1	1	2	1	4	3.67	1097/1417	3.15	3.73	4.08	4.14	3.67
6. Did written assignment	s contribute to what you learned	0	4	0	1	4	3	2	3.60	1146/1405	3.13	3.63	4.12	4.13	3.60
7. Was the grading system	n clearly explained	0	0	0	2	2	2	8	4.14	870/1504	3.52	3.89	4.16	4.15	4.14
8. How many times was c	lass cancelled	0	0	0	0	0	9	5	4.36	1247/1519	4.75	4.57	4.70	4.64	4.36
9. How would you grade t	the overall teaching effectiveness	2	0	0	1	1	7	3	4.00	891/1495	3.51	4.09	4.11	4.16	4.00
	Lecture														
1. Were the instructor's le	ectures well prepared	0	0	0	1	1	2	10	4.50	833/1459	4.08	4.41	4.47	4.52	4.50
2. Did the instructor seem	n interested in the subject	0	0	0	0	0	2	12	4.86	675/1460	4.64	4.78	4.74	4.80	4.86
3. Was lecture material pr	resented and explained clearly	0	0	0	2	0	6	6	4.14	1002/1455	3.92	4.31	4.32	4.39	4.14
4. Did the lectures contrib	oute to what you learned	0	0	0	0	1	5	8	4.50	683/1456	4.02	4.29	4.34	4.46	4.50
5. Did audiovisual techniq	ues enhance your understanding	0	0	0	0	0	3	11	4.79	126/1316	4.23	4.40	4.03	4.18	4.79
C	Discussion														
1. Did class discussions co	ontribute to what you learned	10	0	0	1	0	0	3	4.25	624/1243	3.93	4.09	4.17	4.22	4.25
2. Were all students active	ely encouraged to participate	10	0	0	0	1	1	2	4.25	770/1241	4.32	4.35	4.33	4.38	4.25
3. Did the instructor enco	urage fair and open discussion	10	0	0	0	0	1	3	4.75	404/1236	4.33	4.50	4.40	4.45	4.75

Course-Section:	ART 212 3			Term	- Fal	<mark>l 201</mark>	1						Enro	llment:	16
Title:	Visual Concepts III/3D											Q	uestion	naires:	14
Instructor:	Faura, Joseph J.														
					Fre	quen	cies		Ins	structor	Course	Org	UMBC	Level	Sect
	Questions	NR	NA	1	2	3	4	5	Mean	Rank	Mean	Mean	Mean	Mean	Mean
	Discussion														
4. Were special technique	es successful	10	1	1	0	1	1	0	2.67	****/889	3.54	3.90	4.02	3.99	****

Credits Ea	arned	Cum. GP/	4	Expected	Grades	Reasons		Туре		Majors	
00-27	1	0.00-0.99	0	А	8	Required for Majors	11	Graduate	0	Major	12
28-55	5	1.00-1.99	0	В	4						
56-83	3	2.00-2.99	1	С	0	General	1	Under-grad	14	Non-major	2
84-150	0	3.00-3.49	2	D	0						
Grad.	0	3.50-4.00	5	F	0	Electives	0	**** - Means the	ere are not	enough responses	
				Р	0			to be significan	t		
				Ι	0	Other	0				
				?	2						

Course-Section:	ART 212 4			Term	ı - Fal	<mark>l 201</mark>	1						Enro	llment:	16
Title:	Visual Concepts III/3D											Q	uestion	naires:	11
Instructor:	Faura,Joseph J.														
					Fre	quen	cies		In	structor	Course	Org	UMBC	Level	Sect
	Questions	NR	NA	1	2	3	4	5	Mean	Rank	Mean	Mean	Mean	Mean	Mean
	General														
1. Did you gain new insi	ghts,skills from this course	0	0	0	2	3	3	3	3.64	1352/1520	3.58	4.32	4.31	4.36	3.64
2. Did the instructor mal	ke clear the expected goals	0	0	1	1	6	2	1	3.09	1457/1520	3.56	4.23	4.27	4.34	3.09
3. Did the exam question	ns reflect the expected goals	0	9	0	0	0	1	1	4.50	****/1291	5.00	4.32	4.33	4.44	****
4. Did other evaluations	reflect the expected goals	0	0	1	1	2	5	2	3.55	1312/1483	3.74	4.21	4.23	4.28	3.55
5. Did assigned readings	s contribute to what you learned	0	4	1	1	2	1	2	3.29	1273/1417	3.15	3.73	4.08	4.14	3.29
6. Did written assignmer	nts contribute to what you learned	1	2	1	3	2	1	1	2.75	1371/1405	3.13	3.63	4.12	4.13	2.75
7. Was the grading system	em clearly explained	0	0	2	2	0	4	3	3.36	1369/1504	3.52	3.89	4.16	4.15	3.36
8. How many times was	class cancelled	0	0	0	0	0	3	8	4.73	887/1519	4.75	4.57	4.70	4.64	4.73
9. How would you grade	e the overall teaching effectiveness	3	0	1	0	5	1	1	3.13	1403/1495	3.51	4.09	4.11	4.16	3.13
	Lecture														
1. Were the instructor's	lectures well prepared	0	0	0	0	2	4	5	4.27	1078/1459	4.08	4.41	4.47	4.52	4.27
2. Did the instructor see	m interested in the subject	0	0	0	0	1	2	8	4.64	1084/1460	4.64	4.78	4.74	4.80	4.64
3. Was lecture material	presented and explained clearly	0	0	0	2	1	5	3	3.82	1214/1455	3.92	4.31	4.32	4.39	3.82
4. Did the lectures contr	ibute to what you learned	0	0	0	1	1	5	4	4.09	1056/1456	4.02	4.29	4.34	4.46	4.09
5. Did audiovisual techni	iques enhance your understanding	1	0	0	0	1	4	5	4.40	401/1316	4.23	4.40	4.03	4.18	4.40
	Discussion														
1. Did class discussions	contribute to what you learned	2	0	1	0	4	1	3	3.56	1040/1243	3.93	4.09	4.17	4.22	3.56
2. Were all students acti	vely encouraged to participate	2	0	0	0	1	2	6	4.56	520/1241	4.32	4.35	4.33	4.38	4.56
3. Did the instructor enc	ourage fair and open discussion	2	0	0	0	1	1	7	4.67	505/1236	4.33	4.50	4.40	4.45	4.67
4. Were special techniqu	ies successful	2	4	0	0	2	1	2	4.00	456/889	3.54	3.90	4.02	3.99	4.00

Course-Section: ART	212 4			Term	- Fal	l 201	1						Enro	llment:	16
Title: Visu	al Concepts III/3D											Q	uestion	naires:	11
Instructor: Faur	a,Joseph J.														
					Fre	quen	cies		In	structor	Course	Org	UMBC	Level	Sect
Que	stions	NR	NA	1	2	3	4	5	Mean	Rank	Mean	Mean	Mean	Mean	Mean
Labo	ratory														
1. Did the lab increase underst	tanding of the material	9	1	1	0	0	0	0	1.00	****/164	****	****	4.15	4.57	****
2. Were you provided with ade	equate background information	10	0	0	0	1	0	0	3.00	****/165	****	****	4.19	4.40	****
3. Were necessary materials av	vailable for lab activities	10	0	1	0	0	0	0	1.00	****/160	****	****	4.45	4.74	****
Sen	ninar														
1. Were assigned topics releva	nt to the announced theme	9	1	0	0	1	0	0	3.00	****/67	****	5.00	4.60	4.33	****
2. Was the instructor available	for individual attention	10	0	0	0	0	1	0	4.00	****/66	****	4.85	4.55	4.34	****
4. Did presentations contribute	e to what you learned	10	0	0	0	1	0	0	3.00	****/68	****	4.94	4.59	4.59	****
5. Were criteria for grading ma	ade clear	10	0	0	0	1	0	0	3.00	****/66	****	4.49	4.20	4.34	****
Field	Work														
1. Did field experience contribution	ute to what you learned	10	0	0	1	0	0	0	2.00	****/32	****	****	4.36	4.37	****
2. Did you clearly understand	your evaluation criteria	10	0	1	0	0	0	0	1.00	****/31	****	****	4.15	4.11	****
4. To what degree could you d	liscuss your evaluations	10	0	0	0	1	0	0	3.00	****/27	****	****	4.23	4.67	****
5. Did conferences help you ca	arry out field activities	10	0	1	0	0	0	0	1.00	****/20	****	****	4.23	4.53	****
Self	Paced														
1. Did self-paced system contr	ibute to what you learned	9	0	0	0	0	0	2	5.00	****/24	****	4.25	4.17	4.60	****
2. Did study questions make cl	lear the expected goal	9	1	0	0	0	1	0	4.00	****/15	****	****	4.17	4.87	****
3. Were your contacts with the	e instructor helpful	9	0	1	0	0	1	0	2.50	****/22	****	3.75	4.07	4.93	****
4. Was the feedback/tutoring b	by proctors helpful	9	0	1	0	1	0	0	2.00	****/15	****	****	4.06	4.85	****

Course-Section:	ART 212 4			Term	- Fall	2 <b>01</b>	1						Enro	llment:	16
Title:	Visual Concepts III/3D											Q	uestion	naires:	11
Instructor:	Faura,Joseph J.														
					Fre	quen	cies		In	structor	Course	Org	UMBC	Level	Sect
	Questions	NR	NA	1	2	3	4	5	Mean	Rank	Mean	Mean	Mean	Mean	Mean
	Self Paced														
5. Were there enough pr	roctors for all the students	9	0	0	1	0	1	0	3.00	****/12	****	****	4.16	4.86	****

Credits Ea	arned	Cum. GP/	4	Expected	Grades	Reasons		Туре		Majors	
00-27	0	0.00-0.99	0	А	8	Required for Majors	9	Graduate	0	Major	7
28-55	0	1.00-1.99	0	В	2						
56-83	3	2.00-2.99	1	С	0	General	0	Under-grad	11	Non-major	4
84-150	2	3.00-3.49	1	D	0						
Grad.	0	3.50-4.00	1	F	0	Electives	0	**** - Means the	ere are not	enough responses	
				Р	0			to be significan	t		
				Ι	0	Other	0				
				?	1						

Course-Section:	ART 213 1			Term	ı - Fal	<mark>l 201</mark>	1						Enro	llment:	17
Title:	Visual Concepts IV/4D											Q	uestion	naires:	15
Instructor:	Valiente, Christ														
					Fre	quen	cies		In	structor	Course	Org	UMBC	Level	Sect
	Questions	NR	NA	1	2	3	4	5	Mean	Rank	Mean	Mean	Mean	Mean	Mean
	General														
1. Did you gain new insi	ghts,skills from this course	0	0	0	0	0	5	10	4.67	399/1520	4.17	4.32	4.31	4.36	4.67
2. Did the instructor ma	ke clear the expected goals	1	0	0	0	6	4	4	3.86	1218/1520	3.85	4.23	4.27	4.34	3.86
3. Did the exam question	ns reflect the expected goals	0	11	0	0	0	2	2	4.50	546/1291	4.50	4.32	4.33	4.44	4.50
4. Did other evaluations	reflect the expected goals	0	0	0	0	3	5	7	4.27	789/1483	3.84	4.21	4.23	4.28	4.27
5. Did assigned readings	s contribute to what you learned	2	5	0	1	2	3	2	3.75	1040/1417	3.53	3.73	4.08	4.14	3.75
6. Did written assignmer	nts contribute to what you learned	2	5	0	1	2	0	5	4.13	776/1405	3.42	3.63	4.12	4.13	4.13
7. Was the grading syste	em clearly explained	2	0	0	0	4	5	4	4.00	999/1504	3.43	3.89	4.16	4.15	4.00
8. How many times was	class cancelled	2	0	0	0	1	11	1	4.00	1435/1519	4.43	4.57	4.70	4.64	4.00
9. How would you grade	e the overall teaching effectiveness	1	0	0	0	4	6	4	4.00	891/1495	3.71	4.09	4.11	4.16	4.00
	Lecture														
1. Were the instructor's	lectures well prepared	0	0	0	0	4	5	6	4.13	1174/1459	4.07	4.41	4.47	4.52	4.13
2. Did the instructor see	m interested in the subject	0	0	0	0	0	1	14	4.93	381/1460	4.68	4.78	4.74	4.80	4.93
3. Was lecture material	presented and explained clearly	0	0	0	0	4	7	4	4.00	1075/1455	3.95	4.31	4.32	4.39	4.00
4. Did the lectures contr	ibute to what you learned	0	0	0	1	0	7	7	4.33	866/1456	3.89	4.29	4.34	4.46	4.33
5. Did audiovisual techn	iques enhance your understanding	0	0	0	0	0	3	12	4.80	114/1316	4.39	4.40	4.03	4.18	4.80
	Discussion			-	-	-		-				_	-		
1. Did class discussions	contribute to what you learned	2	0	1	0	3	5	4	3.85	881/1243	3.82	4.09	4.17	4.22	3.85
2. Were all students acti	ively encouraged to participate	2	0	0	0	2	5	6	4.31	734/1241	4.16	4.35	4.33	4.38	4.31
3. Did the instructor end	ourage fair and open discussion	2	0	0	0	0	4	9	4.69	476/1236	4.46	4.50	4.40	4.45	4.69
4. Were special techniqu	ues successful	2	7	1	0	0	2	3	4.00	456/889	3.72	3.90	4.02	3.99	4.00

Course-Section:	ART 213 1			Term	ı - Fal	l 201	1						Enro	llment:	17
Title:	Visual Concepts IV/4D							9				Q	uestion	naires:	15
Instructor:	Valiente,Christ														
					Fre	quen	cies		In	structor	Course	Org	UMBC	Level	Sect
	Questions	NR	NA	1	2	3	4	5	Mean	Rank	Mean	Mean	Mean	Mean	Mean
	Laboratory														
1. Did the lab increase up	nderstanding of the material	13	0	0	0	0	0	2	5.00	****/164	****	****	4.15	4.57	****
2. Were you provided wi	th adequate background information	13	0	0	0	0	0	2	5.00	****/165	****	****	4.19	4.40	****
3. Were necessary mater	rials available for lab activities	13	0	0	0	0	0	2	5.00	****/160	****	****	4.45	4.74	****
4. Did the lab instructor	provide assistance	13	0	0	0	0	0	2	5.00	****/158	****	****	4.36	4.63	****
5. Were requirements for	r lab reports clearly specified	13	0	0	0	0	0	2	5.00	****/150	****	****	4.05	4.59	****
	Seminar														
1. Were assigned topics	relevant to the announced theme	13	0	0	0	0	0	2	5.00	****/67	****	5.00	4.60	4.33	****
2. Was the instructor ava	ailable for individual attention	13	0	0	0	0	0	2	5.00	****/66	****	4.85	4.55	4.34	****
3. Did research projects	contribute to what you learned	13	0	0	0	0	0	2	5.00	****/62	****	4.77	4.54	4.48	****
4. Did presentations con	tribute to what you learned	13	0	0	0	0	0	2	5.00	****/68	****	4.94	4.59	4.59	****
5. Were criteria for gradi	ing made clear	13	0	0	0	0	0	2	5.00	****/66	****	4.49	4.20	4.34	****
	Field Work														
1. Did field experience co	ontribute to what you learned	13	0	0	0	0	0	2	5.00	****/32	****	****	4.36	4.37	****
2. Did you clearly unders	stand your evaluation criteria	13	0	0	0	0	0	2	5.00	****/31	****	****	4.15	4.11	****
3. Was the instructor ava	ailable for consultation	13	0	0	0	0	0	2	5.00	****/23	****	****	4.48	4.65	****
4. To what degree could	you discuss your evaluations	13	0	0	0	0	0	2	5.00	****/27	****	****	4.23	4.67	****
5. Did conferences help	you carry out field activities	13	0	0	0	0	0	2	5.00	****/20	****	****	4.23	4.53	****
	Self Paced														
1. Did self-paced system	contribute to what you learned	13	0	0	0	0	0	2	5.00	****/24	****	4.25	4.17	4.60	****
2. Did study questions m	nake clear the expected goal	13	0	0	0	0	0	2	5.00	****/15	****	****	4.17	4.87	****
3. Were your contacts wi	ith the instructor helpful	13	0	0	0	0	0	2	5.00	****/22	****	3.75	4.07	4.93	****

Course-Section:	ART 213 1			Term	- Fall	l 201:	1						Enro	llment:	17
Title:	Visual Concepts IV/4D											Q	uestion	naires:	15
Instructor:	Valiente,Christ														
					Fre	quen	cies		Ins	structor	Course	Org	UMBC	Level	Sect
Questions			NA	1	2	3	4	5	Mean	Rank	Mean	Mean	Mean	Mean	Mean
Self Paced															
4. Was the feedback/tutoring by proctors helpful		13	0	0	0	0	0	2	5.00	****/15	****	****	4.06	4.85	****
5. Were there enough proctors for all the students			0	0	0	0	0	2	5.00	****/12	****	****	4.16	4.86	****

<b>Credits Earned</b>		Cum. GPA		Expected Grades		Reasons		Туре		Majors		
00-27	0	0.00-0.99	0	А	12	Required for Majors	14	Graduate	0	Major	7	
28-55	3	1.00-1.99	0	В	1							
56-83	3	2.00-2.99	0	С	1	General	0	Under-grad	15	Non-major	8	
84-150	3	3.00-3.49	2	D	0							
Grad.	0	3.50-4.00	6	F	0	Electives	0	**** - Means the	ere are not	enough responses		
				Р	0			to be significan	t			
				I	0	Other	0					
				?	1							

Course-Section: ART 213 2 Title: Visual Concepts IV/4D				Term	<mark>ı - Fal</mark>	<mark>l 201</mark>	1						Enro	llment:	15
												Q	uestion	naires:	14
Instructor:	Silberg,Steven														
					Fre	quen	cies		In	structor	Course	Org	UMBC	Level	Sect
	Questions	NR	NA	1	2	3	4	5	Mean	Rank	Mean	Mean	Mean	Mean	Mean
	General		-	-				-					_		
1. Did you gain new insights, skills from this course			0	1	0	0	4	9	4.43	725/1520	4.17	4.32	4.31	4.36	4.43
2. Did the instructor ma	ke clear the expected goals	0	0	0	0	0	4	10	4.71	294/1520	3.85	4.23	4.27	4.34	4.71
3. Did the exam question	ns reflect the expected goals	0	13	0	0	0	0	1	5.00	****/1291	4.50	4.32	4.33	4.44	****
4. Did other evaluations	reflect the expected goals	0	1	0	0	1	4	8	4.54	464/1483	3.84	4.21	4.23	4.28	4.54
5. Did assigned readings	s contribute to what you learned	0	8	0	0	1	1	4	4.50	362/1417	3.53	3.73	4.08	4.14	4.50
6. Did written assignmer	nts contribute to what you learned	0	3	0	0	1	4	6	4.45	445/1405	3.42	3.63	4.12	4.13	4.45
7. Was the grading system	em clearly explained	0	0	0	0	0	2	12	4.86	112/1504	3.43	3.89	4.16	4.15	4.86
8. How many times was	class cancelled	0	0	0	0	0	2	12	4.86	693/1519	4.43	4.57	4.70	4.64	4.86
9. How would you grade	e the overall teaching effectiveness	2	0	0	0	1	4	7	4.50	351/1495	3.71	4.09	4.11	4.16	4.50
	Lecture														
1. Were the instructor's	lectures well prepared	0	0	0	0	1	1	12	4.79	409/1459	4.07	4.41	4.47	4.52	4.79
2. Did the instructor see	m interested in the subject	0	0	0	0	0	0	14	5.00	1/1460	4.68	4.78	4.74	4.80	5.00
3. Was lecture material	presented and explained clearly	0	0	0	0	0	2	12	4.86	215/1455	3.95	4.31	4.32	4.39	4.86
4. Did the lectures contr	ibute to what you learned	0	0	1	0	0	3	10	4.50	683/1456	3.89	4.29	4.34	4.46	4.50
5. Did audiovisual techniques enhance your understanding		1	0	0	0	1	0	12	4.85	100/1316	4.39	4.40	4.03	4.18	4.85
	Discussion														
1. Did class discussions	1. Did class discussions contribute to what you learned		0	1	2	0	3	5	3.82	897/1243	3.82	4.09	4.17	4.22	3.82
2. Were all students acti	vely encouraged to participate	3	0	0	0	1	1	9	4.73	354/1241	4.16	4.35	4.33	4.38	4.73
3. Did the instructor enc	ourage fair and open discussion	3	0	0	0	1	2	8	4.64	534/1236	4.46	4.50	4.40	4.45	4.64
4. Were special techniqu	ies successful	3	5	0	1	2	0	3	3.83	583/889	3.72	3.90	4.02	3.99	3.83

Course-Section: ART 213 2			Term	- Fal	l 201	1						Enro	llment:	15
Title: Visual Concepts IV/4D											Q	uestion	naires:	14
Instructor: Silberg,Steven														
				Fre	quen	cies		Ins	structor	Course	Org	UMBC	Level	Sect
Questions	NR	NA	1	2	3	4	5	Mean	Rank	Mean	Mean	Mean	Mean	Mean
Laboratory														
2. Were you provided with adequate background information	13	0	0	0	0	0	1	5.00	****/165	****	****	4.19	4.40	****
3. Were necessary materials available for lab activities	13	0	0	0	0	0	1	5.00	****/160	****	****	4.45	4.74	****
Field Work														
1. Did field experience contribute to what you learned	13	0	0	0	0	0	1	5.00	****/32	****	****	4.36	4.37	****
2. Did you clearly understand your evaluation criteria	13	0	0	0	0	0	1	5.00	****/31	****	****	4.15	4.11	****
3. Was the instructor available for consultation	13	0	0	0	0	0	1	5.00	****/23	****	****	4.48	4.65	****
4. To what degree could you discuss your evaluations	13	0	0	0	0	0	1	5.00	****/27	****	****	4.23	4.67	****
5. Did conferences help you carry out field activities	13	0	0	0	0	1	0	4.00	****/20	****	****	4.23	4.53	****
Self Paced														
1. Did self-paced system contribute to what you learned	13	0	0	0	0	0	1	5.00	****/24	****	4.25	4.17	4.60	****
		_		_										

#### **Frequency Distribution**

Credits E	arned	Cum. GP/	4	Expected	Grades	Reasons		Туре		Majors
00-27	0	0.00-0.99	0	А	12	Required for Majors	13	Graduate	0	Major
28-55	3	1.00-1.99	0	В	2					
56-83	4	2.00-2.99	1	С	0	General	0	Under-grad	14	Non-major
84-150	2	3.00-3.49	3	D	0					
Grad.	0	3.50-4.00	1	F	0	Electives	0	**** - Means the	ere are not	enough responses
				Р	0			to be significan	t	
				I	0	Other	0			
				?	0					

14

0

Course-Section: ART 213 3			Term	- Fall	l 201:	L						Enro	llment:	16
Title: Visual Concepts	IV/4D										Q	uestion	naires:	7
Instructor: Vargas Rodrigu	e													
				Fre	quen	cies		In	structor	Course	Org	UMBC	Level	Sect
Questions	NR	NA	1	2	3	4	5	Mean	Rank	Mean	Mean	Mean	Mean	Mean
General														
1. Did you gain new insights, skills from this o	course 0	0	2	0	2	2	1	3.00	1498/1520	4.17	4.32	4.31	4.36	3.00
2. Did the instructor make clear the expected	d goals 0	0	2	1	2	1	1	2.71	1505/1520	3.85	4.23	4.27	4.34	2.71
4. Did other evaluations reflect the expected	goals 0	3	1	0	3	0	0	2.50	1476/1483	3.84	4.21	4.23	4.28	2.50
5. Did assigned readings contribute to what	you learned 0	4	1	0	2	0	0	2.33	1401/1417	3.53	3.73	4.08	4.14	2.33
6. Did written assignments contribute to what	at you learned 0	3	3	0	0	1	0	1.75	1405/1405	3.42	3.63	4.12	4.13	1.75
7. Was the grading system clearly explained	0	0	4	2	1	0	0	1.57	1499/1504	3.43	3.89	4.16	4.15	1.57
8. How many times was class cancelled	0	1	0	0	1	2	3	4.33	1260/1519	4.43	4.57	4.70	4.64	4.33
9. How would you grade the overall teaching	effectiveness 0	0	1	1	5	0	0	2.57	1478/1495	3.71	4.09	4.11	4.16	2.57
Lecture														
1. Were the instructor's lectures well prepare	ed 0	0	1	0	4	1	1	3.14	1429/1459	4.07	4.41	4.47	4.52	3.14
2. Did the instructor seem interested in the s	subject 0	0	0	1	1	2	3	4.00	1394/1460	4.68	4.78	4.74	4.80	4.00
3. Was lecture material presented and explain	ined clearly 0	0	1	2	2	1	1	2.86	1422/1455	3.95	4.31	4.32	4.39	2.86
4. Did the lectures contribute to what you lea	arned 0	0	3	1	1	1	1	2.43	1447/1456	3.89	4.29	4.34	4.46	2.43
5. Did audiovisual techniques enhance your	understanding 0	0	1	1	2	2	1	3.14	1190/1316	4.39	4.40	4.03	4.18	3.14
Discussion														
1. Did class discussions contribute to what ye	ou learned 2	0	1	0	2	1	1	3.20	1158/1243	3.82	4.09	4.17	4.22	3.20
2. Were all students actively encouraged to p	participate 2	0	1	0	3	0	1	3.00	1206/1241	4.16	4.35	4.33	4.38	3.00
3. Did the instructor encourage fair and oper	n discussion 2	0	0	0	2	1	2	4.00	947/1236	4.46	4.50	4.40	4.45	4.00

Course-Section:	ART 213 3			Term	- Fal	<b>201</b>	L						Enro	llment:	16
Title:	Visual Concepts IV/4D											Q	uestion	naires:	7
Instructor:	Vargas Rodrigue														
					Fre	quen	cies		Ins	tructor	Course	Org	UMBC	Level	Sect
	Questions	NR	NA	1	2	3	4	5	Mean	Rank	Mean	Mean	Mean	Mean	Mean
	Discussion														
4. Were special technique	es successful	2	2	0	1	1	0	1	3.33	757/889	3.72	3.90	4.02	3.99	3.33

Credits E	arned	Cum. GP/	4	Expected	Grades	Reasons		Туре		Majors	
00-27	1	0.00-0.99	0	А	4	Required for Majors	6	Graduate	0	Major	5
28-55	1	1.00-1.99	0	В	1						
56-83	3	2.00-2.99	0	С	1	General	0	Under-grad	7	Non-major	2
84-150	0	3.00-3.49	4	D	0						
Grad.	0	3.50-4.00	0	F	0	Electives	0	**** - Means the	ere are not	enough responses	
				Р	0			to be significant			
				Ι	0	Other	0				
				?	1						

Course-Section:	ART 213 4			Term	ı - Fal	<mark>l 201</mark> :	1						Enro	llment:	15
Title:	Visual Concepts IV/4D											Q	uestion	naires:	15
Instructor:	Hayleck,Andrew														
					Fre	quen	cies		In	structor	Course	Org	UMBC	Level	Sect
	Questions	NR	NA	1	2	3	4	5	Mean	Rank	Mean	Mean	Mean	Mean	Mean
	General														
1. Did you gain new insi	ghts,skills from this course	0	0	0	0	1	4	10	4.60	479/1520	4.17	4.32	4.31	4.36	4.60
2. Did the instructor ma	ke clear the expected goals	0	0	1	0	2	5	7	4.13	997/1520	3.85	4.23	4.27	4.34	4.13
3. Did the exam questio	ns reflect the expected goals	0	11	0	0	1	0	3	4.50	546/1291	4.50	4.32	4.33	4.44	4.50
4. Did other evaluations	reflect the expected goals	0	0	0	0	6	2	7	4.07	980/1483	3.84	4.21	4.23	4.28	4.07
5. Did assigned readings	s contribute to what you learned	0	12	0	1	0	1	1	3.67	****/1417	3.53	3.73	4.08	4.14	****
6. Did written assignme	nts contribute to what you learned	0	9	1	1	1	1	2	3.33	1266/1405	3.42	3.63	4.12	4.13	3.33
7. Was the grading system	em clearly explained	0	2	2	3	2	1	5	3.31	1390/1504	3.43	3.89	4.16	4.15	3.31
8. How many times was	class cancelled	0	0	0	0	0	7	8	4.53	1097/1519	4.43	4.57	4.70	4.64	4.53
9. How would you grade	e the overall teaching effectiveness	2	0	0	1	4	5	3	3.77	1129/1495	3.71	4.09	4.11	4.16	3.77
	Lecture														
1. Were the instructor's	lectures well prepared	1	0	0	1	2	4	7	4.21	1124/1459	4.07	4.41	4.47	4.52	4.21
2. Did the instructor see	m interested in the subject	1	0	0	0	0	3	11	4.79	845/1460	4.68	4.78	4.74	4.80	4.79
3. Was lecture material	presented and explained clearly	1	0	0	1	2	6	5	4.07	1042/1455	3.95	4.31	4.32	4.39	4.07
4. Did the lectures contr	ibute to what you learned	1	0	0	0	2	6	6	4.29	918/1456	3.89	4.29	4.34	4.46	4.29
5. Did audiovisual techn	iques enhance your understanding	2	0	0	0	0	3	10	4.77	138/1316	4.39	4.40	4.03	4.18	4.77
	Discussion														
1. Did class discussions	contribute to what you learned	5	0	0	0	1	4	5	4.40	516/1243	3.82	4.09	4.17	4.22	4.40
2. Were all students act	ively encouraged to participate	5	0	0	0	0	4	6	4.60	476/1241	4.16	4.35	4.33	4.38	4.60
3. Did the instructor end	courage fair and open discussion	5	0	0	1	0	2	7	4.50	649/1236	4.46	4.50	4.40	4.45	4.50

Course-Section:	ART 213 4			Term	- Fall	<b>201</b>	L						Enro	llment:	15
Title:	Visual Concepts IV/4D											Q	uestion	naires:	15
Instructor:	Hayleck,Andrew														
					Fre	quen	cies		Ins	structor	Course	Org	UMBC	Level	Sect
	Questions	NR	NA	1	2	3	4	5	Mean	Rank	Mean	Mean	Mean	Mean	Mean
	Discussion														
4. Were special technique	es successful	5	7	0	0	1	0	2	4.33	****/889	3.72	3.90	4.02	3.99	****

Credits Ea	arned	Cum. GP/	4	Expected	Grades	Reasons		Туре		Majors	
00-27	0	0.00-0.99	0	А	14	Required for Majors	13	Graduate	0	Major	11
28-55	1	1.00-1.99	0	В	1						
56-83	1	2.00-2.99	1	С	0	General	0	Under-grad	15	Non-major	4
84-150	1	3.00-3.49	0	D	0						
Grad.	0	3.50-4.00	4	F	0	Electives	1	**** - Means the	ere are not	enough responses	
				Р	0			to be significan	t		
				I	0	Other	0				
				?	0						

Course-Section:	ART 214 1			Term	ı - Fal	<mark>l 201</mark> :	1						Enro	llment:	15
Title:	Drawing I											Q	uestion	naires:	11
Instructor:	Kissack,Lyle														
					Fre	quen	cies		In	structor	Course	Org	UMBC	Level	Sect
	Questions	NR	NA	1	2	3	4	5	Mean	Rank	Mean	Mean	Mean	Mean	Mean
	General														
1. Did you gain new insi	ghts,skills from this course	0	0	0	0	0	3	8	4.73	323/1520	4.68	4.32	4.31	4.36	4.73
2. Did the instructor mal	ke clear the expected goals	0	0	0	0	0	3	8	4.73	283/1520	4.74	4.23	4.27	4.34	4.73
3. Did the exam question	ns reflect the expected goals	0	9	0	0	0	0	2	5.00	****/1291	5.00	4.32	4.33	4.44	****
4. Did other evaluations	reflect the expected goals	1	0	0	0	0	3	7	4.70	274/1483	4.71	4.21	4.23	4.28	4.70
5. Did assigned readings	contribute to what you learned	0	9	0	0	0	0	2	5.00	****/1417	3.00	3.73	4.08	4.14	****
6. Did written assignmer	nts contribute to what you learned	0	10	0	0	0	0	1	5.00	****/1405	3.69	3.63	4.12	4.13	****
7. Was the grading system	em clearly explained	0	2	1	0	3	3	2	3.56	1305/1504	4.00	3.89	4.16	4.15	3.56
8. How many times was	class cancelled	0	0	1	0	1	8	1	3.73	1503/1519	4.34	4.57	4.70	4.64	3.73
9. How would you grade	the overall teaching effectiveness	1	0	0	0	0	0	10	5.00	1/1495	4.61	4.09	4.11	4.16	5.00
	Lecture														
1. Were the instructor's	lectures well prepared	1	0	0	0	0	2	8	4.80	374/1459	4.79	4.41	4.47	4.52	4.80
2. Did the instructor see	m interested in the subject	2	0	0	0	0	0	9	5.00	1/1460	4.93	4.78	4.74	4.80	5.00
3. Was lecture material	presented and explained clearly	1	0	0	0	0	2	8	4.80	268/1455	4.68	4.31	4.32	4.39	4.80
4. Did the lectures contr	ibute to what you learned	1	0	0	0	0	2	8	4.80	315/1456	4.85	4.29	4.34	4.46	4.80
5. Did audiovisual techni	iques enhance your understanding	1	2	0	0	2	1	5	4.38	427/1316	4.27	4.40	4.03	4.18	4.38
	Discussion														
1. Did class discussions	contribute to what you learned	2	0	0	0	1	2	6	4.56	372/1243	4.24	4.09	4.17	4.22	4.56
2. Were all students acti	vely encouraged to participate	2	0	0	0	0	0	9	5.00	1/1241	4.59	4.35	4.33	4.38	5.00
3. Did the instructor enc	ourage fair and open discussion	2	0	0	0	0	0	9	5.00	1/1236	4.67	4.50	4.40	4.45	5.00
4. Were special techniqu	ies successful	2	1	0	0	2	3	3	4.13	411/889	3.38	3.90	4.02	3.99	4.13

Course-Section:	ART 214 1			Term	- Fal	l 201	1						Enro	llment:	15
Title:	Drawing I							2				Q	uestion	naires:	11
Instructor:	Kissack,Lyle														
					Fre	quen	cies		Ins	structor	Course	Org	UMBC	Level	Sect
	Questions	NR	NA	1	2	3	4	5	Mean	Rank	Mean	Mean	Mean	Mean	Mean
	Seminar														
1. Were assigned topics	relevant to the announced theme	9	1	0	0	0	0	1	5.00	****/67	****	5.00	4.60	4.33	****
2. Was the instructor ava	ailable for individual attention	10	0	0	0	0	0	1	5.00	****/66	****	4.85	4.55	4.34	****
3. Did research projects	contribute to what you learned	10	0	0	0	0	0	1	5.00	****/62	****	4.77	4.54	4.48	****
4. Did presentations con	tribute to what you learned	10	0	0	0	0	0	1	5.00	****/68	****	4.94	4.59	4.59	****
5. Were criteria for grad	ing made clear	10	0	0	0	0	0	1	5.00	****/66	****	4.49	4.20	4.34	****
	Self Paced														
1. Did self-paced system	contribute to what you learned	10	0	0	0	1	0	0	3.00	****/24	****	4.25	4.17	4.60	****
3. Were your contacts w	ith the instructor helpful	10	0	0	0	0	0	1	5.00	****/22	****	3.75	4.07	4.93	****

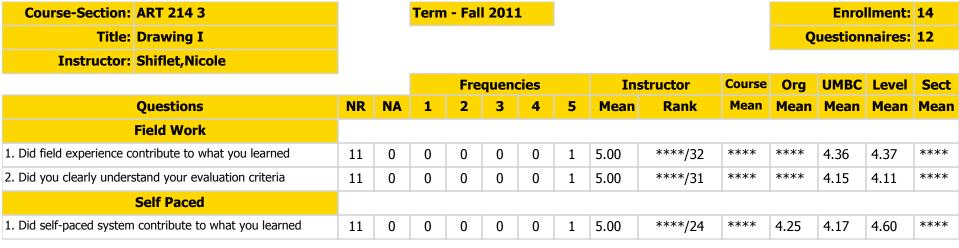
Credits Ea	arned	Cum. GP/	4	Expected	Grades	Reasons		Туре		Majors	
00-27	2	0.00-0.99	0	А	7	Required for Majors	8	Graduate	0	Major	4
28-55	2	1.00-1.99	1	В	2						
56-83	0	2.00-2.99	0	С	0	General	0	Under-grad	11	Non-major	7
84-150	0	3.00-3.49	0	D	0						
Grad.	0	3.50-4.00	0	F	0	Electives	2	**** - Means th	ere are not	enough responses	
				Р	0			to be significan	t		
				I	0	Other	0				
				?	2						

Course-Section: ART 214 2			Term	ı - Fal	<mark>l 201</mark>	1						Enro	lment:	13
Title: Drawing I											Q	uestion	naires:	9
Instructor: Shellow,Leslie														
				Fre	quen	cies		In	structor	Course	Org	UMBC	Level	Sect
Questions	NR	NA	1	2	3	4	5	Mean	Rank	Mean	Mean	Mean	Mean	Mean
General														
1. Did you gain new insights, skills from this course	0	0	0	0	0	2	7	4.78	265/1520	4.68	4.32	4.31	4.36	4.78
2. Did the instructor make clear the expected goals	0	0	0	0	0	2	7	4.78	226/1520	4.74	4.23	4.27	4.34	4.78
3. Did the exam questions reflect the expected goals	0	6	0	0	0	0	3	5.00	1/1291	5.00	4.32	4.33	4.44	5.00
4. Did other evaluations reflect the expected goals	0	0	0	0	1	2	6	4.56	446/1483	4.71	4.21	4.23	4.28	4.56
5. Did assigned readings contribute to what you learned	0	7	0	0	0	1	1	4.50	****/1417	3.00	3.73	4.08	4.14	****
6. Did written assignments contribute to what you learned	0	1	0	2	1	1	4	3.88	985/1405	3.69	3.63	4.12	4.13	3.88
7. Was the grading system clearly explained	0	0	0	0	2	4	3	4.11	904/1504	4.00	3.89	4.16	4.15	4.11
8. How many times was class cancelled	0	0	0	0	0	3	6	4.67	956/1519	4.34	4.57	4.70	4.64	4.67
9. How would you grade the overall teaching effectiveness	; 3	0	0	0	0	3	3	4.50	351/1495	4.61	4.09	4.11	4.16	4.50
Lecture														
1. Were the instructor's lectures well prepared	1	0	0	0	0	2	6	4.75	463/1459	4.79	4.41	4.47	4.52	4.75
2. Did the instructor seem interested in the subject	1	0	0	0	0	0	8	5.00	1/1460	4.93	4.78	4.74	4.80	5.00
3. Was lecture material presented and explained clearly	1	0	0	0	0	1	7	4.88	194/1455	4.68	4.31	4.32	4.39	4.88
4. Did the lectures contribute to what you learned	1	0	0	0	0	0	8	5.00	1/1456	4.85	4.29	4.34	4.46	5.00
5. Did audiovisual techniques enhance your understanding	1	2	1	0	1	1	3	3.83	871/1316	4.27	4.40	4.03	4.18	3.83
Discussion														
1. Did class discussions contribute to what you learned	4	0	0	0	1	0	4	4.60	339/1243	4.24	4.09	4.17	4.22	4.60
2. Were all students actively encouraged to participate	4	0	0	0	0	1	4	4.80	273/1241	4.59	4.35	4.33	4.38	4.80
3. Did the instructor encourage fair and open discussion	4	0	0	0	0	0	5	5.00	1/1236	4.67	4.50	4.40	4.45	5.00

Course-Section:	ART 214 2			Term	- Fall	<b>201</b> :	L						Enro	llment:	13
Title:	Drawing I											Q	uestion	naires:	9
Instructor:	Shellow,Leslie														
					Fre	quen	cies		Ins	tructor	Course	Org	UMBC	Level	Sect
	Questions	NR	NA	1	2	3	4	5	Mean	Rank	Mean	Mean	Mean	Mean	Mean
	Discussion														
4. Were special technique	les successful	4	2	1	0	1	0	1	3.00	822/889	3.38	3.90	4.02	3.99	3.00

Credits E	arned	Cum. GP/	4	Expected	Grades	Reasons		Туре		Majors	
00-27	0	0.00-0.99	0	А	5	Required for Majors	3	Graduate	0	Major	5
28-55	0	1.00-1.99	0	В	1						
56-83	0	2.00-2.99	0	С	0	General	1	Under-grad	9	Non-major	4
84-150	1	3.00-3.49	2	D	0						
Grad.	0	3.50-4.00	1	F	0	Electives	2	**** - Means the	ere are not	enough responses	
				Р	0			to be significant			
				I	0	Other	0				
				?	3						

Course-Section:	ART 214 3			Term	ı - Fal	<mark>l 201</mark> :	1						Enro	llment:	14
Title:	Drawing I											Q	uestion	naires:	12
Instructor:	Shiflet,Nicole														
					Fre	quen	cies		In	structor	Course	Org	UMBC	Level	Sect
	Questions	NR	NA	1	2	3	4	5	Mean	Rank	Mean	Mean	Mean	Mean	Mean
	General														
1. Did you gain new insi	ghts,skills from this course	0	0	0	0	1	5	6	4.42	740/1520	4.68	4.32	4.31	4.36	4.42
2. Did the instructor ma	ke clear the expected goals	0	0	0	0	0	3	9	4.75	249/1520	4.74	4.23	4.27	4.34	4.75
3. Did the exam question	ns reflect the expected goals	0	9	0	0	0	0	3	5.00	1/1291	5.00	4.32	4.33	4.44	5.00
4. Did other evaluations	reflect the expected goals	0	0	0	0	0	1	11	4.92	95/1483	4.71	4.21	4.23	4.28	4.92
5. Did assigned readings	contribute to what you learned	0	10	0	0	1	0	1	4.00	****/1417	3.00	3.73	4.08	4.14	****
6. Did written assignmer	nts contribute to what you learned	0	11	0	0	0	0	1	5.00	****/1405	3.69	3.63	4.12	4.13	****
7. Was the grading system	em clearly explained	0	1	0	1	2	2	6	4.18	825/1504	4.00	3.89	4.16	4.15	4.18
8. How many times was	class cancelled	0	0	0	0	0	9	3	4.25	1314/1519	4.34	4.57	4.70	4.64	4.25
9. How would you grade	the overall teaching effectiveness	3	0	0	0	0	5	4	4.44	430/1495	4.61	4.09	4.11	4.16	4.44
	Lecture														
1. Were the instructor's	lectures well prepared	1	0	0	0	1	1	9	4.73	516/1459	4.79	4.41	4.47	4.52	4.73
2. Did the instructor see	m interested in the subject	1	0	0	0	1	1	9	4.73	962/1460	4.93	4.78	4.74	4.80	4.73
3. Was lecture material	presented and explained clearly	1	0	0	0	1	2	8	4.64	487/1455	4.68	4.31	4.32	4.39	4.64
4. Did the lectures contr	ibute to what you learned	2	0	0	0	0	2	8	4.80	315/1456	4.85	4.29	4.34	4.46	4.80
5. Did audiovisual techn	iques enhance your understanding	3	1	0	0	2	1	5	4.38	427/1316	4.27	4.40	4.03	4.18	4.38
	Discussion														
1. Did class discussions	contribute to what you learned	5	0	1	0	0	2	4	4.14	708/1243	4.24	4.09	4.17	4.22	4.14
2. Were all students acti	vely encouraged to participate	5	0	0	0	1	1	5	4.57	502/1241	4.59	4.35	4.33	4.38	4.57
3. Did the instructor end	ourage fair and open discussion	5	0	0	0	0	1	6	4.86	277/1236	4.67	4.50	4.40	4.45	4.86
4. Were special techniqu	ies successful	5	5	0	0	0	1	1	4.50	****/889	3.38	3.90	4.02	3.99	****



Credits E	arned	Cum. GP/	4	Expected	Grades	Reasons		Туре		Majors	
00-27	3	0.00-0.99	1	А	6	Required for Majors	6	Graduate	0	Major	10
28-55	1	1.00-1.99	0	В	2						
56-83	2	2.00-2.99	2	С	1	General	0	Under-grad	12	Non-major	2
84-150	0	3.00-3.49	1	D	0						
Grad.	0	3.50-4.00	1	F	0	Electives	1	**** - Means th	ere are not	enough responses	
				Р	0			to be significan	t		
				I	0	Other	2				
				?	2						

Course-Section: ART 214 4			Term	- Fal	l 201	1						Enro	llment:	16
Title: Drawing I											Q	uestion	naires:	10
Instructor: Kissack,Lyle														
				Fre	quen	cies		In	structor	Course	Org	UMBC	Level	Sect
Questions	NR	NA	1	2	3	4	5	Mean	Rank	Mean	Mean	Mean	Mean	Mean
General														
1. Did you gain new insights, skills from this course	0	0	0	0	1	0	9	4.80	230/1520	4.68	4.32	4.31	4.36	4.80
2. Did the instructor make clear the expected goals	0	0	0	0	1	1	8	4.70	306/1520	4.74	4.23	4.27	4.34	4.70
3. Did the exam questions reflect the expected goals	2	6	0	0	0	1	1	4.50	****/1291	5.00	4.32	4.33	4.44	****
4. Did other evaluations reflect the expected goals	1	0	0	0	1	1	7	4.67	324/1483	4.71	4.21	4.23	4.28	4.67
5. Did assigned readings contribute to what you learned	0	7	0	1	1	1	0	3.00	1348/1417	3.00	3.73	4.08	4.14	3.00
6. Did written assignments contribute to what you learned	0	6	0	1	1	1	1	3.50	1198/1405	3.69	3.63	4.12	4.13	3.50
7. Was the grading system clearly explained	0	3	0	0	1	4	2	4.14	870/1504	4.00	3.89	4.16	4.15	4.14
8. How many times was class cancelled	0	0	0	0	0	3	7	4.70	911/1519	4.34	4.57	4.70	4.64	4.70
9. How would you grade the overall teaching effectiveness	2	2	0	0	1	1	4	4.50	351/1495	4.61	4.09	4.11	4.16	4.50
Lecture														
1. Were the instructor's lectures well prepared	0	0	0	0	0	1	9	4.90	199/1459	4.79	4.41	4.47	4.52	4.90
2. Did the instructor seem interested in the subject	0	0	0	0	0	0	10	5.00	1/1460	4.93	4.78	4.74	4.80	5.00
3. Was lecture material presented and explained clearly	0	0	1	0	0	2	7	4.40	761/1455	4.68	4.31	4.32	4.39	4.40
4. Did the lectures contribute to what you learned	0	0	0	0	0	2	8	4.80	315/1456	4.85	4.29	4.34	4.46	4.80
5. Did audiovisual techniques enhance your understanding	0	2	0	0	2	0	6	4.50	312/1316	4.27	4.40	4.03	4.18	4.50
Discussion														
1. Did class discussions contribute to what you learned	4	0	0	1	2	1	2	3.67	987/1243	4.24	4.09	4.17	4.22	3.67
2. Were all students actively encouraged to participate	4	0	0	0	3	0	3	4.00	922/1241	4.59	4.35	4.33	4.38	4.00
3. Did the instructor encourage fair and open discussion	4	0	0	0	3	1	2	3.83	1041/1236	4.67	4.50	4.40	4.45	3.83

Course-Section:	ART 214 4			Term	- Fall	2 <b>01</b> 1	L						Enro	liment:	16
Title:	Drawing I											Q	uestion	naires:	10
Instructor:	Kissack,Lyle														
					Fre	quenc	cies		Ins	structor	Course	Org	UMBC	Level	Sect
	Questions	NR	NA	1	2	3	4	5	Mean	Rank	Mean	Mean	Mean	Mean	Mean
	Discussion														
4. Were special technique	es successful	4	3	1	0	1	0	1	3.00	822/889	3.38	3.90	4.02	3.99	3.00

Credits Ea	arned	Cum. GP/	4	Expected	Grades	Reasons		Туре		Majors	
00-27	0	0.00-0.99	0	А	3	Required for Majors	7	Graduate	0	Major	0
28-55	3	1.00-1.99	0	В	5						
56-83	1	2.00-2.99	1	С	1	General	0	Under-grad	10	Non-major	10
84-150	0	3.00-3.49	3	D	0						
Grad.	0	3.50-4.00	0	F	0	Electives	2	**** - Means the	ere are not	enough responses	
				Р	0			to be significan	t		
				Ι	0	Other	0				
				?	1						

Course-Section: A	RT 215 1			Term	ı - Fal	<mark>l 201</mark> :	1						Enro	llment:	126
Title: I	ntro To Art & Media											Q	uestion	naires:	85
Instructor: D	Ourant, Mark R														
					Fre	quen	cies		Ins	structor	Course	Org	UMBC	Level	Sect
Ç	uestions	NR	NA	1	2	3	4	5	Mean	Rank	Mean	Mean	Mean	Mean	Mean
	General														
1. Did you gain new insigh	nts,skills from this course	0	0	1	1	6	24	53	4.49	621/1520	4.49	4.32	4.31	4.36	4.49
2. Did the instructor make	clear the expected goals	0	0	0	4	10	22	49	4.36	772/1520	4.36	4.23	4.27	4.34	4.36
3. Did the exam questions	reflect the expected goals	2	55	0	0	2	6	20	4.64	404/1291	4.64	4.32	4.33	4.44	4.64
4. Did other evaluations re	eflect the expected goals	0	12	1	2	7	16	47	4.45	564/1483	4.45	4.21	4.23	4.28	4.45
5. Did assigned readings c	contribute to what you learned	2	13	1	5	7	19	38	4.26	614/1417	4.26	3.73	4.08	4.14	4.26
6. Did written assignments	s contribute to what you learned	3	1	0	2	10	21	48	4.42	493/1405	4.42	3.63	4.12	4.13	4.42
7. Was the grading system	n clearly explained	2	1	1	3	12	21	45	4.29	704/1504	4.29	3.89	4.16	4.15	4.29
8. How many times was cl	ass cancelled	2	1	0	0	0	58	24	4.29	1286/1519	4.29	4.57	4.70	4.64	4.29
9. How would you grade the	he overall teaching effectiveness	7	3	2	0	4	29	40	4.40	484/1495	4.40	4.09	4.11	4.16	4.40
	Lecture														
1. Were the instructor's lea	ctures well prepared	6	0	0	0	0	10	69	4.87	251/1459	4.87	4.41	4.47	4.52	4.87
2. Did the instructor seem	interested in the subject	5	0	0	0	1	4	75	4.93	435/1460	4.93	4.78	4.74	4.80	4.93
3. Was lecture material pro	esented and explained clearly	6	0	0	0	2	14	63	4.77	307/1455	4.77	4.31	4.32	4.39	4.77
4. Did the lectures contribution	ute to what you learned	5	1	0	2	1	12	64	4.75	397/1456	4.75	4.29	4.34	4.46	4.75
5. Did audiovisual techniqu	ues enhance your understanding	8	1	0	1	2	11	62	4.76	138/1316	4.76	4.40	4.03	4.18	4.76
D	iscussion														
1. Did class discussions co	ntribute to what you learned	25	0	2	2	11	19	26	4.08	746/1243	4.08	4.09	4.17	4.22	4.08
2. Were all students active	ely encouraged to participate	25	0	2	1	7	17	33	4.30	734/1241	4.30	4.35	4.33	4.38	4.30
3. Did the instructor encou	urage fair and open discussion	26	0	0	0	2	4	53	4.86	264/1236	4.86	4.50	4.40	4.45	4.86

Course-Section:	ART 215 1			Term	- Fall	l 201:	L						Enro	llment:	126
Title:	Intro To Art & Media											Q	uestion	naires:	85
Instructor:	Durant, Mark R														
					Fre	quene	cies		In	structor	Course	Org	UMBC	Level	Sect
	Questions	NR	NA	1	2	3	4	5	Mean	Rank	Mean	Mean	Mean	Mean	Mean
	Discussion														
4. Were special technique	es successful	26	40	0	2	4	5	8	4.00	****/889	****	3.90	4.02	3.99	****

Credits E	Earned	Cum. GP	Α	Expected	d Grades	Reasons		Туре		Majors	
00-27	2	0.00-0.99	1	А	57	Required for Majors	73	Graduate	0	Major	47
28-55	9	1.00-1.99	1	В	21						
56-83	19	2.00-2.99	3	С	0	General	2	Under-grad	85	Non-major	38
84-150	11	3.00-3.49	15	D	0						
Grad.	0	3.50-4.00	16	F	0	Electives	3	**** - Means th	ere are not	enough responses	
				Р	0			to be significan	t		
				I	0	Other	0				
				?	7						

Course-Section:	ART 216 1			Term	ı - Fal	<mark>l 201</mark>	1						Enro	llment:	44
Title:	Studies in Vis. Culture											Q	uestion	naires:	26
Instructor:	Jacob,Preminda														
					Fre	quen	cies		In	structor	Course	Org	UMBC	Level	Sect
	Questions	NR	NA	1	2	3	4	5	Mean	Rank	Mean	Mean	Mean	Mean	Mean
	General														
1. Did you gain new insi	ghts,skills from this course	1	0	4	3	6	2	10	3.44	1427/1520	3.44	4.32	4.31	4.36	3.44
2. Did the instructor ma	ke clear the expected goals	0	0	2	6	5	5	8	3.42	1398/1520	3.42	4.23	4.27	4.34	3.42
3. Did the exam questio	ns reflect the expected goals	0	12	2	1	4	2	5	3.50	1182/1291	3.50	4.32	4.33	4.44	3.50
4. Did other evaluations	reflect the expected goals	0	1	2	6	5	4	8	3.40	1371/1483	3.40	4.21	4.23	4.28	3.40
5. Did assigned readings	s contribute to what you learned	0	0	3	1	3	10	9	3.81	1010/1417	3.81	3.73	4.08	4.14	3.81
6. Did written assignme	nts contribute to what you learned	0	0	3	2	6	8	7	3.54	1182/1405	3.54	3.63	4.12	4.13	3.54
7. Was the grading system	em clearly explained	0	0	3	1	4	6	12	3.88	1117/1504	3.88	3.89	4.16	4.15	3.88
8. How many times was	class cancelled	1	0	1	0	0	11	13	4.40	1214/1519	4.40	4.57	4.70	4.64	4.40
9. How would you grade	e the overall teaching effectiveness	4	0	5	0	4	6	7	3.45	1304/1495	3.45	4.09	4.11	4.16	3.45
	Lecture														
1. Were the instructor's	lectures well prepared	0	0	1	2	10	2	11	3.77	1334/1459	3.77	4.41	4.47	4.52	3.77
2. Did the instructor see	m interested in the subject	0	0	0	1	0	4	21	4.73	942/1460	4.73	4.78	4.74	4.80	4.73
3. Was lecture material	presented and explained clearly	0	0	3	3	7	3	10	3.54	1310/1455	3.54	4.31	4.32	4.39	3.54
4. Did the lectures contr	ibute to what you learned	0	0	5	5	3	1	12	3.38	1343/1456	3.38	4.29	4.34	4.46	3.38
5. Did audiovisual techn	iques enhance your understanding	0	2	0	2	3	5	14	4.29	498/1316	4.29	4.40	4.03	4.18	4.29
	Discussion		-	-	-		-								-
1. Did class discussions	contribute to what you learned	5	0	2	3	6	1	9	3.57	1032/1243	3.57	4.09	4.17	4.22	3.57
2. Were all students act	ively encouraged to participate	6	0	2	0	4	3	11	4.05	902/1241	4.05	4.35	4.33	4.38	4.05
3. Did the instructor end	courage fair and open discussion	6	0	0	0	6	3	11	4.25	829/1236	4.25	4.50	4.40	4.45	4.25
4. Were special techniqu	ues successful	6	8	0	2	4	1	5	3.75	618/889	3.75	3.90	4.02	3.99	3.75

Course-Section:	ART 216 1			Term	ı - Fal	l 201	1						Enro	llment:	44
Title:	Studies in Vis. Culture											Q	uestion	naires:	26
Instructor:	Jacob,Preminda														
					Fre	quen	cies		In	structor	Course	Org	UMBC	Level	Sect
	Questions	NR	NA	1	2	3	4	5	Mean	Rank	Mean	Mean	Mean	Mean	Mean
	Laboratory														
1. Did the lab increase u	nderstanding of the material	25	0	0	0	0	0	1	5.00	****/164	****	****	4.15	4.57	****
2. Were you provided with	th adequate background information	25	0	0	0	0	0	1	5.00	****/165	****	****	4.19	4.40	****
3. Were necessary mater	rials available for lab activities	25	0	0	0	0	0	1	5.00	****/160	****	****	4.45	4.74	****
4. Did the lab instructor	provide assistance	25	0	0	0	0	0	1	5.00	****/158	****	****	4.36	4.63	****
5. Were requirements for	r lab reports clearly specified	25	0	0	0	0	0	1	5.00	****/150	****	****	4.05	4.59	****
	Seminar														
1. Were assigned topics	relevant to the announced theme	25	0	0	0	0	0	1	5.00	****/67	****	5.00	4.60	4.33	****
2. Was the instructor ava	ailable for individual attention	25	0	0	0	0	0	1	5.00	****/66	****	4.85	4.55	4.34	****
3. Did research projects	contribute to what you learned	25	0	0	0	0	0	1	5.00	****/62	****	4.77	4.54	4.48	****
4. Did presentations cont	tribute to what you learned	25	0	0	0	0	0	1	5.00	****/68	****	4.94	4.59	4.59	****
5. Were criteria for gradi	ng made clear	25	0	0	0	0	0	1	5.00	****/66	****	4.49	4.20	4.34	****
	Field Work														
1. Did field experience co	ontribute to what you learned	25	0	0	0	0	0	1	5.00	****/32	****	****	4.36	4.37	****
2. Did you clearly unders	stand your evaluation criteria	25	0	0	0	0	0	1	5.00	****/31	****	****	4.15	4.11	****
3. Was the instructor ava	ailable for consultation	25	0	0	0	0	0	1	5.00	****/23	****	****	4.48	4.65	****
4. To what degree could	you discuss your evaluations	25	0	0	0	0	0	1	5.00	****/27	****	****	4.23	4.67	****
5. Did conferences help	you carry out field activities	25	0	0	0	0	0	1	5.00	****/20	****	****	4.23	4.53	****
	Self Paced														
1. Did self-paced system	contribute to what you learned	25	0	0	0	0	0	1	5.00	****/24	****	4.25	4.17	4.60	****
2. Did study questions m	ake clear the expected goal	25	0	0	0	0	0	1	5.00	****/15	****	****	4.17	4.87	****
3. Were your contacts wi	ith the instructor helpful	25	0	0	0	0	0	1	5.00	****/22	****	3.75	4.07	4.93	****

Run Date: 1/31/2012 10:54:28 AM

Course-Section:	ART 216 1			Term	- Fall	<b>201</b> 1	L						Enro	lment:	44
Title:	Studies in Vis. Culture											Q	uestion	naires:	26
Instructor:	Jacob,Preminda														
					Fre	quene	cies		Ins	structor	Course	Org	UMBC	Level	Sect
	Questions	NR	NA	1	2	3	4	5	Mean	Rank	Mean	Mean	Mean	Mean	Mean
	Self Paced														
4. Was the feedback/tute	oring by proctors helpful	25	0	0	0	0	0	1	5.00	****/15	****	****	4.06	4.85	****
5. Were there enough pr	octors for all the students	25	0	0	0	0	0	1	5.00	****/12	****	****	4.16	4.86	****

Credits Ea	arned	Cum. GP/	4	Expected	Grades	Reasons		Туре		Majors	
00-27	2	0.00-0.99	0	А	10	Required for Majors	17	Graduate	0	Major	14
28-55	5	1.00-1.99	0	В	11						
56-83	4	2.00-2.99	5	С	3	General	2	Under-grad	26	Non-major	12
84-150	2	3.00-3.49	4	D	0						
Grad.	0	3.50-4.00	3	F	0	Electives	4	**** - Means th	ere are not	enough responses	
				Р	0			to be significan	t		
				I	0	Other	1				
				?	1						

Course-Section:	ART 220 1			Term	ı - Fal	<mark>l 201</mark>	1						Enro	llment:	78
Title:	Art History I											Q	uestion	naires:	41
Instructor:	Feldman,Joan S														
					Fre	quen	cies		In	structor	Course	Org	UMBC	Level	Sect
	Questions	NR	NA	1	2	3	4	5	Mean	Rank	Mean	Mean	Mean	Mean	Mean
	General														
1. Did you gain new insi	ghts,skills from this course	0	0	0	1	6	12	22	4.34	826/1520	4.34	4.32	4.31	4.36	4.34
2. Did the instructor mal	ke clear the expected goals	2	0	0	0	7	13	19	4.31	847/1520	4.31	4.23	4.27	4.34	4.31
3. Did the exam question	ns reflect the expected goals	2	0	1	1	4	7	26	4.44	651/1291	4.44	4.32	4.33	4.44	4.44
4. Did other evaluations	reflect the expected goals	2	4	0	2	11	5	17	4.06	985/1483	4.06	4.21	4.23	4.28	4.06
5. Did assigned readings	contribute to what you learned	1	3	2	1	9	10	15	3.95	880/1417	3.95	3.73	4.08	4.14	3.95
6. Did written assignmer	nts contribute to what you learned	2	0	2	3	8	12	14	3.85	1010/1405	3.85	3.63	4.12	4.13	3.85
7. Was the grading system	em clearly explained	1	0	0	1	7	15	17	4.20	803/1504	4.20	3.89	4.16	4.15	4.20
8. How many times was	class cancelled	3	0	0	0	0	10	28	4.74	875/1519	4.74	4.57	4.70	4.64	4.74
9. How would you grade	the overall teaching effectiveness	7	1	0	0	6	18	9	4.09	828/1495	4.09	4.09	4.11	4.16	4.09
	Lecture														
1. Were the instructor's	lectures well prepared	2	0	1	0	1	8	29	4.64	648/1459	4.64	4.41	4.47	4.52	4.64
2. Did the instructor see	m interested in the subject	2	0	0	0	1	1	37	4.92	435/1460	4.92	4.78	4.74	4.80	4.92
3. Was lecture material	presented and explained clearly	1	0	0	1	4	12	23	4.43	736/1455	4.43	4.31	4.32	4.39	4.43
4. Did the lectures contr	ibute to what you learned	2	0	0	2	3	8	26	4.49	704/1456	4.49	4.29	4.34	4.46	4.49
5. Did audiovisual techni	iques enhance your understanding	1	1	0	0	7	9	23	4.41	392/1316	4.41	4.40	4.03	4.18	4.41
	Discussion														
1. Did class discussions	contribute to what you learned	21	0	2	2	4	6	6	3.60	1021/1243	3.60	4.09	4.17	4.22	3.60
2. Were all students acti	vely encouraged to participate	21	0	2	2	1	4	11	4.00	922/1241	4.00	4.35	4.33	4.38	4.00
3. Did the instructor enc	ourage fair and open discussion	22	0	0	1	2	3	13	4.47	671/1236	4.47	4.50	4.40	4.45	4.47
4. Were special techniqu	ies successful	22	12	1	0	3	1	2	3.43	****/889	****	3.90	4.02	3.99	****

Course-Section:	ART 220 1			Term	- Fall	l 201:	L						Enro	llment:	78
Title:	Art History I											Q	uestion	naires:	41
Instructor:	Feldman,Joan S														
					Fre	quen	cies		In	structor	Course	Org	UMBC	Level	Sect
	Questions	NR	NA	1	2	3	4	5	Mean	Rank	Mean	Mean	Mean	Mean	Mean
	Laboratory														
2. Were you provided wi	th adequate background information	40	0	0	0	0	0	1	5.00	****/165	****	****	4.19	4.40	****

Credits E	arned	Cum. GP/	4	Expected	Grades	Reasons		Туре		Majors	
00-27	3	0.00-0.99	0	А	19	Required for Majors	10	Graduate	0	Major	6
28-55	11	1.00-1.99	0	В	10						
56-83	0	2.00-2.99	4	С	4	General	17	Under-grad	41	Non-major	35
84-150	5	3.00-3.49	6	D	0						
Grad.	0	3.50-4.00	6	F	0	Electives	6	**** - Means th	ere are not	enough responses	
				Р	0			to be significan	t		
				I	0	Other	2				
				?	7						

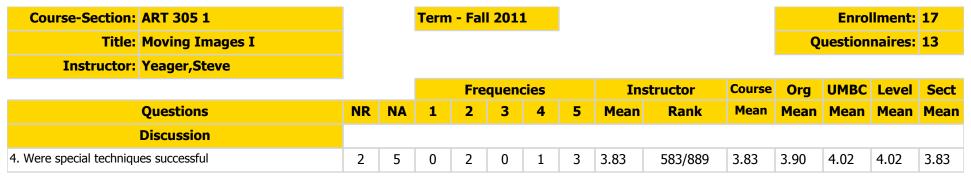
Course-Section:	ART 221 1			Term	ı - Fal	<mark>l 201</mark> :	1						Enro	llment:	72
Title:	Art History II											Q	uestion	naires:	37
Instructor:	Ottesen,Bodil B														
					Fre	quen	cies		In	structor	Course	Org	UMBC	Level	Sect
	Questions	NR	NA	1	2	3	4	5	Mean	Rank	Mean	Mean	Mean	Mean	Mean
	General														
1. Did you gain new insi	ghts,skills from this course	0	0	0	2	6	9	20	4.27	904/1520	4.27	4.32	4.31	4.36	4.27
2. Did the instructor ma	ke clear the expected goals	1	0	1	1	13	11	10	3.78	1263/1520	3.78	4.23	4.27	4.34	3.78
3. Did the exam question	ns reflect the expected goals	0	0	2	6	9	12	8	3.49	1188/1291	3.49	4.32	4.33	4.44	3.49
4. Did other evaluations	reflect the expected goals	0	4	1	3	10	15	4	3.55	1312/1483	3.55	4.21	4.23	4.28	3.55
5. Did assigned readings	s contribute to what you learned	0	0	1	1	10	5	20	4.14	717/1417	4.14	3.73	4.08	4.14	4.14
6. Did written assignmen	nts contribute to what you learned	0	1	3	3	10	12	8	3.53	1187/1405	3.53	3.63	4.12	4.13	3.53
7. Was the grading system	em clearly explained	0	1	1	6	9	6	14	3.72	1232/1504	3.72	3.89	4.16	4.15	3.72
8. How many times was	class cancelled	0	0	0	0	0	14	23	4.62	1001/1519	4.62	4.57	4.70	4.64	4.62
9. How would you grade	the overall teaching effectiveness	2	1	1	0	11	17	5	3.74	1151/1495	3.74	4.09	4.11	4.16	3.74
	Lecture														
1. Were the instructor's	lectures well prepared	0	0	0	0	6	10	21	4.41	967/1459	4.41	4.41	4.47	4.52	4.41
2. Did the instructor see	m interested in the subject	0	0	0	0	1	7	29	4.76	903/1460	4.76	4.78	4.74	4.80	4.76
3. Was lecture material	presented and explained clearly	0	0	2	0	10	13	12	3.89	1167/1455	3.89	4.31	4.32	4.39	3.89
4. Did the lectures contr	ibute to what you learned	0	0	0	2	3	11	21	4.38	821/1456	4.38	4.29	4.34	4.46	4.38
5. Did audiovisual techn	iques enhance your understanding	0	2	0	3	7	7	18	4.14	635/1316	4.14	4.40	4.03	4.18	4.14
	Discussion														
1. Did class discussions	contribute to what you learned	10	0	5	8	6	6	2	2.70	1217/1243	2.70	4.09	4.17	4.22	2.70
2. Were all students acti	vely encouraged to participate	11	0	4	4	7	8	3	3.08	1200/1241	3.08	4.35	4.33	4.38	3.08
3. Did the instructor end	ourage fair and open discussion	11	0	4	3	7	7	5	3.23	1187/1236	3.23	4.50	4.40	4.45	3.23
4. Were special techniqu	ies successful	10	22	1	1	2	1	0	2.60	****/889	****	3.90	4.02	3.99	****

Course-Section: ART 221 1			Term	- Fal	l 201	L						Enro	llment:	72
Title: Art History II											Q	uestion	naires:	37
Instructor: Ottesen,Bodil B														
				Fre	quen	cies		Ins	structor	Course	Org	UMBC	Level	Sect
Questions	NR	NA	1	2	3	4	5	Mean	Rank	Mean	Mean	Mean	Mean	Mean
Laboratory												_		
1. Did the lab increase understanding of the material	31	5	1	0	0	0	0	1.00	****/164	****	****	4.15	4.57	****
2. Were you provided with adequate background information	33	0	3	0	0	1	0	1.75	****/165	****	****	4.19	4.40	****
Seminar														
1. Were assigned topics relevant to the announced theme	32	2	0	0	1	2	0	3.67	****/67	****	5.00	4.60	4.33	****
2. Was the instructor available for individual attention	33	1	0	0	1	1	1	4.00	****/66	****	4.85	4.55	4.34	****
3. Did research projects contribute to what you learned	33	1	0	0	2	0	1	3.67	****/62	****	4.77	4.54	4.48	****
4. Did presentations contribute to what you learned	33	1	0	0	2	1	0	3.33	****/68	****	4.94	4.59	4.59	****
5. Were criteria for grading made clear	33	1	0	0	1	1	1	4.00	****/66	****	4.49	4.20	4.34	****
Field Work														
1. Did field experience contribute to what you learned	33	0	3	0	0	1	0	1.75	****/32	****	****	4.36	4.37	****
2. Did you clearly understand your evaluation criteria	34	0	2	1	0	0	0	1.33	****/31	****	****	4.15	4.11	****
3. Was the instructor available for consultation	34	0	0	0	1	2	0	3.67	****/23	****	****	4.48	4.65	****
4. To what degree could you discuss your evaluations	34	2	0	0	1	0	0	3.00	****/27	****	****	4.23	4.67	****
5. Did conferences help you carry out field activities	34	2	0	1	0	0	0	2.00	****/20	****	****	4.23	4.53	****
Self Paced														
1. Did self-paced system contribute to what you learned	33	0	0	1	1	2	0	3.25	****/24	****	4.25	4.17	4.60	****
2. Did study questions make clear the expected goal	33	1	0	0	0	2	1	4.33	****/15	****	****	4.17	4.87	****
3. Were your contacts with the instructor helpful	33	0	0	2	1	0	1	3.00	****/22	****	3.75	4.07	4.93	****
4. Was the feedback/tutoring by proctors helpful	33	3	0	0	1	0	0	3.00	****/15	****	****	4.06	4.85	****

Course-Section:	ART 221 1			Term	- Fall	<b>201</b> :	L						Enro	llment:	72
Title:	Art History II											Q	uestion	naires:	37
Instructor:	Ottesen,Bodil B														
					Fre	quene	cies		Ins	structor	Course	Org	UMBC	Level	Sect
	Questions	NR	NA	1	2	3	4	5	Mean	Rank	Mean	Mean	Mean	Mean	Mean
	Self Paced														
5. Were there enough pr	roctors for all the students	33	3	0	0	0	0	1	5.00	****/12	****	****	4.16	4.86	****

Credits Ea	arned	Cum. GP/	4	Expected	Grades	Reasons		Туре		Majors	
00-27	3	0.00-0.99	1	А	11	Required for Majors	16	Graduate	0	Major	12
28-55	4	1.00-1.99	0	В	11						
56-83	5	2.00-2.99	1	С	11	General	17	Under-grad	37	Non-major	25
84-150	4	3.00-3.49	4	D	1						
Grad.	0	3.50-4.00	8	F	0	Electives	1	**** - Means th	ere are not	enough responses	
				Р	0			to be significan	t		
				I	0	Other	1				
				?	3						

Course-Section: ART 305 1			Tern	ı - Fal	<mark>l 201</mark>	1						Enro	llment:	17
Title: Moving Images I											Q	uestion	naires:	13
Instructor: Yeager,Steve														
				Fre	quen	cies		In	structor	Course	Org	UMBC	Level	Sect
Questions	NF	NA	1	2	3	4	5	Mean	Rank	Mean	Mean	Mean	Mean	Mean
General					-		-					_		
1. Did you gain new insights, skills from this course	0	0	1	0	1	5	6	4.15	1016/1520	4.15	4.32	4.31	4.33	4.15
2. Did the instructor make clear the expected goals	0	0	0	0	4	3	6	4.15	981/1520	4.15	4.23	4.27	4.26	4.15
3. Did the exam questions reflect the expected goals	1	1	1	0	1	6	3	3.91	1033/1291	3.91	4.32	4.33	4.32	3.91
4. Did other evaluations reflect the expected goals	0	1	0	1	1	5	5	4.17	895/1483	4.17	4.21	4.23	4.25	4.17
5. Did assigned readings contribute to what you learn	ed 0	2	2	2	1	4	2	3.18	1309/1417	3.18	3.73	4.08	4.07	3.18
6. Did written assignments contribute to what you lea	rned 1	3	2	1	3	1	2	3.00	1331/1405	3.00	3.63	4.12	4.13	3.00
7. Was the grading system clearly explained	0	2	0	3	3	2	3	3.45	1336/1504	3.45	3.89	4.16	4.15	3.45
8. How many times was class cancelled	0	0	0	0	0	9	4	4.31	1280/1519	4.31	4.57	4.70	4.69	4.31
9. How would you grade the overall teaching effective	eness 0	0	0	0	3	5	5	4.15	770/1495	4.15	4.09	4.11	4.07	4.15
Lecture														
1. Were the instructor's lectures well prepared	1	0	0	0	3	5	4	4.08	1199/1459	4.08	4.41	4.47	4.47	4.08
2. Did the instructor seem interested in the subject	0	0	0	0	0	0	13	5.00	1/1460	5.00	4.78	4.74	4.72	5.00
3. Was lecture material presented and explained clean	ly 0	0	0	1	3	5	4	3.92	1144/1455	3.92	4.31	4.32	4.31	3.92
4. Did the lectures contribute to what you learned	0	0	0	3	0	3	7	4.08	1064/1456	4.08	4.29	4.34	4.32	4.08
5. Did audiovisual techniques enhance your understar	nding 0	0	0	0	1	4	8	4.54	288/1316	4.54	4.40	4.03	4.08	4.54
Discussion														
1. Did class discussions contribute to what you learned	d 2	0	0	1	3	3	4	3.91	849/1243	3.91	4.09	4.17	4.16	3.91
2. Were all students actively encouraged to participate	e 2	0	0	0	2	2	7	4.45	615/1241	4.45	4.35	4.33	4.34	4.45
3. Did the instructor encourage fair and open discussi	on 2	0	0	0	0	4	7	4.64	534/1236	4.64	4.50	4.40	4.41	4.64



Credits Ea	arned	Cum. GP/	4	Expected	Grades	Reasons		Туре		Majors	
00-27	0	0.00-0.99	0	А	8	Required for Majors	9	Graduate	0	Major	10
28-55	0	1.00-1.99	1	В	4						
56-83	3	2.00-2.99	0	С	0	General	0	Under-grad	13	Non-major	3
84-150	2	3.00-3.49	2	D	0						
Grad.	0	3.50-4.00	2	F	0	Electives	2	**** - Means the	ere are not	enough responses	
				Р	0			to be significan	t		
				I	0	Other	0				
				?	1						

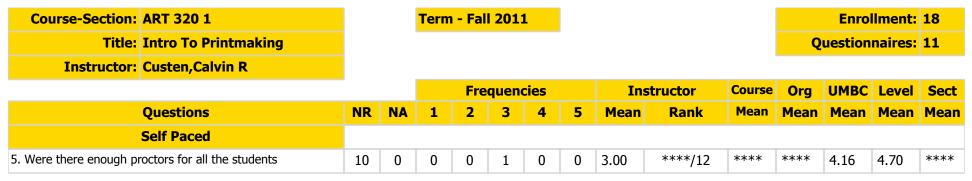
Course-Section: ART 3	15 1			Term	- Fal	l 201	1						Enro	llment:	12
Title: Movin	ig Images II											Q	uestion	naires:	10
Instructor: Grabi	ll,Vincent														
					Fre	quen	cies		In	structor	Course	Org	UMBC	Level	Sect
Quest	ions	NR	NA	1	2	3	4	5	Mean	Rank	Mean	Mean	Mean	Mean	Mean
Gene	eral														
1. Did you gain new insights, skil	lls from this course	0	0	2	1	0	3	4	3.60	1363/1520	3.60	4.32	4.31	4.33	3.60
2. Did the instructor make clear	the expected goals	0	0	1	2	0	5	2	3.50	1378/1520	3.50	4.23	4.27	4.26	3.50
3. Did the exam questions reflect	t the expected goals	0	0	0	1	4	4	1	3.50	1182/1291	3.50	4.32	4.33	4.32	3.50
4. Did other evaluations reflect t	the expected goals	0	1	2	0	2	4	1	3.22	1417/1483	3.22	4.21	4.23	4.25	3.22
5. Did assigned readings contrib	ute to what you learned	0	0	3	1	2	4	0	2.70	1389/1417	2.70	3.73	4.08	4.07	2.70
6. Did written assignments contr	ribute to what you learned	0	2	3	1	2	1	1	2.50	1384/1405	2.50	3.63	4.12	4.13	2.50
7. Was the grading system clear	ly explained	0	0	2	0	1	5	2	3.50	1318/1504	3.50	3.89	4.16	4.15	3.50
8. How many times was class ca	ncelled	0	0	0	0	0	1	9	4.90	592/1519	4.90	4.57	4.70	4.69	4.90
9. How would you grade the over	erall teaching effectiveness	0	1	1	1	1	4	2	3.56	1267/1495	3.56	4.09	4.11	4.07	3.56
Lect	ure														
1. Were the instructor's lectures	well prepared	0	0	0	0	2	5	3	4.10	1192/1459	4.10	4.41	4.47	4.47	4.10
2. Did the instructor seem intere	ested in the subject	0	0	0	0	0	1	9	4.90	544/1460	4.90	4.78	4.74	4.72	4.90
3. Was lecture material presente	ed and explained clearly	0	0	0	1	1	5	3	4.00	1075/1455	4.00	4.31	4.32	4.31	4.00
4. Did the lectures contribute to	what you learned	0	0	1	1	3	3	2	3.40	1339/1456	3.40	4.29	4.34	4.32	3.40
5. Did audiovisual techniques en	hance your understanding	0	0	1	0	2	0	7	4.20	587/1316	4.20	4.40	4.03	4.08	4.20
Discus	ssion														
1. Did class discussions contribu	te to what you learned	1	0	1	0	1	1	6	4.22	645/1243	4.22	4.09	4.17	4.16	4.22
2. Were all students actively end	couraged to participate	1	0	0	0	1	2	6	4.56	520/1241	4.56	4.35	4.33	4.34	4.56
3. Did the instructor encourage	fair and open discussion	1	0	1	0	1	4	3	3.89	1024/1236	3.89	4.50	4.40	4.41	3.89
4. Were special techniques succ	essful	1	5	1	1	0	0	2	3.25	778/889	3.25	3.90	4.02	4.02	3.25

Course-Section:	ART 315 1			Term	- Fall	<b>201</b> 1	L						Enro	llment:	12
Title:	Moving Images II							2				Q	uestion	naires:	10
Instructor:	Grabill, Vincent														
					Fre	quene	cies		Ins	tructor	Course	Org	UMBC	Level	Sect
	Questions	NR	NA	1	2	3	4	5	Mean	Rank	Mean	Mean	Mean	Mean	Mean
	Field Work														
1. Did field experience co	ontribute to what you learned	9	0	0	0	0	0	1	5.00	****/32	****	****	4.36	3.94	****
2. Did you clearly unders	stand your evaluation criteria	9	0	0	0	0	1	0	4.00	****/31	****	****	4.15	3.82	****
3. Was the instructor ava	ailable for consultation	9	0	0	0	0	0	1	5.00	****/23	****	****	4.48	4.77	****
4. To what degree could	you discuss your evaluations	9	0	0	0	0	1	0	4.00	****/27	****	****	4.23	4.32	****
5. Did conferences help	you carry out field activities	9	0	0	0	0	1	0	4.00	****/20	****	****	4.23	4.50	****

Credits E	arned	Cum. GP/	4	Expected	Grades	Reasons		Туре		Majors	
00-27	0	0.00-0.99	0	А	3	Required for Majors	7	Graduate	0	Major	9
28-55	0	1.00-1.99	0	В	6						
56-83	4	2.00-2.99	0	С	0	General	0	Under-grad	10	Non-major	1
84-150	0	3.00-3.49	1	D	0						
Grad.	0	3.50-4.00	2	F	0	Electives	1	**** - Means the	ere are not	enough responses	
				Р	0			to be significan	t		
				I	0	Other	0				
				?	1						

Course-Section:	ART 320 1			Term	ı - Fal	<mark>l 201</mark>	1						Enro	llment:	18
Title:	Intro To Printmaking											Q	uestion	naires:	11
Instructor:	Custen,Calvin R														
					Fre	quen	cies		In	structor	Course	Org	UMBC	Level	Sect
	Questions	NR	NA	1	2	3	4	5	Mean	Rank	Mean	Mean	Mean	Mean	Mean
	General														
1. Did you gain new insi	ghts,skills from this course	0	0	0	0	1	1	9	4.73	323/1520	4.73	4.32	4.31	4.33	4.73
2. Did the instructor mal	ke clear the expected goals	0	0	0	0	0	3	8	4.73	283/1520	4.73	4.23	4.27	4.26	4.73
3. Did the exam question	ns reflect the expected goals	0	7	0	0	0	2	2	4.50	546/1291	4.50	4.32	4.33	4.32	4.50
4. Did other evaluations	reflect the expected goals	0	2	0	0	1	2	6	4.56	446/1483	4.56	4.21	4.23	4.25	4.56
5. Did assigned readings	contribute to what you learned	0	9	0	0	1	0	1	4.00	****/1417	****	3.73	4.08	4.07	****
6. Did written assignmer	nts contribute to what you learned	0	9	0	0	0	0	2	5.00	****/1405	****	3.63	4.12	4.13	****
7. Was the grading syste	em clearly explained	0	1	0	1	4	2	3	3.70	1244/1504	3.70	3.89	4.16	4.15	3.70
8. How many times was	class cancelled	0	0	0	0	0	0	11	5.00	1/1519	5.00	4.57	4.70	4.69	5.00
9. How would you grade	the overall teaching effectiveness	3	0	0	0	1	4	3	4.25	661/1495	4.25	4.09	4.11	4.07	4.25
	Lecture														
1. Were the instructor's	lectures well prepared	2	0	0	0	1	4	4	4.33	1028/1459	4.33	4.41	4.47	4.47	4.33
2. Did the instructor see	m interested in the subject	2	0	0	0	0	1	8	4.89	596/1460	4.89	4.78	4.74	4.72	4.89
3. Was lecture material	presented and explained clearly	2	0	0	0	1	4	4	4.33	842/1455	4.33	4.31	4.32	4.31	4.33
4. Did the lectures contr	ibute to what you learned	2	0	0	0	0	3	6	4.67	503/1456	4.67	4.29	4.34	4.32	4.67
5. Did audiovisual techni	iques enhance your understanding	3	5	0	1	0	2	0	3.33	1131/1316	3.33	4.40	4.03	4.08	3.33
	Discussion			-	_	-							-		
1. Did class discussions	contribute to what you learned	5	0	0	0	1	2	3	4.33	567/1243	4.33	4.09	4.17	4.16	4.33
2. Were all students acti	vely encouraged to participate	5	0	0	0	0	2	4	4.67	415/1241	4.67	4.35	4.33	4.34	4.67
3. Did the instructor enc	ourage fair and open discussion	5	0	1	0	0	1	4	4.17	878/1236	4.17	4.50	4.40	4.41	4.17
4. Were special technique	ies successful	5	5	0	0	0	0	1	5.00	****/889	****	3.90	4.02	4.02	****

Course-Section: ART 320 1			Term	ı - Fal	<mark>l 201</mark>	1						Enro	llment:	18
Title: Intro To Printmaking											Q	uestion	naires:	11
Instructor: Custen,Calvin R														
				Fre	quen	cies		In	structor	Course	Org	UMBC	Level	Sect
Questions	NR	NA	1	2	3	4	5	Mean	Rank	Mean	Mean	Mean	Mean	Mean
Laboratory														
1. Did the lab increase understanding of the material	10	0	0	0	0	0	1	5.00	****/164	****	****	4.15	4.12	****
2. Were you provided with adequate background information	on 10	0	0	0	0	0	1	5.00	****/165	****	****	4.19	4.15	****
3. Were necessary materials available for lab activities	10	0	0	0	0	0	1	5.00	****/160	****	****	4.45	4.47	****
4. Did the lab instructor provide assistance	10	0	1	0	0	0	0	1.00	****/158	****	****	4.36	4.31	****
Seminar														
2. Was the instructor available for individual attention	10	0	0	0	0	0	1	5.00	****/66	****	4.85	4.55	4.35	****
4. Did presentations contribute to what you learned	10	0	0	0	1	0	0	3.00	****/68	****	4.94	4.59	4.63	****
5. Were criteria for grading made clear	10	0	0	0	0	0	1	5.00	****/66	****	4.49	4.20	4.14	****
Field Work														
1. Did field experience contribute to what you learned	10	0	0	0	0	1	0	4.00	****/32	****	****	4.36	3.94	****
2. Did you clearly understand your evaluation criteria	10	0	0	0	0	0	1	5.00	****/31	****	****	4.15	3.82	****
3. Was the instructor available for consultation	10	0	0	0	0	0	1	5.00	****/23	****	****	4.48	4.77	****
4. To what degree could you discuss your evaluations	10	0	0	0	0	0	1	5.00	****/27	****	****	4.23	4.32	****
Self Paced														
1. Did self-paced system contribute to what you learned	10	0	0	0	0	0	1	5.00	****/24	****	4.25	4.17	3.90	****
2. Did study questions make clear the expected goal	10	0	0	0	0	0	1	5.00	****/15	****	****	4.17	4.60	****
3. Were your contacts with the instructor helpful	10	0	0	0	0	0	1	5.00	****/22	****	3.75	4.07	3.91	****
4. Was the feedback/tutoring by proctors helpful	10	0	0	0	0	0	1	5.00	****/15	****	****	4.06	4.40	****



Credits E	arned	Cum. GP/	4	Expected	Grades	Reasons		Туре		Majors	
00-27	0	0.00-0.99	0	А	9	Required for Majors	5	Graduate	0	Major	7
28-55	1	1.00-1.99	0	В	1						
56-83	1	2.00-2.99	1	С	0	General	1	Under-grad	11	Non-major	4
84-150	4	3.00-3.49	0	D	0						
Grad.	0	3.50-4.00	5	F	0	Electives	4	**** - Means the	ere are not	enough responses	
				Р	0			to be significan	t		
				I	0	Other	0				
				?	1						

Course-Section:	ART 323 1			Term	ı - Fal	l 201	1						Enro	llment:	49
Title:	Modernism (1880-1960)											Q	uestion	naires:	31
Instructor:	Jacob,Preminda														
					Fre	quen	cies		In	structor	Course	Org	UMBC	Level	Sect
	Questions	NR	NA	1	2	3	4	5	Mean	Rank	Mean	Mean	Mean	Mean	Mean
	General														
1. Did you gain new insi	ghts,skills from this course	0	0	0	1	5	4	21	4.45	681/1520	4.45	4.32	4.31	4.33	4.45
2. Did the instructor ma	ke clear the expected goals	0	0	0	0	3	10	18	4.48	611/1520	4.48	4.23	4.27	4.26	4.48
3. Did the exam question	ns reflect the expected goals	0	0	0	0	4	5	22	4.58	462/1291	4.58	4.32	4.33	4.32	4.58
4. Did other evaluations	reflect the expected goals	0	3	0	0	2	9	17	4.54	464/1483	4.54	4.21	4.23	4.25	4.54
5. Did assigned readings	s contribute to what you learned	0	0	1	0	4	8	18	4.35	521/1417	4.35	3.73	4.08	4.07	4.35
6. Did written assignmen	nts contribute to what you learned	0	1	1	1	4	6	18	4.30	605/1405	4.30	3.63	4.12	4.13	4.30
7. Was the grading system	em clearly explained	1	0	0	1	3	5	21	4.53	405/1504	4.53	3.89	4.16	4.15	4.53
8. How many times was	class cancelled	0	0	0	0	0	11	20	4.65	978/1519	4.65	4.57	4.70	4.69	4.65
9. How would you grade	e the overall teaching effectiveness	8	0	1	0	4	6	12	4.22	706/1495	4.22	4.09	4.11	4.07	4.22
	Lecture														
1. Were the instructor's	lectures well prepared	2	0	0	0	1	5	23	4.76	463/1459	4.76	4.41	4.47	4.47	4.76
2. Did the instructor see	m interested in the subject	2	0	0	0	1	0	28	4.93	381/1460	4.93	4.78	4.74	4.72	4.93
3. Was lecture material	presented and explained clearly	3	0	0	0	1	6	21	4.71	387/1455	4.71	4.31	4.32	4.31	4.71
4. Did the lectures contr	ibute to what you learned	2	0	0	1	2	5	21	4.59	599/1456	4.59	4.29	4.34	4.32	4.59
5. Did audiovisual techn	iques enhance your understanding	2	0	1	0	1	6	21	4.59	248/1316	4.59	4.40	4.03	4.08	4.59
	Discussion														
1. Did class discussions	contribute to what you learned	12	0	0	0	3	6	10	4.37	545/1243	4.37	4.09	4.17	4.16	4.37
2. Were all students acti	ively encouraged to participate	12	0	0	1	1	3	14	4.58	502/1241	4.58	4.35	4.33	4.34	4.58
3. Did the instructor end	courage fair and open discussion	12	0	0	0	2	4	13	4.58	589/1236	4.58	4.50	4.40	4.41	4.58
4. Were special techniqu	ues successful	12	3	0	0	6	3	7	4.06	436/889	4.06	3.90	4.02	4.02	4.06

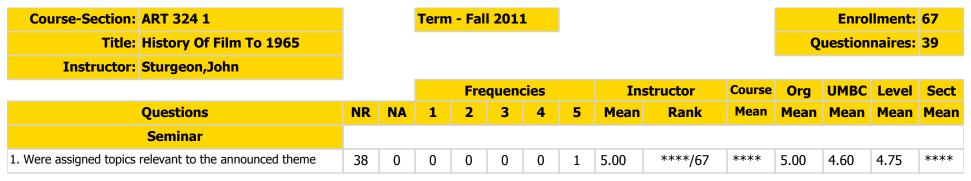
Course-Section:	ART 323 1			Term	- Fal	<mark>l 201</mark> :	1						Enro	llment:	<b>49</b>
Title:	Modernism (1880-1960)											Q	uestion	naires:	31
Instructor:	Jacob,Preminda														
					Fre	quen	cies		In	structor	Course	Org	UMBC	Level	Sect
	Questions	NR	NA	1	2	3	4	5	Mean	Rank	Mean	Mean	Mean	Mean	Mean
	Laboratory														
1. Did the lab increase u	nderstanding of the material	30	0	0	0	0	0	1	5.00	****/164	****	****	4.15	4.12	****
2. Were you provided wi	th adequate background information	30	0	0	0	0	0	1	5.00	****/165	****	****	4.19	4.15	****
3. Were necessary mater	rials available for lab activities	30	0	0	0	0	0	1	5.00	****/160	****	****	4.45	4.47	****
4. Did the lab instructor	provide assistance	30	0	0	0	0	0	1	5.00	****/158	****	****	4.36	4.31	****
5. Were requirements fo	r lab reports clearly specified	30	0	0	0	0	0	1	5.00	****/150	****	****	4.05	3.98	****
	Seminar														
1. Were assigned topics	relevant to the announced theme	30	0	0	0	0	0	1	5.00	****/67	****	5.00	4.60	4.75	****
2. Was the instructor ava	ailable for individual attention	30	0	0	0	0	0	1	5.00	****/66	****	4.85	4.55	4.35	****
3. Did research projects	contribute to what you learned	30	0	0	0	0	0	1	5.00	****/62	****	4.77	4.54	4.55	****
4. Did presentations con	tribute to what you learned	30	0	0	0	0	0	1	5.00	****/68	****	4.94	4.59	4.63	****
5. Were criteria for gradi	ing made clear	30	0	0	0	0	0	1	5.00	****/66	****	4.49	4.20	4.14	****
	Field Work														
1. Did field experience co	ontribute to what you learned	30	0	0	0	0	0	1	5.00	****/32	****	****	4.36	3.94	****
2. Did you clearly unders	stand your evaluation criteria	30	0	0	0	0	0	1	5.00	****/31	****	****	4.15	3.82	****
3. Was the instructor ava	ailable for consultation	30	0	0	0	0	0	1	5.00	****/23	****	****	4.48	4.77	****
4. To what degree could	you discuss your evaluations	30	0	0	0	0	0	1	5.00	****/27	****	****	4.23	4.32	****
5. Did conferences help	you carry out field activities	30	0	0	0	0	0	1	5.00	****/20	****	****	4.23	4.50	****
	Self Paced														
1. Did self-paced system	contribute to what you learned	30	0	0	0	0	0	1	5.00	****/24	****	4.25	4.17	3.90	****
2. Did study questions m	nake clear the expected goal	30	0	0	0	0	0	1	5.00	****/15	****	****	4.17	4.60	****
3. Were your contacts w	ith the instructor helpful	30	0	0	0	0	0	1	5.00	****/22	****	3.75	4.07	3.91	****

Run Date: 1/31/2012 10:54:29 AM

Course-Section:	ART 323 1			Term	- Fall	l 201:	L						Enro	llment:	<b>49</b>
Title:	Modernism (1880-1960)											Q	uestion	naires:	31
Instructor:	Jacob,Preminda														
					Fre	quen	cies		Ins	structor	Course	Org	UMBC	Level	Sect
	Questions	NR	NA	1	2	3	4	5	Mean	Rank	Mean	Mean	Mean	Mean	Mean
	Self Paced														
4. Was the feedback/tuto	pring by proctors helpful	30	0	0	0	0	0	1	5.00	****/15	****	****	4.06	4.40	****
5. Were there enough pr	octors for all the students	30	0	0	0	0	0	1	5.00	****/12	****	****	4.16	4.70	****

Credits Ea	arned	Cum. GP/	4	Expected	Grades	Reasons		Туре		Majors	
00-27	2	0.00-0.99	0	А	11	Required for Majors	25	Graduate	0	Major	25
28-55	0	1.00-1.99	0	В	12						
56-83	2	2.00-2.99	3	С	5	General	1	Under-grad	31	Non-major	6
84-150	5	3.00-3.49	5	D	0						
Grad.	0	3.50-4.00	6	F	0	Electives	2	**** - Means th	ere are not	enough responses	
				Р	0			to be significan	t		
				I	0	Other	0				
				?	3						

Course-Section:	ART 324 1			Term	- Fal	l 201	1						Enro	llment:	67
Title:	History Of Film To 1965											Q	uestion	naires:	39
Instructor:	Sturgeon,John														
					Fre	quen	cies		In	structor	Course	Org	UMBC	Level	Sect
	Questions	NR	NA	1	2	3	4	5	Mean	Rank	Mean	Mean	Mean	Mean	Mean
	General														
1. Did you gain new insi	ghts,skills from this course	0	0	0	3	5	12	19	4.21	975/1520	4.21	4.32	4.31	4.33	4.21
2. Did the instructor ma	ke clear the expected goals	0	0	1	2	11	10	15	3.92	1168/1520	3.92	4.23	4.27	4.26	3.92
3. Did the exam questio	ns reflect the expected goals	0	0	2	4	4	11	18	4.00	974/1291	4.00	4.32	4.33	4.32	4.00
4. Did other evaluations	reflect the expected goals	0	21	1	1	7	3	6	3.67	1254/1483	3.67	4.21	4.23	4.25	3.67
5. Did assigned readings	s contribute to what you learned	4	1	3	0	2	10	19	4.24	632/1417	4.24	3.73	4.08	4.07	4.24
6. Did written assignme	nts contribute to what you learned	3	22	3	2	1	4	4	3.29	1283/1405	3.29	3.63	4.12	4.13	3.29
7. Was the grading system	em clearly explained	4	0	0	3	6	5	21	4.26	748/1504	4.26	3.89	4.16	4.15	4.26
8. How many times was	class cancelled	2	1	0	0	0	12	24	4.67	956/1519	4.67	4.57	4.70	4.69	4.67
9. How would you grade	e the overall teaching effectiveness	11	0	1	2	4	15	6	3.82	1083/1495	3.82	4.09	4.11	4.07	3.82
	Lecture									·					
1. Were the instructor's	lectures well prepared	0	0	0	0	1	8	30	4.74	480/1459	4.74	4.41	4.47	4.47	4.74
2. Did the instructor see	m interested in the subject	0	0	0	0	0	2	37	4.95	326/1460	4.95	4.78	4.74	4.72	4.95
3. Was lecture material	presented and explained clearly	0	0	1	0	4	10	24	4.44	723/1455	4.44	4.31	4.32	4.31	4.44
4. Did the lectures contr	ibute to what you learned	0	0	0	2	5	10	22	4.33	866/1456	4.33	4.29	4.34	4.32	4.33
5. Did audiovisual techn	iques enhance your understanding	2	1	0	0	1	7	28	4.75	145/1316	4.75	4.40	4.03	4.08	4.75
	Discussion		-				-								c
1. Did class discussions	contribute to what you learned	19	0	7	2	5	3	3	2.65	1221/1243	2.65	4.09	4.17	4.16	2.65
2. Were all students act	ively encouraged to participate	19	0	5	5	6	2	2	2.55	1228/1241	2.55	4.35	4.33	4.34	2.55
3. Did the instructor end	courage fair and open discussion	19	0	2	5	5	3	5	3.20	1191/1236	3.20	4.50	4.40	4.41	3.20
4. Were special techniqu	ues successful	19	17	0	0	1	0	2	4.33	****/889	****	3.90	4.02	4.02	****



Credits E	arned	Cum. GP/	4	Expected	d Grades	Reasons		Туре		Majors	
00-27	0	0.00-0.99	0	А	11	Required for Majors	15	Graduate	0	Major	12
28-55	5	1.00-1.99	2	В	19						
56-83	4	2.00-2.99	1	С	5	General	10	Under-grad	39	Non-major	27
84-150	7	3.00-3.49	6	D	0						
Grad.	0	3.50-4.00	8	F	0	Electives	10	**** - Means th	ere are not	enough responses	
				Р	0			to be significan	t		
				I	0	Other	1				
				?	2						

Course-Section:	ART 329 1			Term	- Fal	l 201:	1						Enro	llment:	14
Title:	Art History - Vis. Cultu											Q	uestion	naires:	12
Instructor:	Moren,Lisa														
					Fre	quen	cies		In	structor	Course	Org	UMBC	Level	Sect
	Questions	NR	NA	1	2	3	4	5	Mean	Rank	Mean	Mean	Mean	Mean	Mean
	General							-				-			
1. Did you gain new insig	hts,skills from this course	0	0	0	1	2	5	4	4.00	1118/1520	4.00	4.32	4.31	4.33	4.00
2. Did the instructor make	e clear the expected goals	0	0	1	1	3	4	3	3.58	1353/1520	3.58	4.23	4.27	4.26	3.58
3. Did the exam question	s reflect the expected goals	1	1	0	3	3	4	0	3.10	1258/1291	3.10	4.32	4.33	4.32	3.10
4. Did other evaluations r	eflect the expected goals	0	3	0	2	2	3	2	3.56	1307/1483	3.56	4.21	4.23	4.25	3.56
5. Did assigned readings	contribute to what you learned	1	1	0	2	2	5	1	3.50	1187/1417	3.50	3.73	4.08	4.07	3.50
6. Did written assignmen	ts contribute to what you learned	1	0	0	1	2	5	3	3.91	961/1405	3.91	3.63	4.12	4.13	3.91
7. Was the grading system	m clearly explained	1	2	2	1	4	2	0	2.67	1468/1504	2.67	3.89	4.16	4.15	2.67
8. How many times was o	class cancelled	1	0	0	0	0	0	11	5.00	1/1519	5.00	4.57	4.70	4.69	5.00
9. How would you grade	the overall teaching effectiveness	1	0	1	1	4	3	2	3.36	1337/1495	3.36	4.09	4.11	4.07	3.36
	Lecture														
1. Were the instructor's le	ectures well prepared	1	0	0	1	2	3	5	4.09	1195/1459	4.09	4.41	4.47	4.47	4.09
2. Did the instructor seen	n interested in the subject	1	0	0	0	0	2	9	4.82	779/1460	4.82	4.78	4.74	4.72	4.82
3. Was lecture material p	resented and explained clearly	2	0	1	0	2	3	4	3.90	1162/1455	3.90	4.31	4.32	4.31	3.90
4. Did the lectures contril	bute to what you learned	1	0	0	0	4	5	2	3.82	1212/1456	3.82	4.29	4.34	4.32	3.82
5. Did audiovisual technic	ques enhance your understanding	1	0	0	1	0	1	9	4.64	215/1316	4.64	4.40	4.03	4.08	4.64
	Discussion							-							-
1. Did class discussions c	ontribute to what you learned	4	0	0	0	4	2	2	3.75	934/1243	3.75	4.09	4.17	4.16	3.75
2. Were all students activ	ely encouraged to participate	4	0	0	0	1	3	4	4.38	686/1241	4.38	4.35	4.33	4.34	4.38
3. Did the instructor enco	ourage fair and open discussion	4	0	0	0	2	3	3	4.13	904/1236	4.13	4.50	4.40	4.41	4.13

Course-Section:	ART 329 1			<b>Term</b>	- Fal	<mark>l 201</mark> :	L						Enro	llment:	14
Title:	Art History - Vis. Cultu											Q	uestion	naires:	12
Instructor:	Moren,Lisa														
					Fre	quen	cies		Ins	tructor	Course	Org	UMBC	Level	Sect
	Questions	NR	NA	1	2	3	4	5	Mean	Rank	Mean	Mean	Mean	Mean	Mean
	Discussion														
4. Were special technique	es successful	4	4	0	0	0	2	2	4.50	186/889	4.50	3.90	4.02	4.02	4.50

Credits Ea	arned	Cum. GP/	4	Expected	Grades	Reasons		Туре		Majors	
00-27	0	0.00-0.99	0	А	2	Required for Majors	7	Graduate	0	Major	9
28-55	2	1.00-1.99	0	В	6						
56-83	0	2.00-2.99	0	С	0	General	0	Under-grad	12	Non-major	3
84-150	3	3.00-3.49	2	D	0						
Grad.	0	3.50-4.00	4	F	0	Electives	2	**** - Means the	ere are not	enough responses	
				Р	0			to be significan	t		
				I	0	Other	2				
				?	1						

Course-Section: ART 331 1				Term	- Fal	<b>201</b>	L						Enro	lment:	15
Title: Graph Des I:	Image, Sign											Q	uestion	naires:	13
Instructor: Re, Margaret	A														
					Fre	quen	cies		Ins	structor	Course	Org	UMBC	Level	Sect
Questions		NR	NA	1	2	3	4	5	Mean	Rank	Mean	Mean	Mean	Mean	Mean
General															
1. Did you gain new insights, skills from t	his course	0	0	0	0	1	4	8	4.54	568/1520	4.37	4.32	4.31	4.33	4.54
2. Did the instructor make clear the expe	ected goals	0	0	0	1	0	3	9	4.54	541/1520	4.07	4.23	4.27	4.26	4.54
3. Did the exam questions reflect the exp	pected goals	0	8	0	0	0	2	3	4.60	442/1291	4.60	4.32	4.33	4.32	4.60
4. Did other evaluations reflect the exped	cted goals	0	0	0	1	1	3	8	4.38	658/1483	4.29	4.21	4.23	4.25	4.38
5. Did assigned readings contribute to w	hat you learned	0	8	0	2	0	1	2	3.60	1139/1417	3.60	3.73	4.08	4.07	3.60
6. Did written assignments contribute to	what you learned	0	12	0	0	0	0	1	5.00	****/1405	****	3.63	4.12	4.13	****
7. Was the grading system clearly explain	ned	0	0	0	1	2	3	7	4.23	770/1504	3.87	3.89	4.16	4.15	4.23
8. How many times was class cancelled		0	0	0	0	0	0	13	5.00	1/1519	4.62	4.57	4.70	4.69	5.00
9. How would you grade the overall teac	hing effectiveness	2	0	0	0	1	8	2	4.09	828/1495	4.00	4.09	4.11	4.07	4.09
Lecture															
1. Were the instructor's lectures well pre	pared	2	0	0	0	1	1	9	4.73	516/1459	4.28	4.41	4.47	4.47	4.73
2. Did the instructor seem interested in t	he subject	2	0	0	0	0	1	10	4.91	544/1460	4.82	4.78	4.74	4.72	4.91
3. Was lecture material presented and ex	plained clearly	2	0	0	0	1	2	8	4.64	487/1455	4.24	4.31	4.32	4.31	4.64
4. Did the lectures contribute to what yo	u learned	2	0	0	0	1	3	7	4.55	641/1456	4.25	4.29	4.34	4.32	4.55
5. Did audiovisual techniques enhance yo	our understanding	1	3	1	1	4	1	2	3.22	1166/1316	3.94	4.40	4.03	4.08	3.22
Discussion															
1. Did class discussions contribute to what	at you learned	3	0	0	0	3	2	5	4.20	660/1243	4.39	4.09	4.17	4.16	4.20
2. Were all students actively encouraged	to participate	3	0	1	0	0	2	7	4.40	666/1241	4.28	4.35	4.33	4.34	4.40
3. Did the instructor encourage fair and o	open discussion	3	0	0	0	0	1	9	4.90	214/1236	4.71	4.50	4.40	4.41	4.90

Course-Section:	ART 331 1			Term	- Fall	<b>201</b>	L						Enro	llment:	15
Title:	Graph Des I: Image, Sign											Q	uestion	naires:	13
Instructor:	Re, Margaret A														
					Fre	quene	cies		Ins	tructor	Course	Org	UMBC	Level	Sect
	Questions	NR	NA	1	2	3	4	5	Mean	Rank	Mean	Mean	Mean	Mean	Mean
	Discussion														
4. Were special technique	es successful	3	3	3	1	1	1	1	2.43	881/889	3.70	3.90	4.02	4.02	2.43

Credits Ea	arned	Cum. GP/	4	Expected	Grades	Reasons		Туре		Majors	
00-27	0	0.00-0.99	0	А	3	Required for Majors	10	Graduate	0	Major	11
28-55	1	1.00-1.99	0	В	8						
56-83	4	2.00-2.99	1	С	1	General	0	Under-grad	13	Non-major	2
84-150	1	3.00-3.49	2	D	0						
Grad.	0	3.50-4.00	0	F	0	Electives	0	**** - Means the	ere are not	enough responses	
				Р	0			to be significan	t		
				Ι	0	Other	0				
				?	1						

Course-Section:	ART 331 2			Term	ı - Fal	<mark>l 201</mark>	1						Enro	llment:	15
Title:	Graph Des I: Image, Sign											Q	uestion	naires:	13
Instructor:	Re,Margaret A														
					Fre	quen	cies		In	structor	Course	Org	UMBC	Level	Sect
	Questions	NR	NA	1	2	3	4	5	Mean	Rank	Mean	Mean	Mean	Mean	Mean
	General														
1. Did you gain new insi	ghts,skills from this course	0	0	1	1	1	1	9	4.23	944/1520	4.37	4.32	4.31	4.33	4.23
2. Did the instructor ma	ke clear the expected goals	0	0	1	1	2	2	7	4.00	1086/1520	4.07	4.23	4.27	4.26	4.00
3. Did the exam questio	ns reflect the expected goals	0	12	0	0	0	1	0	4.00	****/1291	4.60	4.32	4.33	4.32	****
4. Did other evaluations	reflect the expected goals	1	0	1	0	0	4	7	4.33	713/1483	4.29	4.21	4.23	4.25	4.33
5. Did assigned readings	id assigned readings contribute to what you learned				0	0	1	0	2.50	****/1417	3.60	3.73	4.08	4.07	****
6. Did written assignme	d written assignments contribute to what you learned				0	0	0	1	5.00	****/1405	****	3.63	4.12	4.13	****
7. Was the grading system	em clearly explained	0	0	1	1	1	4	6	4.00	999/1504	3.87	3.89	4.16	4.15	4.00
8. How many times was	class cancelled	0	0	0	0	0	2	11	4.85	713/1519	4.62	4.57	4.70	4.69	4.85
9. How would you grade	e the overall teaching effectiveness	2	0	0	1	2	4	4	4.00	891/1495	4.00	4.09	4.11	4.07	4.00
	Lecture														
1. Were the instructor's	lectures well prepared	0	0	0	0	3	1	9	4.46	886/1459	4.28	4.41	4.47	4.47	4.46
2. Did the instructor see	m interested in the subject	0	0	0	0	1	2	10	4.69	1012/1460	4.82	4.78	4.74	4.72	4.69
3. Was lecture material	presented and explained clearly	0	0	0	1	3	2	7	4.15	996/1455	4.24	4.31	4.32	4.31	4.15
4. Did the lectures contr	ibute to what you learned	0	0	0	3	1	2	7	4.00	1094/1456	4.25	4.29	4.34	4.32	4.00
5. Did audiovisual techn	iques enhance your understanding	0	2	0	1	0	4	6	4.36	436/1316	3.94	4.40	4.03	4.08	4.36
	Discussion														
1. Did class discussions	contribute to what you learned	2	0	0	0	2	3	6	4.36	545/1243	4.39	4.09	4.17	4.16	4.36
2. Were all students act	ively encouraged to participate	2	0	1	0	4	2	4	3.73	1068/1241	4.28	4.35	4.33	4.34	3.73
3. Did the instructor end	courage fair and open discussion	2	0	0	0	2	0	9	4.64	534/1236	4.71	4.50	4.40	4.41	4.64
4. Were special techniqu	ues successful	2	4	0	0	3	1	3	4.00	456/889	3.70	3.90	4.02	4.02	4.00

Course-Section: ART 331 2			Term	ı - Fal	<mark>l 201</mark> :	1						Enro	llment:	15
Title: Graph Des I: Image, Sign											Q	uestion	naires:	13
Instructor: Re,Margaret A														
				Fre	quen	cies		Ins	structor	Course	Org	UMBC	Level	Sect
Questions	NR	NA	1	2	3	4	5	Mean	Rank	Mean	Mean	Mean	Mean	Mean
Laboratory														
2. Were you provided with adequate background information	10	0	1	0	0	1	1	3.33	****/165	****	****	4.19	4.15	****
Seminar														
2. Was the instructor available for individual attention	10	1	0	0	1	1	0	3.50	****/66	****	4.85	4.55	4.35	****
4. Did presentations contribute to what you learned	10	1	1	0	0	1	0	2.50	****/68	****	4.94	4.59	4.63	****
Field Work														
1. Did field experience contribute to what you learned	10	0	0	0	1	1	1	4.00	****/32	****	****	4.36	3.94	****
2. Did you clearly understand your evaluation criteria	10	0	1	0	0	0	2	3.67	****/31	****	****	4.15	3.82	****
3. Was the instructor available for consultation	10	2	0	0	0	0	1	5.00	****/23	****	****	4.48	4.77	****
4. To what degree could you discuss your evaluations	10	2	0	0	0	0	1	5.00	****/27	****	****	4.23	4.32	****
5. Did conferences help you carry out field activities	10	1	1	0	1	0	0	2.00	****/20	****	****	4.23	4.50	****
Self Paced														
1. Did self-paced system contribute to what you learned	10	0	0	0	1	1	1	4.00	****/24	****	4.25	4.17	3.90	****

Course-Section:	ART 331 2			Term	- Fal	l 201	1						Enro	llment:	15
Title:	Graph Des I: Image, Sign											Q	uestion	naires:	13
Instructor:	Re,Margaret A														
					Fre	quen	cies		Ins	structor	Course	Org	UMBC	Level	Sect
	Questions	NR	NA	1	2	3	4	5	Mean	Rank	Mean	Mean	Mean	Mean	Mean
	Self Paced														
3. Were your contacts w	ith the instructor helpful	10	2	0	0	1	0	0	3.00	****/22	****	3.75	4.07	3.91	****

Credits Ea	arned	Cum. GP/	4	Expected	Grades	Reasons		Туре		Majors	
00-27	1	0.00-0.99	0	А	5	Required for Majors	13	Graduate	0	Major	11
28-55	1	1.00-1.99	0	В	7						
56-83	5	2.00-2.99	1	С	0	General	0	Under-grad	13	Non-major	2
84-150	2	3.00-3.49	5	D	0						
Grad.	0	3.50-4.00	5	F	1	Electives	0	**** - Means th	ere are not	enough responses	
				Р	0			to be significan	t		
				I	0	Other	0				
				?	0						

Course-Section:	ART 331 3			Term	- Fal	l 201	1						Enro	llment:	18
Title:	Graph Des I: Image, Sign											Q	uestion	naires:	15
Instructor:	Stuckey,Wesley														
					Fre	quen	cies		In	structor	Course	Org	UMBC	Level	Sect
	Questions	NR	NA	1	2	3	4	5	Mean	Rank	Mean	Mean	Mean	Mean	Mean
	General														
1. Did you gain new insi	ghts,skills from this course	0	0	0	0	3	4	8	4.33	838/1520	4.37	4.32	4.31	4.33	4.33
2. Did the instructor mal	ke clear the expected goals	0	0	0	2	4	6	3	3.67	1320/1520	4.07	4.23	4.27	4.26	3.67
3. Did the exam question	ns reflect the expected goals	0	13	0	0	1	0	1	4.00	****/1291	4.60	4.32	4.33	4.32	****
4. Did other evaluations	d other evaluations reflect the expected goals				0	2	4	7	4.14	917/1483	4.29	4.21	4.23	4.25	4.14
7. Was the grading system	as the grading system clearly explained				3	3	2	4	3.38	1362/1504	3.87	3.89	4.16	4.15	3.38
8. How many times was	class cancelled	1	0	0	0	1	12	1	4.00	1435/1519	4.62	4.57	4.70	4.69	4.00
9. How would you grade	the overall teaching effectiveness	3	1	0	0	2	8	1	3.91	1022/1495	4.00	4.09	4.11	4.07	3.91
	Lecture														
1. Were the instructor's	lectures well prepared	1	0	1	1	3	6	3	3.64	1366/1459	4.28	4.41	4.47	4.47	3.64
2. Did the instructor see	m interested in the subject	1	0	0	0	0	2	12	4.86	675/1460	4.82	4.78	4.74	4.72	4.86
3. Was lecture material	presented and explained clearly	1	0	0	2	1	7	4	3.93	1144/1455	4.24	4.31	4.32	4.31	3.93
4. Did the lectures contr	ibute to what you learned	1	0	0	1	3	2	8	4.21	981/1456	4.25	4.29	4.34	4.32	4.21
5. Did audiovisual techni	iques enhance your understanding	1	1	0	1	2	3	7	4.23	557/1316	3.94	4.40	4.03	4.08	4.23
	Discussion														
1. Did class discussions	contribute to what you learned	5	0	0	0	0	4	6	4.60	339/1243	4.39	4.09	4.17	4.16	4.60
2. Were all students acti	vely encouraged to participate	5	0	0	0	0	3	7	4.70	375/1241	4.28	4.35	4.33	4.34	4.70
3. Did the instructor enc	ourage fair and open discussion	5	0	0	0	1	2	7	4.60	564/1236	4.71	4.50	4.40	4.41	4.60
4. Were special techniqu	ies successful	5	4	0	0	0	2	4	4.67	135/889	3.70	3.90	4.02	4.02	4.67

Course-Section: ART 331 3				Term	- Fal	<mark>l 201</mark>	1						Enro	llment:	18
Title: Graph Des I: Image, Sign												Q	uestion	naires:	15
Instructor: Stuckey,Wesley															
					Fre	quen	cies		Ins	structor	Course	Org	UMBC	Level	Sect
Questions	Ν	R	NA	1	2	3	4	5	Mean	Rank	Mean	Mean	Mean	Mean	Mean
Laboratory															
2. Were you provided with adequate background informa	ition 1	4	0	1	0	0	0	0	1.00	****/165	****	****	4.19	4.15	****

Credits E	arned	Cum. GP/	4	Expected	Grades	Reasons		Туре		Majors	
00-27	1	0.00-0.99	0	А	11	Required for Majors	15	Graduate	0	Major	7
28-55	3	1.00-1.99	0	В	4						
56-83	4	2.00-2.99	3	С	0	General	0	Under-grad	15	Non-major	8
84-150	0	3.00-3.49	2	D	0						
Grad.	0	3.50-4.00	0	F	0	Electives	0	**** - Means the	ere are not	enough responses	
				Р	0			to be significan	t		
				I	0	Other	0				
				?	0						

Course-Section:	ART 332 1			Term	ı - Fal	l 201	1						Enro	llment:	16
Title:	Design & Tech I: Print											Q	uestion	naires:	14
Instructor:	Rosenberg,Ari														
					Fre	quen	cies		In	structor	Course	Org	UMBC	Level	Sect
	Questions	NR	NA	1	2	3	4	5	Mean	Rank	Mean	Mean	Mean	Mean	Mean
	General														
1. Did you gain new insi	ghts,skills from this course	0	0	0	1	7	4	2	3.50	1409/1520	4.20	4.32	4.31	4.33	3.50
2. Did the instructor ma	ke clear the expected goals	0	0	0	0	3	4	7	4.29	865/1520	4.55	4.23	4.27	4.26	4.29
3. Did the exam questio	ns reflect the expected goals	0	12	0	0	0	1	1	4.50	****/1291	****	4.32	4.33	4.32	****
4. Did other evaluations	reflect the expected goals	0	2	1	0	5	4	2	3.50	1334/1483	3.83	4.21	4.23	4.25	3.50
5. Did assigned readings	s contribute to what you learned	0	9	0	1	2	1	1	3.40	1225/1417	3.40	3.73	4.08	4.07	3.40
6. Did written assignme	nts contribute to what you learned	0	12	0	0	0	1	1	4.50	****/1405	****	3.63	4.12	4.13	****
7. Was the grading system	em clearly explained	0	1	0	2	5	2	4	3.62	1287/1504	3.70	3.89	4.16	4.15	3.62
8. How many times was	class cancelled	0	0	0	0	0	10	4	4.29	1293/1519	4.05	4.57	4.70	4.69	4.29
9. How would you grade	e the overall teaching effectiveness	3	0	0	0	3	7	1	3.82	1091/1495	4.05	4.09	4.11	4.07	3.82
	Lecture														
1. Were the instructor's	lectures well prepared	2	0	0	1	3	4	4	3.92	1278/1459	4.28	4.41	4.47	4.47	3.92
2. Did the instructor see	m interested in the subject	1	0	0	0	2	0	11	4.69	1012/1460	4.60	4.78	4.74	4.72	4.69
3. Was lecture material	presented and explained clearly	1	0	0	2	1	4	6	4.08	1042/1455	4.36	4.31	4.32	4.31	4.08
4. Did the lectures contr	ibute to what you learned	1	0	0	2	2	3	6	4.00	1094/1456	4.27	4.29	4.34	4.32	4.00
5. Did audiovisual techn	iques enhance your understanding	1	0	0	2	1	1	9	4.31	489/1316	4.53	4.40	4.03	4.08	4.31
	Discussion														
1. Did class discussions	contribute to what you learned	4	0	0	1	5	3	1	3.40	1092/1243	3.44	4.09	4.17	4.16	3.40
2. Were all students act	ively encouraged to participate	4	0	0	0	5	4	1	3.60	1110/1241	3.65	4.35	4.33	4.34	3.60
3. Did the instructor end	courage fair and open discussion	4	0	0	0	3	5	2	3.90	1017/1236	3.96	4.50	4.40	4.41	3.90
4. Were special techniqu	ues successful	4	6	0	0	1	1	2	4.25	334/889	3.71	3.90	4.02	4.02	4.25

Course-Section: ART 332 1			Term	ı - Fal	<mark>l 201</mark>	1						Enro	llment:	16
Title: Design & Tech I: Print											Q	uestion	naires:	14
Instructor: Rosenberg,Ari														
				Fre	quen	cies		Ins	structor	Course	Org	UMBC	Level	Sect
Questions	NR	NA	1	2	3	4	5	Mean	Rank	Mean	Mean	Mean	Mean	Mean
Laboratory														
1. Did the lab increase understanding of the material	11	2	0	0	0	0	1	5.00	****/164	****	****	4.15	4.12	****
2. Were you provided with adequate background information	11	0	1	0	0	0	2	3.67	****/165	****	****	4.19	4.15	****
Seminar														
4. Did presentations contribute to what you learned	11	2	0	0	0	0	1	5.00	****/68	****	4.94	4.59	4.63	****
5. Were criteria for grading made clear	11	2	0	0	0	0	1	5.00	****/66	****	4.49	4.20	4.14	****
Field Work														
1. Did field experience contribute to what you learned	11	0	1	0	0	1	1	3.33	****/32	****	****	4.36	3.94	****
2. Did you clearly understand your evaluation criteria	11	0	1	0	1	0	1	3.00	****/31	****	****	4.15	3.82	****
4. To what degree could you discuss your evaluations	11	2	0	0	0	0	1	5.00	****/27	****	****	4.23	4.32	****
5. Did conferences help you carry out field activities	11	2	0	0	0	0	1	5.00	****/20	****	****	4.23	4.50	****
Self Paced														
1. Did self-paced system contribute to what you learned	11	0	1	0	0	0	2	3.67	****/24	****	4.25	4.17	3.90	****
2. Did study questions make clear the expected goal	11	2	0	0	0	0	1	5.00	****/15	****	****	4.17	4.60	****
3. Were your contacts with the instructor helpful	11	2	0	0	0	0	1	5.00	****/22	****	3.75	4.07	3.91	****

Course-Section:	ART 332 1			Term	- Fall	201	1						Enro	llment:	16
Title:	Design & Tech I: Print											Q	uestion	naires:	14
Instructor:	Rosenberg,Ari														
					Free	quene	cies		Ins	structor	Course	Org	UMBC	Level	Sect
	Questions	NR	NA	1	2	3	4	5	Mean	Rank	Mean	Mean	Mean	Mean	Mean
	Self Paced														
4. Was the feedback/tut	oring by proctors helpful	11	2	0	0	0	0	1	5.00	****/15	****	****	4.06	4.40	****

Credits Ea	arned	Cum. GP/	4	Expected	Grades	Reasons		Туре		Majors	
00-27	1	0.00-0.99	0	А	7	Required for Majors	12	Graduate	0	Major	14
28-55	0	1.00-1.99	0	В	5						
56-83	6	2.00-2.99	2	С	0	General	0	Under-grad	14	Non-major	0
84-150	2	3.00-3.49	5	D	0						
Grad.	0	3.50-4.00	3	F	0	Electives	1	**** - Means the	ere are not	enough responses	
				Р	0			to be significan	t		
				I	0	Other	0				
				?	1						

Course-Section:	ART 332 2			Term	ı - Fal	l 201	1						Enro	llment:	16
Title:	Design & Tech I: Print											Q	uestion	naires:	15
Instructor:	Rosenberg,Ari														
					Fre	quen	cies		In	structor	Course	Org	UMBC	Level	Sect
	Questions	NR	NA	1	2	3	4	5	Mean	Rank	Mean	Mean	Mean	Mean	Mear
	General														
1. Did you gain new insi	ghts,skills from this course	0	0	0	0	1	9	5	4.27	914/1520	4.20	4.32	4.31	4.33	4.27
2. Did the instructor mal	ke clear the expected goals	0	0	0	1	0	3	11	4.60	443/1520	4.55	4.23	4.27	4.26	4.60
3. Did the exam question	ns reflect the expected goals	0	13	0	0	0	0	2	5.00	****/1291	****	4.32	4.33	4.32	****
4. Did other evaluations	reflect the expected goals	0	3	0	1	2	5	4	4.00	1010/1483	3.83	4.21	4.23	4.25	4.00
5. Did assigned readings	s contribute to what you learned	0	12	0	0	2	0	1	3.67	****/1417	3.40	3.73	4.08	4.07	****
6. Did written assignmer	nts contribute to what you learned	0	13	1	0	0	0	1	3.00	****/1405	****	3.63	4.12	4.13	****
7. Was the grading syste	em clearly explained	0	0	1	2	3	4	5	3.67	1263/1504	3.70	3.89	4.16	4.15	3.67
8. How many times was	class cancelled	0	0	0	0	0	11	4	4.27	1307/1519	4.05	4.57	4.70	4.69	4.27
9. How would you grade	e the overall teaching effectiveness	1	1	0	0	2	8	3	4.08	842/1495	4.05	4.09	4.11	4.07	4.08
	Lecture														
1. Were the instructor's	lectures well prepared	1	0	0	0	0	5	9	4.64	648/1459	4.28	4.41	4.47	4.47	4.64
2. Did the instructor see	m interested in the subject	1	0	0	0	1	3	10	4.64	1072/1460	4.60	4.78	4.74	4.72	4.64
3. Was lecture material	presented and explained clearly	1	0	0	0	1	4	9	4.57	558/1455	4.36	4.31	4.32	4.31	4.57
4. Did the lectures contr	ibute to what you learned	0	0	0	1	1	4	9	4.40	788/1456	4.27	4.29	4.34	4.32	4.40
5. Did audiovisual techni	iques enhance your understanding	0	4	0	0	0	4	7	4.64	215/1316	4.53	4.40	4.03	4.08	4.64
	Discussion														
1. Did class discussions	contribute to what you learned	6	0	2	1	2	0	4	3.33	1115/1243	3.44	4.09	4.17	4.16	3.33
2. Were all students acti	vely encouraged to participate	6	0	2	1	0	3	3	3.44	1148/1241	3.65	4.35	4.33	4.34	3.44
3. Did the instructor end	ourage fair and open discussion	6	0	0	1	3	1	4	3.89	1024/1236	3.96	4.50	4.40	4.41	3.89
	Field Work						1								
1. Did field experience c	ontribute to what you learned	14	0	0	0	0	0	1	5.00	****/32	****	****	4.36	3.94	****

Course-Section:	ART 332 2			Term	- Fall	l 201:	L						Enro	lment:	16
Title:	Design & Tech I: Print											Q	uestion	naires:	15
Instructor:	Rosenberg,Ari														
					Fre	quen	cies		In	structor	Course	Org	UMBC	Level	Sect
	Questions	NR	NA	1	2	3	4	5	Mean	Rank	Mean	Mean	Mean	Mean	Mean
	Field Work														
2. Did you clearly unders	stand your evaluation criteria	14	0	0	0	0	1	0	4.00	****/31	****	****	4.15	3.82	****
3. Was the instructor ava	ailable for consultation	14	0	0	0	0	0	1	5.00	****/23	****	****	4.48	4.77	****
	Self Paced														
1. Did self-paced system	contribute to what you learned	13	0	0	0	0	1	1	4.50	****/24	****	4.25	4.17	3.90	****
2. Did study questions m	nake clear the expected goal	13	1	0	0	0	1	0	4.00	****/15	****	****	4.17	4.60	****
3. Were your contacts w	ith the instructor helpful	13	1	0	0	0	1	0	4.00	****/22	****	3.75	4.07	3.91	****

Credits E	arned	Cum. GP/	4	Expected	Grades	Reasons		Туре		Majors	
00-27	0	0.00-0.99	0	А	4	Required for Majors	13	Graduate	0	Major	13
28-55	1	1.00-1.99	0	В	10						
56-83	5	2.00-2.99	2	С	0	General	0	Under-grad	15	Non-major	2
84-150	1	3.00-3.49	3	D	0						
Grad.	0	3.50-4.00	0	F	0	Electives	1	**** - Means th	ere are not	enough responses	
				Р	0			to be significan	t		
				Ι	0	Other	0				
				?	1						

Course-Section:	ART 332 3			Term	ı - Fal	<mark>l 201</mark>	1						Enro	llment:	13
Title:	Design & Tech I: Print											Q	uestion	naires:	12
Instructor:	Rosenberg,Jason														
					Fre	quen	cies		In	structor	Course	Org	UMBC	Level	Sect
	Questions	NR	NA	1	2	3	4	5	Mean	Rank	Mean	Mean	Mean	Mean	Mean
	General														
1. Did you gain new insi	ghts,skills from this course	0	0	0	0	0	2	10	4.83	203/1520	4.20	4.32	4.31	4.33	4.83
2. Did the instructor ma	ke clear the expected goals	0	0	0	0	0	3	9	4.75	249/1520	4.55	4.23	4.27	4.26	4.75
3. Did the exam questio	ns reflect the expected goals	0	10	0	0	0	1	1	4.50	****/1291	****	4.32	4.33	4.32	****
4. Did other evaluations	reflect the expected goals	0	1	0	2	1	3	5	4.00	1010/1483	3.83	4.21	4.23	4.25	4.00
5. Did assigned readings	s contribute to what you learned	0	10	0	0	0	2	0	4.00	****/1417	3.40	3.73	4.08	4.07	****
6. Did written assignmen	nts contribute to what you learned	0	11	0	0	0	1	0	4.00	****/1405	****	3.63	4.12	4.13	****
7. Was the grading system	em clearly explained	0	1	1	0	4	1	5	3.82	1175/1504	3.70	3.89	4.16	4.15	3.82
8. How many times was	class cancelled	0	0	0	0	5	7	0	3.58	1509/1519	4.05	4.57	4.70	4.69	3.58
9. How would you grade	e the overall teaching effectiveness	0	0	0	0	1	7	4	4.25	661/1495	4.05	4.09	4.11	4.07	4.25
	Lecture														
1. Were the instructor's	lectures well prepared	1	0	0	1	1	3	6	4.27	1078/1459	4.28	4.41	4.47	4.47	4.27
2. Did the instructor see	m interested in the subject	1	0	0	0	2	2	7	4.45	1231/1460	4.60	4.78	4.74	4.72	4.45
3. Was lecture material	presented and explained clearly	0	0	0	0	1	5	6	4.42	748/1455	4.36	4.31	4.32	4.31	4.42
4. Did the lectures contr	ibute to what you learned	0	0	0	0	2	3	7	4.42	777/1456	4.27	4.29	4.34	4.32	4.42
5. Did audiovisual techn	iques enhance your understanding	0	1	0	0	1	2	8	4.64	215/1316	4.53	4.40	4.03	4.08	4.64
	Discussion		_	-	_	-		-					-	-	
1. Did class discussions	contribute to what you learned	2	0	2	1	0	3	4	3.60	1021/1243	3.44	4.09	4.17	4.16	3.60
2. Were all students act	ively encouraged to participate	2	0	1	0	2	3	4	3.90	989/1241	3.65	4.35	4.33	4.34	3.90
3. Did the instructor end	ourage fair and open discussion	2	0	0	1	3	0	6	4.10	918/1236	3.96	4.50	4.40	4.41	4.10
4. Were special techniqu	ues successful	2	4	2	0	1	1	2	3.17	800/889	3.71	3.90	4.02	4.02	3.17

Course-Section: ART 332 3			Term	ı - Fal	<mark>l 201</mark> :	1						Enro	llment:	13
Title: Design & Tech I: Print											Q	uestion	naires:	12
Instructor: Rosenberg,Jason														
				Fre	quen	cies		Ins	structor	Course	Org	UMBC	Level	Sect
Questions	NR	NA	1	2	3	4	5	Mean	Rank	Mean	Mean	Mean	Mean	Mean
Laboratory														
1. Did the lab increase understanding of the material	11	0	0	0	0	1	0	4.00	****/164	****	****	4.15	4.12	****
2. Were you provided with adequate background information	tion 11	0	0	0	0	0	1	5.00	****/165	****	****	4.19	4.15	****
3. Were necessary materials available for lab activities	11	0	0	0	0	1	0	4.00	****/160	****	****	4.45	4.47	****
4. Did the lab instructor provide assistance	11	0	0	0	0	0	1	5.00	****/158	****	****	4.36	4.31	****
Seminar														
1. Were assigned topics relevant to the announced theme	e 11	0	0	0	0	0	1	5.00	****/67	****	5.00	4.60	4.75	****
2. Was the instructor available for individual attention	11	0	0	0	0	0	1	5.00	****/66	****	4.85	4.55	4.35	****
3. Did research projects contribute to what you learned	11	0	0	0	0	1	0	4.00	****/62	****	4.77	4.54	4.55	****
4. Did presentations contribute to what you learned	11	0	0	0	0	1	0	4.00	****/68	****	4.94	4.59	4.63	****
5. Were criteria for grading made clear	11	0	0	0	1	0	0	3.00	****/66	****	4.49	4.20	4.14	****
Field Work														
1. Did field experience contribute to what you learned	11	0	0	0	0	0	1	5.00	****/32	****	****	4.36	3.94	****
Self Paced		-												-
1. Did self-paced system contribute to what you learned	11	0	0	0	0	0	1	5.00	****/24	****	4.25	4.17	3.90	****

Course-Section:	ART 332 3			Term	- Fal	<mark>l 201</mark> :	1						Enro	llment:	13
Title:	Design & Tech I: Print							2				Q	uestion	naires:	12
Instructor:	Rosenberg,Jason														
					Fre	quen	cies		Ins	tructor	Course	Org	UMBC	Level	Sect
	Questions	NR	NA	1	2	3	4	5	Mean	Rank	Mean	Mean	Mean	Mean	Mean
	Self Paced														
3. Were your contacts w	ith the instructor helpful	11	0	0	1	0	0	0	2.00	****/22	****	3.75	4.07	3.91	****

Credits Ea	arned	Cum. GP/	4	Expected	Grades	Reasons		Туре		Majors	
00-27	2	0.00-0.99	0	А	9	Required for Majors	11	Graduate	0	Major	6
28-55	2	1.00-1.99	0	В	2						
56-83	2	2.00-2.99	2	С	0	General	1	Under-grad	12	Non-major	6
84-150	0	3.00-3.49	1	D	0						
Grad.	0	3.50-4.00	0	F	0	Electives	0	**** - Means the	ere are not	enough responses	
				Р	0			to be significan	t		
				I	0	Other	0				
				?	1						

Course-Section: ART 333 1			Term	- Fal	<b>201</b>	L						Enro	lment:	15
Title: Typography I							2				Q	uestion	naires:	15
Instructor: Campbell,Susan														
				Fre	quen	cies		Ins	structor	Course	Org	UMBC	Level	Sect
Questions	NR	NA	1	2	3	4	5	Mean	Rank	Mean	Mean	Mean	Mean	Mean
General														
1. Did you gain new insights, skills from this course	0	0	0	0	2	1	12	4.67	399/1520	4.58	4.32	4.31	4.33	4.67
2. Did the instructor make clear the expected goals	0	0	0	0	0	4	11	4.73	271/1520	4.55	4.23	4.27	4.26	4.73
3. Did the exam questions reflect the expected goals	1	1	0	0	0	4	9	4.69	358/1291	4.58	4.32	4.33	4.32	4.69
4. Did other evaluations reflect the expected goals	1	0	0	0	1	4	9	4.57	427/1483	4.57	4.21	4.23	4.25	4.57
5. Did assigned readings contribute to what you learned	0	1	0	0	3	4	7	4.29	587/1417	4.26	3.73	4.08	4.07	4.29
6. Did written assignments contribute to what you learned	0	9	0	1	2	2	1	3.50	1198/1405	3.39	3.63	4.12	4.13	3.50
7. Was the grading system clearly explained	0	0	0	0	2	5	8	4.40	569/1504	4.38	3.89	4.16	4.15	4.40
8. How many times was class cancelled	0	0	0	0	0	5	10	4.67	956/1519	4.60	4.57	4.70	4.69	4.67
9. How would you grade the overall teaching effectiveness	3	0	0	1	3	4	4	3.92	1008/1495	3.92	4.09	4.11	4.07	3.92
Lecture														
1. Were the instructor's lectures well prepared	0	0	0	0	1	6	8	4.47	886/1459	4.63	4.41	4.47	4.47	4.47
2. Did the instructor seem interested in the subject	0	0	0	0	0	2	13	4.87	648/1460	4.79	4.78	4.74	4.72	4.87
3. Was lecture material presented and explained clearly	0	0	0	0	0	7	8	4.53	603/1455	4.52	4.31	4.32	4.31	4.53
4. Did the lectures contribute to what you learned	0	0	0	0	2	5	8	4.40	788/1456	4.34	4.29	4.34	4.32	4.40
5. Did audiovisual techniques enhance your understanding	0	2	0	0	1	4	8	4.54	288/1316	4.48	4.40	4.03	4.08	4.54
Discussion														
1. Did class discussions contribute to what you learned	4	0	0	0	0	4	7	4.64	318/1243	4.68	4.09	4.17	4.16	4.64
2. Were all students actively encouraged to participate	4	0	0	0	0	3	8	4.73	354/1241	4.73	4.35	4.33	4.34	4.73
3. Did the instructor encourage fair and open discussion	4	0	0	0	0	3	8	4.73	441/1236	4.68	4.50	4.40	4.41	4.73

Course-Section:	ART 333 1			Term	- Fal	<mark>l 201</mark> :	L						Enro	llment:	15
Title:	Typography I											Q	uestion	naires:	15
Instructor:	Campbell,Susan														
					Fre	quen	cies		Ins	tructor	Course	Org	UMBC	Level	Sect
	Questions	NR	NA	1	2	3	4	5	Mean	Rank	Mean	Mean	Mean	Mean	Mean
	Discussion														
4. Were special techniqu	es successful	4	1	0	1	0	3	6	4.40	255/889	4.33	3.90	4.02	4.02	4.40

Credits Ea	arned	Cum. GP/	4	Expected	Grades	Reasons		Туре		Majors	
00-27	0	0.00-0.99	0	А	10	Required for Majors	14	Graduate	0	Major	15
28-55	0	1.00-1.99	0	В	5						
56-83	4	2.00-2.99	0	С	0	General	0	Under-grad	15	Non-major	0
84-150	2	3.00-3.49	6	D	0						
Grad.	0	3.50-4.00	3	F	0	Electives	0	**** - Means the	ere are not	enough responses	
				Р	0			to be significan	t		
				I	0	Other	0				
				?	0						

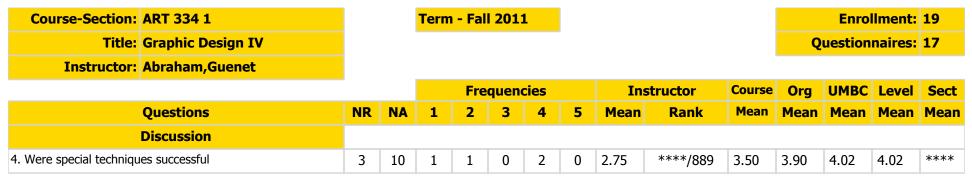
Course-Section:	ART 333 2			Term	- Fal	<mark>l 201</mark> :	1						Enro	lment:	18
Title:	Typography I											Q	uestion	naires:	14
Instructor:	Campbell,Susan														
					Fre	quen	cies		In	structor	Course	Org	UMBC	Level	Sect
	Questions	NR	NA	1	2	3	4	5	Mean	Rank	Mean	Mean	Mean	Mean	Mean
	General														
1. Did you gain new insi	ghts,skills from this course	0	0	0	0	2	3	9	4.50	607/1520	4.58	4.32	4.31	4.33	4.50
2. Did the instructor mal	ke clear the expected goals	0	0	0	0	3	3	8	4.36	785/1520	4.55	4.23	4.27	4.26	4.36
3. Did the exam question	ns reflect the expected goals	0	1	0	0	3	1	9	4.46	606/1291	4.58	4.32	4.33	4.32	4.46
4. Did other evaluations	reflect the expected goals	0	0	0	0	2	2	10	4.57	427/1483	4.57	4.21	4.23	4.25	4.57
5. Did assigned readings	contribute to what you learned	0	1	0	0	3	4	6	4.23	632/1417	4.26	3.73	4.08	4.07	4.23
6. Did written assignmer	nts contribute to what you learned	0	7	1	1	1	3	1	3.29	1283/1405	3.39	3.63	4.12	4.13	3.29
7. Was the grading system	em clearly explained	0	0	0	2	0	3	9	4.36	631/1504	4.38	3.89	4.16	4.15	4.36
8. How many times was	class cancelled	1	0	0	0	0	6	7	4.54	1097/1519	4.60	4.57	4.70	4.69	4.54
9. How would you grade	the overall teaching effectiveness	2	0	0	0	2	9	1	3.92	1008/1495	3.92	4.09	4.11	4.07	3.92
	Lecture														
1. Were the instructor's	lectures well prepared	0	0	0	0	0	3	11	4.79	409/1459	4.63	4.41	4.47	4.47	4.79
2. Did the instructor see	m interested in the subject	0	0	0	0	1	2	11	4.71	981/1460	4.79	4.78	4.74	4.72	4.71
3. Was lecture material	presented and explained clearly	0	0	0	0	0	7	7	4.50	637/1455	4.52	4.31	4.32	4.31	4.50
4. Did the lectures contr	ibute to what you learned	0	0	1	0	3	0	10	4.29	918/1456	4.34	4.29	4.34	4.32	4.29
5. Did audiovisual techni	iques enhance your understanding	0	0	1	0	1	2	10	4.43	383/1316	4.48	4.40	4.03	4.08	4.43
	Discussion														
1. Did class discussions	contribute to what you learned	3	0	0	0	0	3	8	4.73	256/1243	4.68	4.09	4.17	4.16	4.73
2. Were all students acti	vely encouraged to participate	3	0	0	0	0	3	8	4.73	354/1241	4.73	4.35	4.33	4.34	4.73
3. Did the instructor end	ourage fair and open discussion	3	0	0	0	1	2	8	4.64	534/1236	4.68	4.50	4.40	4.41	4.64
4. Were special techniqu	ies successful	3	3	0	1	1	1	5	4.25	334/889	4.33	3.90	4.02	4.02	4.25

Course-Section: ART 333 2			Term	ı - Fal	l 201	1						Enro	llment:	18
Title: Typography I											Q	uestion	naires:	14
Instructor: Campbell,Susan														
				Fre	quen	cies		Ins	structor	Course	Org	UMBC	Level	Sect
Questions	NR	NA	1	2	3	4	5	Mean	Rank	Mean	Mean	Mean	Mean	Mean
Laboratory														
1. Did the lab increase understanding of the material	13	0	0	0	0	1	0	4.00	****/164	****	****	4.15	4.12	****
2. Were you provided with adequate background information	13	0	0	0	0	0	1	5.00	****/165	****	****	4.19	4.15	****
3. Were necessary materials available for lab activities	13	0	0	0	0	1	0	4.00	****/160	****	****	4.45	4.47	****
4. Did the lab instructor provide assistance	13	0	0	0	0	1	0	4.00	****/158	****	****	4.36	4.31	****
5. Were requirements for lab reports clearly specified	13	0	0	0	0	0	1	5.00	****/150	****	****	4.05	3.98	****
Seminar														
1. Were assigned topics relevant to the announced theme	13	0	0	0	0	0	1	5.00	****/67	****	5.00	4.60	4.75	****
2. Was the instructor available for individual attention	13	0	0	0	0	1	0	4.00	****/66	****	4.85	4.55	4.35	****
3. Did research projects contribute to what you learned	13	0	0	0	0	1	0	4.00	****/62	****	4.77	4.54	4.55	****
4. Did presentations contribute to what you learned	13	0	0	0	0	0	1	5.00	****/68	****	4.94	4.59	4.63	****
5. Were criteria for grading made clear	13	0	0	0	1	0	0	3.00	****/66	****	4.49	4.20	4.14	****
Field Work														
1. Did field experience contribute to what you learned	13	0	0	0	0	1	0	4.00	****/32	****	****	4.36	3.94	****
2. Did you clearly understand your evaluation criteria	13	0	0	0	0	0	1	5.00	****/31	****	****	4.15	3.82	****
4. To what degree could you discuss your evaluations	13	0	0	0	0	1	0	4.00	****/27	****	****	4.23	4.32	****
5. Did conferences help you carry out field activities	13	0	0	0	0	1	0	4.00	****/20	****	****	4.23	4.50	****
Self Paced														
1. Did self-paced system contribute to what you learned	13	0	0	0	0	0	1	5.00	****/24	****	4.25	4.17	3.90	****
2. Did study questions make clear the expected goal	13	0	0	0	0	1	0	4.00	****/15	****	****	4.17	4.60	****

Course-Section:	ART 333 2			Term	- Fal	<mark>l 201</mark> :	1						Enro	llment:	18
Title:	Typography I											Q	uestion	naires:	14
Instructor:	Campbell,Susan														
					Fre	quen	cies		Ins	tructor	Course	Org	UMBC	Level	Sect
	Questions	NR	NA	1	2	3	4	5	Mean	Rank	Mean	Mean	Mean	Mean	Mean
	Self Paced														
3. Were your contacts w	ith the instructor helpful	13	0	0	0	0	1	0	4.00	****/22	****	3.75	4.07	3.91	****

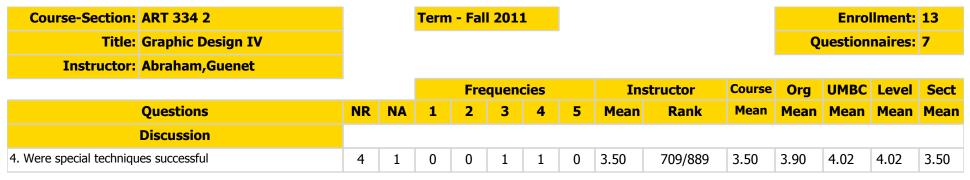
Credits E	arned	Cum. GP/	4	Expected	Grades	Reasons		Туре		Majors	
00-27	0	0.00-0.99	2	А	9	Required for Majors	12	Graduate	0	Major	13
28-55	0	1.00-1.99	0	В	5						
56-83	3	2.00-2.99	1	С	0	General	0	Under-grad	14	Non-major	1
84-150	2	3.00-3.49	1	D	0						
Grad.	0	3.50-4.00	2	F	0	Electives	0	**** - Means th	ere are not	enough responses	
				Р	0			to be significan	t		
				I	0	Other	0				
				?	0						

Course-Section: ART 334 1			Tern	ı - Fal	<mark>l 201</mark>	1						Enro	llment:	19
Title: Graphic Design IV											Q	uestion	naires:	17
Instructor: Abraham,Guenet														
				Fre	quen	cies		In	structor	Course	Org	UMBC	Level	Sect
Questions	NR	NA	1	2	3	4	5	Mean	Rank	Mean	Mean	Mean	Mean	Mean
General														
1. Did you gain new insights, skills from this course	0	0	0	1	3	9	4	3.94	1178/1520	4.26	4.32	4.31	4.33	3.94
2. Did the instructor make clear the expected goals	0	0	0	3	3	9	2	3.59	1353/1520	3.87	4.23	4.27	4.26	3.59
3. Did the exam questions reflect the expected goals	0	15	0	0	0	2	0	4.00	****/1291	4.50	4.32	4.33	4.32	****
4. Did other evaluations reflect the expected goals	0	0	0	1	3	7	6	4.06	985/1483	4.53	4.21	4.23	4.25	4.06
5. Did assigned readings contribute to what you learn	ned 0	15	0	1	0	1	0	3.00	****/1417	4.00	3.73	4.08	4.07	****
6. Did written assignments contribute to what you le	arned 0	15	0	0	2	0	0	3.00	****/1405	****	3.63	4.12	4.13	****
7. Was the grading system clearly explained	0	3	3	4	4	3	0	2.50	1478/1504	3.50	3.89	4.16	4.15	2.50
8. How many times was class cancelled	0	0	0	0	0	10	7	4.41	1205/1519	4.49	4.57	4.70	4.69	4.41
9. How would you grade the overall teaching effective	eness 2	0	0	1	1	8	5	4.13	790/1495	4.14	4.09	4.11	4.07	4.13
Lecture														
1. Were the instructor's lectures well prepared	1	0	1	1	7	6	1	3.31	1413/1459	3.99	4.41	4.47	4.47	3.31
2. Did the instructor seem interested in the subject	1	0	0	0	0	2	14	4.88	622/1460	4.94	4.78	4.74	4.72	4.88
3. Was lecture material presented and explained clea	irly 1	0	0	3	5	6	2	3.44	1337/1455	4.22	4.31	4.32	4.31	3.44
4. Did the lectures contribute to what you learned	1	0	0	2	9	2	3	3.38	1345/1456	4.02	4.29	4.34	4.32	3.38
5. Did audiovisual techniques enhance your understa	nding 2	3	0	0	2	7	3	4.08	680/1316	4.46	4.40	4.03	4.08	4.08
Discussion														
1. Did class discussions contribute to what you learned	ed 3	0	0	2	3	5	4	3.79	915/1243	4.23	4.09	4.17	4.16	3.79
2. Were all students actively encouraged to participation	te 3	0	0	0	3	6	5	4.14	852/1241	4.24	4.35	4.33	4.34	4.14
3. Did the instructor encourage fair and open discuss	sion 3	0	0	1	4	2	7	4.07	926/1236	4.54	4.50	4.40	4.41	4.07



Credits Ea	arned	Cum. GP/	4	Expected	Grades	Reasons		Туре		Majors	
00-27	0	0.00-0.99	0	А	9	Required for Majors	15	Graduate	0	Major	17
28-55	0	1.00-1.99	0	В	5						
56-83	2	2.00-2.99	0	С	1	General	0	Under-grad	17	Non-major	0
84-150	3	3.00-3.49	1	D	0						
Grad.	0	3.50-4.00	7	F	0	Electives	0	**** - Means the	ere are not	enough responses	
				Р	0			to be significan	t		
				Ι	0	Other	0				
				?	1						

Course-Section: ART 334 2			Term	ı - Fal	<mark>l 201</mark>	1						Enro	lment:	13
Title: Graphic Design IV											Q	uestion	naires:	7
Instructor: Abraham,Guenet														
				Fre	quen	cies		In	structor	Course	Org	UMBC	Level	Sect
Questions	NR	NA	1	2	3	4	5	Mean	Rank	Mean	Mean	Mean	Mean	Mean
General														
1. Did you gain new insights, skills from this course	0	0	0	0	0	3	4	4.57	517/1520	4.26	4.32	4.31	4.33	4.57
2. Did the instructor make clear the expected goals	0	0	0	0	1	4	2	4.14	989/1520	3.87	4.23	4.27	4.26	4.14
3. Did the exam questions reflect the expected goals	2	1	0	0	0	2	2	4.50	546/1291	4.50	4.32	4.33	4.32	4.50
4. Did other evaluations reflect the expected goals	0	1	0	0	0	0	6	5.00	1/1483	4.53	4.21	4.23	4.25	5.00
5. Did assigned readings contribute to what you learned	0	5	0	0	1	0	1	4.00	803/1417	4.00	3.73	4.08	4.07	4.00
6. Did written assignments contribute to what you learned	0	6	0	0	0	0	1	5.00	****/1405	****	3.63	4.12	4.13	****
7. Was the grading system clearly explained	0	1	0	0	0	3	3	4.50	437/1504	3.50	3.89	4.16	4.15	4.50
8. How many times was class cancelled	0	0	0	0	0	3	4	4.57	1055/1519	4.49	4.57	4.70	4.69	4.57
9. How would you grade the overall teaching effectiveness	0	0	0	1	0	3	3	4.14	780/1495	4.14	4.09	4.11	4.07	4.14
Lecture														
1. Were the instructor's lectures well prepared	1	0	0	0	0	2	4	4.67	616/1459	3.99	4.41	4.47	4.47	4.67
2. Did the instructor seem interested in the subject	1	0	0	0	0	0	6	5.00	1/1460	4.94	4.78	4.74	4.72	5.00
3. Was lecture material presented and explained clearly	1	0	0	0	0	0	6	5.00	1/1455	4.22	4.31	4.32	4.31	5.00
4. Did the lectures contribute to what you learned	1	0	0	0	0	2	4	4.67	503/1456	4.02	4.29	4.34	4.32	4.67
5. Did audiovisual techniques enhance your understanding	1	0	0	0	0	1	5	4.83	103/1316	4.46	4.40	4.03	4.08	4.83
Discussion					-									
1. Did class discussions contribute to what you learned	4	0	0	0	0	1	2	4.67	298/1243	4.23	4.09	4.17	4.16	4.67
2. Were all students actively encouraged to participate	4	0	0	0	1	0	2	4.33	713/1241	4.24	4.35	4.33	4.34	4.33
3. Did the instructor encourage fair and open discussion	4	0	0	0	0	0	3	5.00	1/1236	4.54	4.50	4.40	4.41	5.00



Credits Ea	arned	Cum. GP/	4	Expected	Grades	Reasons		Туре		Majors	
00-27	0	0.00-0.99	0	А	7	Required for Majors	7	Graduate	0	Major	7
28-55	0	1.00-1.99	0	В	0						
56-83	1	2.00-2.99	0	С	0	General	0	Under-grad	7	Non-major	0
84-150	3	3.00-3.49	1	D	0						
Grad.	0	3.50-4.00	4	F	0	Electives	0	**** - Means the	ere are not	enough responses	
				Р	0			to be significant			
				Ι	0	Other	0				
				?	0						

Course-Section: ART	335 1			Term	- Fal	<b>201</b>	1						Enro	llment:	42
Title: Origi	ns and Issues in De											Q	uestion	naires:	28
Instructor: Smal	ls,James														
					Fre	quen	cies		Ins	structor	Course	Org	UMBC	Level	Sect
Ques	tions	NR	NA	1	2	3	4	5	Mean	Rank	Mean	Mean	Mean	Mean	Mean
Gen	eral														
1. Did you gain new insights,sk	ills from this course	0	0	0	0	3	11	14	4.39	766/1520	4.29	4.32	4.31	4.33	4.39
2. Did the instructor make clear	the expected goals	0	0	0	2	4	7	15	4.25	893/1520	4.24	4.23	4.27	4.26	4.25
3. Did the exam questions refle	ct the expected goals	0	1	1	0	6	3	17	4.30	788/1291	4.03	4.32	4.33	4.32	4.30
4. Did other evaluations reflect	the expected goals	0	2	2	3	7	6	8	3.58	1296/1483	3.40	4.21	4.23	4.25	3.58
5. Did assigned readings contril	oute to what you learned	0	0	0	2	4	8	14	4.21	650/1417	3.85	3.73	4.08	4.07	4.21
6. Did written assignments cont	tribute to what you learned	0	1	7	1	7	4	8	3.19	1309/1405	3.23	3.63	4.12	4.13	3.19
7. Was the grading system clea	rly explained	0	1	1	3	7	4	12	3.85	1142/1504	3.95	3.89	4.16	4.15	3.85
8. How many times was class c	ancelled	0	0	0	0	0	12	16	4.57	1055/1519	4.59	4.57	4.70	4.69	4.57
9. How would you grade the ov	erall teaching effectiveness	6	1	0	2	6	10	3	3.67	1203/1495	3.70	4.09	4.11	4.07	3.67
Lect	ture														
1. Were the instructor's lectures	s well prepared	0	0	0	0	2	2	24	4.79	409/1459	4.80	4.41	4.47	4.47	4.79
2. Did the instructor seem inter	ested in the subject	0	0	0	0	0	4	24	4.86	675/1460	4.83	4.78	4.74	4.72	4.86
3. Was lecture material present	ed and explained clearly	0	0	0	2	1	9	16	4.39	772/1455	4.31	4.31	4.32	4.31	4.39
4. Did the lectures contribute to	o what you learned	0	0	0	2	2	2	22	4.57	610/1456	4.48	4.29	4.34	4.32	4.57
5. Did audiovisual techniques e	nhance your understanding	1	1	0	0	4	6	16	4.46	347/1316	4.50	4.40	4.03	4.08	4.46
Discu	ssion														-
1. Did class discussions contribution	ute to what you learned	10	0	6	0	8	2	2	2.67	1220/1243	2.96	4.09	4.17	4.16	2.67
2. Were all students actively en	couraged to participate	10	0	4	4	6	2	2	2.67	1224/1241	2.91	4.35	4.33	4.34	2.67
3. Did the instructor encourage	fair and open discussion	10	0	4	2	4	2	6	3.22	1188/1236	3.23	4.50	4.40	4.41	3.22

Course-Section:	ART 335 1			Term	- Fall	<b>201</b>	L						Enro	llment:	42
Title:	Origins and Issues in De											Q	uestion	naires:	28
Instructor:	Smalls,James														
					Fre	quen	cies		In	structor	Course	Org	UMBC	Level	Sect
	Questions	NR	NA	1	2	3	4	5	Mean	Rank	Mean	Mean	Mean	Mean	Mean
	Discussion														
4. Were special technique	es successful	10	15	0	2	1	0	0	2.33	****/889	****	3.90	4.02	4.02	****

Credits E	arned	Cum. GP/	4	Expected	Grades	Reasons		Туре		Majors	
00-27	1	0.00-0.99	0	А	9	Required for Majors	27	Graduate	0	Major	17
28-55	0	1.00-1.99	0	В	11						
56-83	7	2.00-2.99	3	С	4	General	0	Under-grad	28	Non-major	11
84-150	6	3.00-3.49	4	D	1						
Grad.	0	3.50-4.00	6	F	0	Electives	1	**** - Means th	ere are not	enough responses	
				Р	0			to be significan	t		
				I	0	Other	0				
				?	2						

Course-Section:			Term	ı - Fal	<mark>l 201</mark>	1						Enro	llment:	48	
Title:	Origins and Issues in De											Q	uestion	naires:	27
Instructor:	Smalls,James														
					Fre	quen	cies		In	structor	Course	Org	UMBC	Level	Sect
	Questions	NR	NA	1	2	3	4	5	Mean	Rank	Mean	Mean	Mean	Mean	Mean
	General														
1. Did you gain new insi	ghts,skills from this course	0	0	1	2	2	8	14	4.19	991/1520	4.29	4.32	4.31	4.33	4.19
2. Did the instructor ma	ke clear the expected goals	0	0	1	0	4	9	13	4.22	921/1520	4.24	4.23	4.27	4.26	4.22
3. Did the exam questio	ns reflect the expected goals	0	2	2	2	4	9	8	3.76	1095/1291	4.03	4.32	4.33	4.32	3.76
4. Did other evaluations	reflect the expected goals	0	4	3	5	3	8	4	3.22	1419/1483	3.40	4.21	4.23	4.25	3.22
5. Did assigned readings	1	1	4	1	6	7	7	3.48	1194/1417	3.85	3.73	4.08	4.07	3.48	
6. Did written assignmen	nts contribute to what you learned	1	0	7	1	4	6	8	3.27	1289/1405	3.23	3.63	4.12	4.13	3.27
7. Was the grading system	em clearly explained	1	1	1	1	5	7	11	4.04	965/1504	3.95	3.89	4.16	4.15	4.04
8. How many times was	class cancelled	1	0	0	0	1	8	17	4.62	1012/1519	4.59	4.57	4.70	4.69	4.62
9. How would you grade	e the overall teaching effectiveness	8	0	0	3	4	7	5	3.74	1151/1495	3.70	4.09	4.11	4.07	3.74
	Lecture														
1. Were the instructor's	lectures well prepared	1	0	0	0	0	5	21	4.81	374/1459	4.80	4.41	4.47	4.47	4.81
2. Did the instructor see	m interested in the subject	1	0	0	0	0	5	21	4.81	806/1460	4.83	4.78	4.74	4.72	4.81
3. Was lecture material	presented and explained clearly	1	0	1	1	2	9	13	4.23	937/1455	4.31	4.31	4.32	4.31	4.23
4. Did the lectures contr	ibute to what you learned	1	0	1	1	2	5	17	4.38	810/1456	4.48	4.29	4.34	4.32	4.38
5. Did audiovisual techn	iques enhance your understanding	1	2	0	0	3	5	16	4.54	280/1316	4.50	4.40	4.03	4.08	4.54
	Discussion						-								
1. Did class discussions	Did class discussions contribute to what you learned				1	3	4	2	3.25	1142/1243	2.96	4.09	4.17	4.16	3.25
2. Were all students act	Were all students actively encouraged to participate				1	3	3	3	3.15	1192/1241	2.91	4.35	4.33	4.34	3.15
3. Did the instructor end	Did the instructor encourage fair and open discussion				0	4	3	3	3.23	1187/1236	3.23	4.50	4.40	4.41	3.23
4. Were special techniqu	Vere special techniques successful				0	1	2	1	4.00	****/889	****	3.90	4.02	4.02	****

Course-Section:			Term	ı - Fal	<mark>l 201</mark>	1						Enro	llment:	<mark>48</mark>	
Title:	Origins and Issues in De											Q	uestion	naires:	27
Instructor:	Smalls, James														
					Fre	quen	cies		Ins	tructor	Course	Org	UMBC	Level	Sect
	Questions	NR	NA	1	2	3	4	5	Mean	Rank	Mean	Mean	Mean	Mean	Mean
	Seminar														
1. Were assigned topics	relevant to the announced theme	26	0	0	0	1	0	0	3.00	****/67	****	5.00	4.60	4.75	****
	Field Work														
1. Did field experience co	ontribute to what you learned	26	0	0	0	0	0	1	5.00	****/32	****	****	4.36	3.94	****
2. Did you clearly unders	tand your evaluation criteria	26	0	1	0	0	0	0	1.00	****/31	****	****	4.15	3.82	****
3. Was the instructor ava	ailable for consultation	26	0	1	0	0	0	0	1.00	****/23	****	****	4.48	4.77	****
	Self Paced														
1. Did self-paced system	contribute to what you learned	26	0	0	0	1	0	0	3.00	****/24	****	4.25	4.17	3.90	****
2. Did study questions m	ake clear the expected goal	26	0	0	0	1	0	0	3.00	****/15	****	****	4.17	4.60	****
3. Were your contacts wi	Were your contacts with the instructor helpful			0	0	1	0	0	3.00	****/22	****	3.75	4.07	3.91	****
4. Was the feedback/tuto	Was the feedback/tutoring by proctors helpful			0	0	1	0	0	3.00	****/15	****	****	4.06	4.40	****
5. Were there enough pr	Vere there enough proctors for all the students			0	0	1	0	0	3.00	****/12	****	****	4.16	4.70	****

#### **Frequency Distribution**

Credits E	arned	Cum. GPA	•	Expected
00-27	1	0.00-0.99	0	А
28-55	1	1.00-1.99	0	В
56-83	6	2.00-2.99	1	С
84-150	4	3.00-3.49	7	D
Grad.	0	3.50-4.00	9	F
				Р
				Ι

?

Grades	Reasons	
13	Required for Majors	21
8		
5	General	1
0		
0	Electives	1
0		
0	Other	0
1		

Туре		Majors						
Graduate	0	Major	22					
Under-grad	27	Non-major	5					
**** - Means the to be significan		enough responses						

Course-Section: ART 336 1			Term	ı - Fal	<mark>l 201</mark>	1						Enro	lment:	14
Title: Design & Tech II: Screen											Q	uestion	naires:	13
Instructor: Cordova, Viviana														
				Fre	quen	cies		In	structor	Course	Org	UMBC	Level	Sect
Questions	NR	NA	1	2	3	4	5	Mean	Rank	Mean	Mean	Mean	Mean	Mean
General		-		-		_								
1. Did you gain new insights, skills from this course	0	0	0	1	3	5	4	3.92	1198/1520	4.17	4.32	4.31	4.33	3.92
2. Did the instructor make clear the expected goals	0	0	0	1	8	2	2	3.38	1408/1520	3.91	4.23	4.27	4.26	3.38
3. Did the exam questions reflect the expected goals	0	8	1	1	0	1	2	3.40	1215/1291	3.91	4.32	4.33	4.32	3.40
4. Did other evaluations reflect the expected goals	0	0	0	0	4	5	4	4.00	1010/1483	4.27	4.21	4.23	4.25	4.00
5. Did assigned readings contribute to what you learned	1	8	0	1	1	2	0	3.25	1285/1417	3.66	3.73	4.08	4.07	3.25
6. Did written assignments contribute to what you learned	1	11	0	0	0	1	0	4.00	****/1405	3.71	3.63	4.12	4.13	****
7. Was the grading system clearly explained	1	0	1	1	4	1	5	3.67	1263/1504	3.65	3.89	4.16	4.15	3.67
8. How many times was class cancelled	1	0	0	0	0	6	6	4.50	1129/1519	4.27	4.57	4.70	4.69	4.50
9. How would you grade the overall teaching effectiveness	2	0	0	2	5	4	0	3.18	1388/1495	3.80	4.09	4.11	4.07	3.18
Lecture														
1. Were the instructor's lectures well prepared	0	0	0	2	1	7	3	3.85	1308/1459	4.31	4.41	4.47	4.47	3.85
2. Did the instructor seem interested in the subject	0	0	0	1	1	1	10	4.54	1172/1460	4.68	4.78	4.74	4.72	4.54
3. Was lecture material presented and explained clearly	0	0	2	1	4	3	3	3.31	1363/1455	3.81	4.31	4.32	4.31	3.31
4. Did the lectures contribute to what you learned	0	0	2	1	2	7	1	3.31	1359/1456	3.68	4.29	4.34	4.32	3.31
5. Did audiovisual techniques enhance your understanding	0	0	0	1	2	4	6	4.15	627/1316	4.36	4.40	4.03	4.08	4.15
Discussion														
1. Did class discussions contribute to what you learned	1	0	1	1	4	3	3	3.50	1060/1243	3.69	4.09	4.17	4.16	3.50
2. Were all students actively encouraged to participate	1	0	0	1	2	1	8	4.33	713/1241	4.29	4.35	4.33	4.34	4.33
3. Did the instructor encourage fair and open discussion	2	0	0	0	2	3	6	4.36	757/1236	4.56	4.50	4.40	4.41	4.36

Course-Section:	ART 336 1			<b>Term</b>	- Fall	l 201:	L						Enro	llment:	14
Title:	Design & Tech II: Screen											Q	uestion	naires:	13
Instructor:	Cordova, Viviana														
					Fre	quen	cies		Ins	structor	Course	Org	UMBC	Level	Sect
	Questions	NR	NA	1	2	3	4	5	Mean	Rank	Mean	Mean	Mean	Mean	Mean
	Discussion														
4. Were special technique	es successful	2	8	1	1	0	1	0	2.33	****/889	4.17	3.90	4.02	4.02	****

Credits Ea	arned	Cum. GP/	4	Expected	Grades	Reasons		Туре		Majors	
00-27	0	0.00-0.99	0	А	7	Required for Majors	9	Graduate	0	Major	11
28-55	0	1.00-1.99	0	В	2						
56-83	0	2.00-2.99	1	С	1	General	0	Under-grad	13	Non-major	2
84-150	4	3.00-3.49	0	D	0						
Grad.	0	3.50-4.00	3	F	0	Electives	1	**** - Means the	ere are not	enough responses	
				Р	0			to be significan	t		
				I	0	Other	0				
				?	3						

Course-Section: ART 336 2			Term	ı - Fal	<mark>l 201</mark>	1						Enro	lment:	14
Title: Design & Tech II: Screen											Q	uestion	naires:	14
Instructor: Cordova, Viviana														
				Fre	quen	cies		In	structor	Course	Org	UMBC	Level	Sect
Questions	NR	NA	1	2	3	4	5	Mean	Rank	Mean	Mean	Mean	Mean	Mean
General		-		-										
1. Did you gain new insights, skills from this course	0	0	0	1	2	5	6	4.14	1024/1520	4.17	4.32	4.31	4.33	4.14
2. Did the instructor make clear the expected goals	0	0	0	0	3	8	3	4.00	1086/1520	3.91	4.23	4.27	4.26	4.00
3. Did the exam questions reflect the expected goals	0	12	0	0	1	1	0	3.50	****/1291	3.91	4.32	4.33	4.32	****
4. Did other evaluations reflect the expected goals	0	0	0	1	4	4	5	3.93	1101/1483	4.27	4.21	4.23	4.25	3.93
5. Did assigned readings contribute to what you learned	0	9	0	2	0	2	1	3.40	1225/1417	3.66	3.73	4.08	4.07	3.40
6. Did written assignments contribute to what you learned	0	11	0	1	0	1	1	3.67	****/1405	3.71	3.63	4.12	4.13	****
7. Was the grading system clearly explained	0	0	0	1	3	4	6	4.07	940/1504	3.65	3.89	4.16	4.15	4.07
8. How many times was class cancelled	1	0	0	0	0	9	4	4.31	1280/1519	4.27	4.57	4.70	4.69	4.31
9. How would you grade the overall teaching effectiveness	0	0	0	1	3	8	2	3.79	1114/1495	3.80	4.09	4.11	4.07	3.79
Lecture														
1. Were the instructor's lectures well prepared	0	0	0	0	1	6	7	4.43	940/1459	4.31	4.41	4.47	4.47	4.43
2. Did the instructor seem interested in the subject	0	0	0	0	1	5	8	4.50	1195/1460	4.68	4.78	4.74	4.72	4.50
3. Was lecture material presented and explained clearly	0	0	0	2	0	8	4	4.00	1075/1455	3.81	4.31	4.32	4.31	4.00
4. Did the lectures contribute to what you learned	0	0	2	1	3	4	4	3.50	1311/1456	3.68	4.29	4.34	4.32	3.50
5. Did audiovisual techniques enhance your understanding	0	0	0	2	1	4	7	4.14	635/1316	4.36	4.40	4.03	4.08	4.14
Discussion														
1. Did class discussions contribute to what you learned	2	0	1	0	2	5	4	3.92	840/1243	3.69	4.09	4.17	4.16	3.92
2. Were all students actively encouraged to participate	2	0	0	0	3	3	6	4.25	770/1241	4.29	4.35	4.33	4.34	4.25
3. Did the instructor encourage fair and open discussion	2	0	0	0	0	3	9	4.75	404/1236	4.56	4.50	4.40	4.41	4.75

Course-Section:	ART 336 2			Term - Fall 2011									Enro	llment:	14
Title:	Design & Tech II: Screen											Q	uestion	naires:	14
Instructor:	Cordova, Viviana														
					Free	quene	cies		Ins	structor	Course	Org	UMBC	Level	Sect
	Questions	NR	NA	1	2	3	4	5	Mean	Rank	Mean	Mean	Mean	Mean	Mean
	Discussion														
4. Were special techniqu	es successful	2	6	0	0	2	1	3	4.17	385/889	4.17	3.90	4.02	4.02	4.17

Credits Ea	arned	Cum. GP/	4	Expected	Grades	Reasons		Туре		Majors		
00-27	0	0.00-0.99	0	А	8	Required for Majors	12	Graduate	0	Major	14	
28-55	0	1.00-1.99	0	В	3							
56-83	0	2.00-2.99	0	С	0	General	0	Under-grad	14	Non-major	0	
84-150	3	3.00-3.49	3	D	0							
Grad.	0	3.50-4.00	3	F	0	Electives	1	**** - Means the	ere are not	enough responses		
				Р	0			to be significan	t			
				I	0	Other	0					
				?	2							

Course-Section: ART 336 3			Term	ı - Fal	<mark>l 201</mark>	1						Enro	llment:	15
Title: Design & Tech II: Screen											Q	uestion	naires:	9
Instructor: Rosenberg,Jason														
				Fre	quen	cies		In	structor	Course	Org	UMBC	Level	Sect
Questions	NR	NA	1	2	3	4	5	Mean	Rank	Mean	Mean	Mean	Mean	Mean
General			-		-						_	_		
1. Did you gain new insights, skills from this course	0	0	0	0	0	5	4	4.44	695/1520	4.17	4.32	4.31	4.33	4.44
2. Did the instructor make clear the expected goals	0	0	0	0	1	4	4	4.33	809/1520	3.91	4.23	4.27	4.26	4.33
3. Did the exam questions reflect the expected goals	0	2	0	0	1	2	4	4.43	666/1291	3.91	4.32	4.33	4.32	4.43
4. Did other evaluations reflect the expected goals	0	1	0	0	0	1	7	4.88	125/1483	4.27	4.21	4.23	4.25	4.88
5. Did assigned readings contribute to what you learned	0	6	0	0	1	0	2	4.33	540/1417	3.66	3.73	4.08	4.07	4.33
6. Did written assignments contribute to what you learned	0	2	0	0	3	3	1	3.71	1093/1405	3.71	3.63	4.12	4.13	3.71
7. Was the grading system clearly explained	0	0	0	2	4	2	1	3.22	1405/1504	3.65	3.89	4.16	4.15	3.22
8. How many times was class cancelled	0	0	0	0	1	7	1	4.00	1435/1519	4.27	4.57	4.70	4.69	4.00
9. How would you grade the overall teaching effectiveness	2	0	0	0	0	4	3	4.43	457/1495	3.80	4.09	4.11	4.07	4.43
Lecture														
1. Were the instructor's lectures well prepared	0	0	0	0	0	3	6	4.67	616/1459	4.31	4.41	4.47	4.47	4.67
2. Did the instructor seem interested in the subject	0	0	0	0	0	0	9	5.00	1/1460	4.68	4.78	4.74	4.72	5.00
3. Was lecture material presented and explained clearly	0	0	0	0	3	2	4	4.11	1021/1455	3.81	4.31	4.32	4.31	4.11
4. Did the lectures contribute to what you learned	0	0	0	0	3	1	5	4.22	972/1456	3.68	4.29	4.34	4.32	4.22
5. Did audiovisual techniques enhance your understanding	0	0	0	0	0	2	7	4.78	132/1316	4.36	4.40	4.03	4.08	4.78
Discussion		-												
1. Did class discussions contribute to what you learned	6	0	1	0	0	0	2	3.67	987/1243	3.69	4.09	4.17	4.16	3.67
2. Were all students actively encouraged to participate	7	0	0	0	1	0	1	4.00	****/1241	4.29	4.35	4.33	4.34	****
3. Did the instructor encourage fair and open discussion	7	0	0	0	0	0	2	5.00	****/1236	4.56	4.50	4.40	4.41	****

Course-Section:	ART 336 3			<b>Term</b>	- Fal	l 201	L						Enrollment:			
Title:	Design & Tech II: Screen							-				Q	uestion	naires:	9	
Instructor:	Rosenberg,Jason															
					Fre	quen	cies		Ins	structor	Course	Org	UMBC	Level	Sect	
	Questions	NR	NA	1	2	3	4	5	Mean	Rank	Mean	Mean	Mean	Mean	Mean	
	Discussion															
4. Were special techniqu	es successful	7	1	0	0	1	0	0	3.00	****/889	4.17	3.90	4.02	4.02	****	

Credits E	arned	Cum. GP/	4	Expected	Grades	Reasons		Туре		Majors	
00-27	1	0.00-0.99	0	А	6	Required for Majors	9	Graduate	0	Major	8
28-55	0	1.00-1.99	0	В	3						
56-83	3	2.00-2.99	0	С	0	General	0	Under-grad	9	Non-major	1
84-150	3	3.00-3.49	1	D	0						
Grad.	0	3.50-4.00	6	F	0	Electives	0	**** - Means the	ere are not	enough responses	
				Р	0			to be significant			
				I	0	Other	0				
				?	0						

Course-Section: ART 337 1	Term - Fall 2011										Enrollment: 17				
Title: Typography II											Q	uestion	naires:	17	
Instructor: Bell,Kathryn L															
			Frequencies					In	structor	Course	Org	UMBC	Level	Sect	
Questions	NR	NA	1	2	3	4	5	Mean	Rank	Mean	Mean	Mean	Mean	Mean	
General															
1. Did you gain new insights, skills from this course	0	0	1	0	1	6	9	4.29	884/1520	4.46	4.32	4.31	4.33	4.29	
2. Did the instructor make clear the expected goals	0	0	0	1	3	3	10	4.29	856/1520	4.43	4.23	4.27	4.26	4.29	
3. Did the exam questions reflect the expected goals	1	13	0	1	0	1	1	3.67	****/1291	4.67	4.32	4.33	4.32	****	
4. Did other evaluations reflect the expected goals	0	1	1	0	0	6	9	4.38	669/1483	4.61	4.21	4.23	4.25	4.38	
5. Did assigned readings contribute to what you learned	0	12	1	0	0	1	3	4.00	803/1417	3.47	3.73	4.08	4.07	4.00	
6. Did written assignments contribute to what you learned	0	14	2	0	0	0	1	2.33	****/1405	3.67	3.63	4.12	4.13	****	
7. Was the grading system clearly explained	0	0	2	2	4	5	4	3.41	1351/1504	3.71	3.89	4.16	4.15	3.41	
8. How many times was class cancelled	0	0	0	0	0	6	11	4.65	978/1519	4.53	4.57	4.70	4.69	4.65	
9. How would you grade the overall teaching effectiveness	4	0	1	0	1	7	4	4.00	891/1495	4.35	4.09	4.11	4.07	4.00	
Lecture															
1. Were the instructor's lectures well prepared	1	0	0	1	1	5	9	4.38	993/1459	4.35	4.41	4.47	4.47	4.38	
2. Did the instructor seem interested in the subject	1	0	0	0	1	1	14	4.81	779/1460	4.79	4.78	4.74	4.72	4.81	
3. Was lecture material presented and explained clearly	1	0	0	0	3	3	10	4.44	723/1455	4.61	4.31	4.32	4.31	4.44	
4. Did the lectures contribute to what you learned	1	0	1	2	1	2	10	4.13	1039/1456	4.16	4.29	4.34	4.32	4.13	
5. Did audiovisual techniques enhance your understanding	1	0	0	2	0	2	12	4.50	312/1316	4.28	4.40	4.03	4.08	4.50	
Discussion		-		-		-					_				
1. Did class discussions contribute to what you learned	4	0	0	0	4	3	6	4.15	700/1243	4.35	4.09	4.17	4.16	4.15	
2. Were all students actively encouraged to participate	4	0	0	0	3	0	10	4.54	537/1241	4.74	4.35	4.33	4.34	4.54	
3. Did the instructor encourage fair and open discussion	4	0	1	0	2	2	8	4.23	838/1236	4.63	4.50	4.40	4.41	4.23	

Course-Section:	ART 337 1			Term	- Fall	<b>201</b> 1	L						Enro	llment:	17
Title:	Typography II											Q	uestion	naires:	17
Instructor:	Bell,Kathryn L														
					Fre	quene	cies		Ins	structor	Course	Org	UMBC	Level	Sect
	Questions	NR	NA	1	2	3	4	5	Mean	Rank	Mean	Mean	Mean	Mean	Mean
	Discussion														
4. Were special technique	es successful	4	4	1	0	2	3	3	3.78	611/889	3.83	3.90	4.02	4.02	3.78

Credits E	arned	Cum. GP/	4	Expected	Grades	Reasons		Туре		Majors	
00-27	0	0.00-0.99	0	А	13	Required for Majors	17	Graduate	0	Major	15
28-55	0	1.00-1.99	0	В	4						
56-83	1	2.00-2.99	1	С	0	General	0	Under-grad	17	Non-major	2
84-150	8	3.00-3.49	4	D	0						
Grad.	0	3.50-4.00	6	F	0	Electives	0	**** - Means the	ere are not	enough responses	
				Р	0			to be significan	t		
				I	0	Other	0				
				?	0						

Course-Section: ART 337 2			Term	ı - Fal	<mark>l 201</mark> :	1						Enro	lment:	18
Title: Typography II											Q	uestion	naires:	14
Instructor: Re,Margaret A														
				Fre	quen	cies		In	structor	Course	Org	UMBC	Level	Sect
Questions	NR	NA	1	2	3	4	5	Mean	Rank	Mean	Mean	Mean	Mean	Mean
General						-					_	_		
1. Did you gain new insights, skills from this course	0	0	0	0	2	3	9	4.50	607/1520	4.46	4.32	4.31	4.33	4.50
2. Did the instructor make clear the expected goals	0	0	0	0	3	2	9	4.43	695/1520	4.43	4.23	4.27	4.26	4.43
3. Did the exam questions reflect the expected goals	0	12	0	0	0	0	2	5.00	****/1291	4.67	4.32	4.33	4.32	****
4. Did other evaluations reflect the expected goals	0	0	0	0	0	3	11	4.79	191/1483	4.61	4.21	4.23	4.25	4.79
5. Did assigned readings contribute to what you learned	0	2	2	2	2	5	1	3.08	1332/1417	3.47	3.73	4.08	4.07	3.08
6. Did written assignments contribute to what you learned	0	13	0	0	0	1	0	4.00	****/1405	3.67	3.63	4.12	4.13	****
7. Was the grading system clearly explained	0	0	1	1	2	5	5	3.86	1142/1504	3.71	3.89	4.16	4.15	3.86
8. How many times was class cancelled	0	0	0	0	1	9	4	4.21	1342/1519	4.53	4.57	4.70	4.69	4.21
9. How would you grade the overall teaching effectiveness	0	1	0	0	2	3	8	4.46	404/1495	4.35	4.09	4.11	4.07	4.46
Lecture														
1. Were the instructor's lectures well prepared	1	0	0	0	2	2	9	4.54	796/1459	4.35	4.41	4.47	4.47	4.54
2. Did the instructor seem interested in the subject	1	0	0	0	1	0	12	4.85	701/1460	4.79	4.78	4.74	4.72	4.85
3. Was lecture material presented and explained clearly	1	0	0	0	2	2	9	4.54	603/1455	4.61	4.31	4.32	4.31	4.54
4. Did the lectures contribute to what you learned	1	0	1	2	1	2	7	3.92	1155/1456	4.16	4.29	4.34	4.32	3.92
5. Did audiovisual techniques enhance your understanding	0	0	0	0	6	2	6	4.00	729/1316	4.28	4.40	4.03	4.08	4.00
Discussion														
1. Did class discussions contribute to what you learned	1	0	0	0	3	4	6	4.23	638/1243	4.35	4.09	4.17	4.16	4.23
2. Were all students actively encouraged to participate	2	0	0	0	0	2	10	4.83	241/1241	4.74	4.35	4.33	4.34	4.83
3. Did the instructor encourage fair and open discussion	2	0	0	0	0	2	10	4.83	302/1236	4.63	4.50	4.40	4.41	4.83

Course-Section:	ART 337 2			Term	- Fall	<b>201</b> :	L						Enro	llment:	18
Title:	Typography II											Q	uestion	naires:	14
Instructor:	Re, Margaret A														
					Fre	quene	cies		Ins	structor	Course	Org	UMBC	Level	Sect
	Questions	NR	NA	1	2	3	4	5	Mean	Rank	Mean	Mean	Mean	Mean	Mean
	Discussion														
4. Were special technique	les successful	2	4	1	1	2	2	2	3.38	746/889	3.83	3.90	4.02	4.02	3.38

Credits E	arned	Cum. GP/	4	Expected	Grades	Reasons		Туре		Majors	
00-27	0	0.00-0.99	0	А	9	Required for Majors	14	Graduate	0	Major	14
28-55	0	1.00-1.99	0	В	4						
56-83	1	2.00-2.99	0	С	0	General	0	Under-grad	14	Non-major	0
84-150	5	3.00-3.49	3	D	0						
Grad.	0	3.50-4.00	5	F	0	Electives	0	**** - Means th	ere are not	enough responses	
				Р	0			to be significan	t		
				I	0	Other	0				
				?	0						

Course-Section: ART 337 3			Term	ı - Fal	<mark>l 201</mark>	1						Enro	lment:	8
Title: Typography II											Q	uestion	naires:	7
Instructor: Bell,Kathryn L														
				Fre	quen	cies		In	structor	Course	Org	UMBC	Level	Sect
Questions	NR	NA	1	2	3	4	5	Mean	Rank	Mean	Mean	Mean	Mean	Mean
General														
1. Did you gain new insights, skills from this course	0	0	0	0	0	3	4	4.57	517/1520	4.46	4.32	4.31	4.33	4.57
2. Did the instructor make clear the expected goals	0	0	0	0	0	3	4	4.57	485/1520	4.43	4.23	4.27	4.26	4.57
3. Did the exam questions reflect the expected goals	0	4	0	0	0	1	2	4.67	386/1291	4.67	4.32	4.33	4.32	4.67
4. Did other evaluations reflect the expected goals	0	1	0	0	0	2	4	4.67	324/1483	4.61	4.21	4.23	4.25	4.67
5. Did assigned readings contribute to what you learned	0	4	0	0	2	1	0	3.33	1253/1417	3.47	3.73	4.08	4.07	3.33
6. Did written assignments contribute to what you learned	0	4	0	0	2	0	1	3.67	1117/1405	3.67	3.63	4.12	4.13	3.67
7. Was the grading system clearly explained	0	0	0	1	1	3	2	3.86	1142/1504	3.71	3.89	4.16	4.15	3.86
8. How many times was class cancelled	0	0	0	0	0	2	5	4.71	899/1519	4.53	4.57	4.70	4.69	4.71
9. How would you grade the overall teaching effectiveness	2	0	0	0	0	2	3	4.60	262/1495	4.35	4.09	4.11	4.07	4.60
Lecture														
1. Were the instructor's lectures well prepared	0	0	0	0	2	2	3	4.14	1168/1459	4.35	4.41	4.47	4.47	4.14
2. Did the instructor seem interested in the subject	0	0	0	0	0	2	5	4.71	981/1460	4.79	4.78	4.74	4.72	4.71
3. Was lecture material presented and explained clearly	0	0	0	0	0	1	6	4.86	215/1455	4.61	4.31	4.32	4.31	4.86
4. Did the lectures contribute to what you learned	0	0	0	0	1	2	4	4.43	767/1456	4.16	4.29	4.34	4.32	4.43
5. Did audiovisual techniques enhance your understanding	0	1	0	0	1	2	3	4.33	462/1316	4.28	4.40	4.03	4.08	4.33
Discussion														
1. Did class discussions contribute to what you learned	1	0	0	0	0	2	4	4.67	298/1243	4.35	4.09	4.17	4.16	4.67
2. Were all students actively encouraged to participate	1	0	0	0	0	1	5	4.83	241/1241	4.74	4.35	4.33	4.34	4.83
3. Did the instructor encourage fair and open discussion	1	0	0	0	0	1	5	4.83	302/1236	4.63	4.50	4.40	4.41	4.83

Course-Section:	ART 337 3			<b>Term</b>	- Fall	<b>201</b> 1	L						Enro	llment:	8
Title:	Typography II											Q	uestion	naires:	7
Instructor:	Bell,Kathryn L														
					Free	quenc	cies		Ins	tructor	Course	Org	UMBC	Level	Sect
	Questions	NR	NA	1	2	3	4	5	Mean	Rank	Mean	Mean	Mean	Mean	Mean
	Discussion														
4. Were special technique	les successful	1	3	0	0	0	2	1	4.33	292/889	3.83	3.90	4.02	4.02	4.33

Credits E	arned	Cum. GP/	4	Expected	Grades	Reasons		Туре		Majors	
00-27	0	0.00-0.99	0	А	3	Required for Majors	5	Graduate	0	Major	7
28-55	0	1.00-1.99	0	В	2						
56-83	1	2.00-2.99	0	С	0	General	0	Under-grad	7	Non-major	0
84-150	0	3.00-3.49	1	D	0						
Grad.	0	3.50-4.00	2	F	0	Electives	0	**** - Means the	ere are not	enough responses	
				Р	0			to be significant			
				I	0	Other	1				
				?	1						

Course-Section:	ART 341 1			Term	- Fal	<mark>l 201</mark> :	1						Enro	llment:	16
Title:	Intro To Animation											Q	uestion	naires:	13
Instructor:	Sanz-Pena,Ismae														
					Fre	quen	cies		In	structor	Course	Org	UMBC	Level	Sect
	Questions	NR	NA	1	2	3	4	5	Mean	Rank	Mean	Mean	Mean	Mean	Mean
	General														
1. Did you gain new insi	ghts,skills from this course	0	0	0	0	0	1	12	4.92	112/1520	4.92	4.32	4.31	4.33	4.92
2. Did the instructor ma	ke clear the expected goals	0	0	0	0	0	3	10	4.77	237/1520	4.77	4.23	4.27	4.26	4.77
3. Did the exam question	ns reflect the expected goals	0	11	0	0	0	1	1	4.50	****/1291	****	4.32	4.33	4.32	****
4. Did other evaluations	reflect the expected goals	0	0	0	0	1	3	9	4.62	386/1483	4.62	4.21	4.23	4.25	4.62
5. Did assigned readings	s contribute to what you learned	0	11	0	0	0	1	1	4.50	****/1417	****	3.73	4.08	4.07	****
6. Did written assignmer	nts contribute to what you learned	0	10	0	1	0	1	1	3.67	****/1405	****	3.63	4.12	4.13	****
7. Was the grading syste	em clearly explained	0	0	0	0	2	4	7	4.38	594/1504	4.38	3.89	4.16	4.15	4.38
8. How many times was	class cancelled	0	0	0	0	0	0	13	5.00	1/1519	5.00	4.57	4.70	4.69	5.00
9. How would you grade	e the overall teaching effectiveness	6	0	0	0	0	6	1	4.14	780/1495	4.14	4.09	4.11	4.07	4.14
	Lecture														
1. Were the instructor's	lectures well prepared	1	0	0	0	0	3	9	4.75	463/1459	4.75	4.41	4.47	4.47	4.75
2. Did the instructor see	m interested in the subject	1	0	0	0	0	0	12	5.00	1/1460	5.00	4.78	4.74	4.72	5.00
3. Was lecture material	presented and explained clearly	1	0	0	0	0	2	10	4.83	236/1455	4.83	4.31	4.32	4.31	4.83
4. Did the lectures contr	ibute to what you learned	1	0	0	0	0	0	12	5.00	1/1456	5.00	4.29	4.34	4.32	5.00
5. Did audiovisual techn	iques enhance your understanding	1	0	0	0	1	0	11	4.83	103/1316	4.83	4.40	4.03	4.08	4.83
	Discussion			-		-	-					-	_	-	
1. Did class discussions	contribute to what you learned	8	0	0	0	0	3	2	4.40	516/1243	4.40	4.09	4.17	4.16	4.40
2. Were all students acti	ively encouraged to participate	8	0	0	0	0	1	4	4.80	273/1241	4.80	4.35	4.33	4.34	4.80
3. Did the instructor end	ourage fair and open discussion	8	0	0	0	0	0	5	5.00	1/1236	5.00	4.50	4.40	4.41	5.00
4. Were special techniqu	ues successful	8	2	0	0	0	0	3	5.00	****/889	****	3.90	4.02	4.02	****

Course-Section: ART 341 1			Term	- Fal	l 201	L						Enro	lment:	16
Title: Intro To Animation											Q	uestion	naires:	13
Instructor: Sanz-Pena,Ismae														
				Fre	quene	cies		Ins	structor	Course	Org	UMBC	Level	Sect
Questions	NR	NA	1	2	3	4	5	Mean	Rank	Mean	Mean	Mean	Mean	Mean
Laboratory														
1. Did the lab increase understanding of the material	12	0	0	0	0	0	1	5.00	****/164	****	****	4.15	4.12	****
2. Were you provided with adequate background information	12	0	0	0	0	0	1	5.00	****/165	****	****	4.19	4.15	****
				_	_									

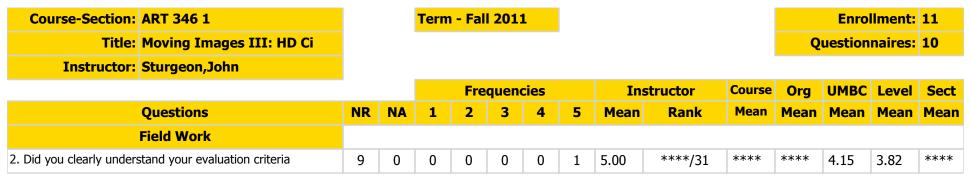
Credits Ea	arned	Cum. GP/	4	Expected	Grades	Reasons		Туре		Majors	
00-27	1	0.00-0.99	1	А	7	Required for Majors	9	Graduate	0	Major	12
28-55	0	1.00-1.99	0	В	2						
56-83	1	2.00-2.99	0	С	1	General	0	Under-grad	13	Non-major	1
84-150	3	3.00-3.49	2	D	0						
Grad.	0	3.50-4.00	1	F	0	Electives	2	**** - Means the	ere are not	enough responses	
				Р	0			to be significan	t		
				I	0	Other	0				
				?	2						

Course-Section:	ART 342 1			Term	- Fal	<mark>l 201</mark>	1						Enro	lment:	13
Title:	Film/Video Theory & Crit											Q	uestion	naires:	11
Instructor:	Worden,Frederic														
					Fre	quen	cies		In	structor	Course	Org	UMBC	Level	Sect
	Questions	NR	NA	1	2	3	4	5	Mean	Rank	Mean	Mean	Mean	Mean	Mean
	General														
1. Did you gain new insig	ghts,skills from this course	0	0	0	0	0	4	7	4.64	439/1520	4.64	4.32	4.31	4.33	4.64
2. Did the instructor mak	ke clear the expected goals	0	0	0	0	2	2	7	4.45	653/1520	4.45	4.23	4.27	4.26	4.45
3. Did the exam question	ns reflect the expected goals	0	2	0	0	0	0	9	5.00	1/1291	5.00	4.32	4.33	4.32	5.00
4. Did other evaluations	reflect the expected goals	0	1	0	0	1	4	5	4.40	636/1483	4.40	4.21	4.23	4.25	4.40
5. Did assigned readings	contribute to what you learned	0	0	0	0	0	0	11	5.00	1/1417	5.00	3.73	4.08	4.07	5.00
6. Did written assignmer	nts contribute to what you learned	0	0	0	0	3	3	5	4.18	725/1405	4.18	3.63	4.12	4.13	4.18
7. Was the grading syste	em clearly explained	0	0	0	0	3	0	8	4.45	503/1504	4.45	3.89	4.16	4.15	4.45
8. How many times was	class cancelled	0	0	0	0	0	6	5	4.45	1171/1519	4.45	4.57	4.70	4.69	4.45
9. How would you grade	the overall teaching effectiveness	1	0	0	0	1	3	6	4.50	351/1495	4.50	4.09	4.11	4.07	4.50
	Lecture														
1. Were the instructor's	lectures well prepared	0	0	0	0	0	2	9	4.82	356/1459	4.82	4.41	4.47	4.47	4.82
2. Did the instructor see	m interested in the subject	0	0	0	0	0	1	10	4.91	544/1460	4.91	4.78	4.74	4.72	4.91
3. Was lecture material p	presented and explained clearly	0	0	0	0	1	3	7	4.55	592/1455	4.55	4.31	4.32	4.31	4.55
4. Did the lectures contri	ibute to what you learned	0	0	1	0	1	0	9	4.45	735/1456	4.45	4.29	4.34	4.32	4.45
5. Did audiovisual techni	ques enhance your understanding	0	0	0	0	0	0	11	5.00	1/1316	5.00	4.40	4.03	4.08	5.00
	Discussion														
1. Did class discussions of	contribute to what you learned	4	0	0	0	0	2	5	4.71	263/1243	4.71	4.09	4.17	4.16	4.71
2. Were all students activ	vely encouraged to participate	4	0	0	0	1	1	5	4.57	502/1241	4.57	4.35	4.33	4.34	4.57
3. Did the instructor enc	ourage fair and open discussion	4	0	0	0	1	1	5	4.57	589/1236	4.57	4.50	4.40	4.41	4.57

Course-Section:	ART 342 1			Term	- Fall	l 201:	L						Enro	llment:	13
Title:	Film/Video Theory & Crit							2				Q	uestion	naires:	11
Instructor:	Worden,Frederic														
					Fre	quen	cies		Ins	tructor	Course	Org	UMBC	Level	Sect
	Questions	NR	NA	1	2	3	4	5	Mean	Rank	Mean	Mean	Mean	Mean	Mean
	Discussion														
4. Were special techniqu	es successful	5	2	0	0	0	1	3	4.75	105/889	4.75	3.90	4.02	4.02	4.75

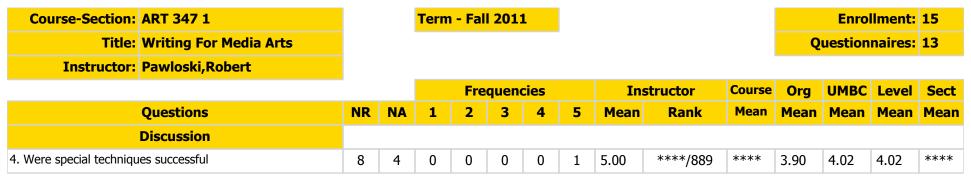
Credits E	arned	Cum. GP/	4	Expected	Grades	Reasons		Туре		Majors	
00-27	0	0.00-0.99	1	А	6	Required for Majors	9	Graduate	0	Major	9
28-55	0	1.00-1.99	0	В	4						
56-83	0	2.00-2.99	0	С	1	General	0	Under-grad	11	Non-major	2
84-150	6	3.00-3.49	2	D	0						
Grad.	0	3.50-4.00	5	F	0	Electives	1	**** - Means the	ere are not	enough responses	
				Р	0			to be significan	t		
				I	0	Other	1				
				?	0						

Course-Section:	ART 346 1			Term	ı - Fal	<mark>l 201</mark>	1						Enro	llment:	11
Title:	Moving Images III: HD Ci											Q	uestion	naires:	10
Instructor:	Sturgeon, John														
					Fre	quen	cies		In	structor	Course	Org	UMBC	Level	Sect
	Questions	NR	NA	1	2	3	4	5	Mean	Rank	Mean	Mean	Mean	Mean	Mean
	General														
1. Did you gain new insi	ghts,skills from this course	0	0	0	1	3	4	2	3.70	1327/1520	3.70	4.32	4.31	4.33	3.70
2. Did the instructor mal	ke clear the expected goals	0	0	0	1	0	4	5	4.30	847/1520	4.30	4.23	4.27	4.26	4.30
4. Did other evaluations	reflect the expected goals	0	0	0	0	2	5	3	4.10	960/1483	4.10	4.21	4.23	4.25	4.10
5. Did assigned readings	contribute to what you learned	0	6	0	1	1	2	0	3.25	1285/1417	3.25	3.73	4.08	4.07	3.25
6. Did written assignmer	nts contribute to what you learned	0	6	0	0	1	2	1	4.00	843/1405	4.00	3.63	4.12	4.13	4.00
7. Was the grading syste	em clearly explained	0	1	0	0	3	1	5	4.22	781/1504	4.22	3.89	4.16	4.15	4.22
8. How many times was	class cancelled	0	0	0	0	0	7	3	4.30	1280/1519	4.30	4.57	4.70	4.69	4.30
9. How would you grade	the overall teaching effectiveness	2	0	0	0	0	5	3	4.38	520/1495	4.38	4.09	4.11	4.07	4.38
	Lecture														
1. Were the instructor's	lectures well prepared	0	0	0	0	0	0	10	5.00	1/1459	5.00	4.41	4.47	4.47	5.00
2. Did the instructor see	m interested in the subject	0	0	0	0	0	2	8	4.80	806/1460	4.80	4.78	4.74	4.72	4.80
3. Was lecture material	presented and explained clearly	0	0	0	0	1	4	5	4.40	761/1455	4.40	4.31	4.32	4.31	4.40
4. Did the lectures contr	ibute to what you learned	0	0	0	0	3	3	4	4.10	1052/1456	4.10	4.29	4.34	4.32	4.10
5. Did audiovisual techni	iques enhance your understanding	0	1	0	0	0	0	9	5.00	1/1316	5.00	4.40	4.03	4.08	5.00
	Discussion														
1. Did class discussions	contribute to what you learned	3	0	0	0	2	1	4	4.29	603/1243	4.29	4.09	4.17	4.16	4.29
2. Were all students acti	vely encouraged to participate	3	0	0	0	2	0	5	4.43	645/1241	4.43	4.35	4.33	4.34	4.43
3. Did the instructor end	ourage fair and open discussion	3	0	0	0	0	1	6	4.86	277/1236	4.86	4.50	4.40	4.41	4.86
4. Were special techniqu	ies successful	3	5	0	1	0	1	0	3.00	****/889	****	3.90	4.02	4.02	****
	Field Work														
1. Did field experience o	ontribute to what you learned	9	0	0	0	0	1	0	4.00	****/32	****	****	4.36	3.94	****



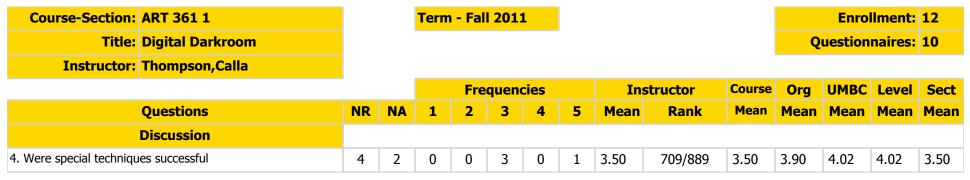
Credits E	arned	Cum. GP/	4	Expected	Grades	Reasons		Туре		Majors	
00-27	0	0.00-0.99	0	А	9	Required for Majors	10	Graduate	0	Major	9
28-55	0	1.00-1.99	0	В	0						
56-83	0	2.00-2.99	0	С	0	General	0	Under-grad	10	Non-major	1
84-150	5	3.00-3.49	4	D	0						
Grad.	0	3.50-4.00	4	F	0	Electives	0	**** - Means th	ere are not	enough responses	
				Р	0			to be significan	t		
				Ι	0	Other	0				
				?	0						

Course-Section:	ART 347 1			Term	ı - Fal	<mark>l 201</mark>	1						Enro	lment:	15
Title:	Writing For Media Arts											Q	uestion	naires:	13
Instructor:	Pawloski,Robert														
					Fre	quen	cies		Ins	structor	Course	Org	UMBC	Level	Sect
	Questions	NR	NA	1	2	3	4	5	Mean	Rank	Mean	Mean	Mean	Mean	Mean
	General														
1. Did you gain new insi	ghts,skills from this course	0	0	0	0	0	2	11	4.85	194/1520	4.85	4.32	4.31	4.33	4.85
2. Did the instructor mal	ke clear the expected goals	0	0	0	0	1	1	11	4.77	237/1520	4.77	4.23	4.27	4.26	4.77
3. Did the exam question	ns reflect the expected goals	0	8	0	0	0	1	4	4.80	232/1291	4.80	4.32	4.33	4.32	4.80
4. Did other evaluations	reflect the expected goals	0	0	0	0	0	0	13	5.00	1/1483	5.00	4.21	4.23	4.25	5.00
5. Did assigned readings	s contribute to what you learned	0	0	0	0	3	4	6	4.23	632/1417	4.23	3.73	4.08	4.07	4.23
6. Did written assignmer	nts contribute to what you learned	0	0	0	0	0	0	13	5.00	1/1405	5.00	3.63	4.12	4.13	5.00
7. Was the grading syste	em clearly explained	0	1	0	0	0	7	5	4.42	555/1504	4.42	3.89	4.16	4.15	4.42
8. How many times was	class cancelled	0	0	0	0	0	1	12	4.92	473/1519	4.92	4.57	4.70	4.69	4.92
9. How would you grade	the overall teaching effectiveness	3	0	0	0	0	4	6	4.60	262/1495	4.60	4.09	4.11	4.07	4.60
	Lecture														
1. Were the instructor's	lectures well prepared	0	0	0	0	0	3	10	4.77	445/1459	4.77	4.41	4.47	4.47	4.77
2. Did the instructor see	m interested in the subject	0	0	0	0	0	0	13	5.00	1/1460	5.00	4.78	4.74	4.72	5.00
3. Was lecture material	presented and explained clearly	0	0	0	0	0	4	9	4.69	413/1455	4.69	4.31	4.32	4.31	4.69
4. Did the lectures contr	ibute to what you learned	0	0	0	0	0	1	12	4.92	160/1456	4.92	4.29	4.34	4.32	4.92
5. Did audiovisual techni	iques enhance your understanding	0	0	0	0	1	1	11	4.77	138/1316	4.77	4.40	4.03	4.08	4.77
	Discussion						-	-							
1. Did class discussions	contribute to what you learned	8	0	0	0	0	0	5	5.00	1/1243	5.00	4.09	4.17	4.16	5.00
2. Were all students acti	vely encouraged to participate	8	0	0	0	0	0	5	5.00	1/1241	5.00	4.35	4.33	4.34	5.00
3. Did the instructor end	ourage fair and open discussion	8	0	0	0	0	0	5	5.00	1/1236	5.00	4.50	4.40	4.41	5.00



Credits E	arned	Cum. GP/	4	Expected	Grades	Reasons		Туре		Majors	
00-27	0	0.00-0.99	0	А	6	Required for Majors	13	Graduate	0	Major	12
28-55	0	1.00-1.99	0	В	6						
56-83	0	2.00-2.99	1	С	0	General	0	Under-grad	13	Non-major	1
84-150	3	3.00-3.49	2	D	0						
Grad.	0	3.50-4.00	2	F	0	Electives	0	**** - Means th	ere are not	enough responses	
				Р	0			to be significan	t		
				I	0	Other	0				
				?	1						

Course-Section: ART 361 1			Term	ı - Fal	l 201:	L						Enro	llment:	12
Title: Digital Darkroom											Q	uestion	naires:	10
Instructor: Thompson,Calla														
				Fre	quen	cies		In	structor	Course	Org	UMBC	Level	Sect
Questions	NR	NA	1	2	3	4	5	Mean	Rank	Mean	Mean	Mean	Mean	Mean
General														
1. Did you gain new insights, skills from this course	0	0	0	0	0	2	8	4.80	230/1520	4.80	4.32	4.31	4.33	4.80
2. Did the instructor make clear the expected goals	0	0	0	0	0	1	9	4.90	115/1520	4.90	4.23	4.27	4.26	4.90
3. Did the exam questions reflect the expected goals	0	9	0	0	0	0	1	5.00	****/1291	****	4.32	4.33	4.32	****
4. Did other evaluations reflect the expected goals	1	0	0	0	0	0	9	5.00	1/1483	5.00	4.21	4.23	4.25	5.00
5. Did assigned readings contribute to what you learned	0	0	1	0	2	2	5	4.00	803/1417	4.00	3.73	4.08	4.07	4.00
6. Did written assignments contribute to what you learned	0	0	1	0	2	2	5	4.00	843/1405	4.00	3.63	4.12	4.13	4.00
7. Was the grading system clearly explained	0	0	0	1	0	3	6	4.40	569/1504	4.40	3.89	4.16	4.15	4.40
8. How many times was class cancelled	0	0	0	0	0	7	3	4.30	1280/1519	4.30	4.57	4.70	4.69	4.30
9. How would you grade the overall teaching effectiveness	3	0	0	0	0	1	6	4.86	110/1495	4.86	4.09	4.11	4.07	4.86
Lecture														
1. Were the instructor's lectures well prepared	2	0	0	0	0	1	7	4.88	251/1459	4.88	4.41	4.47	4.47	4.88
2. Did the instructor seem interested in the subject	2	0	0	0	0	0	8	5.00	1/1460	5.00	4.78	4.74	4.72	5.00
3. Was lecture material presented and explained clearly	2	0	0	0	0	0	8	5.00	1/1455	5.00	4.31	4.32	4.31	5.00
4. Did the lectures contribute to what you learned	2	0	0	0	0	2	6	4.75	384/1456	4.75	4.29	4.34	4.32	4.75
5. Did audiovisual techniques enhance your understanding	3	1	0	0	0	1	5	4.83	103/1316	4.83	4.40	4.03	4.08	4.83
Discussion														
1. Did class discussions contribute to what you learned	4	0	0	0	0	2	4	4.67	298/1243	4.67	4.09	4.17	4.16	4.67
2. Were all students actively encouraged to participate	4	0	0	0	0	0	6	5.00	1/1241	5.00	4.35	4.33	4.34	5.00
3. Did the instructor encourage fair and open discussion	4	0	0	0	0	0	6	5.00	1/1236	5.00	4.50	4.40	4.41	5.00



Credits E	arned	Cum. GP/	4	Expected	Grades	Reasons		Туре		Majors	
00-27	0	0.00-0.99	0	А	5	Required for Majors	4	Graduate	1	Major	9
28-55	0	1.00-1.99	0	В	2						
56-83	1	2.00-2.99	0	С	2	General	0	Under-grad	9	Non-major	1
84-150	2	3.00-3.49	2	D	0						
Grad.	1	3.50-4.00	0	F	0	Electives	5	**** - Means the	ere are not	enough responses	
				Р	0			to be significant			
				Ι	0	Other	0				
				?	1						

Course-Section: ART 362 1			Tern	<mark>ı - Fal</mark>	<mark>l 201</mark> :	L						Enro	llment:	13
Title: Black & White Pl	notogrphy										Q	uestion	naires:	13
Instructor: Silberg,Steven														
				Fre	quen	cies		Ins	structor	Course	Org	UMBC	Level	Sect
Questions	NR	NA	1	2	3	4	5	Mean	Rank	Mean	Mean	Mean	Mean	Mean
General														
1. Did you gain new insights, skills from this co	ourse 0	0	0	0	1	1	11	4.77	276/1520	4.77	4.32	4.31	4.33	4.77
2. Did the instructor make clear the expected	goals 0	0	0	0	1	3	9	4.62	429/1520	4.62	4.23	4.27	4.26	4.62
3. Did the exam questions reflect the expected	d goals 0	2	0	0	2	2	7	4.45	621/1291	4.45	4.32	4.33	4.32	4.45
4. Did other evaluations reflect the expected of	joals 0	0	0	0	1	3	9	4.62	386/1483	4.62	4.21	4.23	4.25	4.62
5. Did assigned readings contribute to what ye	ou learned 0	1	0	2	4	0	6	3.83	986/1417	3.83	3.73	4.08	4.07	3.83
6. Did written assignments contribute to what	you learned 0	2	0	1	5	2	3	3.64	1131/1405	3.64	3.63	4.12	4.13	3.64
7. Was the grading system clearly explained	0	0	0	0	1	5	7	4.46	489/1504	4.46	3.89	4.16	4.15	4.46
8. How many times was class cancelled	0	0	0	0	0	1	12	4.92	473/1519	4.92	4.57	4.70	4.69	4.92
9. How would you grade the overall teaching	effectiveness 1	0	0	0	0	7	5	4.42	470/1495	4.42	4.09	4.11	4.07	4.42
Lecture														
1. Were the instructor's lectures well prepared	i 1	0	0	0	0	1	11	4.92	179/1459	4.92	4.41	4.47	4.47	4.92
2. Did the instructor seem interested in the su	ibject 2	0	0	0	0	0	11	5.00	1/1460	5.00	4.78	4.74	4.72	5.00
3. Was lecture material presented and explain	ed clearly 1	0	0	0	0	4	8	4.67	450/1455	4.67	4.31	4.32	4.31	4.67
4. Did the lectures contribute to what you lear	rned 1	0	0	0	0	3	9	4.75	384/1456	4.75	4.29	4.34	4.32	4.75
5. Did audiovisual techniques enhance your up	nderstanding 1	1	0	0	0	3	8	4.73	163/1316	4.73	4.40	4.03	4.08	4.73
Discussion		1	-	-			-							-
1. Did class discussions contribute to what you	u learned 3	0	0	0	1	4	5	4.40	516/1243	4.40	4.09	4.17	4.16	4.40
2. Were all students actively encouraged to pa	articipate 3	0	0	0	0	1	9	4.90	167/1241	4.90	4.35	4.33	4.34	4.90
3. Did the instructor encourage fair and open	discussion 4	0	0	0	0	2	7	4.78	378/1236	4.78	4.50	4.40	4.41	4.78

Course-Section:	ART 362 1			Term	- Fall	201	L						Enro	llment:	13
Title:	Black & White Photogrphy											Q	uestion	naires:	13
Instructor:	Silberg,Steven														
					Fre	quene	cies		Ins	structor	Course	Org	UMBC	Level	Sect
	Questions	NR	NA	1	2	3	4	5	Mean	Rank	Mean	Mean	Mean	Mean	Mean
	Discussion														
4. Were special technique	es successful	4	4	0	0	1	2	2	4.20	360/889	4.20	3.90	4.02	4.02	4.20

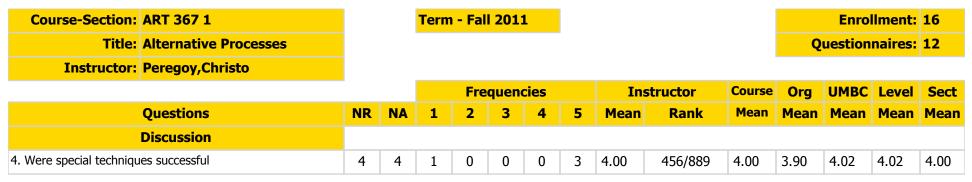
Credits Ea	arned	Cum. GP/	4	Expected	Grades	Reasons		Туре		Majors	
00-27	1	0.00-0.99	0	А	11	Required for Majors	11	Graduate	0	Major	12
28-55	2	1.00-1.99	0	В	1						
56-83	4	2.00-2.99	0	С	0	General	0	Under-grad	13	Non-major	1
84-150	1	3.00-3.49	3	D	0						
Grad.	0	3.50-4.00	5	F	0	Electives	1	**** - Means the	ere are not	enough responses	
				Р	0			to be significan	t		
				I	0	Other	0				
				?	1						

Course-Section: ART 364 1			Term	ı - Fal	<mark>l 201</mark>	1						Enro	llment:	13
Title: Studio Photography											Q	uestion	naires:	10
Instructor: Peregoy,Christo														
				Fre	quen	cies		Ins	structor	Course	Org	UMBC	Level	Sect
Questions	NR	NA	1	2	3	4	5	Mean	Rank	Mean	Mean	Mean	Mean	Mean
General														
1. Did you gain new insights, skills from this course	0	0	0	0	0	4	6	4.60	479/1520	4.60	4.32	4.31	4.33	4.60
2. Did the instructor make clear the expected goals	1	0	0	0	0	5	4	4.44	667/1520	4.44	4.23	4.27	4.26	4.44
3. Did the exam questions reflect the expected goals	0	3	0	1	0	2	4	4.29	795/1291	4.29	4.32	4.33	4.32	4.29
4. Did other evaluations reflect the expected goals	0	0	0	0	0	3	7	4.70	274/1483	4.70	4.21	4.23	4.25	4.70
5. Did assigned readings contribute to what you learned	1	0	1	1	0	2	5	4.00	803/1417	4.00	3.73	4.08	4.07	4.00
6. Did written assignments contribute to what you learned	1	6	0	0	0	0	3	5.00	1/1405	5.00	3.63	4.12	4.13	5.00
7. Was the grading system clearly explained	1	0	0	0	2	3	4	4.22	781/1504	4.22	3.89	4.16	4.15	4.22
8. How many times was class cancelled	1	0	0	0	0	0	9	5.00	1/1519	5.00	4.57	4.70	4.69	5.00
9. How would you grade the overall teaching effectiveness	3	0	0	0	0	3	4	4.57	288/1495	4.57	4.09	4.11	4.07	4.57
Lecture														
1. Were the instructor's lectures well prepared	3	0	0	0	0	2	5	4.71	534/1459	4.71	4.41	4.47	4.47	4.71
2. Did the instructor seem interested in the subject	3	0	0	0	0	1	6	4.86	675/1460	4.86	4.78	4.74	4.72	4.86
3. Was lecture material presented and explained clearly	3	0	0	0	0	2	5	4.71	387/1455	4.71	4.31	4.32	4.31	4.71
4. Did the lectures contribute to what you learned	3	0	0	0	0	2	5	4.71	439/1456	4.71	4.29	4.34	4.32	4.71
5. Did audiovisual techniques enhance your understanding	4	0	0	0	1	1	4	4.50	312/1316	4.50	4.40	4.03	4.08	4.50
Discussion					-									-
1. Did class discussions contribute to what you learned	4	0	0	0	1	4	1	4.00	766/1243	4.00	4.09	4.17	4.16	4.00
2. Were all students actively encouraged to participate	4	0	0	0	0	4	2	4.33	713/1241	4.33	4.35	4.33	4.34	4.33
3. Did the instructor encourage fair and open discussion	4	0	0	0	0	3	3	4.50	649/1236	4.50	4.50	4.40	4.41	4.50

Course-Section:	ART 364 1			<b>Term</b>	- Fal	<mark>l 201</mark> :	L						Enro	llment:	13
Title:	Studio Photography											Q	uestion	naires:	10
Instructor:	Peregoy,Christo														
					Fre	quen	cies		Ins	tructor	Course	Org	UMBC	Level	Sect
	Questions	NR	NA	1	2	3	4	5	Mean	Rank	Mean	Mean	Mean	Mean	Mean
	Discussion														
4. Were special technique	es successful	4	5	0	0	0	1	0	4.00	****/889	****	3.90	4.02	4.02	****

Credits E	arned	Cum. GP/	4	Expected	Grades	Reasons		Туре		Majors	
00-27	1	0.00-0.99	0	А	5	Required for Majors	8	Graduate	0	Major	7
28-55	0	1.00-1.99	0	В	4						
56-83	1	2.00-2.99	1	С	0	General	0	Under-grad	10	Non-major	3
84-150	4	3.00-3.49	2	D	0						
Grad.	0	3.50-4.00	3	F	0	Electives	1	**** - Means the	ere are not	enough responses	
				Р	0			to be significan	t		
				Ι	0	Other	0				
				?	1						

Course-Section:	ART 367 1			Term	ı - Fal	<mark>l 201</mark> :	1						Enro	llment:	16
Title:	Alternative Processes											Q	uestion	naires:	12
Instructor:	Peregoy,Christo														
					Fre	quen	cies		Ins	structor	Course	Org	UMBC	Level	Sect
	Questions	NR	NA	1	2	3	4	5	Mean	Rank	Mean	Mean	Mean	Mean	Mean
	General														
1. Did you gain new insig	ghts,skills from this course	0	0	0	0	0	0	12	5.00	1/1520	5.00	4.32	4.31	4.33	5.00
2. Did the instructor mak	e clear the expected goals	0	0	0	0	0	4	8	4.67	360/1520	4.67	4.23	4.27	4.26	4.67
3. Did the exam question	ns reflect the expected goals	0	8	0	0	1	1	2	4.25	816/1291	4.25	4.32	4.33	4.32	4.25
4. Did other evaluations	reflect the expected goals	0	1	0	0	1	2	8	4.64	361/1483	4.64	4.21	4.23	4.25	4.64
5. Did assigned readings	contribute to what you learned	0	1	0	0	1	2	8	4.64	255/1417	4.64	3.73	4.08	4.07	4.64
6. Did written assignmen	ts contribute to what you learned	0	1	0	1	1	4	5	4.18	725/1405	4.18	3.63	4.12	4.13	4.18
7. Was the grading syste	m clearly explained	0	0	0	1	0	5	6	4.33	656/1504	4.33	3.89	4.16	4.15	4.33
8. How many times was	class cancelled	1	0	0	0	0	1	10	4.91	592/1519	4.91	4.57	4.70	4.69	4.91
9. How would you grade	the overall teaching effectiveness	2	0	0	1	0	2	7	4.50	351/1495	4.50	4.09	4.11	4.07	4.50
	Lecture														
1. Were the instructor's l	ectures well prepared	2	0	0	1	0	1	8	4.60	712/1459	4.60	4.41	4.47	4.47	4.60
2. Did the instructor seer	n interested in the subject	2	0	0	0	0	0	10	5.00	1/1460	5.00	4.78	4.74	4.72	5.00
3. Was lecture material p	presented and explained clearly	2	0	0	0	0	3	7	4.70	401/1455	4.70	4.31	4.32	4.31	4.70
4. Did the lectures contri	bute to what you learned	2	0	0	0	0	0	10	5.00	1/1456	5.00	4.29	4.34	4.32	5.00
5. Did audiovisual technic	ques enhance your understanding	2	0	1	0	0	3	6	4.30	489/1316	4.30	4.40	4.03	4.08	4.30
	Discussion						-	-							-
1. Did class discussions c	contribute to what you learned	4	0	1	0	0	1	6	4.38	537/1243	4.38	4.09	4.17	4.16	4.38
2. Were all students activ	vely encouraged to participate	4	0	0	1	0	2	5	4.38	686/1241	4.38	4.35	4.33	4.34	4.38
3. Did the instructor enco	ourage fair and open discussion	4	0	0	0	0	4	4	4.50	649/1236	4.50	4.50	4.40	4.41	4.50



Credits E	arned	Cum. GP/	4	Expected	Grades	Reasons		Туре		Majors	
00-27	0	0.00-0.99	0	А	8	Required for Majors	9	Graduate	0	Major	11
28-55	0	1.00-1.99	0	В	2						
56-83	0	2.00-2.99	1	С	1	General	1	Under-grad	12	Non-major	1
84-150	3	3.00-3.49	0	D	0						
Grad.	0	3.50-4.00	3	F	0	Electives	0	**** - Means the	ere are not	enough responses	
				Р	0			to be significan	t		
				I	0	Other	0				
				?	1						

Course-Section: ART 369 1			Term	<mark>- Fal</mark>	<mark>  201</mark> :	1						Enro	lment:	11
Title: Topics In Phot	ography										Q	uestion	naires:	10
Instructor: Cazabon,Lynn														
				Fre	quen	cies		In	structor	Course	Org	UMBC	Level	Sect
Questions	NR	R NA	1	2	3	4	5	Mean	Rank	Mean	Mean	Mean	Mean	Mean
General														
1. Did you gain new insights, skills from this	s course 0	0	1	0	0	3	6	4.30	874/1520	4.30	4.32	4.31	4.33	4.30
2. Did the instructor make clear the expect	ed goals 0	0	0	1	1	3	5	4.20	940/1520	4.20	4.23	4.27	4.26	4.20
4. Did other evaluations reflect the expected	ed goals 0	1	0	0	1	2	6	4.56	446/1483	4.56	4.21	4.23	4.25	4.56
5. Did assigned readings contribute to what	t you learned 0	0	1	0	2	3	4	3.90	932/1417	3.90	3.73	4.08	4.07	3.90
6. Did written assignments contribute to w	hat you learned 0	2	1	1	2	2	2	3.38	1252/1405	3.38	3.63	4.12	4.13	3.38
7. Was the grading system clearly explaine	d 0	0	0	1	0	2	7	4.50	437/1504	4.50	3.89	4.16	4.15	4.50
8. How many times was class cancelled	0	0	0	0	0	1	9	4.90	592/1519	4.90	4.57	4.70	4.69	4.90
9. How would you grade the overall teaching	ng effectiveness 2	0	1	0	1	5	1	3.63	1232/1495	3.63	4.09	4.11	4.07	3.63
Lecture														
1. Were the instructor's lectures well prepa	red 0	0	0	0	1	2	7	4.60	712/1459	4.60	4.41	4.47	4.47	4.60
2. Did the instructor seem interested in the	e subject 0	0	0	0	1	1	8	4.70	1001/1460	4.70	4.78	4.74	4.72	4.70
3. Was lecture material presented and expl	ained clearly 0	0	1	0	0	2	7	4.40	761/1455	4.40	4.31	4.32	4.31	4.40
4. Did the lectures contribute to what you l	earned 0	0	1	0	0	3	6	4.30	900/1456	4.30	4.29	4.34	4.32	4.30
5. Did audiovisual techniques enhance you	r understanding 0	0	1	0	0	2	7	4.40	401/1316	4.40	4.40	4.03	4.08	4.40
Discussion														
1. Did class discussions contribute to what	you learned 3	0	0	0	0	2	5	4.71	263/1243	4.71	4.09	4.17	4.16	4.71
2. Were all students actively encouraged to	participate 3	0	0	0	0	3	4	4.57	502/1241	4.57	4.35	4.33	4.34	4.57
3. Did the instructor encourage fair and op	en discussion 3	0	0	0	0	0	7	5.00	1/1236	5.00	4.50	4.40	4.41	5.00

Course-Section:	ART 369 1			<b>Term</b>	- Fall	2 <b>01</b> 1	L						Enro	llment:	11
Title:	Topics In Photography							2				Q	uestion	naires:	10
Instructor:	Cazabon,Lynn														
					Fre	quenc	cies		Ins	tructor	Course	Org	UMBC	Level	Sect
	Questions	NR	NA	1	2	3	4	5	Mean	Rank	Mean	Mean	Mean	Mean	Mean
	Discussion														
4. Were special techniqu	es successful	3	3	0	0	0	0	4	5.00	1/889	5.00	3.90	4.02	4.02	5.00

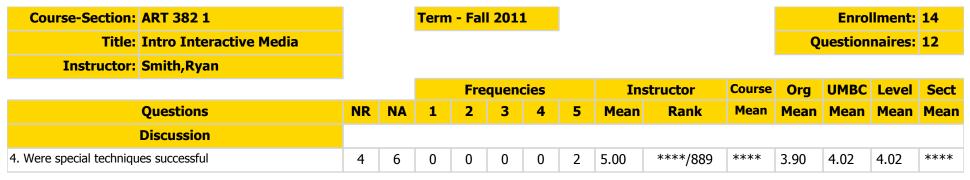
Credits E	arned	Cum. GP/	4	Expected	Grades	Reasons		Туре		Majors	
00-27	0	0.00-0.99	0	А	4	Required for Majors	7	Graduate	0	Major	9
28-55	0	1.00-1.99	0	В	4						
56-83	1	2.00-2.99	1	С	0	General	0	Under-grad	10	Non-major	1
84-150	2	3.00-3.49	2	D	0						
Grad.	0	3.50-4.00	2	F	0	Electives	1	**** - Means the	ere are not	enough responses	
				Р	0			to be significan	t		
				I	0	Other	1				
				?	1						

Course-Section: ART 380 1			Term	ı - Fal	<mark>l 201</mark> :	1						Enro	llment:	<mark>58</mark>
Title: Hist & Theory Of Games											Q	uestion	naires:	38
Instructor: McDonald,David														
				Fre	quen	cies		In	structor	Course	Org	UMBC	Level	Sect
Questions	NR	NA	1	2	3	4	5	Mean	Rank	Mean	Mean	Mean	Mean	Mean
General														
1. Did you gain new insights, skills from this course	0	0	6	2	4	9	17	3.76	1297/1520	3.76	4.32	4.31	4.33	3.76
2. Did the instructor make clear the expected goals	1	0	4	2	7	13	11	3.68	1315/1520	3.68	4.23	4.27	4.26	3.68
3. Did the exam questions reflect the expected goals	1	0	0	4	11	9	13	3.84	1064/1291	3.84	4.32	4.33	4.32	3.84
4. Did other evaluations reflect the expected goals	0	4	2	1	12	9	10	3.71	1236/1483	3.71	4.21	4.23	4.25	3.71
5. Did assigned readings contribute to what you learned	0	0	2	7	7	6	16	3.71	1064/1417	3.71	3.73	4.08	4.07	3.71
6. Did written assignments contribute to what you learned	1	0	6	5	9	8	9	3.24	1294/1405	3.24	3.63	4.12	4.13	3.24
7. Was the grading system clearly explained	2	0	3	7	9	5	12	3.44	1340/1504	3.44	3.89	4.16	4.15	3.44
8. How many times was class cancelled	0	1	0	0	0	7	30	4.81	773/1519	4.81	4.57	4.70	4.69	4.81
9. How would you grade the overall teaching effectiveness	7	1	1	2	8	11	8	3.77	1129/1495	3.77	4.09	4.11	4.07	3.77
Lecture														
1. Were the instructor's lectures well prepared	1	0	0	1	6	13	17	4.24	1101/1459	4.24	4.41	4.47	4.47	4.24
2. Did the instructor seem interested in the subject	1	0	0	2	2	8	25	4.51	1187/1460	4.51	4.78	4.74	4.72	4.51
3. Was lecture material presented and explained clearly	1	0	1	2	11	7	16	3.95	1127/1455	3.95	4.31	4.32	4.31	3.95
4. Did the lectures contribute to what you learned	1	0	4	2	6	5	20	3.95	1140/1456	3.95	4.29	4.34	4.32	3.95
5. Did audiovisual techniques enhance your understanding	1	1	2	3	3	9	19	4.11	659/1316	4.11	4.40	4.03	4.08	4.11
Discussion					-		-							
1. Did class discussions contribute to what you learned	24	0	3	1	0	7	3	3.43	1085/1243	3.43	4.09	4.17	4.16	3.43
2. Were all students actively encouraged to participate	24	0	0	2	2	0	10	4.29	748/1241	4.29	4.35	4.33	4.34	4.29
3. Did the instructor encourage fair and open discussion	24	0	0	1	0	1	12	4.71	454/1236	4.71	4.50	4.40	4.41	4.71

Course-Section:	ART 380 1			<b>Term</b>	- Fall	201	L						Enro	llment:	<mark>58</mark>
Title:	Hist & Theory Of Games											Q	uestion	naires:	38
Instructor:	McDonald,David														
					Free	quene	cies		Ins	structor	Course	Org	UMBC	Level	Sect
	Questions	NR	NA	1	2	3	4	5	Mean	Rank	Mean	Mean	Mean	Mean	Mean
	Discussion														
4. Were special techniqu	es successful	24	6	1	0	2	3	2	3.63	****/889	****	3.90	4.02	4.02	****

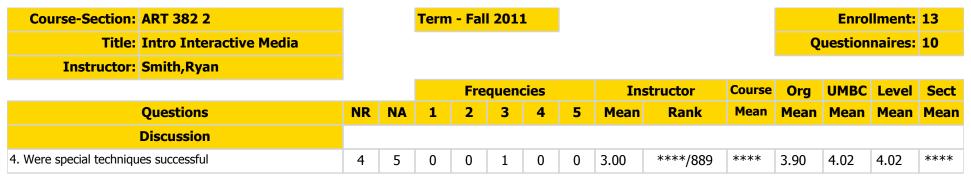
Credits Ea	arned	Cum. GP/	4	Expected	Grades	Reasons		Туре		Majors	
00-27	0	0.00-0.99	0	А	20	Required for Majors	24	Graduate	0	Major	16
28-55	2	1.00-1.99	0	В	12						
56-83	4	2.00-2.99	1	С	0	General	2	Under-grad	38	Non-major	22
84-150	4	3.00-3.49	5	D	0						
Grad.	0	3.50-4.00	8	F	0	Electives	7	**** - Means th	ere are not	enough responses	
				Р	0			to be significan	t		
				I	0	Other	1				
				?	4						

Course-Section: ART	382 1			Term	ı - Fal	<mark>l 201</mark>	1						Enro	llment:	14
Title: Intro	o Interactive Media											Q	uestion	naires:	12
Instructor: Smit	th,Ryan														
					Fre	quen	cies		Ins	structor	Course	Org	UMBC	Level	Sect
Que	stions	NR	NA	1	2	3	4	5	Mean	Rank	Mean	Mean	Mean	Mean	Mean
Ger	neral														
1. Did you gain new insights,sl	kills from this course	0	0	0	0	0	2	10	4.83	203/1520	4.62	4.32	4.31	4.33	4.83
2. Did the instructor make clea	ar the expected goals	0	0	0	1	1	0	10	4.58	471/1520	4.34	4.23	4.27	4.26	4.58
3. Did the exam questions refle	ect the expected goals	0	3	0	1	0	2	6	4.44	636/1291	4.35	4.32	4.33	4.32	4.44
4. Did other evaluations reflect	t the expected goals	0	0	0	0	2	0	10	4.67	324/1483	4.38	4.21	4.23	4.25	4.67
5. Did assigned readings contr	Did assigned readings contribute to what you learned						2	5	3.83	986/1417	3.52	3.73	4.08	4.07	3.83
6. Did written assignments cor	ntribute to what you learned	0	1	1	0	4	2	4	3.73	1087/1405	3.36	3.63	4.12	4.13	3.73
7. Was the grading system clea	arly explained	0	1	0	1	2	0	8	4.36	619/1504	3.85	3.89	4.16	4.15	4.36
8. How many times was class of	cancelled	0	0	0	0	0	10	2	4.17	1371/1519	4.14	4.57	4.70	4.69	4.17
9. How would you grade the o	verall teaching effectiveness	1	0	0	0	1	7	3	4.18	738/1495	3.98	4.09	4.11	4.07	4.18
Lec	ture														
1. Were the instructor's lecture	es well prepared	0	0	0	0	1	1	10	4.75	463/1459	4.68	4.41	4.47	4.47	4.75
2. Did the instructor seem inte	rested in the subject	0	0	0	0	1	1	10	4.75	903/1460	4.43	4.78	4.74	4.72	4.75
3. Was lecture material presen	ted and explained clearly	0	0	0	1	1	0	10	4.58	547/1455	4.49	4.31	4.32	4.31	4.58
4. Did the lectures contribute t	to what you learned	0	0	0	0	1	2	9	4.67	503/1456	4.43	4.29	4.34	4.32	4.67
5. Did audiovisual techniques e	enhance your understanding	1	0	0	0	1	2	8	4.64	215/1316	4.52	4.40	4.03	4.08	4.64
Discu	ussion				-		-								
1. Did class discussions contrib	oute to what you learned	4	0	1	0	2	0	5	4.00	766/1243	3.58	4.09	4.17	4.16	4.00
2. Were all students actively en	ncouraged to participate	4	0	0	0	1	1	6	4.63	455/1241	4.06	4.35	4.33	4.34	4.63
3. Did the instructor encourage	e fair and open discussion	4	0	0	0	0	0	8	5.00	1/1236	4.60	4.50	4.40	4.41	5.00



Credits Ea	arned	Cum. GP/	4	Expected	Grades	Reasons		Туре		Majors	
00-27	0	0.00-0.99	0	А	7	Required for Majors	8	Graduate	0	Major	11
28-55	2	1.00-1.99	0	В	1						
56-83	2	2.00-2.99	0	С	2	General	1	Under-grad	12	Non-major	1
84-150	1	3.00-3.49	2	D	0						
Grad.	0	3.50-4.00	3	F	0	Electives	1	**** - Means the	ere are not	enough responses	
				Р	0			to be significan	t		
				I	0	Other	1				
				?	2						

Course-Section: AR	RT 382 2			Term	- Fal	<b>201</b>	1						Enro	llment:	13
Title: Int	tro Interactive Media							9				Q	uestion	naires:	10
Instructor: Sn	nith,Ryan														
					Fre	quen	cies		Ins	structor	Course	Org	UMBC	Level	Sect
Qu	iestions	NR	NA	1	2	3	4	5	Mean	Rank	Mean	Mean	Mean	Mean	Mean
G	eneral														
1. Did you gain new insights	s,skills from this course	0	0	0	0	1	4	5	4.40	755/1520	4.62	4.32	4.31	4.33	4.40
2. Did the instructor make c	lear the expected goals	0	0	0	0	3	3	4	4.10	1022/1520	4.34	4.23	4.27	4.26	4.10
3. Did the exam questions re	eflect the expected goals	1	1	0	1	1	1	5	4.25	816/1291	4.35	4.32	4.33	4.32	4.25
4. Did other evaluations refle	ect the expected goals	0	0	0	1	2	2	5	4.10	960/1483	4.38	4.21	4.23	4.25	4.10
5. Did assigned readings cor	ntribute to what you learned	1	4	1	0	2	1	1	3.20	1304/1417	3.52	3.73	4.08	4.07	3.20
6. Did written assignments o	contribute to what you learned	1	3	0	1	4	1	0	3.00	1331/1405	3.36	3.63	4.12	4.13	3.00
7. Was the grading system of	clearly explained	1	0	1	1	3	2	2	3.33	1379/1504	3.85	3.89	4.16	4.15	3.33
8. How many times was clas	ss cancelled	1	0	0	0	0	8	1	4.11	1399/1519	4.14	4.57	4.70	4.69	4.11
9. How would you grade the	e overall teaching effectiveness	1	0	0	0	3	5	1	3.78	1121/1495	3.98	4.09	4.11	4.07	3.78
L	ecture														
1. Were the instructor's lected	ures well prepared	0	0	0	0	1	2	7	4.60	712/1459	4.68	4.41	4.47	4.47	4.60
2. Did the instructor seem in	nterested in the subject	0	0	0	1	1	4	4	4.10	1376/1460	4.43	4.78	4.74	4.72	4.10
3. Was lecture material pres	ented and explained clearly	0	0	0	0	3	0	7	4.40	761/1455	4.49	4.31	4.32	4.31	4.40
4. Did the lectures contribut	e to what you learned	0	0	0	0	2	4	4	4.20	991/1456	4.43	4.29	4.34	4.32	4.20
5. Did audiovisual technique	es enhance your understanding	0	0	0	1	0	3	6	4.40	401/1316	4.52	4.40	4.03	4.08	4.40
Dis	scussion								-						
1. Did class discussions cont	id class discussions contribute to what you learned			1	1	1	2	1	3.17	1166/1243	3.58	4.09	4.17	4.16	3.17
2. Were all students actively	ere all students actively encouraged to participate			0	2	1	1	2	3.50	1135/1241	4.06	4.35	4.33	4.34	3.50
3. Did the instructor encoura	age fair and open discussion	5	0	0	0	2	0	3	4.20	852/1236	4.60	4.50	4.40	4.41	4.20



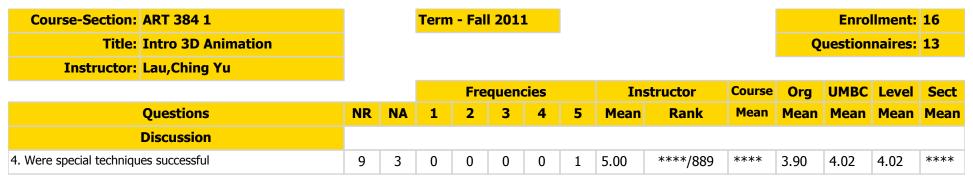
Credits Ea	arned	Cum. GP/	4	Expected	Grades	Reasons		Туре		Majors	
00-27	0	0.00-0.99	0	А	7	Required for Majors	9	Graduate	0	Major	10
28-55	0	1.00-1.99	0	В	3						
56-83	0	2.00-2.99	0	С	0	General	0	Under-grad	10	Non-major	0
84-150	2	3.00-3.49	1	D	0						
Grad.	0	3.50-4.00	3	F	0	Electives	1	**** - Means the	ere are not	enough responses	
				Р	0			to be significan	t		
				I	0	Other	0				
				?	0						

Course-Section: ART 383 1			Term	ı - Fal	<mark>l 201</mark> :	L						Enro	llment:	17
Title: Sound Design											Q	uestion	naires:	13
Instructor: Hayleck,Andrew														
				Fre	quen	cies		In	structor	Course	Org	UMBC	Level	Sect
Questions	NR	NA	1	2	3	4	5	Mean	Rank	Mean	Mean	Mean	Mean	Mean
General														
1. Did you gain new insights, skills from this course	0	0	0	1	1	5	6	4.23	944/1520	4.23	4.32	4.31	4.33	4.23
2. Did the instructor make clear the expected goals	0	0	0	0	0	4	9	4.69	319/1520	4.69	4.23	4.27	4.26	4.69
3. Did the exam questions reflect the expected goals	0	12	0	0	0	0	1	5.00	****/1291	****	4.32	4.33	4.32	****
4. Did other evaluations reflect the expected goals	0	1	0	0	1	2	9	4.67	324/1483	4.67	4.21	4.23	4.25	4.67
5. Did assigned readings contribute to what you learned	0	12	0	0	0	0	1	5.00	****/1417	****	3.73	4.08	4.07	****
6. Did written assignments contribute to what you learne	d 1	11	0	0	0	0	1	5.00	****/1405	****	3.63	4.12	4.13	****
7. Was the grading system clearly explained	0	3	0	0	4	2	4	4.00	999/1504	4.00	3.89	4.16	4.15	4.00
8. How many times was class cancelled	0	0	0	0	1	4	8	4.54	1097/1519	4.54	4.57	4.70	4.69	4.54
9. How would you grade the overall teaching effectivenes	s 2	0	0	0	2	7	2	4.00	891/1495	4.00	4.09	4.11	4.07	4.00
Lecture														
1. Were the instructor's lectures well prepared	4	0	0	0	1	3	5	4.44	913/1459	4.44	4.41	4.47	4.47	4.44
2. Did the instructor seem interested in the subject	3	0	0	0	0	1	9	4.90	544/1460	4.90	4.78	4.74	4.72	4.90
3. Was lecture material presented and explained clearly	3	0	0	0	1	6	3	4.20	964/1455	4.20	4.31	4.32	4.31	4.20
4. Did the lectures contribute to what you learned	4	0	0	0	0	5	4	4.44	746/1456	4.44	4.29	4.34	4.32	4.44
5. Did audiovisual techniques enhance your understandin	g 3	0	0	0	1	2	7	4.60	233/1316	4.60	4.40	4.03	4.08	4.60
Discussion														
1. Did class discussions contribute to what you learned	7	0	0	0	2	1	3	4.17	692/1243	4.17	4.09	4.17	4.16	4.17
2. Were all students actively encouraged to participate	7	0	0	1	1	0	4	4.17	837/1241	4.17	4.35	4.33	4.34	4.17
3. Did the instructor encourage fair and open discussion	7	0	0	0	0	1	5	4.83	302/1236	4.83	4.50	4.40	4.41	4.83

Course-Section:	ART 383 1			<b>Term</b>	- Fal	<mark>l 201</mark> :	L						Enro	liment:	17
Title:	Sound Design											Q	uestion	naires:	13
Instructor:	Hayleck,Andrew														
					Fre	quen	cies		Ins	tructor	Course	Org	UMBC	Level	Sect
	Questions	NR	NA	1	2	3	4	5	Mean	Rank	Mean	Mean	Mean	Mean	Mean
	Discussion														
4. Were special technique	es successful	7	4	0	0	0	1	1	4.50	****/889	****	3.90	4.02	4.02	****

Credits Ea	arned	Cum. GP/	4	Expected	Grades	Reasons		Туре		Majors	
00-27	1	0.00-0.99	1	А	9	Required for Majors	12	Graduate	0	Major	8
28-55	0	1.00-1.99	0	В	3						
56-83	1	2.00-2.99	0	С	0	General	0	Under-grad	13	Non-major	5
84-150	3	3.00-3.49	1	D	0						
Grad.	0	3.50-4.00	3	F	0	Electives	0	**** - Means the	ere are not	enough responses	
				Р	0			to be significan	t		
				I	0	Other	0				
				?	1						

Course-Section: ART 38	34 1			Term	- Fal	<mark>l 201</mark> :	1						Enro	llment:	16
Title: Intro 3	BD Animation											Q	uestion	naires:	13
Instructor: Lau,Ch	ing Yu														
					Fre	quen	cies		Ins	structor	Course	Org	UMBC	Level	Sect
Questi	ons	NR	NA	1	2	3	4	5	Mean	Rank	Mean	Mean	Mean	Mean	Mean
Gene	ral														
1. Did you gain new insights, skills	s from this course	0	0	0	0	1	0	12	4.85	194/1520	4.85	4.32	4.31	4.33	4.85
2. Did the instructor make clear t	he expected goals	0	0	0	0	1	2	10	4.69	319/1520	4.69	4.23	4.27	4.26	4.69
3. Did the exam questions reflect	the expected goals	0	8	0	0	0	0	5	5.00	1/1291	5.00	4.32	4.33	4.32	5.00
4. Did other evaluations reflect the	ne expected goals	0	0	0	0	0	4	9	4.69	286/1483	4.69	4.21	4.23	4.25	4.69
5. Did assigned readings contribu	te to what you learned	0	11	0	0	0	0	2	5.00	****/1417	****	3.73	4.08	4.07	****
6. Did written assignments contri	bute to what you learned	0	11	0	0	0	0	2	5.00	****/1405	****	3.63	4.12	4.13	****
7. Was the grading system clearly	y explained	0	0	0	0	1	4	8	4.54	405/1504	4.54	3.89	4.16	4.15	4.54
8. How many times was class car	ncelled	0	0	0	0	0	0	13	5.00	1/1519	5.00	4.57	4.70	4.69	5.00
9. How would you grade the over	all teaching effectiveness	2	0	0	0	0	7	4	4.36	532/1495	4.36	4.09	4.11	4.07	4.36
Lectu	re														
1. Were the instructor's lectures	well prepared	0	0	0	0	2	6	5	4.23	1108/1459	4.23	4.41	4.47	4.47	4.23
2. Did the instructor seem interes	sted in the subject	0	0	0	0	0	1	12	4.92	435/1460	4.92	4.78	4.74	4.72	4.92
3. Was lecture material presented	d and explained clearly	0	0	0	0	3	5	5	4.15	996/1455	4.15	4.31	4.32	4.31	4.15
4. Did the lectures contribute to v	what you learned	0	0	0	0	0	1	12	4.92	160/1456	4.92	4.29	4.34	4.32	4.92
5. Did audiovisual techniques enh	nance your understanding	1	1	0	0	0	1	10	4.91	80/1316	4.91	4.40	4.03	4.08	4.91
Discus	sion														
1. Did class discussions contribute	e to what you learned	9	0	0	0	0	0	4	5.00	1/1243	5.00	4.09	4.17	4.16	5.00
2. Were all students actively enco	ouraged to participate	9	0	0	0	0	0	4	5.00	1/1241	5.00	4.35	4.33	4.34	5.00
3. Did the instructor encourage fa	air and open discussion	9	0	0	0	0	0	4	5.00	1/1236	5.00	4.50	4.40	4.41	5.00



Credits E	arned	Cum. GP/	4	Expected	Grades	Reasons		Туре		Majors	
00-27	1	0.00-0.99	1	А	5	Required for Majors	9	Graduate	0	Major	10
28-55	0	1.00-1.99	0	В	4						
56-83	0	2.00-2.99	0	С	2	General	0	Under-grad	13	Non-major	3
84-150	1	3.00-3.49	2	D	0						
Grad.	0	3.50-4.00	2	F	0	Electives	1	**** - Means the	ere are not	enough responses	
				Р	0			to be significan	t		
				Ι	0	Other	0				
				?	1						

Course-Section:	ART 387 1			Term	ı - Fal	<mark>l 201</mark> :	1						Enro	llment:	9
Title:	Expression Time & Motion											Q	uestion	naires:	8
Instructor:	Smallwood,Eric														
					Fre	quen	cies		In	structor	Course	Org	UMBC	Level	Sect
	Questions	NR	NA	1	2	3	4	5	Mean	Rank	Mean	Mean	Mean	Mean	Mean
	General														
1. Did you gain new insig	ghts,skills from this course	0	0	0	0	1	5	2	4.13	1041/1520	4.13	4.32	4.31	4.33	4.13
2. Did the instructor mak	ke clear the expected goals	0	0	0	0	0	3	5	4.63	415/1520	4.63	4.23	4.27	4.26	4.63
4. Did other evaluations	reflect the expected goals	0	0	0	0	1	5	2	4.13	938/1483	4.13	4.21	4.23	4.25	4.13
5. Did assigned readings	d assigned readings contribute to what you learned			1	1	2	2	1	3.14	1319/1417	3.14	3.73	4.08	4.07	3.14
7. Was the grading syste	as the grading system clearly explained			0	1	2	2	2	3.71	1238/1504	3.71	3.89	4.16	4.15	3.71
8. How many times was	ow many times was class cancelled			0	0	0	7	1	4.13	1393/1519	4.13	4.57	4.70	4.69	4.13
9. How would you grade	the overall teaching effectiveness	0	0	0	0	0	6	2	4.25	661/1495	4.25	4.09	4.11	4.07	4.25
	Lecture														
1. Were the instructor's I	ectures well prepared	0	0	0	0	3	2	3	4.00	1230/1459	4.00	4.41	4.47	4.47	4.00
2. Did the instructor seer	m interested in the subject	0	0	0	0	0	3	5	4.63	1096/1460	4.63	4.78	4.74	4.72	4.63
3. Was lecture material p	presented and explained clearly	0	0	0	0	2	2	4	4.25	920/1455	4.25	4.31	4.32	4.31	4.25
4. Did the lectures contri	bute to what you learned	0	0	0	0	3	2	3	4.00	1094/1456	4.00	4.29	4.34	4.32	4.00
5. Did audiovisual techni	ques enhance your understanding	0	0	0	0	3	3	2	3.88	847/1316	3.88	4.40	4.03	4.08	3.88
	Discussion														
1. Did class discussions of	id class discussions contribute to what you learned			0	0	3	2	1	3.67	987/1243	3.67	4.09	4.17	4.16	3.67
2. Were all students activ	Were all students actively encouraged to participate				0	1	1	4	4.50	564/1241	4.50	4.35	4.33	4.34	4.50
3. Did the instructor enco	ourage fair and open discussion	2	0	0	0	0	2	4	4.67	505/1236	4.67	4.50	4.40	4.41	4.67

Course-Section:	ART 387 1			<b>Term</b>	- Fall	201	L						Enro	llment:	9
Title:	Expression Time & Motion											Q	uestion	naires:	8
Instructor:	Smallwood,Eric														
					Free	quene	cies		Ins	structor	Course	Org	UMBC	Level	Sect
	Questions	NR	NA	1	2	3	4	5	Mean	Rank	Mean	Mean	Mean	Mean	Mean
	Discussion														
4. Were special techniqu	es successful	2	5	0	0	0	0	1	5.00	****/889	****	3.90	4.02	4.02	****

Credits E	arned	Cum. GP/	4	Expected	Grades	Reasons		Туре		Majors	
00-27	0	0.00-0.99	0	А	4	Required for Majors	7	Graduate	0	Major	6
28-55	0	1.00-1.99	0	В	4						
56-83	2	2.00-2.99	0	С	0	General	0	Under-grad	8	Non-major	2
84-150	2	3.00-3.49	1	D	0						
Grad.	0	3.50-4.00	3	F	0	Electives	1	**** - Means the	ere are not	enough responses	
				Р	0			to be significant			
				I	0	Other	0				
				?	0						

Course-Section: ART 390 1			Term	ı - Fal	<mark>l 201</mark> :	1						Enro	llment:	10
Title: IRC Fellows Topics											Q	uestion	naires:	10
Instructor: McDonald,David														
				Fre	quen	cies		In	structor	Course	Org	UMBC	Level	Sect
Questions	NR	NA	1	2	3	4	5	Mean	Rank	Mean	Mean	Mean	Mean	Mean
General														
1. Did you gain new insights, skills from this course	0	0	0	0	3	3	4	4.10	1058/1520	4.10	4.32	4.31	4.33	4.10
2. Did the instructor make clear the expected goals	0	0	0	1	7	2	0	3.10	1456/1520	3.10	4.23	4.27	4.26	3.10
3. Did the exam questions reflect the expected goals	0	9	0	0	1	0	0	3.00	****/1291	****	4.32	4.33	4.32	****
4. Did other evaluations reflect the expected goals	0	2	0	1	6	1	0	3.00	1447/1483	3.00	4.21	4.23	4.25	3.00
5. Did assigned readings contribute to what you learned	0	8	0	0	2	0	0	3.00	****/1417	****	3.73	4.08	4.07	****
6. Did written assignments contribute to what you learned	0	5	0	0	5	0	0	3.00	1331/1405	3.00	3.63	4.12	4.13	3.00
7. Was the grading system clearly explained	0	4	0	2	4	0	0	2.67	1468/1504	2.67	3.89	4.16	4.15	2.67
8. How many times was class cancelled	0	0	0	0	0	2	8	4.80	794/1519	4.80	4.57	4.70	4.69	4.80
9. How would you grade the overall teaching effectiveness	2	0	0	0	3	5	0	3.63	1232/1495	3.63	4.09	4.11	4.07	3.63
Lecture														
1. Were the instructor's lectures well prepared	7	0	0	1	2	0	0	2.67	1452/1459	2.67	4.41	4.47	4.47	2.67
2. Did the instructor seem interested in the subject	7	0	0	0	0	0	3	5.00	1/1460	5.00	4.78	4.74	4.72	5.00
3. Was lecture material presented and explained clearly	7	0	0	1	2	0	0	2.67	1439/1455	2.67	4.31	4.32	4.31	2.67
4. Did the lectures contribute to what you learned	7	0	0	1	1	1	0	3.00	1402/1456	3.00	4.29	4.34	4.32	3.00
5. Did audiovisual techniques enhance your understanding	6	1	0	0	1	1	1	4.00	729/1316	4.00	4.40	4.03	4.08	4.00
Discussion			-	-	-		-				_			
1. Did class discussions contribute to what you learned	7	0	0	0	1	0	2	4.33	567/1243	4.33	4.09	4.17	4.16	4.33
2. Were all students actively encouraged to participate	7	0	0	0	0	1	2	4.67	415/1241	4.67	4.35	4.33	4.34	4.67
3. Did the instructor encourage fair and open discussion	7	0	0	0	0	1	2	4.67	505/1236	4.67	4.50	4.40	4.41	4.67
4. Were special techniques successful	7	1	0	0	0	0	2	5.00	****/889	****	3.90	4.02	4.02	****

Course-Section:	ART 390 1			Term	- Fal	<mark>l 201</mark> :	1						Enro	llment:	10
Title:	IRC Fellows Topics											Q	uestion	naires:	10
Instructor:	McDonald,David														
					Fre	quen	cies		In	structor	Course	Org	UMBC	Level	Sect
	Questions	NR	NA	1	2	3	4	5	Mean	Rank	Mean	Mean	Mean	Mean	Mean
	Seminar														
1. Were assigned topics	relevant to the announced theme	9	0	0	0	0	1	0	4.00	****/67	****	5.00	4.60	4.75	****
2. Was the instructor ava	ailable for individual attention	9	0	0	0	0	1	0	4.00	****/66	****	4.85	4.55	4.35	****
	Self Paced														
1. Did self-paced system	contribute to what you learned	6	0	0	0	0	3	1	4.25	11/24	4.25	4.25	4.17	3.90	4.25
2. Did study questions m	ake clear the expected goal	6	3	0	0	1	0	0	3.00	****/15	****	****	4.17	4.60	****
3. Were your contacts wi	ith the instructor helpful	6	0	0	1	1	0	2	3.75	15/22	3.75	3.75	4.07	3.91	3.75
4. Was the feedback/tuto	oring by proctors helpful	6	3	0	0	1	0	0	3.00	****/15	****	****	4.06	4.40	****
5. Were there enough pr	octors for all the students	6	3	0	0	1	0	0	3.00	****/12	****	****	4.16	4.70	****

Credits E	arned	Cum. GP/	4	Expected	Grades	Reasons		Туре		Majors	
00-27	0	0.00-0.99	0	А	5	Required for Majors	4	Graduate	0	Major	8
28-55	0	1.00-1.99	0	В	3						
56-83	0	2.00-2.99	0	С	0	General	2	Under-grad	10	Non-major	2
84-150	1	3.00-3.49	0	D	0						
Grad.	0	3.50-4.00	4	F	0	Electives	4	**** - Means th	ere are not	enough responses	
				Р	0			to be significan	t		
				I	0	Other	0				
				?	0						

Course-Section:	ART 395 1			Term	ı - Fal	<mark>l 201</mark>	1						Enro	llment:	15
Title:	Television Production I											Q	uestion	naires:	12
Instructor:	Shewbridge,Will														
					Fre	quen	cies		Ins	structor	Course	Org	UMBC	Level	Sect
	Questions	NR	NA	1	2	3	4	5	Mean	Rank	Mean	Mean	Mean	Mean	Mean
	General														
1. Did you gain new insi	ghts,skills from this course	1	0	0	1	1	5	4	4.09	1064/1520	4.09	4.32	4.31	4.33	4.09
2. Did the instructor mal	ke clear the expected goals	1	0	0	0	5	4	2	3.73	1291/1520	3.73	4.23	4.27	4.26	3.73
3. Did the exam question	ns reflect the expected goals	1	3	0	0	4	1	3	3.88	1046/1291	3.88	4.32	4.33	4.32	3.88
4. Did other evaluations	reflect the expected goals	1	4	0	0	2	3	2	4.00	1010/1483	4.00	4.21	4.23	4.25	4.00
5. Did assigned readings	contribute to what you learned	1	0	1	0	3	3	4	3.82	1002/1417	3.82	3.73	4.08	4.07	3.82
6. Did written assignmer	nts contribute to what you learned	1	5	0	0	1	2	3	4.33	575/1405	4.33	3.63	4.12	4.13	4.33
7. Was the grading syste	em clearly explained	1	0	1	1	2	4	3	3.64	1277/1504	3.64	3.89	4.16	4.15	3.64
8. How many times was	class cancelled	1	0	0	0	1	4	6	4.45	1171/1519	4.45	4.57	4.70	4.69	4.45
9. How would you grade	the overall teaching effectiveness	3	1	0	0	1	6	1	4.00	891/1495	4.00	4.09	4.11	4.07	4.00
	Lecture														
1. Were the instructor's	lectures well prepared	6	0	0	0	1	3	2	4.17	1156/1459	4.17	4.41	4.47	4.47	4.17
2. Did the instructor see	m interested in the subject	6	0	0	1	0	0	5	4.50	1195/1460	4.50	4.78	4.74	4.72	4.50
3. Was lecture material	presented and explained clearly	6	0	0	0	2	2	2	4.00	1075/1455	4.00	4.31	4.32	4.31	4.00
4. Did the lectures contr	ibute to what you learned	6	0	0	1	2	2	1	3.50	1311/1456	3.50	4.29	4.34	4.32	3.50
5. Did audiovisual techni	iques enhance your understanding	6	2	0	0	0	1	3	4.75	145/1316	4.75	4.40	4.03	4.08	4.75
	Discussion						-					-			-
1. Did class discussions	contribute to what you learned	8	0	0	1	1	1	1	3.50	1060/1243	3.50	4.09	4.17	4.16	3.50
2. Were all students acti	vely encouraged to participate	8	0	0	0	1	2	1	4.00	922/1241	4.00	4.35	4.33	4.34	4.00
3. Did the instructor enc	ourage fair and open discussion	8	0	0	0	1	2	1	4.00	947/1236	4.00	4.50	4.40	4.41	4.00

Course-Section:	ART 395 1			Term	- Fal	l 201:	L						Enro	llment:	15
Title:	Television Production I											Q	uestion	naires:	12
Instructor:	Shewbridge, Will														
					Fre	quen	cies		Ins	structor	Course	Org	UMBC	Level	Sect
	Questions	NR	NA	1	2	3	4	5	Mean	Rank	Mean	Mean	Mean	Mean	Mean
	Discussion														
4. Were special techniqu	es successful	8	2	0	0	0	1	1	4.50	****/889	****	3.90	4.02	4.02	****

Credits Ea	arned	Cum. GP/	4	Expected	Grades	Reasons		Туре		Majors	
00-27	0	0.00-0.99	0	А	6	Required for Majors	4	Graduate	0	Major	7
28-55	0	1.00-1.99	0	В	4						
56-83	2	2.00-2.99	0	С	1	General	0	Under-grad	12	Non-major	5
84-150	4	3.00-3.49	2	D	0						
Grad.	0	3.50-4.00	3	F	0	Electives	6	**** - Means the	ere are not	enough responses	
				Р	0			to be significan	t		
				I	0	Other	0				
				?	1						

Course-Section:	ART 424 1			Term	<mark>ı - Fal</mark>	<mark>l 201</mark>	1						Enro	llment:	11
Title:	Topics in Contemporary A											Q	uestion	naires:	10
Instructor:	Smalls,James														
					Fre	quen	cies		In	structor	Course	Org	UMBC	Level	Sect
	Questions	NR	NA	1	2	3	4	5	Mean	Rank	Mean	Mean	Mean	Mean	Mean
	General														
1. Did you gain new insi	ghts,skills from this course	0	0	0	0	0	2	8	4.80	230/1520	4.80	4.32	4.31	4.44	4.80
2. Did the instructor ma	ke clear the expected goals	0	0	0	0	0	2	8	4.80	192/1520	4.80	4.23	4.27	4.32	4.80
3. Did the exam question	ns reflect the expected goals	0	7	0	0	0	1	2	4.67	386/1291	4.67	4.32	4.33	4.38	4.67
4. Did other evaluations	reflect the expected goals	0	0	0	0	1	3	6	4.50	493/1483	4.50	4.21	4.23	4.33	4.50
5. Did assigned readings	s contribute to what you learned	0	0	0	0	0	1	9	4.90	76/1417	4.90	3.73	4.08	4.12	4.90
6. Did written assignmer	nts contribute to what you learned	0	0	0	0	0	2	8	4.80	135/1405	4.80	3.63	4.12	4.25	4.80
7. Was the grading system	em clearly explained	0	0	0	0	1	2	7	4.60	331/1504	4.60	3.89	4.16	4.21	4.60
8. How many times was	class cancelled	0	0	0	0	0	7	3	4.30	1280/1519	4.30	4.57	4.70	4.70	4.30
9. How would you grade	e the overall teaching effectiveness	4	0	0	0	0	1	5	4.83	118/1495	4.83	4.09	4.11	4.21	4.83
	Lecture														
1. Were the instructor's	lectures well prepared	3	0	0	0	0	2	5	4.71	534/1459	4.71	4.41	4.47	4.54	4.71
2. Did the instructor see	m interested in the subject	3	0	0	0	0	1	6	4.86	675/1460	4.86	4.78	4.74	4.78	4.86
3. Was lecture material	presented and explained clearly	4	0	0	0	0	2	4	4.67	450/1455	4.67	4.31	4.32	4.37	4.67
4. Did the lectures contr	ibute to what you learned	4	0	0	0	0	2	4	4.67	503/1456	4.67	4.29	4.34	4.41	4.67
5. Did audiovisual techn	iques enhance your understanding	3	1	0	0	0	2	4	4.67	198/1316	4.67	4.40	4.03	4.12	4.67
	Discussion		-	-	_	-						-			
1. Did class discussions	contribute to what you learned	1	0	0	0	0	1	8	4.89	142/1243	4.89	4.09	4.17	4.42	4.89
2. Were all students acti	ively encouraged to participate	1	0	0	0	0	3	6	4.67	415/1241	4.67	4.35	4.33	4.56	4.67
3. Did the instructor end	courage fair and open discussion	1	0	0	0	0	2	7	4.78	378/1236	4.78	4.50	4.40	4.64	4.78
4. Were special techniqu	ues successful	1	6	0	0	0	2	1	4.33	292/889	4.33	3.90	4.02	4.26	4.33

Course-Section:	ART 424 1			Term	- Fal	l 201	1						Enro	llment:	11
Title:	Topics in Contemporary A											Q	uestion	naires:	10
Instructor:	Smalls, James														
					Fre	quen	cies		Ins	tructor	Course	Org	UMBC	Level	Sect
	Questions		NA	1	2	3	4	5	Mean	Rank	Mean	Mean	Mean	Mean	Mean
	Seminar														
1. Were assigned topics	relevant to the announced theme	5	0	0	0	0	0	5	5.00	1/67	5.00	5.00	4.60	4.59	5.00
2. Was the instructor ava	ailable for individual attention	5	0	0	0	0	1	4	4.80	28/66	4.80	4.85	4.55	4.60	4.80
3. Did research projects	contribute to what you learned	5	0	0	0	0	1	4	4.80	26/62	4.80	4.77	4.54	4.60	4.80
4. Did presentations con	tribute to what you learned	5	0	0	0	0	0	5	5.00	1/68	5.00	4.94	4.59	4.56	5.00
5. Were criteria for gradi	ing made clear	5	0	0	0	0	1	4	4.80	16/66	4.80	4.49	4.20	4.19	4.80

Credits Ea	arned	Cum. GP/	4	Expected	Grades	Reasons		Туре		Majors	
00-27	0	0.00-0.99	0	А	5	Required for Majors	6	Graduate	0	Major	7
28-55	0	1.00-1.99	0	В	4						
56-83	1	2.00-2.99	0	С	0	General	2	Under-grad	10	Non-major	3
84-150	1	3.00-3.49	2	D	0						
Grad.	0	3.50-4.00	2	F	0	Electives	1	**** - Means the	ere are not	enough responses	
				Р	0			to be significan	t		
				I	0	Other	0				
				?	1						

Course-Section:	ART 425 1			Term	ı - Fal	<mark>l 201</mark> :	1						Enro	lment:	15
Title:	Writing - Artists / Cura											Q	uestion	naires:	14
Instructor:	Spitz,Ellen H														
					Fre	quen	cies		In	structor	Course	Org	UMBC	Level	Sect
	Questions	NR	NA	1	2	3	4	5	Mean	Rank	Mean	Mean	Mean	Mean	Mean
	General														
1. Did you gain new insi	ghts,skills from this course	1	0	0	1	0	2	10	4.62	465/1520	4.62	4.32	4.31	4.44	4.62
2. Did the instructor ma	ke clear the expected goals	2	0	0	1	2	4	5	4.08	1034/1520	4.08	4.23	4.27	4.32	4.08
3. Did the exam questio	ns reflect the expected goals	1	10	0	0	0	1	2	4.67	****/1291	****	4.32	4.33	4.38	****
4. Did other evaluations	reflect the expected goals	1	0	0	0	2	3	8	4.46	550/1483	4.46	4.21	4.23	4.33	4.46
5. Did assigned readings	s contribute to what you learned	1	0	0	0	0	3	10	4.77	149/1417	4.77	3.73	4.08	4.12	4.77
6. Did written assignme	nts contribute to what you learned	1	0	0	0	1	3	9	4.62	275/1405	4.62	3.63	4.12	4.25	4.62
7. Was the grading system	em clearly explained	1	3	3	0	1	2	4	3.40	1355/1504	3.40	3.89	4.16	4.21	3.40
8. How many times was	class cancelled	1	0	0	0	0	2	11	4.85	713/1519	4.85	4.57	4.70	4.70	4.85
9. How would you grade	e the overall teaching effectiveness	2	1	0	0	2	6	3	4.09	828/1495	4.09	4.09	4.11	4.21	4.09
	Lecture														
1. Were the instructor's	lectures well prepared	1	0	0	0	0	3	10	4.77	445/1459	4.77	4.41	4.47	4.54	4.77
2. Did the instructor see	m interested in the subject	1	0	0	0	0	1	12	4.92	435/1460	4.92	4.78	4.74	4.78	4.92
3. Was lecture material	presented and explained clearly	2	0	0	0	2	3	7	4.42	748/1455	4.42	4.31	4.32	4.37	4.42
4. Did the lectures contr	ibute to what you learned	1	0	0	0	1	2	10	4.69	465/1456	4.69	4.29	4.34	4.41	4.69
5. Did audiovisual techn	iques enhance your understanding	1	1	0	0	1	2	9	4.67	198/1316	4.67	4.40	4.03	4.12	4.67
	Discussion														
1. Did class discussions	contribute to what you learned	6	0	0	0	0	1	7	4.88	149/1243	4.88	4.09	4.17	4.42	4.88
2. Were all students act	vely encouraged to participate	6	0	0	0	0	1	7	4.88	198/1241	4.88	4.35	4.33	4.56	4.88
3. Did the instructor end	ourage fair and open discussion	6	0	0	0	0	2	6	4.75	404/1236	4.75	4.50	4.40	4.64	4.75
4. Were special techniqu	ies successful	6	5	0	0	0	1	2	4.67	****/889	****	3.90	4.02	4.26	****

Course-Section:	ART 425 1			Term	ı - Fal	l 201	L						Enro	llment:	15
Title:	Writing - Artists / Cura							-				Q	uestion	naires:	14
Instructor:	Spitz,Ellen H														
					Fre	quen	cies		Ins	tructor	Course	Org	UMBC	Level	Sect
	Questions	NR	NA	1	2	3	4	5	Mean	Rank	Mean	Mean	Mean	Mean	Mean
	Seminar														
1. Were assigned topics	relevant to the announced theme	8	0	0	0	0	0	6	5.00	1/67	5.00	5.00	4.60	4.59	5.00
2. Was the instructor ava	ailable for individual attention	8	2	0	0	0	1	3	4.75	31/66	4.75	4.85	4.55	4.60	4.75
3. Did research projects	contribute to what you learned	8	2	0	0	0	2	2	4.50	42/62	4.50	4.77	4.54	4.60	4.50
4. Did presentations con	tribute to what you learned	8	0	0	0	0	1	5	4.83	25/68	4.83	4.94	4.59	4.56	4.83
5. Were criteria for gradi	ing made clear	8	0	0	2	1	0	3	3.67	54/66	3.67	4.49	4.20	4.19	3.67

Credits E	arned	Cum. GP/	4	Expected	Grades	Reasons		Туре		Majors	
00-27	0	0.00-0.99	0	А	7	Required for Majors	8	Graduate	0	Major	6
28-55	0	1.00-1.99	0	В	5						
56-83	2	2.00-2.99	0	С	0	General	2	Under-grad	14	Non-major	8
84-150	3	3.00-3.49	0	D	0						
Grad.	0	3.50-4.00	7	F	0	Electives	2	**** - Means th	ere are not	enough responses	
				Р	0			to be significan	t		
				Ι	0	Other	1				
				?	1						

Course-Section:	ART 428 1			Term	ı - Fal	<mark>l 201</mark>	1						Enro	llment:	17
Title:	History/Theory-Museum											Q	uestion	naires:	16
Instructor:	Jacob,Preminda														
					Fre	quen	cies		In	structor	Course	Org	UMBC	Level	Sect
	Questions	NR	NA	1	2	3	4	5	Mean	Rank	Mean	Mean	Mean	Mean	Mean
	General														
1. Did you gain new insi	ghts,skills from this course	0	0	0	1	2	4	9	4.31	862/1520	4.31	4.32	4.31	4.44	4.31
2. Did the instructor ma	ke clear the expected goals	0	0	0	0	4	3	9	4.31	834/1520	4.31	4.23	4.27	4.32	4.31
3. Did the exam question	ns reflect the expected goals	0	13	0	0	0	1	2	4.67	****/1291	****	4.32	4.33	4.38	****
4. Did other evaluations	reflect the expected goals	0	0	0	1	3	4	8	4.19	874/1483	4.19	4.21	4.23	4.33	4.19
5. Did assigned readings	s contribute to what you learned	0	0	0	0	1	2	13	4.75	156/1417	4.75	3.73	4.08	4.12	4.75
6. Did written assignme	nts contribute to what you learned	0	0	0	0	2	6	8	4.38	535/1405	4.38	3.63	4.12	4.25	4.38
7. Was the grading system	em clearly explained	0	0	0	1	3	4	8	4.19	825/1504	4.19	3.89	4.16	4.21	4.19
8. How many times was	class cancelled	0	0	0	0	0	3	13	4.81	773/1519	4.81	4.57	4.70	4.70	4.81
9. How would you grade	e the overall teaching effectiveness	2	0	0	0	0	7	7	4.50	351/1495	4.50	4.09	4.11	4.21	4.50
	Lecture														
1. Were the instructor's	lectures well prepared	1	0	0	0	1	4	10	4.60	712/1459	4.60	4.41	4.47	4.54	4.60
2. Did the instructor see	m interested in the subject	1	0	0	0	0	1	14	4.93	381/1460	4.93	4.78	4.74	4.78	4.93
3. Was lecture material	presented and explained clearly	1	0	0	0	1	4	10	4.60	525/1455	4.60	4.31	4.32	4.37	4.60
4. Did the lectures contr	ibute to what you learned	1	0	0	0	2	1	12	4.67	503/1456	4.67	4.29	4.34	4.41	4.67
5. Did audiovisual techn	iques enhance your understanding	1	0	0	0	1	2	12	4.73	157/1316	4.73	4.40	4.03	4.12	4.73
	Discussion														
1. Did class discussions	contribute to what you learned	3	0	0	0	1	4	8	4.54	385/1243	4.54	4.09	4.17	4.42	4.54
2. Were all students acti	vely encouraged to participate	3	0	0	0	0	2	11	4.85	230/1241	4.85	4.35	4.33	4.56	4.85
3. Did the instructor end	ourage fair and open discussion	3	0	0	0	1	1	11	4.77	391/1236	4.77	4.50	4.40	4.64	4.77
4. Were special techniqu	ies successful	3	0	0	0	1	4	8	4.54	177/889	4.54	3.90	4.02	4.26	4.54

Course-Section:	ART 428 1			Term	ı - Fal	l 201	L						Enro	llment:	17
Title:	History/Theory-Museum											Q	uestion	naires:	16
Instructor:	Jacob,Preminda														
					Fre	quen	cies		Ins	tructor	Course	Org	UMBC	Level	Sect
	Questions	NR	NA	1	2	3	4	5	Mean	Rank	Mean	Mean	Mean	Mean	Mean
	Seminar														
1. Were assigned topics	relevant to the announced theme	14	0	0	0	0	0	2	5.00	****/67	****	5.00	4.60	4.59	****
2. Was the instructor ava	ailable for individual attention	14	0	0	0	0	0	2	5.00	****/66	****	4.85	4.55	4.60	****
3. Did research projects	contribute to what you learned	14	0	0	0	0	0	2	5.00	****/62	****	4.77	4.54	4.60	****
4. Did presentations con	tribute to what you learned	14	0	0	0	0	0	2	5.00	****/68	****	4.94	4.59	4.56	****
5. Were criteria for grad	ing made clear	14	0	0	0	0	0	2	5.00	****/66	****	4.49	4.20	4.19	****

Credits E	arned	Cum. GP/	4	Expected	Grades	Reasons		Туре		Majors	
00-27	2	0.00-0.99	0	А	8	Required for Majors	7	Graduate	0	Major	11
28-55	0	1.00-1.99	0	В	4						
56-83	0	2.00-2.99	1	С	0	General	1	Under-grad	16	Non-major	5
84-150	6	3.00-3.49	2	D	0						
Grad.	0	3.50-4.00	6	F	0	Electives	6	**** - Means the	ere are not	enough responses	
				Р	0			to be significan	t		
				I	0	Other	1				
				?	2						

Course-Section: ART 430 1			Term	- Fal	l 201	1						Enro	llment:	15
Title: Typography III											Q	uestion	naires:	7
Instructor: Abraham,Guenet														
				Fre	quen	cies		In	structor	Course	Org	UMBC	Level	Sect
Questions	NR	NA	1	2	3	4	5	Mean	Rank	Mean	Mean	Mean	Mean	Mean
General														
1. Did you gain new insights, skills from this course	0	0	0	0	1	2	4	4.43	725/1520	4.30	4.32	4.31	4.44	4.43
2. Did the instructor make clear the expected goals	0	0	0	1	0	4	2	4.00	1086/1520	3.71	4.23	4.27	4.32	4.00
3. Did the exam questions reflect the expected goals	0	6	0	0	0	1	0	4.00	****/1291	****	4.32	4.33	4.38	****
4. Did other evaluations reflect the expected goals	0	2	1	0	1	2	1	3.40	1371/1483	3.62	4.21	4.23	4.33	3.40
5. Did assigned readings contribute to what you learned	1	4	0	0	1	1	0	3.50	1187/1417	3.75	3.73	4.08	4.12	3.50
6. Did written assignments contribute to what you learned	2	3	0	0	0	1	1	4.50	385/1405	4.20	3.63	4.12	4.25	4.50
7. Was the grading system clearly explained	1	2	1	0	1	2	0	3.00	1432/1504	3.25	3.89	4.16	4.21	3.00
8. How many times was class cancelled	1	0	0	1	1	1	3	4.00	1435/1519	4.29	4.57	4.70	4.70	4.00
9. How would you grade the overall teaching effectiveness	3	0	0	0	2	2	0	3.50	1288/1495	3.70	4.09	4.11	4.21	3.50
Lecture														
1. Were the instructor's lectures well prepared	1	0	0	0	2	3	1	3.83	1312/1459	3.96	4.41	4.47	4.54	3.83
2. Did the instructor seem interested in the subject	1	0	0	0	0	1	5	4.83	727/1460	4.71	4.78	4.74	4.78	4.83
3. Was lecture material presented and explained clearly	1	0	0	1	2	2	1	3.50	1319/1455	3.67	4.31	4.32	4.37	3.50
4. Did the lectures contribute to what you learned	1	0	1	0	0	2	3	4.00	1094/1456	3.67	4.29	4.34	4.41	4.00
5. Did audiovisual techniques enhance your understanding	1	4	1	0	0	0	1	3.00	1210/1316	3.50	4.40	4.03	4.12	3.00
Discussion														
1. Did class discussions contribute to what you learned	2	0	0	0	2	1	2	4.00	766/1243	3.85	4.09	4.17	4.42	4.00
2. Were all students actively encouraged to participate	2	0	1	0	1	1	2	3.60	1110/1241	3.80	4.35	4.33	4.56	3.60
3. Did the instructor encourage fair and open discussion	2	0	0	0	1	2	2	4.20	852/1236	4.20	4.50	4.40	4.64	4.20

Course-Section:	ART 430 1			<b>Term</b>	- Fal	<mark>l 201</mark> :	L						Enro	llment:	15
Title:	Typography III											Q	uestion	naires:	7
Instructor:	Abraham,Guenet														
					Fre	quen	cies		Ins	tructor	Course	Org	UMBC	Level	Sect
	Questions	NR	NA	1	2	3	4	5	Mean	Rank	Mean	Mean	Mean	Mean	Mean
	Discussion														
4. Were special technique	es successful	2	4	0	0	0	1	0	4.00	****/889	2.50	3.90	4.02	4.26	****

Credits E	arned	Cum. GP/	4	Expected	Grades	Reasons		Туре		Majors	
00-27	1	0.00-0.99	2	А	1	Required for Majors	4	Graduate	0	Major	5
28-55	0	1.00-1.99	0	В	2						
56-83	1	2.00-2.99	0	С	2	General	0	Under-grad	7	Non-major	2
84-150	3	3.00-3.49	2	D	0						
Grad.	0	3.50-4.00	0	F	0	Electives	0	**** - Means the	ere are not	enough responses	
				Р	0			to be significant			
				I	0	Other	1				
				?	2						

Course-Section:	ART 430 2			Term	ı - Fal	l 201	1						Enro	llment:	18
Title:	Typography III											Q	uestion	naires:	12
Instructor:	Cordova, Viviana														
					Fre	quen	cies		In	structor	Course	Org	UMBC	Level	Sect
	Questions	NR	NA	1	2	3	4	5	Mean	Rank	Mean	Mean	Mean	Mean	Mean
	General											_			
1. Did you gain new insig	ghts,skills from this course	0	0	0	0	4	2	6	4.17	1008/1520	4.30	4.32	4.31	4.44	4.17
2. Did the instructor make	ke clear the expected goals	0	0	2	0	4	3	3	3.42	1401/1520	3.71	4.23	4.27	4.32	3.42
3. Did the exam question	ns reflect the expected goals	0	10	0	0	1	0	1	4.00	****/1291	****	4.32	4.33	4.38	****
4. Did other evaluations	reflect the expected goals	0	0	0	2	3	2	5	3.83	1165/1483	3.62	4.21	4.23	4.33	3.83
5. Did assigned readings	contribute to what you learned	0	6	0	1	1	1	3	4.00	803/1417	3.75	3.73	4.08	4.12	4.00
6. Did written assignmer	nts contribute to what you learned	0	1	1	0	2	4	4	3.91	961/1405	4.20	3.63	4.12	4.25	3.91
7. Was the grading syste	em clearly explained	0	2	0	4	1	1	4	3.50	1318/1504	3.25	3.89	4.16	4.21	3.50
8. How many times was	class cancelled	0	0	0	0	1	3	8	4.58	1045/1519	4.29	4.57	4.70	4.70	4.58
9. How would you grade	the overall teaching effectiveness	1	0	0	0	4	4	3	3.91	1022/1495	3.70	4.09	4.11	4.21	3.91
	Lecture														
1. Were the instructor's	lectures well prepared	0	0	0	1	3	2	6	4.08	1199/1459	3.96	4.41	4.47	4.54	4.08
2. Did the instructor see	m interested in the subject	0	0	0	0	2	1	9	4.58	1135/1460	4.71	4.78	4.74	4.78	4.58
3. Was lecture material p	presented and explained clearly	0	0	0	3	2	1	6	3.83	1202/1455	3.67	4.31	4.32	4.37	3.83
4. Did the lectures contri	ibute to what you learned	0	0	2	1	3	3	3	3.33	1353/1456	3.67	4.29	4.34	4.41	3.33
5. Did audiovisual techni	ques enhance your understanding	0	0	0	2	2	2	6	4.00	729/1316	3.50	4.40	4.03	4.12	4.00
	Discussion														
1. Did class discussions of	contribute to what you learned	2	0	2	0	1	3	4	3.70	965/1243	3.85	4.09	4.17	4.42	3.70
2. Were all students acti	vely encouraged to participate	2	0	0	0	4	2	4	4.00	922/1241	3.80	4.35	4.33	4.56	4.00
3. Did the instructor enc	ourage fair and open discussion	2	0	0	0	2	4	4	4.20	852/1236	4.20	4.50	4.40	4.64	4.20
4. Were special techniqu	les successful	2	6	2	0	1	0	1	2.50	876/889	2.50	3.90	4.02	4.26	2.50

Course-Section:	ART 430 2			Term	ı - Fal	<mark>l 201</mark> :	1						Enro	llment:	18
Title:	Typography III											Q	uestion	naires:	12
Instructor:	Cordova, Viviana														
					Fre	quen	cies		In	structor	Course	Org	UMBC	Level	Sect
	Questions	NR	NA	1	2	3	4	5	Mean	Rank	Mean	Mean	Mean	Mean	Mean
	Laboratory														
1. Did the lab increase u	inderstanding of the material	11	0	0	0	0	0	1	5.00	****/164	****	****	4.15	4.36	****
2. Were you provided with	ith adequate background information	11	0	0	0	0	0	1	5.00	****/165	****	****	4.19	4.23	****
3. Were necessary mate	rials available for lab activities	11	0	0	0	0	0	1	5.00	****/160	****	****	4.45	4.25	****
4. Did the lab instructor	provide assistance	11	0	0	0	0	0	1	5.00	****/158	****	****	4.36	4.49	****
5. Were requirements for	or lab reports clearly specified	11	0	0	0	0	0	1	5.00	****/150	****	****	4.05	3.93	****
	Seminar														
1. Were assigned topics	relevant to the announced theme	11	0	0	0	0	0	1	5.00	****/67	****	5.00	4.60	4.59	****
2. Was the instructor av	ailable for individual attention	11	0	0	0	0	0	1	5.00	****/66	****	4.85	4.55	4.60	****
3. Did research projects	contribute to what you learned	11	0	0	0	0	0	1	5.00	****/62	****	4.77	4.54	4.60	****
4. Did presentations con	tribute to what you learned	11	0	0	0	0	0	1	5.00	****/68	****	4.94	4.59	4.56	****
5. Were criteria for grad	ing made clear	11	0	0	0	0	0	1	5.00	****/66	****	4.49	4.20	4.19	****
	Field Work														
1. Did field experience c	ontribute to what you learned	11	0	0	0	0	0	1	5.00	****/32	****	****	4.36	4.50	****
2. Did you clearly under	stand your evaluation criteria	11	0	0	0	0	0	1	5.00	****/31	****	****	4.15	4.21	****
3. Was the instructor av	ailable for consultation	11	0	0	0	0	0	1	5.00	****/23	****	****	4.48	4.33	****
4. To what degree could	l you discuss your evaluations	11	0	0	0	0	0	1	5.00	****/27	****	****	4.23	4.04	****
5. Did conferences help	you carry out field activities	11	0	0	0	0	0	1	5.00	****/20	****	****	4.23	4.01	****
	Self Paced														
1. Did self-paced system	n contribute to what you learned	11	0	0	0	0	0	1	5.00	****/24	****	4.25	4.17	3.99	****
2. Did study questions m	nake clear the expected goal	11	0	0	0	0	0	1	5.00	****/15	****	****	4.17	3.43	****
3. Were your contacts w	ith the instructor helpful	11	0	0	0	0	0	1	5.00	****/22	****	3.75	4.07	3.67	****
3. Were your contacts w	ith the instructor helpful	11	0	0	0	0	0	1	5.00	****/22	****	3.75	4.07	3.67	*

Course-Section:	ART 430 2			Term	- Fall	<b>201</b>	L						Enro	llment:	18
Title:	Typography III											Q	uestion	naires:	12
Instructor:	Cordova, Viviana														
					Fre	quene	cies		Ins	structor	Course	Org	UMBC	Level	Sect
	Questions	NR	NA	1	2	3	4	5	Mean	Rank	Mean	Mean	Mean	Mean	Mean
	Self Paced														
4. Was the feedback/tute	oring by proctors helpful	11	0	0	0	0	0	1	5.00	****/15	****	****	4.06	2.94	****
5. Were there enough pr	roctors for all the students	11	0	0	0	0	0	1	5.00	****/12	****	****	4.16	3.28	****

Credits Ea	arned	Cum. GP/	4	Expected	Grades	Reasons		Туре		Majors	
00-27	0	0.00-0.99	0	А	9	Required for Majors	11	Graduate	0	Major	11
28-55	0	1.00-1.99	0	В	2						
56-83	0	2.00-2.99	1	С	0	General	0	Under-grad	12	Non-major	1
84-150	2	3.00-3.49	2	D	0						
Grad.	0	3.50-4.00	0	F	0	Electives	0	**** - Means the	ere are not	enough responses	
				Р	0			to be significan	t		
				I	0	Other	0				
				?	1						

Course-Section:	ART 431 2			Term	- Fal	<mark>l 201</mark>	1						Enro	llment:	15
Title:	Graphic Design III: Hum											Q	uestion	naires:	13
Instructor:	Neylan, Catherin														
					Fre	quen	cies		In	structor	Course	Org	UMBC	Level	Sect
	Questions	NR	NA	1	2	3	4	5	Mean	Rank	Mean	Mean	Mean	Mean	Mean
	General														
1. Did you gain new insi	ghts,skills from this course	0	0	0	0	0	3	10	4.77	276/1520	4.77	4.32	4.31	4.44	4.77
2. Did the instructor ma	ke clear the expected goals	0	0	0	0	1	2	10	4.69	319/1520	4.69	4.23	4.27	4.32	4.69
3. Did the exam question	ns reflect the expected goals	0	9	0	0	0	2	2	4.50	546/1291	4.50	4.32	4.33	4.38	4.50
4. Did other evaluations	reflect the expected goals	0	0	0	0	0	6	7	4.54	464/1483	4.54	4.21	4.23	4.33	4.54
5. Did assigned readings	contribute to what you learned	0	1	0	1	3	4	4	3.92	919/1417	3.92	3.73	4.08	4.12	3.92
6. Did written assignmer	nts contribute to what you learned	0	3	0	2	3	3	2	3.50	1198/1405	3.50	3.63	4.12	4.25	3.50
7. Was the grading system	em clearly explained	0	0	0	1	3	4	5	4.00	999/1504	4.00	3.89	4.16	4.21	4.00
8. How many times was	class cancelled	0	0	0	0	0	3	10	4.77	840/1519	4.77	4.57	4.70	4.70	4.77
9. How would you grade	the overall teaching effectiveness	1	0	0	0	0	7	5	4.42	470/1495	4.42	4.09	4.11	4.21	4.42
	Lecture														
1. Were the instructor's	lectures well prepared	0	0	0	0	0	4	9	4.69	568/1459	4.69	4.41	4.47	4.54	4.69
2. Did the instructor see	m interested in the subject	0	0	0	0	1	0	12	4.85	701/1460	4.85	4.78	4.74	4.78	4.85
3. Was lecture material	presented and explained clearly	0	0	0	0	1	3	9	4.62	512/1455	4.62	4.31	4.32	4.37	4.62
4. Did the lectures contr	ibute to what you learned	0	0	0	1	0	2	10	4.62	566/1456	4.62	4.29	4.34	4.41	4.62
5. Did audiovisual techn	iques enhance your understanding	1	0	0	0	1	1	10	4.75	145/1316	4.75	4.40	4.03	4.12	4.75
	Discussion														
1. Did class discussions	contribute to what you learned	4	0	0	0	1	3	5	4.44	471/1243	4.44	4.09	4.17	4.42	4.44
2. Were all students acti	vely encouraged to participate	4	0	0	0	0	3	6	4.67	415/1241	4.67	4.35	4.33	4.56	4.67
3. Did the instructor end	ourage fair and open discussion	4	0	0	0	0	4	5	4.56	606/1236	4.56	4.50	4.40	4.64	4.56
4. Were special techniqu	ies successful	4	2	0	0	2	3	2	4.00	456/889	4.00	3.90	4.02	4.26	4.00

Course-Section:	ART 431 2			Term	<mark>- Fal</mark>	<mark>l 201</mark> :	1						Enro	lment:	15
Title:	Graphic Design III: Hum											Q	uestion	naires:	13
Instructor:	Neylan,Catherin														
					Fre	quen	cies		In	structor	Course	Org	UMBC	Level	Sect
	Questions	NR	NA	1	2	3	4	5	Mean	Rank	Mean	Mean	Mean	Mean	Mean
	Laboratory														
1. Did the lab increase u	nderstanding of the material	12	0	0	0	0	0	1	5.00	****/164	****	****	4.15	4.36	****
2. Were you provided wi	th adequate background information	12	0	0	0	0	0	1	5.00	****/165	****	****	4.19	4.23	****
3. Were necessary mate	rials available for lab activities	12	0	0	0	0	0	1	5.00	****/160	****	****	4.45	4.25	****
4. Did the lab instructor	provide assistance	12	0	0	0	0	0	1	5.00	****/158	****	****	4.36	4.49	****
5. Were requirements fo	r lab reports clearly specified	12	0	0	0	0	0	1	5.00	****/150	****	****	4.05	3.93	****
	Seminar														
1. Were assigned topics	relevant to the announced theme	12	0	0	0	0	0	1	5.00	****/67	****	5.00	4.60	4.59	****
2. Was the instructor ava	ailable for individual attention	12	0	0	0	0	0	1	5.00	****/66	****	4.85	4.55	4.60	****
3. Did research projects	contribute to what you learned	12	0	0	0	0	0	1	5.00	****/62	****	4.77	4.54	4.60	****
4. Did presentations con	tribute to what you learned	12	0	0	0	0	0	1	5.00	****/68	****	4.94	4.59	4.56	****
5. Were criteria for grad	ing made clear	12	0	0	0	0	0	1	5.00	****/66	****	4.49	4.20	4.19	****
	Field Work														
1. Did field experience o	ontribute to what you learned	12	0	0	0	0	0	1	5.00	****/32	****	****	4.36	4.50	****
2. Did you clearly unders	stand your evaluation criteria	12	0	0	0	0	0	1	5.00	****/31	****	****	4.15	4.21	****
3. Was the instructor ava	ailable for consultation	12	0	0	0	0	0	1	5.00	****/23	****	****	4.48	4.33	****
4. To what degree could	you discuss your evaluations	12	0	0	0	0	0	1	5.00	****/27	****	****	4.23	4.04	****
5. Did conferences help	you carry out field activities	12	0	0	0	0	0	1	5.00	****/20	****	****	4.23	4.01	****
	Self Paced														
1. Did self-paced system	contribute to what you learned	12	0	0	0	0	0	1	5.00	****/24	****	4.25	4.17	3.99	****
2. Did study questions m	nake clear the expected goal	12	0	0	0	0	0	1	5.00	****/15	****	****	4.17	3.43	****
3. Were your contacts w	ith the instructor helpful	12	0	0	0	0	0	1	5.00	****/22	****	3.75	4.07	3.67	****

Course-Section:	ART 431 2			Term	- Fall	<b>201</b> 1	L						Enro	llment:	15
Title:	Graphic Design III: Hum											Q	uestion	naires:	13
Instructor:	Neylan,Catherin														
					Fre	quene	cies		Ins	structor	Course	Org	UMBC	Level	Sect
	Questions	NR	NA	1	2	3	4	5	Mean	Rank	Mean	Mean	Mean	Mean	Mean
	Self Paced														
4. Was the feedback/tute	oring by proctors helpful	12	0	0	0	0	0	1	5.00	****/15	****	****	4.06	2.94	****
5. Were there enough pr	octors for all the students	12	0	0	0	0	0	1	5.00	****/12	****	****	4.16	3.28	****

Credits Ea	arned	Cum. GP/	4	Expected	Grades	Reasons		Туре		Majors	
00-27	0	0.00-0.99	0	А	8	Required for Majors	9	Graduate	0	Major	10
28-55	0	1.00-1.99	0	В	3						
56-83	0	2.00-2.99	1	С	0	General	0	Under-grad	13	Non-major	3
84-150	6	3.00-3.49	5	D	0						
Grad.	0	3.50-4.00	1	F	0	Electives	0	**** - Means the	ere are not	enough responses	
				Р	0			to be significan	t		
				I	0	Other	0				
				?	2						

Course-Section:	ART 434 1			Term	ı - Fal	<mark>l 201</mark> :	1						Enro	llment:	7
Title:	Advanced Interface Desig											Q	uestion	naires:	7
Instructor:	Neylan, Catherin														
					Fre	quen	cies		In	structor	Course	Org	UMBC	Level	Sect
	Questions	NR	NA	1	2	3	4	5	Mean	Rank	Mean	Mean	Mean	Mean	Mean
	General														
1. Did you gain new insi	ghts,skills from this course	0	0	0	0	0	1	6	4.86	185/1520	4.86	4.32	4.31	4.44	4.86
2. Did the instructor mal	ke clear the expected goals	0	0	0	0	1	2	4	4.43	695/1520	4.43	4.23	4.27	4.32	4.43
3. Did the exam question	ns reflect the expected goals	0	5	0	0	0	1	1	4.50	546/1291	4.50	4.32	4.33	4.38	4.50
4. Did other evaluations	reflect the expected goals	0	1	0	0	0	2	4	4.67	324/1483	4.67	4.21	4.23	4.33	4.67
5. Did assigned readings	s contribute to what you learned	2	0	0	0	0	2	3	4.60	282/1417	4.60	3.73	4.08	4.12	4.60
6. Did written assignmer	nts contribute to what you learned	1	0	0	0	0	3	3	4.50	385/1405	4.50	3.63	4.12	4.25	4.50
7. Was the grading syste	em clearly explained	1	1	1	0	1	3	0	3.20	1409/1504	3.20	3.89	4.16	4.21	3.20
8. How many times was	class cancelled	1	1	0	0	0	3	2	4.40	1214/1519	4.40	4.57	4.70	4.70	4.40
9. How would you grade	e the overall teaching effectiveness	2	0	0	0	0	1	4	4.80	130/1495	4.80	4.09	4.11	4.21	4.80
	Lecture														
1. Were the instructor's	lectures well prepared	0	0	0	0	1	1	5	4.57	748/1459	4.57	4.41	4.47	4.54	4.57
2. Did the instructor see	m interested in the subject	0	0	0	0	0	1	6	4.86	675/1460	4.86	4.78	4.74	4.78	4.86
3. Was lecture material	presented and explained clearly	0	0	0	0	0	2	5	4.71	387/1455	4.71	4.31	4.32	4.37	4.71
4. Did the lectures contr	ibute to what you learned	0	0	0	0	0	2	5	4.71	439/1456	4.71	4.29	4.34	4.41	4.71
5. Did audiovisual techni	iques enhance your understanding	0	0	0	0	0	1	6	4.86	97/1316	4.86	4.40	4.03	4.12	4.86
	Discussion						-								
1. Did class discussions	contribute to what you learned	2	0	0	0	0	0	5	5.00	1/1243	5.00	4.09	4.17	4.42	5.00
2. Were all students acti	vely encouraged to participate	2	0	0	0	0	0	5	5.00	1/1241	5.00	4.35	4.33	4.56	5.00
3. Did the instructor end	ourage fair and open discussion	2	0	0	0	0	0	5	5.00	1/1236	5.00	4.50	4.40	4.64	5.00

Course-Section:	ART 434 1			<b>Term</b>	- Fall	l 201:	L						Enro	llment:	7
Title:	Advanced Interface Desig											Q	uestion	naires:	7
Instructor:	Neylan, Catherin														
					Fre	quen	cies		Ins	structor	Course	Org	UMBC	Level	Sect
	Questions	NR	NA	1	2	3	4	5	Mean	Rank	Mean	Mean	Mean	Mean	Mean
	Discussion														
4. Were special techniqu	es successful	2	2	0	0	1	0	2	4.33	292/889	4.33	3.90	4.02	4.26	4.33

Credits E	arned	Cum. GP/	4	Expected	Grades	Reasons		Туре		Majors	
00-27	0	0.00-0.99	0	А	4	Required for Majors	2	Graduate	0	Major	5
28-55	0	1.00-1.99	0	В	2						
56-83	0	2.00-2.99	0	С	0	General	0	Under-grad	7	Non-major	2
84-150	0	3.00-3.49	0	D	0						
Grad.	0	3.50-4.00	0	F	0	Electives	5	**** - Means the	ere are not	enough responses	
				Р	0			to be significant			
				I	0	Other	0				
				?	0						

Course-Section: ART 435 1			Term	- Fal	<mark>l 201</mark> :	1						Enro	llment:	11
Title: Topics In Film/V	<mark>/ideo</mark>										Q	uestion	naires:	8
Instructor: Worden,Frederic	2													
				Fre	quen	cies		In	structor	Course	Org	UMBC	Level	Sect
Questions	NR	NA	1	2	3	4	5	Mean	Rank	Mean	Mean	Mean	Mean	Mean
General														
1. Did you gain new insights, skills from this c	ourse 0	0	0	0	1	3	4	4.38	790/1520	4.38	4.32	4.31	4.44	4.38
2. Did the instructor make clear the expected	goals 0	0	0	0	0	3	5	4.63	415/1520	4.63	4.23	4.27	4.32	4.63
3. Did the exam questions reflect the expected	d goals 0	2	2	0	0	0	4	3.67	1136/1291	3.67	4.32	4.33	4.38	3.67
4. Did other evaluations reflect the expected	goals 0	0	1	0	0	3	4	4.13	938/1483	4.13	4.21	4.23	4.33	4.13
5. Did assigned readings contribute to what y	ou learned 0	1	2	1	0	1	3	3.29	1273/1417	3.29	3.73	4.08	4.12	3.29
6. Did written assignments contribute to what	t you learned 0	1	1	1	0	1	4	3.86	1002/1405	3.86	3.63	4.12	4.25	3.86
7. Was the grading system clearly explained	0	0	0	0	1	0	7	4.75	190/1504	4.75	3.89	4.16	4.21	4.75
8. How many times was class cancelled	0	0	0	0	0	3	5	4.63	1001/1519	4.63	4.57	4.70	4.70	4.63
9. How would you grade the overall teaching	effectiveness 0	0	0	0	0	4	4	4.50	351/1495	4.50	4.09	4.11	4.21	4.50
Lecture														
1. Were the instructor's lectures well prepared	d 0	0	0	0	1	3	4	4.38	993/1459	4.38	4.41	4.47	4.54	4.38
2. Did the instructor seem interested in the su	ubject 0	0	0	0	0	0	8	5.00	1/1460	5.00	4.78	4.74	4.78	5.00
3. Was lecture material presented and explain	ned clearly 0	0	0	0	0	2	6	4.75	334/1455	4.75	4.31	4.32	4.37	4.75
4. Did the lectures contribute to what you lea	rned 0	0	0	0	0	3	5	4.63	553/1456	4.63	4.29	4.34	4.41	4.63
5. Did audiovisual techniques enhance your u	nderstanding 0	0	0	0	0	0	8	5.00	1/1316	5.00	4.40	4.03	4.12	5.00
Discussion			-											-
1. Did class discussions contribute to what yo	u learned 4	0	0	0	1	0	3	4.50	405/1243	4.50	4.09	4.17	4.42	4.50
2. Were all students actively encouraged to p	articipate 4	0	0	0	1	0	3	4.50	564/1241	4.50	4.35	4.33	4.56	4.50

Course-Section:	ART 435 1			<b>Term</b>	- Fall	<b>201</b>	L						Enro	llment:	11
Title:	Topics In Film/Video							,				Q	uestion	naires:	8
Instructor:	Worden,Frederic														
					Fre	quene	cies		Ins	structor	Course	Org	UMBC	Level	Sect
	Questions	NR	NA	1	2	3	4	5	Mean	Rank	Mean	Mean	Mean	Mean	Mean
	Discussion														
3. Did the instructor enco	ourage fair and open discussion	4	0	0	0	0	0	4	5.00	1/1236	5.00	4.50	4.40	4.64	5.00

Credits Ea	arned	Cum. GP/	4	Expected	Grades	Reasons		Туре		Majors	
00-27	0	0.00-0.99	0	А	8	Required for Majors	8	Graduate	0	Major	8
28-55	0	1.00-1.99	0	В	0						
56-83	0	2.00-2.99	0	С	0	General	0	Under-grad	8	Non-major	0
84-150	6	3.00-3.49	3	D	0						
Grad.	0	3.50-4.00	3	F	0	Electives	0	**** - Means the	ere are not	enough responses	
				Р	0			to be significant			
				I	0	Other	0				
				?	0						

Course-Section:	ART 447 1			Term	ı - Fal	<mark>l 201</mark>	1						Enro	llment:	16
Title:	Special Fx & Motion Gfx											Q	uestion	naires:	14
Instructor:	Valiente, Christ														
					Fre	quen	cies		In	structor	Course	Org	UMBC	Level	Sect
	Questions	NR	NA	1	2	3	4	5	Mean	Rank	Mean	Mean	Mean	Mean	Mean
	General														
1. Did you gain new insi	ghts,skills from this course	0	0	1	0	1	4	8	4.29	894/1520	4.29	4.32	4.31	4.44	4.29
2. Did the instructor mal	ke clear the expected goals	0	0	0	0	3	6	5	4.14	989/1520	4.14	4.23	4.27	4.32	4.14
3. Did the exam question	ns reflect the expected goals	0	9	0	0	1	3	1	4.00	974/1291	4.00	4.32	4.33	4.38	4.00
4. Did other evaluations	reflect the expected goals	0	1	0	0	2	4	7	4.38	658/1483	4.38	4.21	4.23	4.33	4.38
5. Did assigned readings	s contribute to what you learned	0	3	1	1	5	4	0	3.09	1330/1417	3.09	3.73	4.08	4.12	3.09
6. Did written assignmer	nts contribute to what you learned	0	12	1	0	0	1	0	2.50	****/1405	****	3.63	4.12	4.25	****
7. Was the grading syste	em clearly explained	0	0	0	1	5	3	5	3.86	1142/1504	3.86	3.89	4.16	4.21	3.86
8. How many times was	class cancelled	0	0	0	0	3	7	4	4.07	1414/1519	4.07	4.57	4.70	4.70	4.07
9. How would you grade	the overall teaching effectiveness	5	0	0	0	1	7	1	4.00	891/1495	4.00	4.09	4.11	4.21	4.00
	Lecture														
1. Were the instructor's	lectures well prepared	2	0	0	0	2	7	3	4.08	1199/1459	4.08	4.41	4.47	4.54	4.08
2. Did the instructor see	m interested in the subject	2	0	0	0	0	6	6	4.50	1195/1460	4.50	4.78	4.74	4.78	4.50
3. Was lecture material	presented and explained clearly	2	0	0	0	2	7	3	4.08	1037/1455	4.08	4.31	4.32	4.37	4.08
4. Did the lectures contr	ibute to what you learned	2	0	0	0	2	4	6	4.33	866/1456	4.33	4.29	4.34	4.41	4.33
5. Did audiovisual techni	iques enhance your understanding	2	0	0	0	2	4	6	4.33	462/1316	4.33	4.40	4.03	4.12	4.33
	Discussion														
1. Did class discussions	contribute to what you learned	7	0	0	2	1	1	3	3.71	958/1243	3.71	4.09	4.17	4.42	3.71
2. Were all students acti	vely encouraged to participate	7	0	0	0	1	2	4	4.43	645/1241	4.43	4.35	4.33	4.56	4.43
3. Did the instructor end	ourage fair and open discussion	7	0	0	0	0	3	4	4.57	589/1236	4.57	4.50	4.40	4.64	4.57

Course-Section:	ART 447 1			<b>Term</b>	- Fall	201	L						Enro	llment:	16
Title:	Special Fx & Motion Gfx											Q	uestion	naires:	14
Instructor:	Valiente,Christ														
					Fre	quene	cies		In	structor	Course	Org	UMBC	Level	Sect
	Questions	NR	NA	1	2	3	4	5	Mean	Rank	Mean	Mean	Mean	Mean	Mean
	Discussion														
4. Were special techniqu	es successful	7	4	0	0	0	2	1	4.33	****/889	****	3.90	4.02	4.26	****

Credits Ea	arned	Cum. GP/	4	Expected	Grades	Reasons		Туре		Majors	
00-27	0	0.00-0.99	0	А	8	Required for Majors	12	Graduate	0	Major	12
28-55	0	1.00-1.99	0	В	3						
56-83	0	2.00-2.99	0	С	0	General	0	Under-grad	14	Non-major	2
84-150	3	3.00-3.49	2	D	0						
Grad.	0	3.50-4.00	2	F	0	Electives	1	**** - Means the	ere are not	enough responses	
				Р	0			to be significan	t		
				I	0	Other	0				
				?	3						

Course-Section:	ART 460 1			Term	- Fal	l 201	1						Enro	llment:	13
Title:	Installation Art											Q	uestion	naires:	11
Instructor:	Bradley,Stephen														
					Fre	quen	cies		In	structor	Course	Org	UMBC	Level	Sect
	Questions	NR	NA	1	2	3	4	5	Mean	Rank	Mean	Mean	Mean	Mean	Mean
	General														
1. Did you gain new insi	ghts,skills from this course	0	0	3	1	2	2	3	3.09	1496/1520	3.09	4.32	4.31	4.44	3.09
2. Did the instructor mal	ke clear the expected goals	0	0	3	2	1	3	2	2.91	1496/1520	2.91	4.23	4.27	4.32	2.91
4. Did other evaluations	reflect the expected goals	0	0	2	1	2	5	1	3.18	1425/1483	3.18	4.21	4.23	4.33	3.18
5. Did assigned readings	contribute to what you learned	1	4	0	1	1	2	2	3.83	986/1417	3.83	3.73	4.08	4.12	3.83
6. Did written assignmer	nts contribute to what you learned	0	0	4	3	2	2	0	2.18	1396/1405	2.18	3.63	4.12	4.25	2.18
7. Was the grading system	em clearly explained	0	1	4	0	3	3	0	2.50	1478/1504	2.50	3.89	4.16	4.21	2.50
8. How many times was	class cancelled	0	0	0	0	0	2	9	4.82	773/1519	4.82	4.57	4.70	4.70	4.82
9. How would you grade	the overall teaching effectiveness	4	0	2	0	3	1	1	2.86	1451/1495	2.86	4.09	4.11	4.21	2.86
	Lecture														
1. Were the instructor's	lectures well prepared	0	0	2	0	4	2	3	3.36	1408/1459	3.36	4.41	4.47	4.54	3.36
2. Did the instructor see	m interested in the subject	0	0	1	0	1	2	7	4.27	1330/1460	4.27	4.78	4.74	4.78	4.27
3. Was lecture material	presented and explained clearly	1	0	2	0	2	4	2	3.40	1346/1455	3.40	4.31	4.32	4.37	3.40
4. Did the lectures contr	ibute to what you learned	0	0	2	2	1	2	4	3.36	1347/1456	3.36	4.29	4.34	4.41	3.36
5. Did audiovisual techni	iques enhance your understanding	0	1	1	2	2	1	4	3.50	1057/1316	3.50	4.40	4.03	4.12	3.50
	Discussion			-				-					_	-	
1. Did class discussions	contribute to what you learned	3	0	2	0	0	3	3	3.63	1009/1243	3.63	4.09	4.17	4.42	3.63
2. Were all students acti	vely encouraged to participate	3	0	0	1	1	1	5	4.25	770/1241	4.25	4.35	4.33	4.56	4.25
3. Did the instructor enc	ourage fair and open discussion	3	0	1	0	1	4	2	3.75	1064/1236	3.75	4.50	4.40	4.64	3.75

Course-Section:	ART 460 1			<b>Term</b>	- Fall	<mark>l 201</mark> :	L						Enro	llment:	13
Title:	Installation Art											Q	uestion	naires:	11
Instructor:	Bradley,Stephen														
					Fre	quen	cies		Ins	tructor	Course	Org	UMBC	Level	Sect
	Questions	NR	NA	1	2	3	4	5	Mean	Rank	Mean	Mean	Mean	Mean	Mean
	Discussion														
4. Were special technique	les successful	3	2	1	1	1	1	2	3.33	757/889	3.33	3.90	4.02	4.26	3.33

Credits E	arned	Cum. GP/	4	Expected	Grades	Reasons		Туре		Majors	
00-27	0	0.00-0.99	0	А	4	Required for Majors	5	Graduate	0	Major	10
28-55	0	1.00-1.99	0	В	7						
56-83	0	2.00-2.99	1	С	0	General	0	Under-grad	11	Non-major	1
84-150	4	3.00-3.49	0	D	0						
Grad.	0	3.50-4.00	3	F	0	Electives	5	**** - Means th	ere are not	enough responses	
				Р	0			to be significan	t		
				I	0	Other	0				
				?	0						

Course-Section: AR	RT 484 1			Term	- Fal	<mark>l 201</mark>	1						Enro	lment:	9
Title: Ad	lvncd 3D Cmputr Animatn											Q	uestion	naires:	8
Instructor: Mo	cDonald,David														
					Fre	quen	cies		In	structor	Course	Org	UMBC	Level	Sect
Qı	uestions	NR	NA	1	2	3	4	5	Mean	Rank	Mean	Mean	Mean	Mean	Mean
G	General														
1. Did you gain new insights	s,skills from this course	0	0	0	0	1	1	6	4.63	452/1520	4.63	4.32	4.31	4.44	4.63
2. Did the instructor make c	clear the expected goals	0	0	0	1	2	1	4	4.00	1086/1520	4.00	4.23	4.27	4.32	4.00
3. Did the exam questions r	eflect the expected goals	0	1	0	0	0	0	7	5.00	1/1291	5.00	4.32	4.33	4.38	5.00
4. Did other evaluations refl	lect the expected goals	0	1	0	0	2	3	2	4.00	1010/1483	4.00	4.21	4.23	4.33	4.00
5. Did assigned readings con	ntribute to what you learned	0	5	2	1	0	0	0	1.33	1416/1417	1.33	3.73	4.08	4.12	1.33
6. Did written assignments o	contribute to what you learned	0	5	2	0	0	0	1	2.33	1392/1405	2.33	3.63	4.12	4.25	2.33
7. Was the grading system of	clearly explained	0	0	0	0	2	1	5	4.38	606/1504	4.38	3.89	4.16	4.21	4.38
8. How many times was class	ss cancelled	0	0	0	0	0	5	3	4.38	1233/1519	4.38	4.57	4.70	4.70	4.38
9. How would you grade the	e overall teaching effectiveness	4	0	0	0	3	0	1	3.50	1288/1495	3.50	4.09	4.11	4.21	3.50
L	.ecture														
1. Were the instructor's lect	ures well prepared	3	0	0	2	0	1	2	3.60	1376/1459	3.60	4.41	4.47	4.54	3.60
2. Did the instructor seem in	nterested in the subject	3	0	0	0	2	0	3	4.20	1357/1460	4.20	4.78	4.74	4.78	4.20
3. Was lecture material pres	sented and explained clearly	3	0	0	0	1	1	3	4.40	761/1455	4.40	4.31	4.32	4.37	4.40
4. Did the lectures contribut	te to what you learned	3	0	0	1	0	2	2	4.00	1094/1456	4.00	4.29	4.34	4.41	4.00
5. Did audiovisual technique	es enhance your understanding	3	0	0	0	1	1	3	4.40	401/1316	4.40	4.40	4.03	4.12	4.40
Dis	scussion					-									
1. Did class discussions cont	tribute to what you learned	5	0	1	0	0	1	1	3.33	1115/1243	3.33	4.09	4.17	4.42	3.33
2. Were all students actively	r encouraged to participate	5	0	0	1	1	0	1	3.33	1166/1241	3.33	4.35	4.33	4.56	3.33
3. Did the instructor encoura	age fair and open discussion	5	0	0	0	1	0	2	4.33	781/1236	4.33	4.50	4.40	4.64	4.33

Course-Section:	ART 484 1			<b>Term</b>	- Fall	201	L						Enro	llment:	9
Title:	Advncd 3D Cmputr Animatn											Q	uestion	naires:	8
Instructor:	McDonald,David														
					Free	quene	cies		Ins	tructor	Course	Org	UMBC	Level	Sect
	Questions	NR	NA	1	2	3	4	5	Mean	Rank	Mean	Mean	Mean	Mean	Mean
	Discussion														
4. Were special techniqu	es successful	5	1	1	0	0	0	1	3.00	822/889	3.00	3.90	4.02	4.26	3.00

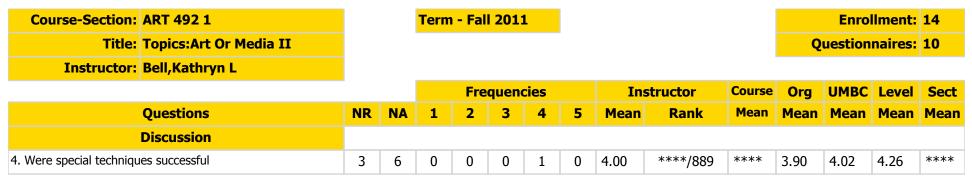
Credits Ea	arned	Cum. GP/	4	Expected	Grades	Reasons		Туре		Majors	
00-27	0	0.00-0.99	0	А	0	Required for Majors	5	Graduate	0	Major	7
28-55	0	1.00-1.99	0	В	4						
56-83	0	2.00-2.99	1	С	2	General	0	Under-grad	8	Non-major	1
84-150	1	3.00-3.49	0	D	0						
Grad.	0	3.50-4.00	1	F	0	Electives	0	**** - Means the	ere are not	enough responses	
				Р	0			to be significant			
				I	0	Other	0				
				?	2						

Course-Section:	ART 489 1			Term	- Fal	<mark>l 201</mark>	1						Enro	llment:	11
Title:	Senior Projects											Q	uestion	naires:	9
Instructor:	Worden,Frederic														
					Fre	quen	cies		In	structor	Course	Org	UMBC	Level	Sect
	Questions	NR	NA	1	2	3	4	5	Mean	Rank	Mean	Mean	Mean	Mean	Mean
	General														
1. Did you gain new insi	ghts,skills from this course	0	0	1	0	3	3	2	3.56	1386/1520	3.56	4.32	4.31	4.44	3.56
2. Did the instructor mal	ke clear the expected goals	0	0	0	1	2	2	4	4.00	1086/1520	4.00	4.23	4.27	4.32	4.00
3. Did the exam question	ns reflect the expected goals	0	4	0	1	2	1	1	3.40	1215/1291	3.40	4.32	4.33	4.38	3.40
4. Did other evaluations	reflect the expected goals	1	2	0	0	1	2	3	4.33	713/1483	4.33	4.21	4.23	4.33	4.33
5. Did assigned readings	s contribute to what you learned	0	1	0	3	2	2	1	3.13	1324/1417	3.13	3.73	4.08	4.12	3.13
6. Did written assignmer	nts contribute to what you learned	1	4	1	0	1	2	0	3.00	1331/1405	3.00	3.63	4.12	4.25	3.00
7. Was the grading system	em clearly explained	0	0	0	1	1	3	4	4.11	904/1504	4.11	3.89	4.16	4.21	4.11
8. How many times was	class cancelled	0	0	0	0	0	5	4	4.44	1180/1519	4.44	4.57	4.70	4.70	4.44
9. How would you grade	the overall teaching effectiveness	3	0	0	0	1	2	3	4.33	568/1495	4.33	4.09	4.11	4.21	4.33
	Lecture														
1. Were the instructor's	lectures well prepared	0	0	0	1	0	3	5	4.33	1028/1459	4.33	4.41	4.47	4.54	4.33
2. Did the instructor see	m interested in the subject	0	0	0	0	1	1	7	4.67	1048/1460	4.67	4.78	4.74	4.78	4.67
3. Was lecture material	presented and explained clearly	1	0	0	0	0	1	7	4.88	194/1455	4.88	4.31	4.32	4.37	4.88
4. Did the lectures contr	ibute to what you learned	1	0	0	1	2	1	4	4.00	1094/1456	4.00	4.29	4.34	4.41	4.00
5. Did audiovisual techni	iques enhance your understanding	0	0	0	0	2	1	6	4.44	365/1316	4.44	4.40	4.03	4.12	4.44
	Discussion														
1. Did class discussions	contribute to what you learned	5	0	0	2	0	0	2	3.50	1060/1243	3.50	4.09	4.17	4.42	3.50
2. Were all students acti	vely encouraged to participate	4	0	0	1	0	0	4	4.40	666/1241	4.40	4.35	4.33	4.56	4.40
3. Did the instructor enc	ourage fair and open discussion	4	0	0	0	1	0	4	4.60	564/1236	4.60	4.50	4.40	4.64	4.60
4. Were special techniqu	ies successful	4	1	0	1	0	2	1	3.75	618/889	3.75	3.90	4.02	4.26	3.75

Course-Section: ART 489 1			Term	ı - Fal	l 201	1						Enro	llment:	11
Title: Senior Projects											Q	uestion	naires:	9
Instructor: Worden,Frederic														
				Fre	quen	cies		In	structor	Course	Org	UMBC	Level	Sect
Questions	NR	NA	1	2	3	4	5	Mean	Rank	Mean	Mean	Mean	Mean	Mean
Laboratory														
1. Did the lab increase understanding of the material	8	0	0	1	0	0	0	2.00	****/164	****	****	4.15	4.36	****
2. Were you provided with adequate background information	8	0	0	0	1	0	0	3.00	****/165	****	****	4.19	4.23	****

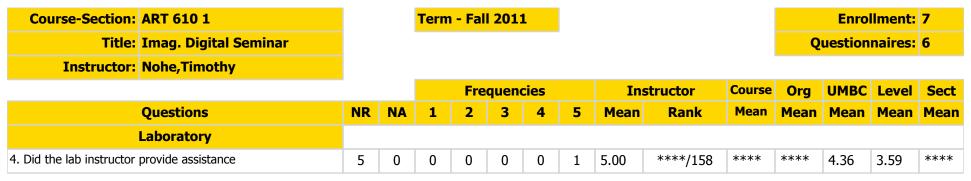
Credits E	arned	Cum. GP/	4	Expected	Grades	Reasons		Туре		Majors	
00-27	0	0.00-0.99	0	А	4	Required for Majors	8	Graduate	0	Major	8
28-55	0	1.00-1.99	0	В	4						
56-83	0	2.00-2.99	3	С	0	General	0	Under-grad	9	Non-major	1
84-150	3	3.00-3.49	1	D	0						
Grad.	0	3.50-4.00	0	F	0	Electives	1	**** - Means the	ere are not	enough responses	
				Р	0			to be significant			
				I	0	Other	0				
				?	1						

Course-Section: ART 492 1			Term	- Fal	l 201	1						Enro	llment:	14
Title: Topics:Art Or Media II											Q	uestion	naires:	10
Instructor: Bell,Kathryn L														
				Fre	quen	cies		In	structor	Course	Org	UMBC	Level	Sect
Questions	NR	NA	1	2	3	4	5	Mean	Rank	Mean	Mean	Mean	Mean	Mean
General														
1. Did you gain new insights, skills from this course	0	0	0	0	0	3	7	4.70	347/1520	4.70	4.32	4.31	4.44	4.70
2. Did the instructor make clear the expected goals	0	0	0	2	0	2	6	4.20	940/1520	4.20	4.23	4.27	4.32	4.20
3. Did the exam questions reflect the expected goals	0	9	0	0	0	0	1	5.00	****/1291	****	4.32	4.33	4.38	****
4. Did other evaluations reflect the expected goals	0	0	0	0	2	1	7	4.50	493/1483	4.50	4.21	4.23	4.33	4.50
5. Did assigned readings contribute to what you learned	0	8	0	0	1	0	1	4.00	****/1417	****	3.73	4.08	4.12	****
7. Was the grading system clearly explained	0	0	0	2	2	2	4	3.80	1184/1504	3.80	3.89	4.16	4.21	3.80
8. How many times was class cancelled	0	0	0	0	0	2	8	4.80	794/1519	4.80	4.57	4.70	4.70	4.80
9. How would you grade the overall teaching effectiveness	2	0	0	0	2	3	3	4.13	801/1495	4.13	4.09	4.11	4.21	4.13
Lecture														
1. Were the instructor's lectures well prepared	0	0	0	1	0	4	5	4.30	1055/1459	4.30	4.41	4.47	4.54	4.30
2. Did the instructor seem interested in the subject	0	0	0	0	0	2	8	4.80	806/1460	4.80	4.78	4.74	4.78	4.80
3. Was lecture material presented and explained clearly	0	0	0	1	0	3	6	4.40	761/1455	4.40	4.31	4.32	4.37	4.40
4. Did the lectures contribute to what you learned	0	0	0	0	3	2	5	4.20	991/1456	4.20	4.29	4.34	4.41	4.20
5. Did audiovisual techniques enhance your understanding	0	0	0	0	0	2	8	4.80	114/1316	4.80	4.40	4.03	4.12	4.80
Discussion														
1. Did class discussions contribute to what you learned	3	0	0	0	0	5	2	4.29	603/1243	4.29	4.09	4.17	4.42	4.29
2. Were all students actively encouraged to participate	3	0	0	0	0	1	6	4.86	220/1241	4.86	4.35	4.33	4.56	4.86
3. Did the instructor encourage fair and open discussion	3	0	0	0	1	1	5	4.57	589/1236	4.57	4.50	4.40	4.64	4.57



Credits Ea	arned	Cum. GP/	4	Expected	Grades	Reasons		Туре		Majors	
00-27	0	0.00-0.99	0	А	5	Required for Majors	2	Graduate	0	Major	9
28-55	0	1.00-1.99	0	В	3						
56-83	0	2.00-2.99	0	С	0	General	0	Under-grad	10	Non-major	1
84-150	4	3.00-3.49	2	D	0						
Grad.	0	3.50-4.00	4	F	0	Electives	8	**** - Means the	ere are not	enough responses	
				Р	0			to be significan	t		
				Ι	0	Other	0				
				?	0						

Course-Section:	ART 610 1			Term	ı - Fal	l 201	1						Enro	llment:	7
Title:	Imag. Digital Seminar											Q	uestion	naires:	6
Instructor:	Nohe, Timothy														
					Fre	quen	cies		In	structor	Course	Org	UMBC	Level	Sect
	Questions	NR	NA	1	2	3	4	5	Mean	Rank	Mean	Mean	Mean	Mean	Mean
	General														
1. Did you gain new insi	ghts,skills from this course	0	0	0	0	1	1	4	4.50	607/1520	4.50	4.32	4.31	4.39	4.50
2. Did the instructor mal	ke clear the expected goals	0	0	0	0	0	0	6	5.00	1/1520	5.00	4.23	4.27	4.28	5.00
4. Did other evaluations	reflect the expected goals	0	4	0	1	0	0	1	3.50	1334/1483	3.50	4.21	4.23	4.25	3.50
5. Did assigned readings	s contribute to what you learned	0	5	0	0	0	1	0	4.00	****/1417	****	3.73	4.08	4.13	****
7. Was the grading system	em clearly explained	0	3	0	1	0	0	2	4.00	999/1504	4.00	3.89	4.16	4.21	4.00
8. How many times was	class cancelled	0	0	0	0	0	0	6	5.00	1/1519	5.00	4.57	4.70	4.77	5.00
9. How would you grade	e the overall teaching effectiveness	0	0	0	0	0	2	4	4.67	217/1495	4.67	4.09	4.11	4.20	4.67
	Lecture														
1. Were the instructor's	lectures well prepared	0	0	0	0	0	0	6	5.00	1/1459	5.00	4.41	4.47	4.48	5.00
2. Did the instructor see	m interested in the subject	0	0	0	0	0	0	6	5.00	1/1460	5.00	4.78	4.74	4.77	5.00
3. Was lecture material	presented and explained clearly	0	0	0	0	0	0	6	5.00	1/1455	5.00	4.31	4.32	4.31	5.00
4. Did the lectures contr	ibute to what you learned	0	0	0	0	0	0	6	5.00	1/1456	5.00	4.29	4.34	4.32	5.00
5. Did audiovisual techni	iques enhance your understanding	0	0	0	0	0	0	6	5.00	1/1316	5.00	4.40	4.03	3.86	5.00
	Discussion														
1. Did class discussions	contribute to what you learned	0	0	0	0	1	1	4	4.50	405/1243	4.50	4.09	4.17	4.23	4.50
2. Were all students acti	vely encouraged to participate	0	0	0	0	1	1	4	4.50	564/1241	4.50	4.35	4.33	4.39	4.50
3. Did the instructor enc	ourage fair and open discussion	0	0	0	0	0	0	6	5.00	1/1236	5.00	4.50	4.40	4.47	5.00
4. Were special techniqu	ies successful	0	3	0	0	0	1	2	4.67	135/889	4.67	3.90	4.02	4.06	4.67
	Laboratory		-		-		-								c
2. Were you provided wi	ith adequate background information	5	0	0	0	0	0	1	5.00	****/165	****	****	4.19	3.75	****
3. Were necessary mate	rials available for lab activities	4	1	0	0	0	0	1	5.00	****/160	****	****	4.45	3.91	****



Credits E	arned	Cum. GP/	4	Expected	Grades	Reasons		Туре		Majors	
00-27	0	0.00-0.99	0	А	4	Required for Majors	5	Graduate	4	Major	0
28-55	0	1.00-1.99	0	В	0						
56-83	0	2.00-2.99	0	С	0	General	0	Under-grad	2	Non-major	6
84-150	0	3.00-3.49	0	D	0						
Grad.	4	3.50-4.00	0	F	0	Electives	0	**** - Means the	ere are not	enough responses	
				Р	1			to be significant			
				I	0	Other	1				
				?	0						

Course-Section: A	ART 620 1			Term	<mark>- Fal</mark>	<mark>l 201</mark> :	1						Enro	llment:	8
Title: H	list I&D Arts											Q	uestion	naires:	8
Instructor: N	lahoney,James W														
					Fre	quen	cies		Ins	structor	Course	Org	UMBC	Level	Sect
Ç	Juestions	NR	NA	1	2	3	4	5	Mean	Rank	Mean	Mean	Mean	Mean	Mean
	General														
1. Did you gain new insigh	nts,skills from this course	0	0	0	0	0	1	7	4.88	167/1520	4.88	4.32	4.31	4.39	4.88
2. Did the instructor make	clear the expected goals	0	0	0	0	1	2	5	4.50	584/1520	4.50	4.23	4.27	4.28	4.50
3. Did the exam questions	reflect the expected goals	0	6	0	0	0	2	0	4.00	974/1291	4.00	4.32	4.33	4.38	4.00
4. Did other evaluations re	eflect the expected goals	0	1	0	0	1	3	3	4.29	768/1483	4.29	4.21	4.23	4.25	4.29
5. Did assigned readings c	contribute to what you learned	0	0	0	0	1	1	6	4.63	264/1417	4.63	3.73	4.08	4.13	4.63
6. Did written assignments	s contribute to what you learned	1	0	0	0	0	3	4	4.57	313/1405	4.57	3.63	4.12	4.24	4.57
7. Was the grading system	n clearly explained	0	1	0	0	1	1	5	4.57	362/1504	4.57	3.89	4.16	4.21	4.57
8. How many times was cl	lass cancelled	0	0	0	0	0	7	1	4.13	1393/1519	4.13	4.57	4.70	4.77	4.13
9. How would you grade t	he overall teaching effectiveness	2	0	0	0	0	3	3	4.50	351/1495	4.50	4.09	4.11	4.20	4.50
	Lecture														
1. Were the instructor's lea	ctures well prepared	0	0	0	0	0	1	7	4.88	251/1459	4.88	4.41	4.47	4.48	4.88
2. Did the instructor seem	interested in the subject	0	0	0	0	0	0	8	5.00	1/1460	5.00	4.78	4.74	4.77	5.00
3. Was lecture material pro	esented and explained clearly	0	0	0	0	1	4	3	4.25	920/1455	4.25	4.31	4.32	4.31	4.25
4. Did the lectures contrib	ute to what you learned	0	0	0	0	1	0	7	4.75	384/1456	4.75	4.29	4.34	4.32	4.75
5. Did audiovisual techniqu	ues enhance your understanding	0	0	0	0	1	2	5	4.50	312/1316	4.50	4.40	4.03	3.86	4.50
D	Discussion					-		-	-						
1. Did class discussions co	ntribute to what you learned	0	0	0	0	1	0	7	4.75	235/1243	4.75	4.09	4.17	4.23	4.75
2. Were all students active	ely encouraged to participate	0	0	0	0	0	3	5	4.63	455/1241	4.63	4.35	4.33	4.39	4.63
3. Did the instructor encou	urage fair and open discussion	0	0	0	0	1	0	7	4.75	404/1236	4.75	4.50	4.40	4.47	4.75

Course-Section:	ART 620 1			Term - Fall 2011									Enro	llment:	8
Title:	Hist I&D Arts											Q	uestion	naires:	8
Instructor:	Mahoney, James W														
					Fre	quene	cies		Ins	tructor	Course	Org	UMBC	Level	Sect
	Questions	NR	NA	1	2	3	4	5	Mean	Rank	Mean	Mean	Mean	Mean	Mean
	Discussion														
4. Were special technique	les successful	1	4	0	0	0	1	2	4.67	135/889	4.67	3.90	4.02	4.06	4.67

Credits Ea	arned	Cum. GP/	4	Expected	Grades	Reasons		Туре		Majors			
00-27	1	0.00-0.99	1	А	6	Required for Majors	7	Graduate	4	Major	0		
28-55	0	1.00-1.99	0	В	1								
56-83	0	2.00-2.99	0	С	0	General	0	Under-grad	4	Non-major	8		
84-150	0	3.00-3.49	0	D	0								
Grad.	4	3.50-4.00	1	F	0	Electives	1	**** - Means the	**** - Means there are not enough responses				
				Р	0			to be significant					
				I	0	Other	0						
				?	0								

Course-Section: ART 798 1				Term	ı - Fal	<mark>l 201</mark> :	1						Enro	llment:	5
Title: Graduate Thesis												Q	uestion	naires:	3
Instructor:	Instructor: McGough, Laura														
				Fre	quen	cies		In	structor	Course	Org	UMBC	Level	Sect	
	Questions	NR	NA	1	2	3	4	5	Mean	Rank	Mean	Mean	Mean	Mean	Mean
	General														
1. Did you gain new insi	ghts,skills from this course	0	0	0	0	0	0	3	5.00	1/1520	5.00	4.32	4.31	4.39	5.00
2. Did the instructor ma	ke clear the expected goals	0	0	0	0	0	0	3	5.00	1/1520	5.00	4.23	4.27	4.28	5.00
4. Did other evaluations	reflect the expected goals	0	0	0	0	0	0	3	5.00	1/1483	5.00	4.21	4.23	4.25	5.00
5. Did assigned readings	s contribute to what you learned	0	0	0	0	0	0	3	5.00	1/1417	5.00	3.73	4.08	4.13	5.00
6. Did written assignme	nts contribute to what you learned	0	0	0	0	0	0	3	5.00	1/1405	5.00	3.63	4.12	4.24	5.00
7. Was the grading system	em clearly explained	0	0	0	0	0	0	3	5.00	1/1504	5.00	3.89	4.16	4.21	5.00
8. How many times was	class cancelled	0	0	0	0	0	1	2	4.67	956/1519	4.67	4.57	4.70	4.77	4.67
9. How would you grade	e the overall teaching effectiveness	0	0	0	0	0	1	2	4.67	217/1495	4.67	4.09	4.11	4.20	4.67
	Lecture														
1. Were the instructor's	lectures well prepared	0	0	0	0	0	0	3	5.00	1/1459	5.00	4.41	4.47	4.48	5.00
2. Did the instructor see	m interested in the subject	0	0	0	0	0	0	3	5.00	1/1460	5.00	4.78	4.74	4.77	5.00
3. Was lecture material	presented and explained clearly	0	0	0	0	0	0	3	5.00	1/1455	5.00	4.31	4.32	4.31	5.00
4. Did the lectures contr	ibute to what you learned	0	0	0	0	0	0	3	5.00	1/1456	5.00	4.29	4.34	4.32	5.00
5. Did audiovisual techn	iques enhance your understanding	0	0	0	0	0	1	2	4.67	198/1316	4.67	4.40	4.03	3.86	4.67
	Discussion														
1. Did class discussions	contribute to what you learned	0	0	0	0	0	0	3	5.00	1/1243	5.00	4.09	4.17	4.23	5.00
2. Were all students act	. Were all students actively encouraged to participate				0	0	0	3	5.00	1/1241	5.00	4.35	4.33	4.39	5.00
3. Did the instructor end	0	0	0	0	0	0	3	5.00	1/1236	5.00	4.50	4.40	4.47	5.00	
4. Were special techniqu	0	0	0	0	0	0	3	5.00	1/889	5.00	3.90	4.02	4.06	5.00	
	Seminar														
1. Were assigned topics	relevant to the announced theme	0	0	0	0	0	0	3	5.00	1/67	5.00	5.00	4.60	4.62	5.00

Course-Section:	ART 798 1				- Fal	l 201	1						Enro	lment:	5
Title:											Q	uestion	naires:	3	
Instructor:	McGough, Laura														
				Fre	quene	cies		Ins	structor	Course	Org	UMBC	Level	Sect	
	NR	NA	1	2	3	4	5	Mean	Rank	Mean	Mean	Mean	Mean	Mean	
	Seminar														
2. Was the instructor ava	2. Was the instructor available for individual attention				0	0	0	3	5.00	1/66	5.00	4.85	4.55	4.62	5.00
3. Did research projects	3. Did research projects contribute to what you learned		0	0	0	0	0	3	5.00	1/62	5.00	4.77	4.54	4.59	5.00
4. Did presentations contribute to what you learned			0	0	0	0	0	3	5.00	1/68	5.00	4.94	4.59	4.62	5.00
5. Were criteria for grading made clear			0	0	0	0	0	3	5.00	1/66	5.00	4.49	4.20	4.26	5.00

Credits Earned		Cum. GP/	Cum. GPA		Grades	Reasons		Туре		Majors			
00-27	0	0.00-0.99	0	А	2	Required for Majors	3	Graduate	3	Major	0		
28-55	0	1.00-1.99	0	В	0								
56-83	0	2.00-2.99	0	С	0	General	0	Under-grad	0	Non-major	3		
84-150	0	3.00-3.49	0	D	0								
Grad.	3	3.50-4.00	1	F	0	Electives	0	**** - Means the	**** - Means there are not enough responses				
				Р	0			to be significant					
				I	0	Other	0						
				?	0								