Course-Section:	ECON 101 01			Term	ı - Fal	<mark>l 201</mark>	1						Enro	llment:	80
Title:	Prin Of Microeconomics											Q	uestion	naires:	40
Instructor:	Carpenter,Rober														
					Fre	quen	cies		In	structor	Course	Org	UMBC	Level	Sect
	Questions	NR	NA	1	2	3	4	5	Mean	Rank	Mean	Mean	Mean	Mean	Mean
	General														
1. Did you gain new insi	ghts,skills from this course	0	0	3	4	9	15	9	3.58	1376/1520	3.91	4.13	4.31	4.14	3.58
2. Did the instructor mal	ke clear the expected goals	0	0	1	4	10	11	14	3.83	1235/1520	3.94	4.17	4.27	4.20	3.83
3. Did the exam question	ns reflect the expected goals	1	0	2	8	8	9	12	3.54	1175/1291	3.98	4.27	4.33	4.24	3.54
4. Did other evaluations	reflect the expected goals	2	16	2	3	3	4	10	3.77	1198/1483	3.80	4.11	4.23	4.09	3.77
5. Did assigned readings	contribute to what you learned	1	3	2	4	6	11	13	3.81	1010/1417	4.01	4.02	4.08	4.02	3.81
6. Did written assignmer	nts contribute to what you learned	1	25	0	2	4	4	4	3.71	1093/1405	3.80	3.96	4.12	3.96	3.71
7. Was the grading syste	em clearly explained	1	0	4	5	3	13	14	3.72	1238/1504	3.77	4.23	4.16	4.13	3.72
8. How many times was	class cancelled	2	0	0	1	13	18	6	3.76	1501/1519	4.53	4.59	4.70	4.71	3.76
9. How would you grade	the overall teaching effectiveness	11	1	3	4	6	10	5	3.36	1341/1495	3.58	3.88	4.11	4.01	3.36
	Lecture														
1. Were the instructor's	lectures well prepared	2	0	1	3	8	6	20	4.08	1203/1459	4.24	4.43	4.47	4.40	4.08
2. Did the instructor see	m interested in the subject	2	0	0	0	7	6	25	4.47	1216/1460	4.60	4.70	4.74	4.68	4.47
3. Was lecture material	presented and explained clearly	2	0	1	6	5	9	17	3.92	1144/1455	3.85	4.17	4.32	4.26	3.92
4. Did the lectures contr	ibute to what you learned	2	0	2	6	4	10	16	3.84	1198/1456	3.99	4.22	4.34	4.26	3.84
5. Did audiovisual techni	iques enhance your understanding	2	9	1	3	1	9	15	4.17	611/1316	3.41	3.73	4.03	3.91	4.17
	Discussion		-		-		-	-							c
1. Did class discussions	contribute to what you learned	15	0	4	1	6	9	5	3.40	1092/1243	3.34	3.82	4.17	3.98	3.40
2. Were all students acti	vely encouraged to participate	18	0	3	2	3	5	9	3.68	1083/1241	3.39	4.04	4.33	4.14	3.68
3. Did the instructor enc	ourage fair and open discussion	16	0	1	2	5	3	13	4.04	935/1236	3.91	4.33	4.40	4.19	4.04
4. Were special techniqu	ies successful	16	18	1	0	2	0	3	3.67	****/889	3.41	3.74	4.02	3.89	****

Course-Section: ECON 101 01			Term	ı - Fal	l 201	1						Enro	llment:	80
Title: Prin Of Microeconomics											Q	uestion	naires:	40
Instructor: Carpenter,Rober														
				Fre	quen	cies		Ins	structor	Course	Org	UMBC	Level	Sect
Questions	NR	NA	1	2	3	4	5	Mean	Rank	Mean	Mean	Mean	Mean	Mean
Laboratory														
1. Did the lab increase understanding of the material	35	3	0	1	0	0	1	3.50	****/164	****	3.00	4.15	4.13	****
2. Were you provided with adequate background informat	ion 36	0	1	0	0	2	1	3.50	****/165	****	3.25	4.19	4.31	****
3. Were necessary materials available for lab activities	37	2	0	0	0	0	1	5.00	****/160	****	****	4.45	4.49	****
4. Did the lab instructor provide assistance	37	2	0	0	0	1	0	4.00	****/158	****	****	4.36	4.43	****
5. Were requirements for lab reports clearly specified	36	3	0	0	0	0	1	5.00	****/150	****	****	4.05	4.26	****
Seminar														
1. Were assigned topics relevant to the announced theme	39	0	0	0	1	0	0	3.00	****/67	****	****	4.60	4.51	****
4. Did presentations contribute to what you learned	39	0	1	0	0	0	0	1.00	****/68	****	****	4.59	4.43	****
Self Paced														
1. Did self-paced system contribute to what you learned	15	0	4	1	5	7	8	3.56	21/24	3.56	3.56	4.17	4.37	3.56
2. Did study questions make clear the expected goal	15	1	2	4	5	6	7	3.50	14/15	3.50	3.50	4.17	4.22	3.50
3. Were your contacts with the instructor helpful	17	9	1	2	4	5	2	3.36	19/22	3.36	3.36	4.07	3.99	3.36
4. Was the feedback/tutoring by proctors helpful	17	9	3	1	5	3	2	3.00	13/15	3.00	3.00	4.06	4.14	3.00

Course-Section:	ECON 101 01			Term	- Fal	<mark>l 201</mark> :	L						Enro	llment:	80
Title:	Prin Of Microeconomics											Q	uestion	naires:	40
Instructor:	Carpenter,Rober														
					Fre	quen	cies		Ins	structor	Course	Org	UMBC	Level	Sect
	Questions	NR	NA	1	2	3	4	5	Mean	Rank	Mean	Mean	Mean	Mean	Mean
	Self Paced														
5. Were there enough pr	roctors for all the students	17	12	1	1	0	3	6	4.09	7/12	4.09	4.09	4.16	3.92	4.09

Credits E	arned	Cum. GP/	4	Expected	l Grades	Reasons		Туре		Majors	
00-27	9	0.00-0.99	1	А	3	Required for Majors	12	Graduate	0	Major	4
28-55	2	1.00-1.99	0	В	15						
56-83	2	2.00-2.99	1	С	11	General	11	Under-grad	40	Non-major	36
84-150	1	3.00-3.49	3	D	5						
Grad.	0	3.50-4.00	2	F	0	Electives	5	**** - Means th	ere are not	enough responses	
				Р	0			to be significan	ıt		
				I	0	Other	3				
				?	6						

Course-Section:	ECON 101 02			Term	ı - Fal	l 201	1						Enro	llment:	40
Title:	Prin Of Microeconomics											Q	uestion	naires:	29
Instructor:	Mitch,David F														
					Fre	quen	cies		In	structor	Course	Org	UMBC	Level	Sect
	Questions	NR	NA	1	2	3	4	5	Mean	Rank	Mean	Mean	Mean	Mean	Mean
	General														
1. Did you gain new insi	ghts,skills from this course	0	0	2	0	6	7	14	4.07	1082/1520	3.91	4.13	4.31	4.14	4.07
2. Did the instructor ma	ke clear the expected goals	0	0	0	1	7	11	10	4.03	1066/1520	3.94	4.17	4.27	4.20	4.03
3. Did the exam question	ns reflect the expected goals	0	0	0	1	4	11	13	4.24	823/1291	3.98	4.27	4.33	4.24	4.24
4. Did other evaluations	reflect the expected goals	0	7	0	1	4	6	11	4.23	831/1483	3.80	4.11	4.23	4.09	4.23
5. Did assigned readings	s contribute to what you learned	1	4	0	1	2	9	12	4.33	540/1417	4.01	4.02	4.08	4.02	4.33
6. Did written assignme	nts contribute to what you learned	0	6	0	1	4	4	14	4.35	565/1405	3.80	3.96	4.12	3.96	4.35
7. Was the grading syste	em clearly explained	1	2	1	3	7	5	10	3.77	1208/1504	3.77	4.23	4.16	4.13	3.77
8. How many times was	class cancelled	0	0	0	0	0	1	28	4.97	237/1519	4.53	4.59	4.70	4.71	4.97
9. How would you grade	e the overall teaching effectiveness	7	0	0	2	3	12	5	3.91	1022/1495	3.58	3.88	4.11	4.01	3.91
	Lecture														
1. Were the instructor's	lectures well prepared	0	0	1	1	4	9	14	4.17	1150/1459	4.24	4.43	4.47	4.40	4.17
2. Did the instructor see	m interested in the subject	0	0	1	0	1	3	24	4.69	1024/1460	4.60	4.70	4.74	4.68	4.69
3. Was lecture material	presented and explained clearly	1	0	2	0	5	11	10	3.96	1109/1455	3.85	4.17	4.32	4.26	3.96
4. Did the lectures contr	ibute to what you learned	0	0	2	0	4	7	16	4.21	991/1456	3.99	4.22	4.34	4.26	4.21
5. Did audiovisual techn	iques enhance your understanding	1	16	2	3	2	1	4	3.17	1184/1316	3.41	3.73	4.03	3.91	3.17
	Discussion						-								-
1. Did class discussions	contribute to what you learned	12	0	5	3	1	2	6	3.06	1183/1243	3.34	3.82	4.17	3.98	3.06
2. Were all students acti	ively encouraged to participate	12	0	2	3	2	4	6	3.53	1130/1241	3.39	4.04	4.33	4.14	3.53
3. Did the instructor end	ourage fair and open discussion	12	0	0	1	5	5	6	3.94	989/1236	3.91	4.33	4.40	4.19	3.94
4. Were special techniqu	ues successful	12	5	1	1	4	4	2	3.42	735/889	3.41	3.74	4.02	3.89	3.42

Course-Section: ECON 101 02			Term	ı - Fal	<mark>l 201</mark> :	1						Enro	llment:	40
Title: Prin Of Microeconomics											Q	uestion	naires:	29
Instructor: Mitch,David F														
				Fre	quen	cies		In	structor	Course	Org	UMBC	Level	Sect
Questions	NR	NA	1	2	3	4	5	Mean	Rank	Mean	Mean	Mean	Mean	Mean
Laboratory														
2. Were you provided with adequate background information	26	0	0	0	2	0	1	3.67	****/165	****	3.25	4.19	4.31	****
3. Were necessary materials available for lab activities	26	2	0	0	1	0	0	3.00	****/160	****	****	4.45	4.49	****
4. Did the lab instructor provide assistance	26	2	0	0	1	0	0	3.00	****/158	****	****	4.36	4.43	****
5. Were requirements for lab reports clearly specified	26	1	0	1	0	1	0	3.00	****/150	****	****	4.05	4.26	****
Seminar														
1. Were assigned topics relevant to the announced theme	26	2	0	1	0	0	0	2.00	****/67	****	****	4.60	4.51	****
2. Was the instructor available for individual attention	26	2	0	0	0	1	0	4.00	****/66	****	****	4.55	4.36	****
3. Did research projects contribute to what you learned	26	2	0	1	0	0	0	2.00	****/62	****	3.00	4.54	4.01	****
4. Did presentations contribute to what you learned	26	1	0	0	1	1	0	3.50	****/68	****	****	4.59	4.43	****
5. Were criteria for grading made clear	27	1	0	0	0	1	0	4.00	****/66	****	****	4.20	3.90	****
Field Work														
1. Did field experience contribute to what you learned	27	0	2	0	0	0	0	1.00	****/32	****	****	4.36	4.08	****
2. Did you clearly understand your evaluation criteria	27	0	1	0	1	0	0	2.00	****/31	****	****	4.15	3.67	****
3. Was the instructor available for consultation	27	1	0	0	0	0	1	5.00	****/23	****	****	4.48	****	****
Self Paced														
1. Did self-paced system contribute to what you learned	27	0	0	0	1	0	1	4.00	****/24	3.56	3.56	4.17	4.37	****
2. Did study questions make clear the expected goal	27	1	0	1	0	0	0	2.00	****/15	3.50	3.50	4.17	4.22	****

Course-Section:	ECON 101 02			Term	- Fall	201	L						Enro	llment:	40
Title:	Prin Of Microeconomics											Q	uestion	naires:	29
Instructor:	Mitch,David F														
					Fre	quen	cies		Ins	structor	Course	Org	UMBC	Level	Sect
	Questions	NR	NA	1	2	3	4	5	Mean	Rank	Mean	Mean	Mean	Mean	Mean
	Self Paced														
3. Were your contacts w	ith the instructor helpful	27	1	0	0	0	0	1	5.00	****/22	3.36	3.36	4.07	3.99	****

Credits E	arned	Cum. GP/	4	Expected	d Grades	Reasons		Туре		Majors	
00-27	6	0.00-0.99	0	А	11	Required for Majors	15	Graduate	0	Major	1
28-55	4	1.00-1.99	0	В	12						
56-83	1	2.00-2.99	3	С	3	General	9	Under-grad	29	Non-major	28
84-150	5	3.00-3.49	4	D	0						
Grad.	0	3.50-4.00	6	F	0	Electives	3	**** - Means th	ere are not	enough responses	
				Р	0			to be significar	t		
				I	0	Other	0				
				?	3						

Course-Section: E	ECON 101 03			Term	ı - Fal	<mark> 201</mark> :	L						Enro	lment:	38
Title: F	Prin Of Microeconomics											Q	uestion	naires:	34
Instructor: N	Mitch,David F														
					Fre	quen	cies		In	structor	Course	Org	UMBC	Level	Sect
(Questions	NR	NA	1	2	3	4	5	Mean	Rank	Mean	Mean	Mean	Mean	Mean
	General														
1. Did you gain new insigh	nts,skills from this course	1	0	2	4	4	17	6	3.64	1352/1520	3.91	4.13	4.31	4.14	3.64
2. Did the instructor make	e clear the expected goals	2	0	3	2	5	11	11	3.78	1258/1520	3.94	4.17	4.27	4.20	3.78
3. Did the exam questions	s reflect the expected goals	3	0	1	1	7	8	14	4.06	944/1291	3.98	4.27	4.33	4.24	4.06
4. Did other evaluations re	eflect the expected goals	2	3	1	3	5	10	10	3.86	1147/1483	3.80	4.11	4.23	4.09	3.86
5. Did assigned readings of	contribute to what you learned	3	3	0	0	5	14	9	4.14	709/1417	4.01	4.02	4.08	4.02	4.14
6. Did written assignments	s contribute to what you learned	3	3	1	1	6	8	12	4.04	828/1405	3.80	3.96	4.12	3.96	4.04
7. Was the grading system	n clearly explained	3	1	3	5	7	9	6	3.33	1379/1504	3.77	4.23	4.16	4.13	3.33
8. How many times was cl	lass cancelled	2	0	0	0	0	2	30	4.94	414/1519	4.53	4.59	4.70	4.71	4.94
9. How would you grade t	he overall teaching effectiveness	8	1	3	1	8	9	4	3.40	1321/1495	3.58	3.88	4.11	4.01	3.40
	Lecture														
1. Were the instructor's le	ctures well prepared	2	0	1	1	7	9	14	4.06	1207/1459	4.24	4.43	4.47	4.40	4.06
2. Did the instructor seem	interested in the subject	2	0	2	0	1	10	19	4.38	1283/1460	4.60	4.70	4.74	4.68	4.38
3. Was lecture material pr	esented and explained clearly	3	0	4	4	7	8	8	3.39	1349/1455	3.85	4.17	4.32	4.26	3.39
4. Did the lectures contrib	ute to what you learned	2	0	3	1	10	10	8	3.59	1288/1456	3.99	4.22	4.34	4.26	3.59
5. Did audiovisual techniq	ues enhance your understanding	2	16	4	2	5	3	2	2.81	1253/1316	3.41	3.73	4.03	3.91	2.81
D	Discussion														
1. Did class discussions co	ontribute to what you learned	17	0	3	1	5	4	4	3.29	1129/1243	3.34	3.82	4.17	3.98	3.29
2. Were all students active	ely encouraged to participate	17	0	3	1	6	3	4	3.24	1181/1241	3.39	4.04	4.33	4.14	3.24
3. Did the instructor encou	urage fair and open discussion	17	0	1	1	4	3	8	3.94	989/1236	3.91	4.33	4.40	4.19	3.94

Course-Section:	ECON 101 03			Term	- Fal	l 201:	L						Enro	llment:	38
Title:	Prin Of Microeconomics											Q	uestion	naires:	34
Instructor:	Mitch,David F														
					Fre	quen	cies		Ins	structor	Course	Org	UMBC	Level	Sect
	Questions	NR	NA	1	2	3	4	5	Mean	Rank	Mean	Mean	Mean	Mean	Mean
	Discussion														
4. Were special technique	es successful	16	9	1	0	4	2	2	3.44	726/889	3.41	3.74	4.02	3.89	3.44

Credits Ea	arned	Cum. GP/	4	Expected	Grades	Reasons		Туре		Majors	
00-27	4	0.00-0.99	0	А	10	Required for Majors	16	Graduate	0	Major	2
28-55	4	1.00-1.99	0	В	9						
56-83	1	2.00-2.99	2	С	7	General	14	Under-grad	34	Non-major	32
84-150	2	3.00-3.49	2	D	2						
Grad.	0	3.50-4.00	1	F	0	Electives	0	**** - Means the	ere are not	enough responses	
				Р	0			to be significan	t		
				I	0	Other	0				
				?	5						

Course-Section: ECON 101 04			Term	ı - Fal	<mark>l 201</mark> :	1						Enro	llment:	42
Title: Prin Of Microeconomics											Q	uestion	naires:	29
Instructor: McConnell,Virgi														
				Fre	quen	cies		Ins	structor	Course	Org	UMBC	Level	Sect
Questions	NR	NA	1	2	3	4	5	Mean	Rank	Mean	Mean	Mean	Mean	Mean
General														
1. Did you gain new insights, skills from this course	0	0	3	0	5	10	11	3.90	1223/1520	3.91	4.13	4.31	4.14	3.90
2. Did the instructor make clear the expected goals	0	0	0	4	7	10	8	3.76	1274/1520	3.94	4.17	4.27	4.20	3.76
3. Did the exam questions reflect the expected goals	0	0	1	5	5	8	10	3.72	1112/1291	3.98	4.27	4.33	4.24	3.72
4. Did other evaluations reflect the expected goals	0	10	1	3	6	5	4	3.42	1363/1483	3.80	4.11	4.23	4.09	3.42
5. Did assigned readings contribute to what you learned	0	1	1	2	4	9	12	4.04	785/1417	4.01	4.02	4.08	4.02	4.04
6. Did written assignments contribute to what you learned	0	15	0	5	5	2	2	3.07	1324/1405	3.80	3.96	4.12	3.96	3.07
7. Was the grading system clearly explained	0	0	1	8	3	11	6	3.45	1340/1504	3.77	4.23	4.16	4.13	3.45
8. How many times was class cancelled	1	1	0	0	0	2	25	4.93	473/1519	4.53	4.59	4.70	4.71	4.93
9. How would you grade the overall teaching effectiveness	4	0	1	2	10	9	3	3.44	1307/1495	3.58	3.88	4.11	4.01	3.44
Lecture														
1. Were the instructor's lectures well prepared	0	0	0	2	5	10	12	4.10	1192/1459	4.24	4.43	4.47	4.40	4.10
2. Did the instructor seem interested in the subject	0	0	0	1	3	6	19	4.48	1209/1460	4.60	4.70	4.74	4.68	4.48
3. Was lecture material presented and explained clearly	0	0	0	3	11	6	9	3.72	1253/1455	3.85	4.17	4.32	4.26	3.72
4. Did the lectures contribute to what you learned	0	0	3	2	5	8	11	3.76	1234/1456	3.99	4.22	4.34	4.26	3.76
5. Did audiovisual techniques enhance your understanding	1	20	3	1	0	2	2	2.88	1247/1316	3.41	3.73	4.03	3.91	2.88
Discussion														
1. Did class discussions contribute to what you learned	13	0	2	1	3	6	4	3.56	1036/1243	3.34	3.82	4.17	3.98	3.56
2. Were all students actively encouraged to participate	14	0	0	3	2	7	3	3.67	1090/1241	3.39	4.04	4.33	4.14	3.67
3. Did the instructor encourage fair and open discussion	13	0	0	3	2	4	7	3.94	996/1236	3.91	4.33	4.40	4.19	3.94

Course-Section:	ECON 101 04			Term	- Fall	201	L						Enro	llment:	42
Title:	Prin Of Microeconomics											Q	uestion	naires:	29
Instructor:	McConnell,Virgi														
					Free	quene	cies		Ins	tructor	Course	Org	UMBC	Level	Sect
	Questions	NR	NA	1	2	3	4	5	Mean	Rank	Mean	Mean	Mean	Mean	Mean
	Discussion														
4. Were special techniqu	es successful	13	7	1	3	3	1	1	2.78	863/889	3.41	3.74	4.02	3.89	2.78

Credits E	arned	Cum. GP/	4	Expected	Grades	Reasons		Туре		Majors	
00-27	3	0.00-0.99	0	А	9	Required for Majors	18	Graduate	0	Major	1
28-55	6	1.00-1.99	0	В	15						
56-83	3	2.00-2.99	4	С	4	General	3	Under-grad	29	Non-major	28
84-150	3	3.00-3.49	5	D	1						
Grad.	0	3.50-4.00	5	F	0	Electives	5	**** - Means th	ere are not	enough responses	
				Р	0			to be significan	t		
				I	0	Other	2				
				?	0						

Course-Section:	ECON 101 05			Term	ı - Fal	<mark>l 201</mark>	1						Enro	llment:	80
Title:	Prin Of Microeconomics											Q	uestion	naires:	33
Instructor:	Carroll,Kathlee														
					Fre	quen	cies		In	structor	Course	Org	UMBC	Level	Sect
	Questions	NR	NA	1	2	3	4	5	Mean	Rank	Mean	Mean	Mean	Mean	Mean
	General														
1. Did you gain new insi	ghts,skills from this course	1	0	1	1	5	8	17	4.22	964/1520	3.91	4.13	4.31	4.14	4.22
2. Did the instructor mal	ke clear the expected goals	1	0	0	4	6	8	14	4.00	1086/1520	3.94	4.17	4.27	4.20	4.00
3. Did the exam question	ns reflect the expected goals	1	0	0	3	8	4	17	4.09	929/1291	3.98	4.27	4.33	4.24	4.09
4. Did other evaluations	reflect the expected goals	1	10	0	1	4	7	10	4.18	874/1483	3.80	4.11	4.23	4.09	4.18
5. Did assigned readings	s contribute to what you learned	1	4	0	2	7	9	10	3.96	854/1417	4.01	4.02	4.08	4.02	3.96
6. Did written assignmer	nts contribute to what you learned	1	20	1	1	2	4	4	3.75	1071/1405	3.80	3.96	4.12	3.96	3.75
7. Was the grading system	em clearly explained	2	0	1	2	6	7	15	4.06	949/1504	3.77	4.23	4.16	4.13	4.06
8. How many times was	class cancelled	1	0	0	0	0	4	28	4.88	652/1519	4.53	4.59	4.70	4.71	4.88
9. How would you grade	e the overall teaching effectiveness	7	0	1	1	9	9	6	3.69	1181/1495	3.58	3.88	4.11	4.01	3.69
	Lecture														
1. Were the instructor's	lectures well prepared	1	0	0	0	2	8	22	4.63	680/1459	4.24	4.43	4.47	4.40	4.63
2. Did the instructor see	m interested in the subject	1	0	0	0	0	3	29	4.91	544/1460	4.60	4.70	4.74	4.68	4.91
3. Was lecture material	presented and explained clearly	2	0	1	3	8	6	13	3.87	1179/1455	3.85	4.17	4.32	4.26	3.87
4. Did the lectures contr	ibute to what you learned	1	0	0	6	5	6	15	3.94	1147/1456	3.99	4.22	4.34	4.26	3.94
5. Did audiovisual techni	iques enhance your understanding	1	15	2	1	8	2	4	3.29	1145/1316	3.41	3.73	4.03	3.91	3.29
	Discussion		-	-	-	-		-				_	-	-	
1. Did class discussions	contribute to what you learned	15	0	4	1	4	4	5	3.28	1135/1243	3.34	3.82	4.17	3.98	3.28
2. Were all students acti	vely encouraged to participate	15	0	2	3	5	2	6	3.39	1160/1241	3.39	4.04	4.33	4.14	3.39
3. Did the instructor enc	ourage fair and open discussion	15	0	2	2	0	5	9	3.94	989/1236	3.91	4.33	4.40	4.19	3.94
4. Were special techniqu	ies successful	15	12	2	0	1	1	2	3.17	****/889	3.41	3.74	4.02	3.89	****

Course-Section: ECON 101 05			Term	ı - Fal	l 201	1						Enro	llment:	80
Title: Prin Of Microeconomics											Q	uestion	naires:	33
Instructor: Carroll,Kathlee														
				Fre	quen	cies		Ins	structor	Course	Org	UMBC	Level	Sect
Questions	NR	NA	1	2	3	4	5	Mean	Rank	Mean	Mean	Mean	Mean	Mean
Laboratory														
2. Were you provided with adequate background information	32	0	1	0	0	0	0	1.00	****/165	****	3.25	4.19	4.31	****
Seminar														
1. Were assigned topics relevant to the announced theme	29	2	0	0	0	2	0	4.00	****/67	****	****	4.60	4.51	****
Field Work														
1. Did field experience contribute to what you learned	31	0	0	1	0	0	1	3.50	****/32	****	****	4.36	4.08	****
2. Did you clearly understand your evaluation criteria	31	0	0	1	0	0	1	3.50	****/31	****	****	4.15	3.67	****
3. Was the instructor available for consultation	31	1	0	0	0	0	1	5.00	****/23	****	****	4.48	****	****
4. To what degree could you discuss your evaluations	31	1	0	0	0	0	1	5.00	****/27	****	****	4.23	5.00	****
5. Did conferences help you carry out field activities	31	1	0	0	0	0	1	5.00	****/20	****	****	4.23	****	****
Self Paced														
1. Did self-paced system contribute to what you learned	31	0	0	0	0	1	1	4.50	****/24	3.56	3.56	4.17	4.37	****
2. Did study questions make clear the expected goal	31	0	0	0	0	1	1	4.50	****/15	3.50	3.50	4.17	4.22	****

Course-Section:	ECON 101 05			Term	- Fall	l 201	1						Enro	llment:	80
Title:	Prin Of Microeconomics											Q	uestion	naires:	33
Instructor:	Carroll,Kathlee														
					Fre	quen	cies		Ins	tructor	Course	Org	UMBC	Level	Sect
	Questions	NR	NA	1	2	3	4	5	Mean	Rank	Mean	Mean	Mean	Mean	Mean
	Self Paced														
3. Were your contacts w	ith the instructor helpful	31	1	0	0	0	0	1	5.00	****/22	3.36	3.36	4.07	3.99	****

Credits Ea	arned	Cum. GP/	4	Expected	l Grades	Reasons		Туре		Majors	
00-27	4	0.00-0.99	2	А	7	Required for Majors	7	Graduate	1	Major	3
28-55	1	1.00-1.99	0	В	6						
56-83	3	2.00-2.99	0	С	11	General	10	Under-grad	32	Non-major	30
84-150	1	3.00-3.49	2	D	1						
Grad.	1	3.50-4.00	3	F	0	Electives	2	**** - Means th	ere are not	enough responses	
				Р	0			to be significan	t		
				Ι	0	Other	5				
				?	8						

Course-Section:	ECON 101 07			Term	ı - Fal	<mark>l 201</mark> :	1						Enro	llment:	78
Title:	Prin Of Microeconomics											Q	uestion	naires:	46
Instructor:	Dickson,Lisa M														
					Fre	quen	cies		In	structor	Course	Org	UMBC	Level	Sect
	Questions	NR	NA	1	2	3	4	5	Mean	Rank	Mean	Mean	Mean	Mean	Mean
	General														
1. Did you gain new insi	ghts,skills from this course	1	0	1	2	10	13	19	4.04	1094/1520	3.91	4.13	4.31	4.14	4.04
2. Did the instructor ma	ke clear the expected goals	1	0	0	5	6	14	20	4.09	1034/1520	3.94	4.17	4.27	4.20	4.09
3. Did the exam questio	ns reflect the expected goals	1	0	1	2	11	13	18	4.00	974/1291	3.98	4.27	4.33	4.24	4.00
4. Did other evaluations	reflect the expected goals	2	3	3	5	7	11	15	3.73	1220/1483	3.80	4.11	4.23	4.09	3.73
5. Did assigned readings	s contribute to what you learned	1	6	0	2	7	7	23	4.31	570/1417	4.01	4.02	4.08	4.02	4.31
6. Did written assignmen	nts contribute to what you learned	1	1	1	5	10	15	13	3.77	1059/1405	3.80	3.96	4.12	3.96	3.77
7. Was the grading system	em clearly explained	1	0	0	3	9	13	20	4.11	904/1504	3.77	4.23	4.16	4.13	4.11
8. How many times was	class cancelled	1	1	0	0	1	35	8	4.16	1377/1519	4.53	4.59	4.70	4.71	4.16
9. How would you grade	e the overall teaching effectiveness	6	1	1	1	12	19	6	3.72	1166/1495	3.58	3.88	4.11	4.01	3.72
	Lecture														
1. Were the instructor's	lectures well prepared	3	0	0	5	4	14	20	4.14	1174/1459	4.24	4.43	4.47	4.40	4.14
2. Did the instructor see	m interested in the subject	3	0	0	2	1	8	32	4.63	1096/1460	4.60	4.70	4.74	4.68	4.63
3. Was lecture material	presented and explained clearly	3	0	2	5	6	9	21	3.98	1101/1455	3.85	4.17	4.32	4.26	3.98
4. Did the lectures contr	ibute to what you learned	3	0	5	2	2	8	26	4.12	1045/1456	3.99	4.22	4.34	4.26	4.12
5. Did audiovisual techn	iques enhance your understanding	2	19	5	5	4	3	8	3.16	1184/1316	3.41	3.73	4.03	3.91	3.16
	Discussion														
1. Did class discussions	contribute to what you learned	27	0	4	0	6	2	7	3.42	1085/1243	3.34	3.82	4.17	3.98	3.42
2. Were all students act	ively encouraged to participate	27	0	2	3	5	5	4	3.32	1168/1241	3.39	4.04	4.33	4.14	3.32
3. Did the instructor end	courage fair and open discussion	26	0	1	2	5	7	5	3.65	1095/1236	3.91	4.33	4.40	4.19	3.65
4. Were special techniqu	ues successful	27	11	2	2	1	3	0	2.63	****/889	3.41	3.74	4.02	3.89	****

Course-Section:	ECON 101 07			Term	- Fal	l 201	1						Enro	llment:	78
Title:	Prin Of Microeconomics											Q	uestion	naires:	46
Instructor:	Dickson,Lisa M														
					Fre	quen	cies		In	structor	Course	Org	UMBC	Level	Sect
	Questions	NR	NA	1	2	3	4	5	Mean	Rank	Mean	Mean	Mean	Mean	Mean
	Laboratory														
1. Did the lab increase u	nderstanding of the material	41	4	0	0	1	0	0	3.00	****/164	****	3.00	4.15	4.13	****
2. Were you provided wi	th adequate background information	43	0	0	1	1	1	0	3.00	****/165	****	3.25	4.19	4.31	****
3. Were necessary mater	rials available for lab activities	43	1	0	1	1	0	0	2.50	****/160	****	****	4.45	4.49	****
4. Did the lab instructor	provide assistance	43	1	0	0	2	0	0	3.00	****/158	****	****	4.36	4.43	****
5. Were requirements fo	r lab reports clearly specified	43	2	0	0	1	0	0	3.00	****/150	****	****	4.05	4.26	****
	Seminar														
1. Were assigned topics	relevant to the announced theme	43	1	0	0	1	0	1	4.00	****/67	****	****	4.60	4.51	****
2. Was the instructor ava	ailable for individual attention	44	0	0	0	0	1	1	4.50	****/66	****	****	4.55	4.36	****
3. Did research projects	contribute to what you learned	44	0	0	0	0	1	1	4.50	****/62	****	3.00	4.54	4.01	****
4. Did presentations con	tribute to what you learned	44	0	0	0	0	1	1	4.50	****/68	****	****	4.59	4.43	****
5. Were criteria for gradi	ing made clear	44	0	0	0	0	1	1	4.50	****/66	****	****	4.20	3.90	****
	Field Work														
1. Did field experience o	ontribute to what you learned	44	0	1	0	1	0	0	2.00	****/32	****	****	4.36	4.08	****
2. Did you clearly unders	stand your evaluation criteria	45	0	0	0	1	0	0	3.00	****/31	****	****	4.15	3.67	****
3. Was the instructor ava	ailable for consultation	45	0	0	0	1	0	0	3.00	****/23	****	****	4.48	****	****
4. To what degree could	you discuss your evaluations	45	0	0	0	1	0	0	3.00	****/27	****	****	4.23	5.00	****
5. Did conferences help	you carry out field activities	45	0	0	0	1	0	0	3.00	****/20	****	****	4.23	****	****
	Self Paced														
1. Did self-paced system	contribute to what you learned	44	0	0	1	0	1	0	3.00	****/24	3.56	3.56	4.17	4.37	****
2. Did study questions m	nake clear the expected goal	45	0	0	0	0	1	0	4.00	****/15	3.50	3.50	4.17	4.22	****
3. Were your contacts w	ith the instructor helpful	45	0	0	0	0	1	0	4.00	****/22	3.36	3.36	4.07	3.99	****

Run Date: 1/31/2012 11:41:16 AM

Course-Section:	ECON 101 07			Term	- Fall	l 201:	L						Enro	lment:	78
Title:	Prin Of Microeconomics							2				Q	uestion	naires:	46
Instructor:	Dickson,Lisa M														
					Fre	quen	cies		Ins	structor	Course	Org	UMBC	Level	Sect
	Questions	NR	NA	1	2	3	4	5	Mean	Rank	Mean	Mean	Mean	Mean	Mean
	Self Paced														
4. Was the feedback/tute	oring by proctors helpful	45	0	0	0	0	1	0	4.00	****/15	3.00	3.00	4.06	4.14	****
5. Were there enough pr	roctors for all the students	45	0	0	0	1	0	0	3.00	****/12	4.09	4.09	4.16	3.92	****

Credits Ea	arned	Cum. GP/	4	Expected	Grades	Reasons		Туре		Majors	
00-27	8	0.00-0.99	0	А	12	Required for Majors	28	Graduate	0	Major	0
28-55	6	1.00-1.99	1	В	15						
56-83	3	2.00-2.99	5	С	12	General	6	Under-grad	46	Non-major	46
84-150	1	3.00-3.49	5	D	2						
Grad.	0	3.50-4.00	4	F	0	Electives	4	**** - Means th	ere are not	enough responses	
				Р	0			to be significan	t		
				I	0	Other	4				
				?	5						

Course-Section:	ECON 101 08			Term	<mark>ı - Fal</mark>	<mark>l 201</mark> :	1						Enro	llment:	82
Title:	Prin Of Microeconomics											Q	uestion	naires:	38
Instructor:	Thomas,Mark														
					Fre	quen	cies		In	structor	Course	Org	UMBC	Level	Sect
	Questions	NR	NA	1	2	3	4	5	Mean	Rank	Mean	Mean	Mean	Mean	Mean
	General														
1. Did you gain new insi	ghts,skills from this course	0	0	1	4	5	14	14	3.95	1178/1520	3.91	4.13	4.31	4.14	3.95
2. Did the instructor ma	ke clear the expected goals	1	0	0	4	6	11	16	4.05	1054/1520	3.94	4.17	4.27	4.20	4.05
3. Did the exam question	ns reflect the expected goals	0	0	2	1	6	13	16	4.05	949/1291	3.98	4.27	4.33	4.24	4.05
4. Did other evaluations	reflect the expected goals	0	12	1	3	8	7	7	3.62	1276/1483	3.80	4.11	4.23	4.09	3.62
5. Did assigned readings	s contribute to what you learned	0	18	3	1	8	2	6	3.35	1245/1417	4.01	4.02	4.08	4.02	3.35
6. Did written assignmer	nts contribute to what you learned	0	27	1	2	3	2	3	3.36	1255/1405	3.80	3.96	4.12	3.96	3.36
7. Was the grading syste	em clearly explained	0	0	0	5	6	8	19	4.08	940/1504	3.77	4.23	4.16	4.13	4.08
8. How many times was	class cancelled	1	0	0	0	0	22	15	4.41	1214/1519	4.53	4.59	4.70	4.71	4.41
9. How would you grade	e the overall teaching effectiveness	6	0	0	0	13	13	6	3.78	1114/1495	3.58	3.88	4.11	4.01	3.78
	Lecture														
1. Were the instructor's	lectures well prepared	3	0	0	1	3	11	20	4.43	940/1459	4.24	4.43	4.47	4.40	4.43
2. Did the instructor see	m interested in the subject	4	0	0	0	2	9	23	4.62	1108/1460	4.60	4.70	4.74	4.68	4.62
3. Was lecture material	presented and explained clearly	4	0	1	1	8	9	15	4.06	1051/1455	3.85	4.17	4.32	4.26	4.06
4. Did the lectures contr	ibute to what you learned	4	0	0	1	6	11	16	4.24	963/1456	3.99	4.22	4.34	4.26	4.24
5. Did audiovisual techn	iques enhance your understanding	4	11	0	2	8	4	9	3.87	853/1316	3.41	3.73	4.03	3.91	3.87
	Discussion														
1. Did class discussions	contribute to what you learned	17	0	1	2	8	5	5	3.52	1052/1243	3.34	3.82	4.17	3.98	3.52
2. Were all students acti	vely encouraged to participate	17	0	1	3	10	4	3	3.24	1181/1241	3.39	4.04	4.33	4.14	3.24
3. Did the instructor end	ourage fair and open discussion	17	0	0	1	3	9	8	4.14	891/1236	3.91	4.33	4.40	4.19	4.14
4. Were special techniqu	ies successful	17	14	1	2	2	1	1	2.86	****/889	3.41	3.74	4.02	3.89	****

Course-Section: ECON 101 08			Term	- Fal	l 201	L						Enro	llment:	82
Title: Prin Of Microeconomics											Q	uestion	naires:	38
Instructor: Thomas, Mark														
				Fre	quene	cies		In	structor	Course	Org	UMBC	Level	Sect
Questions	NR	NA	1	2	3	4	5	Mean	Rank	Mean	Mean	Mean	Mean	Mean
Laboratory														
2. Were you provided with adequate background information	37	0	1	0	0	0	0	1.00	****/165	****	3.25	4.19	4.31	****
Field Work														
1. Did field experience contribute to what you learned	37	0	1	0	0	0	0	1.00	****/32	****	****	4.36	4.08	****
2. Did you clearly understand your evaluation criteria	37	0	0	0	1	0	0	3.00	****/31	****	****	4.15	3.67	****
Self Paced														
1. Did self-paced system contribute to what you learned	37	0	0	0	1	0	0	3.00	****/24	3.56	3.56	4.17	4.37	****
3. Were your contacts with the instructor helpful	37	0	0	0	0	0	1	5.00	****/22	3.36	3.36	4.07	3.99	****

Credits E	arned	Cum. GP/	4	Expected	l Grades	Reasons		Туре		Majors	
00-27	9	0.00-0.99	1	А	8	Required for Majors	18	Graduate	0	Major	3
28-55	4	1.00-1.99	0	В	16						
56-83	2	2.00-2.99	1	С	6	General	11	Under-grad	38	Non-major	35
84-150	2	3.00-3.49	3	D	1						
Grad.	0	3.50-4.00	1	F	0	Electives	2	**** - Means th	ere are not	enough responses	
				Р	0			to be significan	t		
				I	0	Other	2				
				?	7						

Course-Section:	ECON 101 11			Term	ı - Fal	<mark>l 201</mark>	1						Enro	llment:	77
Title:	Prin Of Microeconomics											Q	uestion	naires:	28
Instructor:	Thomas,Mark														
					Fre	quen	cies		In	structor	Course	Org	UMBC	Level	Sect
	Questions	NR	NA	1	2	3	4	5	Mean	Rank	Mean	Mean	Mean	Mean	Mean
	General														
1. Did you gain new insi	ghts,skills from this course	0	0	4	1	4	5	14	3.86	1247/1520	3.91	4.13	4.31	4.14	3.86
2. Did the instructor ma	ke clear the expected goals	0	0	1	2	5	9	11	3.96	1127/1520	3.94	4.17	4.27	4.20	3.96
3. Did the exam question	ns reflect the expected goals	0	0	1	1	2	13	11	4.14	894/1291	3.98	4.27	4.33	4.24	4.14
4. Did other evaluations	reflect the expected goals	0	7	1	3	6	4	7	3.62	1276/1483	3.80	4.11	4.23	4.09	3.62
5. Did assigned readings	s contribute to what you learned	1	11	0	1	2	7	6	4.13	726/1417	4.01	4.02	4.08	4.02	4.13
6. Did written assignmer	nts contribute to what you learned	1	16	0	0	1	5	5	4.36	545/1405	3.80	3.96	4.12	3.96	4.36
7. Was the grading syste	em clearly explained	1	0	2	3	6	7	9	3.67	1263/1504	3.77	4.23	4.16	4.13	3.67
8. How many times was	class cancelled	1	0	0	0	3	15	9	4.22	1335/1519	4.53	4.59	4.70	4.71	4.22
9. How would you grade	e the overall teaching effectiveness	10	0	1	3	6	5	3	3.33	1349/1495	3.58	3.88	4.11	4.01	3.33
	Lecture														
1. Were the instructor's	lectures well prepared	0	0	2	1	1	6	18	4.32	1037/1459	4.24	4.43	4.47	4.40	4.32
2. Did the instructor see	m interested in the subject	0	0	0	1	0	7	20	4.64	1072/1460	4.60	4.70	4.74	4.68	4.64
3. Was lecture material	presented and explained clearly	0	0	2	2	5	8	11	3.86	1191/1455	3.85	4.17	4.32	4.26	3.86
4. Did the lectures contr	ibute to what you learned	0	0	1	1	3	8	15	4.25	945/1456	3.99	4.22	4.34	4.26	4.25
5. Did audiovisual techn	iques enhance your understanding	0	6	1	1	5	6	9	3.95	779/1316	3.41	3.73	4.03	3.91	3.95
	Discussion				-		-							-	c
1. Did class discussions	contribute to what you learned	11	0	5	1	3	2	6	3.18	1164/1243	3.34	3.82	4.17	3.98	3.18
2. Were all students acti	ively encouraged to participate	11	0	5	2	2	3	5	3.06	1202/1241	3.39	4.04	4.33	4.14	3.06
3. Did the instructor end	courage fair and open discussion	11	0	4	0	2	3	8	3.65	1099/1236	3.91	4.33	4.40	4.19	3.65
4. Were special techniqu	ues successful	11	10	0	0	3	1	3	4.00	456/889	3.41	3.74	4.02	3.89	4.00

Course-Section: ECON 101 11			Term	ı - Fal	<mark>l 201</mark> :	1						Enro	llment:	77
Title: Prin Of Microeconomics											Q	uestion	naires:	28
Instructor: Thomas,Mark														
				Fre	quen	cies		Ins	structor	Course	Org	UMBC	Level	Sect
Questions	NR	NA	1	2	3	4	5	Mean	Rank	Mean	Mean	Mean	Mean	Mean
Laboratory														
1. Did the lab increase understanding of the material	27	0	1	0	0	0	0	1.00	****/164	****	3.00	4.15	4.13	****
2. Were you provided with adequate background information	27	0	0	0	1	0	0	3.00	****/165	****	3.25	4.19	4.31	****
3. Were necessary materials available for lab activities	27	0	0	0	0	0	1	5.00	****/160	****	****	4.45	4.49	****
5. Were requirements for lab reports clearly specified	27	0	0	0	0	0	1	5.00	****/150	****	****	4.05	4.26	****
Seminar														
4. Did presentations contribute to what you learned	27	0	1	0	0	0	0	1.00	****/68	****	****	4.59	4.43	****
Field Work														
1. Did field experience contribute to what you learned	27	0	1	0	0	0	0	1.00	****/32	****	****	4.36	4.08	****
2. Did you clearly understand your evaluation criteria	27	0	1	0	0	0	0	1.00	****/31	****	****	4.15	3.67	****
Self Paced														
1. Did self-paced system contribute to what you learned	27	0	1	0	0	0	0	1.00	****/24	3.56	3.56	4.17	4.37	****

Frequency Distribution

Credits E	arned	Cum. GP/	4	Expected G	irades	Reasons		Туре		Majors
00-27	2	0.00-0.99	0	А	8	Required for Majors	11	Graduate	0	Major
28-55	2	1.00-1.99	0	В	7					
56-83	0	2.00-2.99	1	С	5	General	7	Under-grad	28	Non-major
84-150	0	3.00-3.49	0	D	0					
Grad.	0	3.50-4.00	4	F	0	Electives	1	**** - Means the	ere are not	enough responses
				Р	0			to be significan	t	
				I	0	Other	0			
				?	7					

2

26

Course-Section: ECON 101Y 02				<u>Term</u>	- Fall	201	L						Enro	lment:	15
Title: Prin Of Microed	onomics											Q	uestion	naires:	11
Instructor: Oviawe,Lois															
					Fre	quen	cies		Ins	structor	Course	Org	UMBC	Level	Sect
Questions	N	IR	NA	1	2	3	4	5	Mean	Rank	Mean	Mean	Mean	Mean	Mean
General															
1. Did you gain new insights, skills from this	course (0	0	2	1	4	1	3	3.18	1486/1520	3.84	4.13	4.31	4.14	3.18
2. Did the instructor make clear the expected	d goals (0	0	1	1	2	0	7	4.00	1086/1520	4.19	4.17	4.27	4.20	4.00
3. Did the exam questions reflect the expect	ed goals (0	8	0	0	0	0	3	5.00	1/1291	4.38	4.27	4.33	4.24	5.00
4. Did other evaluations reflect the expected	l goals (0	5	0	1	1	0	4	4.17	895/1483	4.30	4.11	4.23	4.09	4.17
5. Did assigned readings contribute to what	you learned	1	7	0	0	1	0	2	4.33	540/1417	4.33	4.02	4.08	4.02	4.33
6. Did written assignments contribute to wh	at you learned	1	0	1	1	1	2	5	3.90	961/1405	4.14	3.96	4.12	3.96	3.90
7. Was the grading system clearly explained	1	1	2	0	0	2	1	5	4.38	606/1504	4.52	4.23	4.16	4.13	4.38
8. How many times was class cancelled	1	1	0	0	0	0	0	10	5.00	1/1519	4.94	4.59	4.70	4.71	5.00
9. How would you grade the overall teaching	g effectiveness	1	0	1	1	5	2	1	3.10	1408/1495	3.47	3.88	4.11	4.01	3.10
Lecture															
1. Were the instructor's lectures well prepar	ed 1	1	0	1	3	1	2	3	3.30	1414/1459	3.90	4.43	4.47	4.40	3.30
2. Did the instructor seem interested in the	subject	1	0	1	0	3	3	3	3.70	1440/1460	3.85	4.70	4.74	4.68	3.70
3. Was lecture material presented and expla	ined clearly	1	0	1	0	3	2	4	3.80	1220/1455	4.09	4.17	4.32	4.26	3.80
4. Did the lectures contribute to what you le	arned	1	0	1	1	1	3	4	3.80	1217/1456	3.96	4.22	4.34	4.26	3.80
5. Did audiovisual techniques enhance your	understanding (0	7	0	0	1	0	3	4.50	312/1316	4.58	3.73	4.03	3.91	4.50
Discussion															-
1. Did class discussions contribute to what y	ou learned (0	0	3	1	2	2	3	3.09	1179/1243	3.90	3.82	4.17	3.98	3.09
2. Were all students actively encouraged to	participate (0	0	0	0	0	1	10	4.91	167/1241	4.95	4.04	4.33	4.14	4.91
3. Did the instructor encourage fair and ope	n discussion (0	0	0	0	1	3	7	4.55	615/1236	4.77	4.33	4.40	4.19	4.55

Course-Section:	ECON 101Y 02			Term	- Fall	l 201:	L						Enro	llment:	15
Title:	Prin Of Microeconomics											Q	uestion	naires:	11
Instructor:	Oviawe,Lois														
					Fre	quen	cies		Ins	tructor	Course	Org	UMBC	Level	Sect
	Questions	NR	NA	1	2	3	4	5	Mean	Rank	Mean	Mean	Mean	Mean	Mean
	Discussion														
4. Were special technique	es successful	0	2	1	0	4	1	3	3.56	694/889	4.03	3.74	4.02	3.89	3.56

Credits E	arned	Cum. GP/	4	Expected	Grades	Reasons		Туре		Majors	
00-27	4	0.00-0.99	0	А	9	Required for Majors	3	Graduate	0	Major	2
28-55	3	1.00-1.99	0	В	1						
56-83	0	2.00-2.99	0	С	0	General	3	Under-grad	11	Non-major	9
84-150	0	3.00-3.49	0	D	0						
Grad.	0	3.50-4.00	2	F	0	Electives	0	**** - Means th	ere are not	enough responses	
				Р	0			to be significan	t		
				I	0	Other	4				
				?	1						

Course-Section: ECON 101Y 04			Term	ı - Fal	<mark>l 201</mark>	1						Enro	llment:	14
Title: Prin Of Microeconomics											Q	uestion	naires:	10
Instructor: Bryant,Katherin														
				Fre	quen	cies		Ins	structor	Course	Org	UMBC	Level	Sect
Questions	NR	NA	1	2	3	4	5	Mean	Rank	Mean	Mean	Mean	Mean	Mean
General														
1. Did you gain new insights, skills from this course	2	0	0	0	0	4	4	4.50	607/1520	3.84	4.13	4.31	4.14	4.50
2. Did the instructor make clear the expected goals	2	0	0	0	1	3	4	4.38	760/1520	4.19	4.17	4.27	4.20	4.38
3. Did the exam questions reflect the expected goals	2	4	0	0	2	1	1	3.75	1099/1291	4.38	4.27	4.33	4.24	3.75
4. Did other evaluations reflect the expected goals	2	1	0	0	1	2	4	4.43	607/1483	4.30	4.11	4.23	4.09	4.43
5. Did assigned readings contribute to what you learned	2	5	0	0	1	0	2	4.33	540/1417	4.33	4.02	4.08	4.02	4.33
6. Did written assignments contribute to what you learned	2	0	0	0	2	1	5	4.38	535/1405	4.14	3.96	4.12	3.96	4.38
7. Was the grading system clearly explained	2	2	0	0	0	2	4	4.67	272/1504	4.52	4.23	4.16	4.13	4.67
8. How many times was class cancelled	2	0	0	0	0	1	7	4.88	652/1519	4.94	4.59	4.70	4.71	4.88
9. How would you grade the overall teaching effectiveness	4	0	0	0	1	5	0	3.83	1075/1495	3.47	3.88	4.11	4.01	3.83
Lecture														
1. Were the instructor's lectures well prepared	2	0	0	0	1	2	5	4.50	833/1459	3.90	4.43	4.47	4.40	4.50
2. Did the instructor seem interested in the subject	2	0	0	0	3	2	3	4.00	1394/1460	3.85	4.70	4.74	4.68	4.00
3. Was lecture material presented and explained clearly	2	0	0	0	2	1	5	4.38	795/1455	4.09	4.17	4.32	4.26	4.38
4. Did the lectures contribute to what you learned	2	0	0	1	1	2	4	4.13	1039/1456	3.96	4.22	4.34	4.26	4.13
5. Did audiovisual techniques enhance your understanding	3	4	0	0	0	1	2	4.67	198/1316	4.58	3.73	4.03	3.91	4.67
Discussion														
1. Did class discussions contribute to what you learned	3	0	0	0	0	2	5	4.71	263/1243	3.90	3.82	4.17	3.98	4.71
2. Were all students actively encouraged to participate	3	0	0	0	0	0	7	5.00	1/1241	4.95	4.04	4.33	4.14	5.00
3. Did the instructor encourage fair and open discussion	3	0	0	0	0	0	7	5.00	1/1236	4.77	4.33	4.40	4.19	5.00

Course-Section:	ECON 101Y 04			Term	- Fal	<mark>l 201</mark> :	L						Enro	llment:	14
Title:	Prin Of Microeconomics											Q	uestion	naires:	10
Instructor:	Bryant, Katherin														
					Fre	quen	cies		Ins	tructor	Course	Org	UMBC	Level	Sect
	Questions	NR	NA	1	2	3	4	5	Mean	Rank	Mean	Mean	Mean	Mean	Mean
	Discussion														
4. Were special technique	es successful	3	3	0	0	1	0	3	4.50	186/889	4.03	3.74	4.02	3.89	4.50

Credits E	arned	Cum. GP/	4	Expected	Grades	Reasons		Туре		Majors	
00-27	3	0.00-0.99	0	А	4	Required for Majors	0	Graduate	0	Major	1
28-55	1	1.00-1.99	0	В	1						
56-83	0	2.00-2.99	0	С	0	General	2	Under-grad	10	Non-major	9
84-150	0	3.00-3.49	0	D	1						
Grad.	0	3.50-4.00	1	F	0	Electives	1	**** - Means th	ere are not	enough responses	
				Р	0			to be significan	t		
				I	0	Other	1				
				?	4						

Course-Section: ECON 102 01			Term	- Fal	<mark>l 201</mark>	1						Enro	llment:	39
Title: Prin Of Macroeconomics											Q	uestion	naires:	19
Instructor: Takacs,Wendy E														
				Fre	quen	cies		In	structor	Course	Org	UMBC	Level	Sect
Questions	NR	NA	1	2	3	4	5	Mean	Rank	Mean	Mean	Mean	Mean	Mean
General														
1. Did you gain new insights, skills from this course	0	0	3	4	2	6	4	3.21	1482/1520	3.92	4.13	4.31	4.14	3.21
2. Did the instructor make clear the expected goals	0	0	1	4	8	3	3	3.16	1451/1520	3.95	4.17	4.27	4.20	3.16
3. Did the exam questions reflect the expected goals	0	0	2	7	4	2	4	2.95	1269/1291	4.00	4.27	4.33	4.24	2.95
4. Did other evaluations reflect the expected goals	0	14	1	0	1	2	1	3.40	1371/1483	3.96	4.11	4.23	4.09	3.40
5. Did assigned readings contribute to what you learned	0	6	0	1	2	6	4	4.00	803/1417	4.06	4.02	4.08	4.02	4.00
6. Did written assignments contribute to what you learned	0	14	0	1	0	2	2	4.00	843/1405	3.95	3.96	4.12	3.96	4.00
7. Was the grading system clearly explained	1	0	1	2	4	4	7	3.78	1202/1504	4.16	4.23	4.16	4.13	3.78
8. How many times was class cancelled	0	0	0	0	0	2	17	4.89	612/1519	4.57	4.59	4.70	4.71	4.89
9. How would you grade the overall teaching effectiveness	5	0	1	4	3	6	0	3.00	1415/1495	3.77	3.88	4.11	4.01	3.00
Lecture														
1. Were the instructor's lectures well prepared	1	0	0	3	2	5	8	4.00	1230/1459	4.28	4.43	4.47	4.40	4.00
2. Did the instructor seem interested in the subject	1	0	0	0	0	3	15	4.83	727/1460	4.66	4.70	4.74	4.68	4.83
3. Was lecture material presented and explained clearly	1	0	1	3	3	6	5	3.61	1289/1455	4.04	4.17	4.32	4.26	3.61
4. Did the lectures contribute to what you learned	1	0	1	5	1	6	5	3.50	1311/1456	4.13	4.22	4.34	4.26	3.50
5. Did audiovisual techniques enhance your understanding	1	13	1	0	2	1	1	3.20	1172/1316	3.59	3.73	4.03	3.91	3.20
Discussion					-	-								
1. Did class discussions contribute to what you learned	8	0	0	2	3	2	4	3.73	952/1243	4.10	3.82	4.17	3.98	3.73
2. Were all students actively encouraged to participate	8	0	0	1	5	2	3	3.64	1100/1241	3.95	4.04	4.33	4.14	3.64
3. Did the instructor encourage fair and open discussion	8	0	0	1	2	4	4	4.00	947/1236	4.36	4.33	4.40	4.19	4.00

Course-Section:	ECON 102 01			Term	- Fal	<mark>l 201</mark> :	L						Enro	llment:	39
Title:	Prin Of Macroeconomics							2				Q	uestion	naires:	19
Instructor:	Takacs, Wendy E														
					Fre	quene	cies		Ins	structor	Course	Org	UMBC	Level	Sect
	Questions	NR	NA	1	2	3	4	5	Mean	Rank	Mean	Mean	Mean	Mean	Mean
	Discussion														
4. Were special techniqu	es successful	8	7	0	2	0	1	1	3.25	****/889	3.78	3.74	4.02	3.89	****

Credits E	arned	Cum. GP/	4	Expected	Grades	Reasons		Туре		Majors	
00-27	2	0.00-0.99	1	А	2	Required for Majors	5	Graduate	0	Major	0
28-55	3	1.00-1.99	0	В	4						
56-83	3	2.00-2.99	1	С	9	General	7	Under-grad	19	Non-major	19
84-150	1	3.00-3.49	3	D	1						
Grad.	0	3.50-4.00	2	F	0	Electives	3	**** - Means the	ere are not	enough responses	
				Р	0			to be significan	t		
				I	0	Other	2				
				?	2						

Course-Section:	ECON 102 02			Term	- Fal	<mark>l 201</mark>	1						Enro	llment:	42
Title:	Prin Of Macroeconomics											Q	uestion	naires:	23
Instructor:	Dasgupta,Nandit														
					Fre	quen	cies		In	structor	Course	Org	UMBC	Level	Sect
	Questions	NR	NA	1	2	3	4	5	Mean	Rank	Mean	Mean	Mean	Mean	Mean
	General														
1. Did you gain new insi	ghts,skills from this course	0	0	1	0	0	5	17	4.61	479/1520	3.92	4.13	4.31	4.14	4.61
2. Did the instructor mal	ke clear the expected goals	0	0	0	1	0	7	15	4.57	499/1520	3.95	4.17	4.27	4.20	4.57
3. Did the exam question	ns reflect the expected goals	0	0	0	0	2	4	17	4.65	395/1291	4.00	4.27	4.33	4.24	4.65
4. Did other evaluations	reflect the expected goals	0	9	1	0	2	3	8	4.21	842/1483	3.96	4.11	4.23	4.09	4.21
5. Did assigned readings	Did assigned readings contribute to what you learned				0	3	7	10	4.35	521/1417	4.06	4.02	4.08	4.02	4.35
6. Did written assignmer	Did written assignments contribute to what you learned				0	4	2	4	4.00	843/1405	3.95	3.96	4.12	3.96	4.00
7. Was the grading syste	em clearly explained	0	0	0	0	1	7	15	4.61	331/1504	4.16	4.23	4.16	4.13	4.61
8. How many times was	class cancelled	0	0	0	0	2	19	2	4.00	1435/1519	4.57	4.59	4.70	4.71	4.00
9. How would you grade	the overall teaching effectiveness	4	0	0	0	1	6	12	4.58	288/1495	3.77	3.88	4.11	4.01	4.58
	Lecture														
1. Were the instructor's	lectures well prepared	1	0	1	0	0	3	18	4.68	584/1459	4.28	4.43	4.47	4.40	4.68
2. Did the instructor see	m interested in the subject	1	0	0	0	1	0	21	4.91	544/1460	4.66	4.70	4.74	4.68	4.91
3. Was lecture material	presented and explained clearly	2	0	1	0	0	5	15	4.57	558/1455	4.04	4.17	4.32	4.26	4.57
4. Did the lectures contr	ibute to what you learned	1	0	1	0	0	5	16	4.59	589/1456	4.13	4.22	4.34	4.26	4.59
5. Did audiovisual techni	iques enhance your understanding	4	11	3	1	2	1	1	2.50	1281/1316	3.59	3.73	4.03	3.91	2.50
	Discussion														
1. Did class discussions	contribute to what you learned	17	0	0	0	0	2	4	4.67	298/1243	4.10	3.82	4.17	3.98	4.67
2. Were all students acti	vely encouraged to participate	17	0	0	0	1	3	2	4.17	837/1241	3.95	4.04	4.33	4.14	4.17
3. Did the instructor end	ourage fair and open discussion	17	0	0	0	0	2	4	4.67	505/1236	4.36	4.33	4.40	4.19	4.67
4. Were special techniqu	ies successful	17	4	0	0	0	2	0	4.00	****/889	3.78	3.74	4.02	3.89	****

Course-Section: ECON 102 02			Term	- Fal	<mark>l 201</mark> :	1						Enro	llment:	42
Title: Prin Of Macroeconomics							2				Q	uestion	naires:	23
Instructor: Dasgupta,Nandit														
				Fre	quen	cies		In	structor	Course	Org	UMBC	Level	Sect
Questions	NR	NA	1	2	3	4	5	Mean	Rank	Mean	Mean	Mean	Mean	Mean
Laboratory														
2. Were you provided with adequate background information	22	0	1	0	0	0	0	1.00	****/165	****	3.25	4.19	4.31	****
Field Work														
1. Did field experience contribute to what you learned	22	0	1	0	0	0	0	1.00	****/32	****	****	4.36	4.08	****
2. Did you clearly understand your evaluation criteria	22	0	0	0	0	0	1	5.00	****/31	****	****	4.15	3.67	****
Self Paced														
1. Did self-paced system contribute to what you learned	22	0	0	0	0	0	1	5.00	****/24	****	3.56	4.17	4.37	****
2. Did study questions make clear the expected goal	22	0	0	0	0	0	1	5.00	****/15	****	3.50	4.17	4.22	****
4. Was the feedback/tutoring by proctors helpful	22	0	0	0	1	0	0	3.00	****/15	****	3.00	4.06	4.14	****

Credits Ea	arned	Cum. GP/	4	Expected	Grades	Reasons		Туре		Majors	
00-27	3	0.00-0.99	0	А	16	Required for Majors	11	Graduate	0	Major	1
28-55	3	1.00-1.99	0	В	3						
56-83	2	2.00-2.99	3	С	0	General	5	Under-grad	23	Non-major	22
84-150	1	3.00-3.49	1	D	0						
Grad.	0	3.50-4.00	5	F	0	Electives	2	**** - Means th	ere are not	enough responses	
				Р	0			to be significan	t		
				I	0	Other	2				
				?	4						

Course-Section:	ECON 102 03			Term	ı - Fal	l 201	1						Enro	llment:	34
Title:	Prin Of Macroeconomics											Q	uestion	naires:	22
Instructor:	Cinyabuguma, Mat														
					Fre	quen	cies		In	structor	Course	Org	UMBC	Level	Sect
	Questions	NR	NA	1	2	3	4	5	Mean	Rank	Mean	Mean	Mean	Mean	Mean
	General														
1. Did you gain new insi	ghts,skills from this course	1	0	1	1	6	9	4	3.67	1341/1520	3.92	4.13	4.31	4.14	3.67
2. Did the instructor mal	ke clear the expected goals	1	0	1	3	4	11	2	3.48	1385/1520	3.95	4.17	4.27	4.20	3.48
3. Did the exam question	ns reflect the expected goals	3	0	1	1	6	3	8	3.84	1060/1291	4.00	4.27	4.33	4.24	3.84
4. Did other evaluations	reflect the expected goals	2	2	0	5	3	6	4	3.50	1334/1483	3.96	4.11	4.23	4.09	3.50
5. Did assigned readings	Did assigned readings contribute to what you learned				1	2	10	5	3.75	1040/1417	4.06	4.02	4.08	4.02	3.75
6. Did written assignmer	Did written assignments contribute to what you learned				2	4	6	5	3.82	1026/1405	3.95	3.96	4.12	3.96	3.82
7. Was the grading system	em clearly explained	1	2	2	1	2	6	8	3.89	1109/1504	4.16	4.23	4.16	4.13	3.89
8. How many times was	class cancelled	2	1	0	0	1	8	10	4.47	1154/1519	4.57	4.59	4.70	4.71	4.47
9. How would you grade	the overall teaching effectiveness	7	0	1	2	5	7	0	3.20	1384/1495	3.77	3.88	4.11	4.01	3.20
	Lecture														
1. Were the instructor's	lectures well prepared	5	0	2	0	5	2	8	3.82	1316/1459	4.28	4.43	4.47	4.40	3.82
2. Did the instructor see	m interested in the subject	3	0	0	1	2	6	10	4.32	1313/1460	4.66	4.70	4.74	4.68	4.32
3. Was lecture material	presented and explained clearly	6	0	1	2	4	4	5	3.63	1286/1455	4.04	4.17	4.32	4.26	3.63
4. Did the lectures contr	ibute to what you learned	2	0	1	1	3	4	11	4.15	1021/1456	4.13	4.22	4.34	4.26	4.15
5. Did audiovisual techni	iques enhance your understanding	2	8	1	3	1	2	5	3.58	1026/1316	3.59	3.73	4.03	3.91	3.58
	Discussion		-	-	-		-							-	
1. Did class discussions	contribute to what you learned	7	0	0	0	4	3	8	4.27	617/1243	4.10	3.82	4.17	3.98	4.27
2. Were all students acti	vely encouraged to participate	7	0	0	1	2	7	5	4.07	898/1241	3.95	4.04	4.33	4.14	4.07
3. Did the instructor enc	ourage fair and open discussion	7	0	0	1	1	5	8	4.33	781/1236	4.36	4.33	4.40	4.19	4.33
4. Were special techniqu	ies successful	7	7	0	0	3	3	2	3.88	559/889	3.78	3.74	4.02	3.89	3.88

Course-Section:	ECON 102 03			Term	ı - Fal	<mark>l 201</mark>	1						Enro	llment:	34
Title:	Prin Of Macroeconomics											Q	uestion	naires:	22
Instructor:	Cinyabuguma, Mat														
					Fre	quen	cies		In	structor	Course	Org	UMBC	Level	Sect
	Questions	NR	NA	1	2	3	4	5	Mean	Rank	Mean	Mean	Mean	Mean	Mean
	Laboratory														
1. Did the lab increase u	nderstanding of the material	17	2	0	0	1	0	2	4.33	****/164	****	3.00	4.15	4.13	****
2. Were you provided wi	th adequate background information	18	0	3	0	0	0	1	2.00	****/165	****	3.25	4.19	4.31	****
3. Were necessary mater	rials available for lab activities	18	3	0	0	0	0	1	5.00	****/160	****	****	4.45	4.49	****
4. Did the lab instructor	provide assistance	18	3	0	0	0	0	1	5.00	****/158	****	****	4.36	4.43	****
5. Were requirements fo	r lab reports clearly specified	18	3	0	0	0	0	1	5.00	****/150	****	****	4.05	4.26	****
1. Were assigned topics	relevant to the announced theme	17	3	0	0	0	0	2	5.00	****/67	****	****	4.60	4.51	****
2. Was the instructor ava	ailable for individual attention	18	2	0	0	1	0	1	4.00	****/66	****	****	4.55	4.36	****
3. Did research projects	contribute to what you learned	18	2	0	0	1	0	1	4.00	****/62	****	3.00	4.54	4.01	****
4. Did presentations con	tribute to what you learned	18	2	0	0	1	0	1	4.00	****/68	****	****	4.59	4.43	****
5. Were criteria for gradi	ing made clear	18	2	0	0	0	1	1	4.50	****/66	****	****	4.20	3.90	****
	Field Work														
1. Did field experience co	ontribute to what you learned	19	0	0	0	2	0	1	3.67	****/32	****	****	4.36	4.08	****
2. Did you clearly unders	stand your evaluation criteria	19	0	0	1	0	0	2	4.00	****/31	****	****	4.15	3.67	****
3. Was the instructor ava	ailable for consultation	18	3	0	0	0	0	1	5.00	****/23	****	****	4.48	****	****
4. To what degree could	you discuss your evaluations	18	3	0	0	0	0	1	5.00	****/27	****	****	4.23	5.00	****
5. Did conferences help	you carry out field activities	18	3	0	0	0	0	1	5.00	****/20	****	****	4.23	****	****
	Self Paced														
1. Did self-paced system	contribute to what you learned	19	0	1	0	1	0	1	3.00	****/24	****	3.56	4.17	4.37	****
2. Did study questions m	nake clear the expected goal	19	2	0	0	0	0	1	5.00	****/15	****	3.50	4.17	4.22	****
3. Were your contacts w	ith the instructor helpful	18	3	0	0	0	0	1	5.00	****/22	****	3.36	4.07	3.99	****

Run Date: 1/31/2012 11:41:16 AM

Course-Section: ECON	102 03			Term	- Fall	201	L						Enro	llment:	34
Title: Prin O	f Macroeconomics											Q	uestion	naires:	22
Instructor: Cinyat	uguma,Mat														
					Fre	quene	cies		Ins	structor	Course	Org	UMBC	Level	Sect
Questi	ons	NR	NA	1	2	3	4	5	Mean	Rank	Mean	Mean	Mean	Mean	Mean
Self Pa	ced														
4. Was the feedback/tutoring by	proctors helpful	18	3	0	0	0	0	1	5.00	****/15	****	3.00	4.06	4.14	****
5. Were there enough proctors for	or all the students	18	3	0	0	0	0	1	5.00	****/12	****	4.09	4.16	3.92	****

Credits Ea	arned	Cum. GP/	4	Expected	Grades	Reasons		Туре		Majors	
00-27	2	0.00-0.99	1	А	5	Required for Majors	6	Graduate	0	Major	0
28-55	0	1.00-1.99	0	В	7						
56-83	1	2.00-2.99	1	С	3	General	4	Under-grad	22	Non-major	22
84-150	1	3.00-3.49	1	D	0						
Grad.	0	3.50-4.00	0	F	0	Electives	4	**** - Means the	ere are not	enough responses	
				Р	0			to be significan	t		
				I	0	Other	1				
				?	7						

Course-Section:	ECON 102 04			Term	<mark>ı - Fal</mark>	<mark>l 201</mark>	1						Enro	llment:	37
Title:	Prin Of Macroeconomics											Q	uestion	naires:	16
Instructor:	Kaikai,Alpha														
					Fre	quen	cies		In	structor	Course	Org	UMBC	Level	Sect
	Questions	NR	NA	1	2	3	4	5	Mean	Rank	Mean	Mean	Mean	Mean	Mean
	General														
1. Did you gain new insi	ghts,skills from this course	0	0	0	1	5	5	5	3.88	1235/1520	3.92	4.13	4.31	4.14	3.88
2. Did the instructor ma	ke clear the expected goals	0	0	1	0	5	6	4	3.75	1274/1520	3.95	4.17	4.27	4.20	3.75
3. Did the exam question	ns reflect the expected goals	0	0	1	0	3	7	5	3.94	1015/1291	4.00	4.27	4.33	4.24	3.94
4. Did other evaluations	reflect the expected goals	0	3	0	1	7	1	4	3.62	1276/1483	3.96	4.11	4.23	4.09	3.62
5. Did assigned readings	Did assigned readings contribute to what you learned				0	2	4	7	3.93	893/1417	4.06	4.02	4.08	4.02	3.93
6. Did written assignme	Did written assignments contribute to what you learned				1	1	2	4	3.78	1059/1405	3.95	3.96	4.12	3.96	3.78
7. Was the grading syste	em clearly explained	0	0	0	1	2	7	6	4.13	893/1504	4.16	4.23	4.16	4.13	4.13
8. How many times was	class cancelled	0	0	0	0	0	0	16	5.00	1/1519	4.57	4.59	4.70	4.71	5.00
9. How would you grade	e the overall teaching effectiveness	4	1	0	0	5	2	4	3.91	1022/1495	3.77	3.88	4.11	4.01	3.91
	Lecture														
1. Were the instructor's	lectures well prepared	0	0	0	0	1	7	8	4.44	926/1459	4.28	4.43	4.47	4.40	4.44
2. Did the instructor see	m interested in the subject	0	0	0	0	1	4	11	4.63	1096/1460	4.66	4.70	4.74	4.68	4.63
3. Was lecture material	presented and explained clearly	1	0	0	0	3	6	6	4.20	964/1455	4.04	4.17	4.32	4.26	4.20
4. Did the lectures contr	ibute to what you learned	2	0	0	1	1	6	6	4.21	981/1456	4.13	4.22	4.34	4.26	4.21
5. Did audiovisual techn	iques enhance your understanding	1	7	1	1	1	3	2	3.50	1057/1316	3.59	3.73	4.03	3.91	3.50
	Discussion		-		-	-	-								c
1. Did class discussions	contribute to what you learned	1	0	0	2	2	8	3	3.80	903/1243	4.10	3.82	4.17	3.98	3.80
2. Were all students acti	vely encouraged to participate	1	0	1	1	5	5	3	3.53	1127/1241	3.95	4.04	4.33	4.14	3.53
3. Did the instructor end	ourage fair and open discussion	1	0	0	2	2	5	6	4.00	947/1236	4.36	4.33	4.40	4.19	4.00
4. Were special techniqu	ies successful	1	11	1	1	1	1	0	2.50	876/889	3.78	3.74	4.02	3.89	2.50

	ECON 102 04			Term	ı - Fal	 201	1						Enro	llment:	37
Title:	Prin Of Macroeconomics											Q	uestion	naires:	16
Instructor:	Kaikai,Alpha														
					Fre	quen	cies		In	structor	Course	Org	UMBC	Level	Sect
	Questions	NR	NA	1	2	3	4	5	Mean	Rank	Mean	Mean	Mean	Mean	Mean
	Laboratory														
1. Did the lab increase ur	nderstanding of the material	13	1	0	0	1	1	0	3.50	****/164	****	3.00	4.15	4.13	****
2. Were you provided wit	th adequate background information	14	0	0	0	1	1	0	3.50	****/165	****	3.25	4.19	4.31	****
3. Were necessary mater	ials available for lab activities	14	1	0	0	0	1	0	4.00	****/160	****	****	4.45	4.49	****
4. Did the lab instructor p	provide assistance	14	0	0	1	0	1	0	3.00	****/158	****	****	4.36	4.43	****
5. Were requirements for	Were requirements for lab reports clearly specified Seminar				0	0	1	0	4.00	****/150	****	****	4.05	4.26	****
1. Were assigned topics r	relevant to the announced theme	14	0	0	0	0	1	1	4.50	****/67	****	****	4.60	4.51	****
2. Was the instructor ava	ilable for individual attention	14	0	0	1	0	0	1	3.50	****/66	****	****	4.55	4.36	****
3. Did research projects of	contribute to what you learned	14	0	0	1	0	0	1	3.50	****/62	****	3.00	4.54	4.01	****
4. Did presentations cont	ribute to what you learned	14	0	1	0	1	0	0	2.00	****/68	****	****	4.59	4.43	****
5. Were criteria for gradir	ng made clear	14	0	0	1	1	0	0	2.50	****/66	****	****	4.20	3.90	****
	Field Work														
1. Did field experience cc	ontribute to what you learned	14	0	1	0	1	0	0	2.00	****/32	****	****	4.36	4.08	****
2. Did you clearly unders	tand your evaluation criteria	14	0	1	0	1	0	0	2.00	****/31	****	****	4.15	3.67	****
3. Was the instructor ava	ilable for consultation	14	1	0	0	1	0	0	3.00	****/23	****	****	4.48	****	****
4. To what degree could	you discuss your evaluations	14	0	0	0	2	0	0	3.00	****/27	****	****	4.23	5.00	****
5. Did conferences help y	ou carry out field activities	14	1	0	0	1	0	0	3.00	****/20	****	****	4.23	****	****
	Self Paced														
1. Did self-paced system	contribute to what you learned	13	0	0	0	1	1	1	4.00	****/24	****	3.56	4.17	4.37	****
2. Did study questions m	ake clear the expected goal	13	1	0	1	0	0	1	3.50	****/15	****	3.50	4.17	4.22	****
3. Were your contacts wi	th the instructor helpful	13	0	0	1	1	0	1	3.33	****/22	****	3.36	4.07	3.99	****

Run Date: 1/31/2012 11:41:17 AM

Course-Section:	ECON 102 04			Term	- Fall	201 1	L						Enro	llment:	37
Title:	Prin Of Macroeconomics											Q	uestion	naires:	16
Instructor:	Kaikai,Alpha														
			Frequencies						Ins	structor	Course	Org	UMBC	Level	Sect
	Questions	NR					4	5	Mean	Rank	Mean	Mean	Mean	Mean	Mean
	Self Paced														
4. Was the feedback/tute	oring by proctors helpful	13	2	0	1	0	0	0	2.00	****/15	****	3.00	4.06	4.14	****
5. Were there enough pr	roctors for all the students	13	1	0	1	0	0	1	3.50	****/12	****	4.09	4.16	3.92	****

Credits Ea	arned	Cum. GP/	4	Expected	Grades	Reasons		Туре		Majors	
00-27	2	0.00-0.99	0	А	5	Required for Majors	5	Graduate	0	Major	0
28-55	0	1.00-1.99	0	В	3						
56-83	1	2.00-2.99	1	С	3	General	6	Under-grad	16	Non-major	16
84-150	0	3.00-3.49	0	D	0						
Grad.	0	3.50-4.00	1	F	0	Electives	2	**** - Means the	ere are not	enough responses	
				Р	0			to be significan	t		
				I	0	Other	1				
				?	3						

Course-Section: ECON 102 05				Term	- Fal	201	1						Enro	lment:	40
Title: Prin Of Macroeconomics												Q	uestion	naires:	24
Instructor: Falcon III,Haro															
				Fre	quen	cies		Ins	structor	Course	Org	UMBC	Level	Sect	
Questions		NR	NA	1	2	3	4	5	Mean	Rank	Mean	Mean	Mean	Mean	Mean
General															
1. Did you gain new insights, skills from this course		1	0	0	1	2	4	16	4.52	581/1520	3.92	4.13	4.31	4.14	4.52
2. Did the instructor make clear the expected goal	5	1	0	0	1	1	5	16	4.57	499/1520	3.95	4.17	4.27	4.20	4.57
3. Did the exam questions reflect the expected go	als	2	0	1	0	3	2	16	4.45	621/1291	4.00	4.27	4.33	4.24	4.45
4. Did other evaluations reflect the expected goals		1	4	1	0	2	6	10	4.26	789/1483	3.96	4.11	4.23	4.09	4.26
5. Did assigned readings contribute to what you le	arned	2	1	0	0	4	4	13	4.43	450/1417	4.06	4.02	4.08	4.02	4.43
6. Did written assignments contribute to what you	learned	2	2	0	0	3	8	9	4.30	605/1405	3.95	3.96	4.12	3.96	4.30
7. Was the grading system clearly explained		2	0	0	1	1	5	15	4.55	394/1504	4.16	4.23	4.16	4.13	4.55
8. How many times was class cancelled		2	0	0	0	0	0	22	5.00	1/1519	4.57	4.59	4.70	4.71	5.00
9. How would you grade the overall teaching effect	tiveness	7	0	0	0	3	7	7	4.24	684/1495	3.77	3.88	4.11	4.01	4.24
Lecture															
1. Were the instructor's lectures well prepared		2	0	1	1	0	5	15	4.45	900/1459	4.28	4.43	4.47	4.40	4.45
2. Did the instructor seem interested in the subject	t	1	0	0	0	0	1	22	4.96	272/1460	4.66	4.70	4.74	4.68	4.96
3. Was lecture material presented and explained c	early	2	0	0	1	2	4	15	4.50	637/1455	4.04	4.17	4.32	4.26	4.50
4. Did the lectures contribute to what you learned		1	0	0	1	2	2	18	4.61	579/1456	4.13	4.22	4.34	4.26	4.61
5. Did audiovisual techniques enhance your under	standing	3	7	1	1	3	3	6	3.86	859/1316	3.59	3.73	4.03	3.91	3.86
Discussion															
1. Did class discussions contribute to what you lea	rned	12	0	0	0	2	2	8	4.50	405/1243	4.10	3.82	4.17	3.98	4.50
2. Were all students actively encouraged to partici	oate	12	0	1	0	3	1	7	4.08	890/1241	3.95	4.04	4.33	4.14	4.08
3. Did the instructor encourage fair and open discu	ission	12	0	0	0	1	1	10	4.75	404/1236	4.36	4.33	4.40	4.19	4.75

Course-Section:	ECON 102 05			Term - Fall 2011									Enro	llment:	40
Title:	Prin Of Macroeconomics							2				Q	uestion	naires:	24
Instructor:	Falcon III,Haro														
					Fre	quen	cies		Ins	structor	Course	Org	UMBC	Level	Sect
	Questions	NR	NA	1	2	3	4	5	Mean	Rank	Mean	Mean	Mean	Mean	Mean
	Discussion														
4. Were special techniqu	es successful	12	6	0	0	2	0	4	4.33	292/889	3.78	3.74	4.02	3.89	4.33

Credits Earned		Cum. GPA		Expected Grades		Reasons	Туре		Majors		
00-27	2	0.00-0.99	0	А	6	Required for Majors	13	Graduate	1	Major	1
28-55	3	1.00-1.99	0	В	7						
56-83	4	2.00-2.99	3	С	4	General	3	Under-grad	23	Non-major	23
84-150	0	3.00-3.49	1	D	0						
Grad.	1	3.50-4.00	1	F	0	Electives	1	**** - Means the	ere are not	enough responses	
				Р	0			to be significan	t		
				I	0	Other	1				
				?	6						

Course-Section:	ECON 102 06			Term	ı - Fal	<mark>l 201</mark>	1						Enro	llment:	40
Title:	Prin Of Macroeconomics											Q	uestion	naires:	22
Instructor:	Coomber, William														
					Fre	quen	cies		In	structor	Course	Org	UMBC	Level	Sect
	Questions	NR	NA	1	2	3	4	5	Mean	Rank	Mean	Mean	Mean	Mean	Mean
	General														
1. Did you gain new insi	ghts,skills from this course	1	0	3	3	6	5	4	3.19	1485/1520	3.92	4.13	4.31	4.14	3.19
2. Did the instructor mal	ke clear the expected goals	1	0	1	5	5	2	8	3.52	1371/1520	3.95	4.17	4.27	4.20	3.52
3. Did the exam question	ns reflect the expected goals	1	0	1	2	5	3	10	3.90	1033/1291	4.00	4.27	4.33	4.24	3.90
4. Did other evaluations	reflect the expected goals	1	1	0	0	8	4	8	4.00	1010/1483	3.96	4.11	4.23	4.09	4.00
5. Did assigned readings	s contribute to what you learned	1	3	2	2	1	6	7	3.78	1028/1417	4.06	4.02	4.08	4.02	3.78
6. Did written assignmer	nts contribute to what you learned	2	0	3	1	3	5	8	3.70	1099/1405	3.95	3.96	4.12	3.96	3.70
7. Was the grading system	em clearly explained	2	0	2	2	7	2	7	3.50	1318/1504	4.16	4.23	4.16	4.13	3.50
8. How many times was	class cancelled	1	0	0	0	0	15	6	4.29	1293/1519	4.57	4.59	4.70	4.71	4.29
9. How would you grade	e the overall teaching effectiveness	7	0	2	4	5	3	1	2.80	1459/1495	3.77	3.88	4.11	4.01	2.80
	Lecture														
1. Were the instructor's	lectures well prepared	4	0	3	1	2	4	8	3.72	1345/1459	4.28	4.43	4.47	4.40	3.72
2. Did the instructor see	m interested in the subject	3	0	0	0	3	3	13	4.53	1180/1460	4.66	4.70	4.74	4.68	4.53
3. Was lecture material	presented and explained clearly	3	0	5	1	4	3	6	3.21	1375/1455	4.04	4.17	4.32	4.26	3.21
4. Did the lectures contr	ibute to what you learned	3	0	5	2	2	4	6	3.21	1379/1456	4.13	4.22	4.34	4.26	3.21
5. Did audiovisual techni	iques enhance your understanding	3	0	3	1	3	6	6	3.58	1030/1316	3.59	3.73	4.03	3.91	3.58
	Discussion						-								
1. Did class discussions	contribute to what you learned	11	0	1	0	1	4	5	4.09	743/1243	4.10	3.82	4.17	3.98	4.09
2. Were all students acti	vely encouraged to participate	12	0	1	0	3	1	5	3.90	989/1241	3.95	4.04	4.33	4.14	3.90
3. Did the instructor enc	ourage fair and open discussion	11	0	0	2	1	1	7	4.18	865/1236	4.36	4.33	4.40	4.19	4.18
4. Were special techniqu	ies successful	11	6	0	1	0	1	3	4.20	****/889	3.78	3.74	4.02	3.89	****

Course-Section:	ECON 102 06			Term	<mark>- Fal</mark>	l 201	L						Enro	llment:	40
Title:	Prin Of Macroeconomics											Q	uestion	naires:	22
Instructor:	Coomber,William														
					Fre	quen	cies		In	structor	Course	Org	UMBC	Level	Sect
	Questions	NR	NA	1	2	3	4	5	Mean	Rank	Mean	Mean	Mean	Mean	Mean
	Laboratory														
1. Did the lab increase u	nderstanding of the material	18	1	0	1	0	0	2	4.00	****/164	****	3.00	4.15	4.13	****
2. Were you provided wi	th adequate background information	20	0	0	0	1	0	1	4.00	****/165	****	3.25	4.19	4.31	****
3. Were necessary mater	rials available for lab activities	20	0	0	1	0	0	1	3.50	****/160	****	****	4.45	4.49	****
4. Did the lab instructor	provide assistance	20	0	0	0	1	0	1	4.00	****/158	****	****	4.36	4.43	****
5. Were requirements fo	r lab reports clearly specified	20	0	0	0	1	0	1	4.00	****/150	****	****	4.05	4.26	****
	Seminar														
1. Were assigned topics	relevant to the announced theme	20	0	0	0	1	0	1	4.00	****/67	****	****	4.60	4.51	****
2. Was the instructor ava	ailable for individual attention	20	0	0	0	1	0	1	4.00	****/66	****	****	4.55	4.36	****
3. Did research projects	contribute to what you learned	20	0	0	1	0	0	1	3.50	****/62	****	3.00	4.54	4.01	****
4. Did presentations con	tribute to what you learned	20	0	0	1	0	0	1	3.50	****/68	****	****	4.59	4.43	****
5. Were criteria for gradi	ng made clear	20	0	0	1	0	0	1	3.50	****/66	****	****	4.20	3.90	****
	Field Work														
1. Did field experience co	ontribute to what you learned	20	0	0	0	1	0	1	4.00	****/32	****	****	4.36	4.08	****
2. Did you clearly unders	stand your evaluation criteria	20	0	0	0	1	0	1	4.00	****/31	****	****	4.15	3.67	****
3. Was the instructor ava	ailable for consultation	20	0	0	1	0	0	1	3.50	****/23	****	****	4.48	****	****
4. To what degree could	you discuss your evaluations	20	0	0	0	1	0	1	4.00	****/27	****	****	4.23	5.00	****
5. Did conferences help	you carry out field activities	20	0	0	1	0	0	1	3.50	****/20	****	****	4.23	****	****
	Self Paced														
1. Did self-paced system	contribute to what you learned	20	0	0	0	1	0	1	4.00	****/24	****	3.56	4.17	4.37	****
2. Did study questions m	ake clear the expected goal	20	0	0	1	0	0	1	3.50	****/15	****	3.50	4.17	4.22	****
3. Were your contacts w	ith the instructor helpful	20	0	0	0	1	0	1	4.00	****/22	****	3.36	4.07	3.99	****

Run Date: 1/31/2012 11:41:17 AM

Course-Section:	ECON 102 06			Term	- Fall	l 201:	L						Enro	llment:	40
Title:	Prin Of Macroeconomics							2				Q	uestion	naires:	22
Instructor:	Coomber,William														
					Fre	quen	cies		Ins	structor	Course	Org	UMBC	Level	Sect
	Questions	NR	NA	1	2	3	4	5	Mean	Rank	Mean	Mean	Mean	Mean	Mean
	Self Paced														
4. Was the feedback/tute	oring by proctors helpful	20	0	0	0	1	0	1	4.00	****/15	****	3.00	4.06	4.14	****
5. Were there enough pr	roctors for all the students	20	0	0	1	0	0	1	3.50	****/12	****	4.09	4.16	3.92	****

Credits Ea	arned	Cum. GP/	4	Expected	Grades	Reasons		Туре		Majors	
00-27	3	0.00-0.99	1	А	8	Required for Majors	13	Graduate	0	Major	1
28-55	0	1.00-1.99	0	В	10						
56-83	1	2.00-2.99	2	С	1	General	3	Under-grad	22	Non-major	21
84-150	3	3.00-3.49	4	D	0						
Grad.	0	3.50-4.00	3	F	1	Electives	3	**** - Means the	ere are not	enough responses	
				Р	0			to be significan	t		
				I	0	Other	0				
				?	2						

Course-Section:	ECON 102 07			Term	ı - Fal	<mark>l 201</mark>	1						Enro	llment:	41
Title:	Prin Of Macroeconomics											Q	uestion	naires:	25
Instructor:	Kaikai,Alpha														
					Fre	quen	cies		In	structor	Course	Org	UMBC	Level	Sect
	Questions	NR	NA	1	2	3	4	5	Mean	Rank	Mean	Mean	Mean	Mean	Mean
	General														
1. Did you gain new insi	ghts,skills from this course	2	0	1	1	7	9	5	3.70	1330/1520	3.92	4.13	4.31	4.14	3.70
2. Did the instructor ma	ke clear the expected goals	2	0	0	2	4	8	9	4.04	1060/1520	3.95	4.17	4.27	4.20	4.04
3. Did the exam question	ns reflect the expected goals	2	0	1	4	3	9	6	3.65	1140/1291	4.00	4.27	4.33	4.24	3.65
4. Did other evaluations	reflect the expected goals	2	8	0	1	2	6	6	4.13	927/1483	3.96	4.11	4.23	4.09	4.13
5. Did assigned readings	s contribute to what you learned	2	1	1	2	3	6	10	4.00	803/1417	4.06	4.02	4.08	4.02	4.00
6. Did written assignme	nts contribute to what you learned	2	9	3	1	6	2	2	2.93	1354/1405	3.95	3.96	4.12	3.96	2.93
7. Was the grading syste	em clearly explained	2	1	0	1	4	7	10	4.18	825/1504	4.16	4.23	4.16	4.13	4.18
8. How many times was	class cancelled	2	0	0	0	0	0	23	5.00	1/1519	4.57	4.59	4.70	4.71	5.00
9. How would you grade	e the overall teaching effectiveness	7	1	0	0	2	8	7	4.29	616/1495	3.77	3.88	4.11	4.01	4.29
	Lecture														
1. Were the instructor's	lectures well prepared	4	0	0	0	2	2	17	4.71	534/1459	4.28	4.43	4.47	4.40	4.71
2. Did the instructor see	m interested in the subject	3	0	0	0	1	1	20	4.86	648/1460	4.66	4.70	4.74	4.68	4.86
3. Was lecture material	presented and explained clearly	3	0	0	0	3	8	11	4.36	807/1455	4.04	4.17	4.32	4.26	4.36
4. Did the lectures contr	ibute to what you learned	3	0	1	1	2	6	12	4.23	972/1456	4.13	4.22	4.34	4.26	4.23
5. Did audiovisual techn	iques enhance your understanding	4	13	0	2	2	0	4	3.75	927/1316	3.59	3.73	4.03	3.91	3.75
	Discussion							-							
1. Did class discussions	contribute to what you learned	9	0	2	0	3	3	8	3.94	824/1243	4.10	3.82	4.17	3.98	3.94
2. Were all students acti	ively encouraged to participate	9	0	0	0	2	4	10	4.50	564/1241	3.95	4.04	4.33	4.14	4.50
3. Did the instructor end	courage fair and open discussion	9	0	0	0	0	2	14	4.88	252/1236	4.36	4.33	4.40	4.19	4.88
4. Were special techniqu	ues successful	9	10	2	1	1	0	2	2.83	****/889	3.78	3.74	4.02	3.89	****

Course-Section:	ECON 102 07			Term	- Fal	l 201	1						Enro	llment:	41
Title:	Prin Of Macroeconomics											Q	uestion	naires:	25
Instructor:	Kaikai,Alpha														
					Fre	quen	cies		In	structor	Course	Org	UMBC	Level	Sect
	Questions	NR	NA	1	2	3	4	5	Mean	Rank	Mean	Mean	Mean	Mean	Mean
	Laboratory														
1. Did the lab increase u	nderstanding of the material	22	1	0	0	2	0	0	3.00	****/164	****	3.00	4.15	4.13	****
2. Were you provided wi	th adequate background information	22	0	0	0	3	0	0	3.00	****/165	****	3.25	4.19	4.31	****
3. Were necessary mate	rials available for lab activities	22	0	0	0	3	0	0	3.00	****/160	****	****	4.45	4.49	****
4. Did the lab instructor	provide assistance	22	2	0	0	1	0	0	3.00	****/158	****	****	4.36	4.43	****
5. Were requirements fo	r lab reports clearly specified	22	2	1	0	0	0	0	1.00	****/150	****	****	4.05	4.26	****
	Seminar														
1. Were assigned topics	relevant to the announced theme	22	0	0	0	3	0	0	3.00	****/67	****	****	4.60	4.51	****
2. Was the instructor ava	ailable for individual attention	22	2	1	0	0	0	0	1.00	****/66	****	****	4.55	4.36	****
3. Did research projects	contribute to what you learned	22	1	1	0	0	0	1	3.00	****/62	****	3.00	4.54	4.01	****
4. Did presentations con	tribute to what you learned	22	0	0	0	2	0	1	3.67	****/68	****	****	4.59	4.43	****
5. Were criteria for gradi	ing made clear	22	1	0	0	1	1	0	3.50	****/66	****	****	4.20	3.90	****
	Field Work														
1. Did field experience c	ontribute to what you learned	23	0	0	1	0	0	1	3.50	****/32	****	****	4.36	4.08	****
2. Did you clearly unders	stand your evaluation criteria	22	0	0	0	1	2	0	3.67	****/31	****	****	4.15	3.67	****
3. Was the instructor ava	ailable for consultation	22	0	1	0	0	1	1	3.33	****/23	****	****	4.48	****	****
4. To what degree could	you discuss your evaluations	22	0	1	0	0	1	1	3.33	****/27	****	****	4.23	5.00	****
5. Did conferences help	you carry out field activities	22	0	1	0	0	0	2	3.67	****/20	****	****	4.23	****	****
	Self Paced														
1. Did self-paced system	contribute to what you learned	22	0	0	0	0	2	1	4.33	****/24	****	3.56	4.17	4.37	****
2. Did study questions m	nake clear the expected goal	22	0	0	0	1	1	1	4.00	****/15	****	3.50	4.17	4.22	****
3. Were your contacts w	ith the instructor helpful	22	0	1	0	0	1	1	3.33	****/22	****	3.36	4.07	3.99	****

Run Date: 1/31/2012 11:41:17 AM

Course-Section:	ECON 102 07			Term	- Fall	l 201:	L						Enro	llment:	41
Title:	Prin Of Macroeconomics											Q	uestion	naires:	25
Instructor:	Kaikai,Alpha														
					Fre	quen	cies		Ins	structor	Course	Org	UMBC	Level	Sect
	Questions	NR	NA	1	2	3	4	5	Mean	Rank	Mean	Mean	Mean	Mean	Mean
	Self Paced														
4. Was the feedback/tute	oring by proctors helpful	22	1	0	0	0	0	2	5.00	****/15	****	3.00	4.06	4.14	****
5. Were there enough p	roctors for all the students	22	1	0	0	0	1	1	4.50	****/12	****	4.09	4.16	3.92	****

Credits Ea	arned	Cum. GP/	4	Expected	Grades	Reasons		Туре		Majors	
00-27	2	0.00-0.99	0	А	8	Required for Majors	10	Graduate	0	Major	3
28-55	2	1.00-1.99	0	В	7						
56-83	1	2.00-2.99	3	С	2	General	6	Under-grad	25	Non-major	22
84-150	3	3.00-3.49	0	D	1						
Grad.	0	3.50-4.00	7	F	0	Electives	1	**** - Means the	ere are not	enough responses	
				Р	0			to be significan	t		
				I	0	Other	1				
				?	7						

Course-Section:	ECON 102 08			Term	ı - Fal	<mark>l 201</mark>	1						Enro	llment:	39
Title:	Prin Of Macroeconomics											Q	uestion	naires:	28
Instructor:	Dasgupta,Nandit														
					Fre	quen	cies		In	structor	Course	Org	UMBC	Level	Sect
	Questions	NR	NA	1	2	3	4	5	Mean	Rank	Mean	Mean	Mean	Mean	Mean
	General														
1. Did you gain new insi	ghts,skills from this course	1	0	0	0	4	4	19	4.56	543/1520	3.92	4.13	4.31	4.14	4.56
2. Did the instructor mal	ke clear the expected goals	1	0	0	0	2	5	20	4.67	360/1520	3.95	4.17	4.27	4.20	4.67
3. Did the exam question	ns reflect the expected goals	1	0	0	0	3	4	20	4.63	423/1291	4.00	4.27	4.33	4.24	4.63
4. Did other evaluations	reflect the expected goals	1	10	0	0	1	5	11	4.59	417/1483	3.96	4.11	4.23	4.09	4.59
5. Did assigned readings	contribute to what you learned	2	7	1	1	4	3	10	4.05	773/1417	4.06	4.02	4.08	4.02	4.05
6. Did written assignmer	nts contribute to what you learned	2	16	0	0	0	3	7	4.70	204/1405	3.95	3.96	4.12	3.96	4.70
7. Was the grading system	em clearly explained	2	0	0	0	3	2	21	4.69	242/1504	4.16	4.23	4.16	4.13	4.69
8. How many times was	class cancelled	2	0	0	0	4	17	5	4.04	1426/1519	4.57	4.59	4.70	4.71	4.04
9. How would you grade	the overall teaching effectiveness	6	3	1	0	1	6	11	4.37	532/1495	3.77	3.88	4.11	4.01	4.37
	Lecture														
1. Were the instructor's	lectures well prepared	3	0	0	0	1	5	19	4.72	516/1459	4.28	4.43	4.47	4.40	4.72
2. Did the instructor see	m interested in the subject	3	0	0	0	1	3	21	4.80	806/1460	4.66	4.70	4.74	4.68	4.80
3. Was lecture material	presented and explained clearly	3	0	0	0	2	4	19	4.68	425/1455	4.04	4.17	4.32	4.26	4.68
4. Did the lectures contr	ibute to what you learned	3	0	0	0	3	3	19	4.64	528/1456	4.13	4.22	4.34	4.26	4.64
5. Did audiovisual techni	ques enhance your understanding	3	16	0	0	1	2	6	4.56	272/1316	3.59	3.73	4.03	3.91	4.56
	Discussion					-		-							0
1. Did class discussions	contribute to what you learned	23	0	1	0	2	1	1	3.20	****/1243	4.10	3.82	4.17	3.98	****
2. Were all students acti	vely encouraged to participate	23	0	1	1	1	1	1	3.00	****/1241	3.95	4.04	4.33	4.14	****

Course-Section:	ECON 102 08			Term	- Fall	201	L						Enro	llment:	39
Title:	Prin Of Macroeconomics											Q	uestion	naires:	28
Instructor:	Dasgupta,Nandit														
					Fre	quen	cies		In	structor	Course	Org	UMBC	Level	Sect
	Questions	NR	NA	1	2	3	4	5	Mean	Rank	Mean	Mean	Mean	Mean	Mean
	Discussion														
3. Did the instructor enco	ourage fair and open discussion	23	0	1	1	0	2	1	3.20	****/1236	4.36	4.33	4.40	4.19	****

Credits Ea	arned	Cum. GP/	4	Expected	Grades	Reasons		Туре		Majors	
00-27	4	0.00-0.99	0	А	15	Required for Majors	10	Graduate	0	Major	0
28-55	2	1.00-1.99	1	В	8						
56-83	3	2.00-2.99	3	С	1	General	6	Under-grad	28	Non-major	28
84-150	1	3.00-3.49	2	D	0						
Grad.	0	3.50-4.00	3	F	0	Electives	4	**** - Means th	ere are not	enough responses	
				Р	0			to be significan	ıt		
				I	0	Other	2				
				?	4						

Course-Section:	ECON 102 09			Term	ı - Fal	l 201	1						Enro	llment:	35
Title:	Prin Of Macroeconomics											Q	uestion	naires:	15
Instructor:	Coomber, William														
					Fre	quen	cies		In	structor	Course	Org	UMBC	Level	Sect
	Questions	NR	NA	1	2	3	4	5	Mean	Rank	Mean	Mean	Mean	Mean	Mean
	General														
1. Did you gain new insi	ghts,skills from this course	1	0	1	1	1	6	5	3.93	1198/1520	3.92	4.13	4.31	4.14	3.93
2. Did the instructor mal	ke clear the expected goals	1	0	0	3	3	2	6	3.79	1258/1520	3.95	4.17	4.27	4.20	3.79
3. Did the exam question	ns reflect the expected goals	1	0	0	2	2	4	6	4.00	974/1291	4.00	4.27	4.33	4.24	4.00
4. Did other evaluations	reflect the expected goals	1	1	0	1	4	3	5	3.92	1101/1483	3.96	4.11	4.23	4.09	3.92
5. Did assigned readings	s contribute to what you learned	1	0	0	0	3	4	7	4.29	587/1417	4.06	4.02	4.08	4.02	4.29
6. Did written assignmer	nts contribute to what you learned	1	1	0	1	1	4	7	4.31	605/1405	3.95	3.96	4.12	3.96	4.31
7. Was the grading syste	em clearly explained	1	0	1	1	1	3	8	4.14	870/1504	4.16	4.23	4.16	4.13	4.14
8. How many times was	class cancelled	1	0	0	0	0	8	6	4.43	1197/1519	4.57	4.59	4.70	4.71	4.43
9. How would you grade	the overall teaching effectiveness	3	0	1	2	3	2	4	3.50	1288/1495	3.77	3.88	4.11	4.01	3.50
	Lecture														
1. Were the instructor's	lectures well prepared	1	0	0	1	4	3	6	4.00	1230/1459	4.28	4.43	4.47	4.40	4.00
2. Did the instructor see	m interested in the subject	1	0	1	1	2	2	8	4.07	1381/1460	4.66	4.70	4.74	4.68	4.07
3. Was lecture material	presented and explained clearly	1	0	1	3	2	2	6	3.64	1280/1455	4.04	4.17	4.32	4.26	3.64
4. Did the lectures contr	ibute to what you learned	1	0	0	2	2	3	7	4.07	1064/1456	4.13	4.22	4.34	4.26	4.07
5. Did audiovisual techni	iques enhance your understanding	1	0	1	2	2	3	6	3.79	904/1316	3.59	3.73	4.03	3.91	3.79
	Discussion														-
1. Did class discussions	contribute to what you learned	6	0	1	1	0	4	3	3.78	921/1243	4.10	3.82	4.17	3.98	3.78
2. Were all students acti	vely encouraged to participate	5	0	1	2	1	1	5	3.70	1077/1241	3.95	4.04	4.33	4.14	3.70
3. Did the instructor end	ourage fair and open discussion	5	0	0	1	2	2	5	4.10	918/1236	4.36	4.33	4.40	4.19	4.10
4. Were special techniqu	ies successful	5	3	0	0	1	2	4	4.43	241/889	3.78	3.74	4.02	3.89	4.43

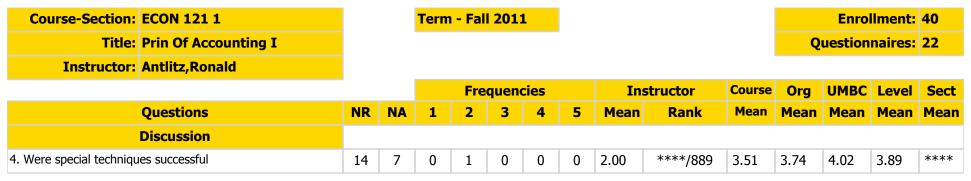
Course-Section:	ECON 102 09			Term	ı - Fal	<mark>l 201</mark> :	L						Enro	llment:	35
Title:	Prin Of Macroeconomics											Q	uestion	naires:	15
Instructor:	Coomber,William														
					Fre	quen	cies		In	structor	Course	Org	UMBC	Level	Sect
	Questions	NR	NA	1	2	3	4	5	Mean	Rank	Mean	Mean	Mean	Mean	Mean
	Laboratory														
1. Did the lab increase u	nderstanding of the material	13	0	0	0	0	1	1	4.50	****/164	****	3.00	4.15	4.13	****
2. Were you provided wi	th adequate background information	13	0	0	0	0	1	1	4.50	****/165	****	3.25	4.19	4.31	****
3. Were necessary mater	rials available for lab activities	14	0	0	0	0	0	1	5.00	****/160	****	****	4.45	4.49	****
4. Did the lab instructor	provide assistance	14	0	0	0	0	0	1	5.00	****/158	****	****	4.36	4.43	****
5. Were requirements fo	r lab reports clearly specified	14	0	0	0	0	0	1	5.00	****/150	****	****	4.05	4.26	****
	Seminar														
1. Were assigned topics	relevant to the announced theme	13	0	0	0	0	1	1	4.50	****/67	****	****	4.60	4.51	****
2. Was the instructor ava	ailable for individual attention	13	0	0	0	0	1	1	4.50	****/66	****	****	4.55	4.36	****
3. Did research projects	contribute to what you learned	14	0	0	0	0	0	1	5.00	****/62	****	3.00	4.54	4.01	****
4. Did presentations con	tribute to what you learned	14	0	0	0	0	0	1	5.00	****/68	****	****	4.59	4.43	****
5. Were criteria for gradi	ng made clear	14	0	0	0	0	0	1	5.00	****/66	****	****	4.20	3.90	****
	Field Work														
1. Did field experience co	ontribute to what you learned	13	0	0	0	0	1	1	4.50	****/32	****	****	4.36	4.08	****
2. Did you clearly unders	stand your evaluation criteria	13	0	0	0	0	1	1	4.50	****/31	****	****	4.15	3.67	****
3. Was the instructor ava	ailable for consultation	14	0	0	0	0	0	1	5.00	****/23	****	****	4.48	****	****
4. To what degree could	you discuss your evaluations	14	0	0	0	0	0	1	5.00	****/27	****	****	4.23	5.00	****
5. Did conferences help	you carry out field activities	14	0	0	0	0	0	1	5.00	****/20	****	****	4.23	****	****
	Self Paced														
1. Did self-paced system	contribute to what you learned	13	0	0	0	0	1	1	4.50	****/24	****	3.56	4.17	4.37	****
2. Did study questions m	ake clear the expected goal	13	0	0	0	0	1	1	4.50	****/15	****	3.50	4.17	4.22	****
3. Were your contacts w	ith the instructor helpful	14	0	0	0	0	0	1	5.00	****/22	****	3.36	4.07	3.99	****

Run Date: 1/31/2012 11:41:17 AM

Course-Section: ECC	ON 102 09			Term	- Fall	201	L						Enro	llment:	35
Title: Prin	n Of Macroeconomics											Q	uestion	naires:	15
Instructor: Coc	omber,William														
					Fre	quenc	cies		Ins	structor	Course	Org	UMBC	Level	Sect
Que	estions	NR	NA	1	2	3	4	5	Mean	Rank	Mean	Mean	Mean	Mean	Mean
Self	f Paced														
4. Was the feedback/tutoring) by proctors helpful	14	0	0	0	0	0	1	5.00	****/15	****	3.00	4.06	4.14	****
5. Were there enough procto	rs for all the students	14	0	0	0	0	0	1	5.00	****/12	****	4.09	4.16	3.92	****

Credits Ea	arned	Cum. GP/	4	Expected	Grades	Reasons		Туре		Majors	
00-27	3	0.00-0.99	1	А	6	Required for Majors	6	Graduate	0	Major	0
28-55	3	1.00-1.99	0	В	5						
56-83	0	2.00-2.99	1	С	1	General	4	Under-grad	15	Non-major	15
84-150	0	3.00-3.49	2	D	0						
Grad.	0	3.50-4.00	1	F	0	Electives	1	**** - Means the	ere are not	enough responses	
				Р	0			to be significan	t		
				I	0	Other	0				
				?	3						

Course-Section: ECON 121 1			Term	ı - Fal	<mark>l 201</mark> :	1						Enro	llment:	40
Title: Prin Of Accounting I											Q	uestion	naires:	22
Instructor: Antlitz,Ronald														
				Fre	quen	cies		Ins	structor	Course	Org	UMBC	Level	Sect
Questions	NR	NA	1	2	3	4	5	Mean	Rank	Mean	Mean	Mean	Mean	Mean
General														
1. Did you gain new insights, skills from this course	0	0	1	1	6	7	7	3.82	1271/1520	4.04	4.13	4.31	4.14	3.82
2. Did the instructor make clear the expected goals	0	0	1	0	12	4	5	3.55	1365/1520	4.13	4.17	4.27	4.20	3.55
3. Did the exam questions reflect the expected goals	0	0	1	3	4	5	9	3.82	1073/1291	4.16	4.27	4.33	4.24	3.82
4. Did other evaluations reflect the expected goals	0	10	0	4	4	2	2	3.17	1429/1483	3.90	4.11	4.23	4.09	3.17
5. Did assigned readings contribute to what you learned	0	2	0	0	4	7	9	4.25	614/1417	4.16	4.02	4.08	4.02	4.25
6. Did written assignments contribute to what you learned	0	14	0	0	5	1	2	3.63	1136/1405	4.01	3.96	4.12	3.96	3.63
7. Was the grading system clearly explained	0	0	1	0	8	5	8	3.86	1134/1504	4.20	4.23	4.16	4.13	3.86
8. How many times was class cancelled	0	0	0	0	1	19	2	4.05	1423/1519	4.56	4.59	4.70	4.71	4.05
9. How would you grade the overall teaching effectiveness	5	0	1	2	8	3	3	3.29	1363/1495	3.82	3.88	4.11	4.01	3.29
Lecture														
1. Were the instructor's lectures well prepared	1	0	1	5	7	6	2	3.14	1429/1459	4.19	4.43	4.47	4.40	3.14
2. Did the instructor seem interested in the subject	0	0	0	0	1	6	15	4.64	1084/1460	4.69	4.70	4.74	4.68	4.64
3. Was lecture material presented and explained clearly	1	0	1	4	5	8	3	3.38	1349/1455	4.00	4.17	4.32	4.26	3.38
4. Did the lectures contribute to what you learned	1	0	1	5	6	6	3	3.24	1375/1456	3.95	4.22	4.34	4.26	3.24
5. Did audiovisual techniques enhance your understanding	2	6	0	2	4	5	3	3.64	997/1316	3.76	3.73	4.03	3.91	3.64
Discussion														
1. Did class discussions contribute to what you learned	14	0	0	2	1	4	1	3.50	1060/1243	3.83	3.82	4.17	3.98	3.50
2. Were all students actively encouraged to participate	14	0	0	2	2	2	2	3.50	1135/1241	3.86	4.04	4.33	4.14	3.50
3. Did the instructor encourage fair and open discussion	14	0	0	0	2	3	3	4.13	904/1236	4.18	4.33	4.40	4.19	4.13



Credits E	arned	Cum. GP/	4	Expected	l Grades	Reasons		Туре		Majors	
00-27	3	0.00-0.99	0	А	3	Required for Majors	16	Graduate	0	Major	0
28-55	4	1.00-1.99	1	В	10						
56-83	4	2.00-2.99	3	С	4	General	0	Under-grad	22	Non-major	22
84-150	0	3.00-3.49	3	D	0						
Grad.	0	3.50-4.00	0	F	0	Electives	2	**** - Means th	ere are not	enough responses	
				Р	0			to be significar	it		
				I	0	Other	0				
				?	5						

Course-Section:	ECON 121 2			Term	ı - Fal	<mark>l 201</mark>	1						Enro	llment:	39
Title:	Prin Of Accounting I											Q	uestion	naires:	14
Instructor:	Cole,Richard M.														
					Fre	quen	cies		In	structor	Course	Org	UMBC	Level	Sect
	Questions	NR	NA	1	2	3	4	5	Mean	Rank	Mean	Mean	Mean	Mean	Mean
	General														
1. Did you gain new insi	ghts,skills from this course	0	0	0	2	3	4	5	3.86	1247/1520	4.04	4.13	4.31	4.14	3.86
2. Did the instructor ma	ke clear the expected goals	0	0	0	0	4	4	6	4.14	989/1520	4.13	4.17	4.27	4.20	4.14
3. Did the exam question	ns reflect the expected goals	0	0	0	2	3	4	5	3.86	1055/1291	4.16	4.27	4.33	4.24	3.86
4. Did other evaluations	reflect the expected goals	0	4	0	0	3	2	5	4.20	853/1483	3.90	4.11	4.23	4.09	4.20
5. Did assigned readings	id assigned readings contribute to what you learned					3	4	5	4.17	692/1417	4.16	4.02	4.08	4.02	4.17
6. Did written assignmer	id written assignments contribute to what you learned				1	2	2	4	4.00	843/1405	4.01	3.96	4.12	3.96	4.00
7. Was the grading syste	em clearly explained	0	0	0	2	2	3	7	4.07	940/1504	4.20	4.23	4.16	4.13	4.07
8. How many times was	class cancelled	0	0	0	0	0	1	13	4.93	473/1519	4.56	4.59	4.70	4.71	4.93
9. How would you grade	e the overall teaching effectiveness	4	1	0	0	2	5	2	4.00	891/1495	3.82	3.88	4.11	4.01	4.00
	Lecture														
1. Were the instructor's	lectures well prepared	0	0	0	0	2	3	9	4.50	833/1459	4.19	4.43	4.47	4.40	4.50
2. Did the instructor see	m interested in the subject	0	0	0	2	0	2	10	4.43	1253/1460	4.69	4.70	4.74	4.68	4.43
3. Was lecture material	presented and explained clearly	0	0	0	0	4	2	8	4.29	894/1455	4.00	4.17	4.32	4.26	4.29
4. Did the lectures contr	ibute to what you learned	0	0	0	1	3	2	8	4.21	981/1456	3.95	4.22	4.34	4.26	4.21
5. Did audiovisual techn	iques enhance your understanding	0	0	0	1	3	4	6	4.07	686/1316	3.76	3.73	4.03	3.91	4.07
	Discussion														
1. Did class discussions	contribute to what you learned	4	0	2	1	4	1	2	3.00	1187/1243	3.83	3.82	4.17	3.98	3.00
2. Were all students acti	ively encouraged to participate	4	0	2	0	3	2	3	3.40	1158/1241	3.86	4.04	4.33	4.14	3.40
3. Did the instructor end	ourage fair and open discussion	5	0	0	1	1	3	4	4.11	911/1236	4.18	4.33	4.40	4.19	4.11
4. Were special techniqu	ues successful	4	7	0	0	1	1	1	4.00	****/889	3.51	3.74	4.02	3.89	****

Course-Section:	ECON 121 2			Term	- Fall	201	1						Enro	llment:	39
Title:	Prin Of Accounting I											Q	uestion	naires:	14
Instructor:	Cole,Richard M.														
					Fre	quen	cies		In	structor	Course	Org	UMBC	Level	Sect
	Questions	NR	NA	1	2	3	4	5	Mean	Rank	Mean	Mean	Mean	Mean	Mean
	Laboratory														
1. Did the lab increase u	nderstanding of the material	9	4	0	0	1	0	0	3.00	****/164	****	3.00	4.15	4.13	****
2. Were you provided with	th adequate background information	11	0	1	0	1	0	1	3.00	****/165	****	3.25	4.19	4.31	****
3. Were necessary mater	rials available for lab activities	11	2	0	0	1	0	0	3.00	****/160	****	****	4.45	4.49	****
4. Did the lab instructor	provide assistance	11	2	0	0	1	0	0	3.00	****/158	****	****	4.36	4.43	****
5. Were requirements for	r lab reports clearly specified	11	2	0	0	0	1	0	4.00	****/150	****	****	4.05	4.26	****
	Seminar														
1. Were assigned topics	relevant to the announced theme	9	4	0	0	1	0	0	3.00	****/67	****	****	4.60	4.51	****
2. Was the instructor ava	ailable for individual attention	10	3	0	0	1	0	0	3.00	****/66	****	****	4.55	4.36	****
3. Did research projects	contribute to what you learned	10	3	0	0	1	0	0	3.00	****/62	****	3.00	4.54	4.01	****
4. Did presentations cont	tribute to what you learned	10	3	0	0	1	0	0	3.00	****/68	****	****	4.59	4.43	****
5. Were criteria for gradi	ng made clear	10	3	0	0	1	0	0	3.00	****/66	****	****	4.20	3.90	****
	Field Work														1
1. Did field experience co	ontribute to what you learned	11	0	1	0	1	0	1	3.00	****/32	****	****	4.36	4.08	****
2. Did you clearly unders	stand your evaluation criteria	11	0	1	0	1	0	1	3.00	****/31	****	****	4.15	3.67	****
3. Was the instructor ava	ailable for consultation	11	1	0	0	0	1	1	4.50	****/23	****	****	4.48	****	****
4. To what degree could	you discuss your evaluations	11	0	0	1	1	0	1	3.33	****/27	****	****	4.23	5.00	****
5. Did conferences help	you carry out field activities	10	2	0	0	1	0	1	4.00	****/20	****	****	4.23	****	****
	Self Paced														
1. Did self-paced system	contribute to what you learned	12	0	0	1	0	1	0	3.00	****/24	****	3.56	4.17	4.37	****
2. Did study questions m	ake clear the expected goal	11	0	1	0	1	0	1	3.00	****/15	****	3.50	4.17	4.22	****
3. Were your contacts wi	ith the instructor helpful	11	1	0	0	2	0	0	3.00	****/22	****	3.36	4.07	3.99	****

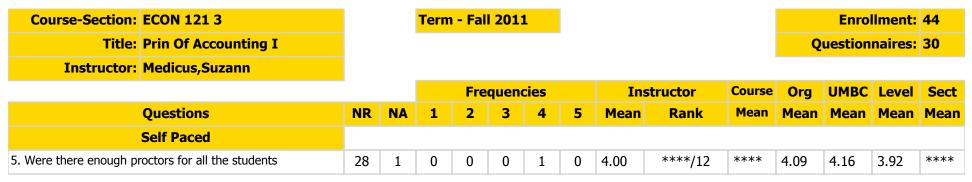
Run Date: 1/31/2012 11:41:17 AM

Course-Section:	ECON 121 2			Term	- Fall	201 1	L						Enro	llment:	39
Title:	Prin Of Accounting I											Q	uestion	naires:	14
Instructor:	Cole, Richard M.														
					Fre	quene	cies		Ins	structor	Course	Org	UMBC	Level	Sect
	Questions	NR	NA	1	2	3	4	5	Mean	Rank	Mean	Mean	Mean	Mean	Mean
	Self Paced														
4. Was the feedback/tute	oring by proctors helpful	11	2	0	0	0	1	0	4.00	****/15	****	3.00	4.06	4.14	****
5. Were there enough pr	roctors for all the students	11	2	0	1	0	0	0	2.00	****/12	****	4.09	4.16	3.92	****

Credits E	arned	Cum. GP/	4	Expected	Grades	Reasons		Туре		Majors	
00-27	0	0.00-0.99	0	А	0	Required for Majors	12	Graduate	0	Major	1
28-55	5	1.00-1.99	1	В	4						
56-83	1	2.00-2.99	4	С	8	General	1	Under-grad	14	Non-major	13
84-150	0	3.00-3.49	3	D	1						
Grad.	0	3.50-4.00	0	F	0	Electives	0	**** - Means the	ere are not	enough responses	
				Р	0			to be significan	t		
				I	0	Other	0				
				?	1						

Course-Section:	ECON 121 3			Term	ı - Fal	l 201	1						Enro	llment:	44
Title:	Prin Of Accounting I											Q	uestion	naires:	30
Instructor:	Medicus,Suzann														
					Fre	quen	cies		In	structor	Course	Org	UMBC	Level	Sect
	Questions	NR	NA	1	2	3	4	5	Mean	Rank	Mean	Mean	Mean	Mean	Mean
	General														
1. Did you gain new insig	ghts,skills from this course	0	0	1	2	3	5	19	4.30	874/1520	4.04	4.13	4.31	4.14	4.30
2. Did the instructor mak	ke clear the expected goals	0	0	0	0	3	7	20	4.57	499/1520	4.13	4.17	4.27	4.20	4.57
3. Did the exam question	ns reflect the expected goals	2	0	0	2	3	6	17	4.36	739/1291	4.16	4.27	4.33	4.24	4.36
4. Did other evaluations	reflect the expected goals	0	13	1	0	4	1	11	4.24	821/1483	3.90	4.11	4.23	4.09	4.24
5. Did assigned readings	contribute to what you learned	1	1	1	0	3	8	16	4.36	521/1417	4.16	4.02	4.08	4.02	4.36
6. Did written assignmer	nts contribute to what you learned	1	15	0	0	4	3	7	4.21	697/1405	4.01	3.96	4.12	3.96	4.21
7. Was the grading system	em clearly explained	3	0	0	1	2	4	20	4.59	341/1504	4.20	4.23	4.16	4.13	4.59
8. How many times was	class cancelled	2	0	0	0	0	5	23	4.82	753/1519	4.56	4.59	4.70	4.71	4.82
9. How would you grade	the overall teaching effectiveness	7	3	0	0	1	11	8	4.35	544/1495	3.82	3.88	4.11	4.01	4.35
	Lecture														
1. Were the instructor's l	lectures well prepared	2	0	0	0	1	7	20	4.68	600/1459	4.19	4.43	4.47	4.40	4.68
2. Did the instructor see	m interested in the subject	1	0	0	0	1	3	25	4.83	753/1460	4.69	4.70	4.74	4.68	4.83
3. Was lecture material p	presented and explained clearly	0	0	0	2	8	5	15	4.10	1028/1455	4.00	4.17	4.32	4.26	4.10
4. Did the lectures contri	ibute to what you learned	2	0	0	1	4	7	16	4.36	844/1456	3.95	4.22	4.34	4.26	4.36
5. Did audiovisual techni	ques enhance your understanding	1	2	3	0	4	9	11	3.93	809/1316	3.76	3.73	4.03	3.91	3.93
	Discussion														
1. Did class discussions of	contribute to what you learned	16	0	0	0	2	4	8	4.43	493/1243	3.83	3.82	4.17	3.98	4.43
2. Were all students activ	vely encouraged to participate	16	0	0	0	3	2	9	4.43	645/1241	3.86	4.04	4.33	4.14	4.43
3. Did the instructor enco	ourage fair and open discussion	16	0	0	0	1	2	11	4.71	454/1236	4.18	4.33	4.40	4.19	4.71
4. Were special techniqu	es successful	16	0	0	0	4	4	6	4.14	398/889	3.51	3.74	4.02	3.89	4.14

Course-Section:	ECON 121 3			Term	- Fal	l 201	1						Enro	llment:	44
Title:	Prin Of Accounting I											Q	uestion	naires:	30
Instructor:	Medicus,Suzann														
					Fre	quen	cies		Ins	structor	Course	Org	UMBC	Level	Sect
	Questions	NR	NA	1	2	3	4	5	Mean	Rank	Mean	Mean	Mean	Mean	Mean
	Laboratory														
2. Were you provided with	th adequate background information	28	0	0	0	1	0	1	4.00	****/165	****	3.25	4.19	4.31	****
3. Were necessary mater	rials available for lab activities	28	1	0	0	1	0	0	3.00	****/160	****	****	4.45	4.49	****
	Seminar														
2. Was the instructor ava	Vas the instructor available for individual attention					0	0	1	5.00	****/66	****	****	4.55	4.36	****
	Field Work														
1. Did field experience co	ontribute to what you learned	28	0	1	0	1	0	0	2.00	****/32	****	****	4.36	4.08	****
2. Did you clearly unders	stand your evaluation criteria	28	0	0	0	1	0	1	4.00	****/31	****	****	4.15	3.67	****
3. Was the instructor ava	ailable for consultation	28	0	0	1	1	0	0	2.50	****/23	****	****	4.48	****	****
4. To what degree could	you discuss your evaluations	28	1	0	0	1	0	0	3.00	****/27	****	****	4.23	5.00	****
5. Did conferences help	you carry out field activities	28	1	0	0	1	0	0	3.00	****/20	****	****	4.23	****	****
	Self Paced														
1. Did self-paced system	contribute to what you learned	28	0	0	0	1	0	1	4.00	****/24	****	3.56	4.17	4.37	****
2. Did study questions m	ake clear the expected goal	28	0	0	0	1	0	1	4.00	****/15	****	3.50	4.17	4.22	****
3. Were your contacts w	ith the instructor helpful	28	0	0	0	2	0	0	3.00	****/22	****	3.36	4.07	3.99	****
4. Was the feedback/tuto	oring by proctors helpful	28	1	0	0	1	0	0	3.00	****/15	****	3.00	4.06	4.14	****



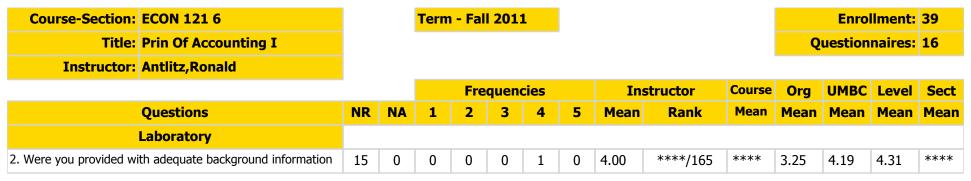
Credits E	arned	Cum. GP/	4	Expected	Grades	Reasons		Туре		Majors	
00-27	1	0.00-0.99	0	А	10	Required for Majors	21	Graduate	0	Major	3
28-55	4	1.00-1.99	1	В	9						
56-83	2	2.00-2.99	2	С	5	General	1	Under-grad	30	Non-major	27
84-150	2	3.00-3.49	4	D	0						
Grad.	0	3.50-4.00	3	F	0	Electives	1	**** - Means th	ere are not	enough responses	
				Р	0			to be significan	t		
				I	0	Other	3				
				?	6						

Course-Section:	ECON 121 4			Term	ı - Fal	<mark>l 201</mark>	1						Enro	llment:	46
Title:	Prin Of Accounting I											Q	uestion	naires:	26
Instructor:	Medicus,Suzann														
					Fre	quen	cies		In	structor	Course	Org	UMBC	Level	Sect
	Questions	NR	NA	1	2	3	4	5	Mean	Rank	Mean	Mean	Mean	Mean	Mean
	General														
1. Did you gain new insi	ghts,skills from this course	1	0	0	1	3	12	9	4.16	1008/1520	4.04	4.13	4.31	4.14	4.16
2. Did the instructor mal	ke clear the expected goals	1	0	0	2	1	11	11	4.24	902/1520	4.13	4.17	4.27	4.20	4.24
3. Did the exam question	ns reflect the expected goals	2	0	0	0	2	9	13	4.46	621/1291	4.16	4.27	4.33	4.24	4.46
4. Did other evaluations	reflect the expected goals	1	10	0	0	2	11	2	4.00	1010/1483	3.90	4.11	4.23	4.09	4.00
5. Did assigned readings	contribute to what you learned	1	0	0	2	2	13	8	4.08	755/1417	4.16	4.02	4.08	4.02	4.08
6. Did written assignmer	nts contribute to what you learned	2	10	1	1	1	8	3	3.79	1054/1405	4.01	3.96	4.12	3.96	3.79
7. Was the grading system	em clearly explained	1	0	0	0	5	8	12	4.28	715/1504	4.20	4.23	4.16	4.13	4.28
8. How many times was	class cancelled	2	2	0	0	0	7	15	4.68	933/1519	4.56	4.59	4.70	4.71	4.68
9. How would you grade	the overall teaching effectiveness	5	0	0	0	5	7	9	4.19	728/1495	3.82	3.88	4.11	4.01	4.19
	Lecture														
1. Were the instructor's	lectures well prepared	1	0	0	0	2	5	18	4.64	648/1459	4.19	4.43	4.47	4.40	4.64
2. Did the instructor see	m interested in the subject	1	0	0	0	0	5	20	4.80	806/1460	4.69	4.70	4.74	4.68	4.80
3. Was lecture material	presented and explained clearly	2	0	0	2	3	6	13	4.25	920/1455	4.00	4.17	4.32	4.26	4.25
4. Did the lectures contr	ibute to what you learned	1	0	1	1	2	7	14	4.28	918/1456	3.95	4.22	4.34	4.26	4.28
5. Did audiovisual techni	ques enhance your understanding	2	2	2	1	1	8	10	4.05	704/1316	3.76	3.73	4.03	3.91	4.05
	Discussion		-	-	-	-		-					-	-	
1. Did class discussions	contribute to what you learned	10	0	0	0	3	3	10	4.44	482/1243	3.83	3.82	4.17	3.98	4.44
2. Were all students acti	vely encouraged to participate	10	0	0	0	3	7	6	4.19	822/1241	3.86	4.04	4.33	4.14	4.19
3. Did the instructor enc	ourage fair and open discussion	10	0	0	0	4	6	6	4.13	904/1236	4.18	4.33	4.40	4.19	4.13
4. Were special techniqu	ies successful	10	1	0	0	3	7	5	4.13	404/889	3.51	3.74	4.02	3.89	4.13

Course-Section: ECON 121 4			Term	- Fal	<mark>l 201</mark> :	L						Enro	lment:	46
Title: Prin Of Accounting I											Q	uestion	naires:	26
Instructor: Medicus,Suzann														
				Fre	quen	cies		Ins	structor	Course	Org	UMBC	Level	Sect
Questions	NR	NA	1	2	3	4	5	Mean	Rank	Mean	Mean	Mean	Mean	Mean
Laboratory														
1. Did the lab increase understanding of the material	25	0	0	0	0	1	0	4.00	****/164	****	3.00	4.15	4.13	****
2. Were you provided with adequate background information	25	0	0	0	1	0	0	3.00	****/165	****	3.25	4.19	4.31	****
3. Were necessary materials available for lab activities	25	0	0	0	1	0	0	3.00	****/160	****	****	4.45	4.49	****
5. Were requirements for lab reports clearly specified	25	0	0	0	0	0	1	5.00	****/150	****	****	4.05	4.26	****
Self Paced														
1. Did self-paced system contribute to what you learned	25	0	0	0	0	0	1	5.00	****/24	****	3.56	4.17	4.37	****
2. Did study questions make clear the expected goal	25	0	0	0	0	0	1	5.00	****/15	****	3.50	4.17	4.22	****
3. Were your contacts with the instructor helpful	25	0	0	0	0	0	1	5.00	****/22	****	3.36	4.07	3.99	****
4. Was the feedback/tutoring by proctors helpful	25	0	0	0	0	0	1	5.00	****/15	****	3.00	4.06	4.14	****
5. Were there enough proctors for all the students	25	0	0	0	0	0	1	5.00	****/12	****	4.09	4.16	3.92	****

Credits E	arned	Cum. GP/	4	Expected	Grades	Reasons		Туре		Majors	
00-27	3	0.00-0.99	0	А	6	Required for Majors	16	Graduate	0	Major	2
28-55	2	1.00-1.99	0	В	9						
56-83	2	2.00-2.99	2	С	3	General	1	Under-grad	26	Non-major	24
84-150	0	3.00-3.49	2	D	0						
Grad.	0	3.50-4.00	1	F	0	Electives	1	**** - Means the	ere are not	enough responses	
				Р	0			to be significan	t		
				Ι	0	Other	2				
				?	8						

Course-Section:	ECON 121 6			Term	ı - Fal	l 201	1						Enro	llment:	39
Title:	Prin Of Accounting I											Q	uestion	naires:	16
Instructor:	Antlitz,Ronald														
					Fre	quen	cies		In	structor	Course	Org	UMBC	Level	Sect
	Questions	NR	NA	1	2	3	4	5	Mean	Rank	Mean	Mean	Mean	Mean	Mean
	General														
1. Did you gain new insi	ghts,skills from this course	1	0	0	2	3	2	8	4.07	1082/1520	4.04	4.13	4.31	4.14	4.07
2. Did the instructor mal	ke clear the expected goals	1	0	0	0	5	3	7	4.13	997/1520	4.13	4.17	4.27	4.20	4.13
3. Did the exam question	ns reflect the expected goals	1	0	0	1	1	5	8	4.33	756/1291	4.16	4.27	4.33	4.24	4.33
4. Did other evaluations	reflect the expected goals	1	6	0	1	2	3	3	3.89	1135/1483	3.90	4.11	4.23	4.09	3.89
5. Did assigned readings	contribute to what you learned	1	2	1	0	3	4	5	3.92	906/1417	4.16	4.02	4.08	4.02	3.92
6. Did written assignmer	nts contribute to what you learned	1	8	0	0	1	2	4	4.43	481/1405	4.01	3.96	4.12	3.96	4.43
7. Was the grading syste	em clearly explained	1	0	0	0	4	4	7	4.20	803/1504	4.20	4.23	4.16	4.13	4.20
8. How many times was	class cancelled	1	0	0	0	0	10	5	4.33	1260/1519	4.56	4.59	4.70	4.71	4.33
9. How would you grade	the overall teaching effectiveness	3	2	0	3	4	2	2	3.27	1367/1495	3.82	3.88	4.11	4.01	3.27
	Lecture														
1. Were the instructor's	lectures well prepared	1	0	0	1	2	8	4	4.00	1230/1459	4.19	4.43	4.47	4.40	4.00
2. Did the instructor see	m interested in the subject	1	0	0	0	1	2	12	4.73	942/1460	4.69	4.70	4.74	4.68	4.73
3. Was lecture material	presented and explained clearly	1	0	0	1	4	4	6	4.00	1075/1455	4.00	4.17	4.32	4.26	4.00
4. Did the lectures contr	ibute to what you learned	1	0	1	2	5	0	7	3.67	1265/1456	3.95	4.22	4.34	4.26	3.67
5. Did audiovisual techni	iques enhance your understanding	2	4	2	0	3	5	0	3.10	1202/1316	3.76	3.73	4.03	3.91	3.10
	Discussion						-								-
1. Did class discussions	contribute to what you learned	6	0	0	1	3	3	3	3.80	903/1243	3.83	3.82	4.17	3.98	3.80
2. Were all students acti	vely encouraged to participate	6	0	0	1	3	3	3	3.80	1036/1241	3.86	4.04	4.33	4.14	3.80
3. Did the instructor enc	ourage fair and open discussion	6	0	0	1	3	3	3	3.80	1052/1236	4.18	4.33	4.40	4.19	3.80
4. Were special techniqu	ies successful	6	6	2	0	1	1	0	2.25	885/889	3.51	3.74	4.02	3.89	2.25



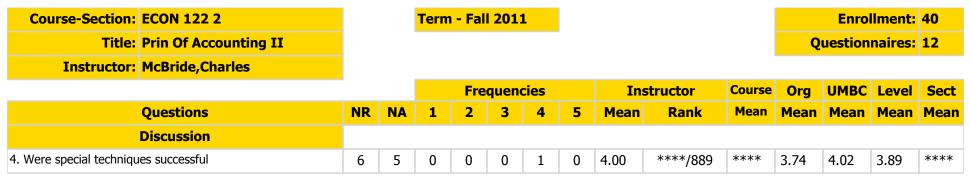
Credits Ea	arned	Cum. GP/	4	Expected	Grades	Reasons		Туре		Majors	
00-27	3	0.00-0.99	1	А	7	Required for Majors	11	Graduate	0	Major	1
28-55	3	1.00-1.99	0	В	5						
56-83	1	2.00-2.99	0	С	2	General	0	Under-grad	16	Non-major	15
84-150	1	3.00-3.49	4	D	0						
Grad.	0	3.50-4.00	1	F	0	Electives	0	**** - Means the	ere are not	enough responses	
				Р	0			to be significan	t		
				Ι	0	Other	1				
				?	2						

Course-Section:	ECON 122 1			Term	- Fal	<mark>l 201</mark>	1						Enro	llment:	40
Title:	Prin Of Accounting II											Q	uestion	naires:	12
Instructor:	McBride,Charles														
					Fre	quen	cies		In	structor	Course	Org	UMBC	Level	Sect
	Questions	NR	NA	1	2	3	4	5	Mean	Rank	Mean	Mean	Mean	Mean	Mean
	General											_			
1. Did you gain new insi	ghts,skills from this course	0	0	0	0	3	7	2	3.92	1208/1520	3.89	4.13	4.31	4.14	3.92
2. Did the instructor ma	ke clear the expected goals	0	0	0	0	2	7	3	4.08	1034/1520	4.07	4.17	4.27	4.20	4.08
3. Did the exam question	ns reflect the expected goals	0	0	0	0	1	5	6	4.42	681/1291	4.21	4.27	4.33	4.24	4.42
4. Did other evaluations	reflect the expected goals	0	5	0	0	1	4	2	4.14	917/1483	4.07	4.11	4.23	4.09	4.14
5. Did assigned readings	s contribute to what you learned	0	1	0	0	4	4	3	3.91	932/1417	4.10	4.02	4.08	4.02	3.91
6. Did written assignmen	nts contribute to what you learned	0	6	0	0	4	1	1	3.50	1198/1405	3.93	3.96	4.12	3.96	3.50
7. Was the grading system	em clearly explained	0	0	0	0	2	3	7	4.42	555/1504	4.32	4.23	4.16	4.13	4.42
8. How many times was	class cancelled	0	0	0	0	0	7	5	4.42	1205/1519	4.48	4.59	4.70	4.71	4.42
9. How would you grade	e the overall teaching effectiveness	5	0	0	0	2	5	0	3.71	1166/1495	3.81	3.88	4.11	4.01	3.71
	Lecture														
1. Were the instructor's	lectures well prepared	1	0	0	0	2	2	7	4.45	900/1459	4.25	4.43	4.47	4.40	4.45
2. Did the instructor see	m interested in the subject	1	0	0	0	1	1	9	4.73	962/1460	4.69	4.70	4.74	4.68	4.73
3. Was lecture material	presented and explained clearly	1	0	0	0	3	3	5	4.18	976/1455	4.03	4.17	4.32	4.26	4.18
4. Did the lectures contr	ibute to what you learned	1	0	0	1	5	2	3	3.64	1275/1456	3.77	4.22	4.34	4.26	3.64
5. Did audiovisual techn	iques enhance your understanding	1	0	0	0	3	3	5	4.18	603/1316	3.69	3.73	4.03	3.91	4.18
	Discussion		-			-	-	-							
1. Did class discussions	contribute to what you learned	9	0	0	1	1	1	0	3.00	1187/1243	3.78	3.82	4.17	3.98	3.00
2. Were all students acti	ively encouraged to participate	9	0	0	0	1	0	2	4.33	713/1241	4.52	4.04	4.33	4.14	4.33
3. Did the instructor end	ourage fair and open discussion	9	0	0	0	1	0	2	4.33	781/1236	4.53	4.33	4.40	4.19	4.33
4. Were special techniqu	ues successful	9	2	0	0	1	0	0	3.00	****/889	****	3.74	4.02	3.89	****

Course-Section:	ECON 122 1			Term	- Fall	201	L						Enro	Iment:	40
Title:	Prin Of Accounting II											Q	uestion	naires:	12
Instructor:	McBride,Charles														
					Fre	quen	cies		Ins	structor	Course	Org	UMBC	Level	Sect
	Questions	NR	NA	1	2	3	4	5	Mean	Rank	Mean	Mean	Mean	Mean	Mean
	Self Paced														
1. Did self-paced system	Self Paced Did self-paced system contribute to what you learned					0	0	1	5.00	****/24	****	3.56	4.17	4.37	****
2. Did study questions m	nake clear the expected goal	11	0	0	0	0	0	1	5.00	****/15	****	3.50	4.17	4.22	****
3. Were your contacts w	ith the instructor helpful	11	0	0	0	0	0	1	5.00	****/22	****	3.36	4.07	3.99	****
4. Was the feedback/tute	oring by proctors helpful	11	0	0	0	0	0	1	5.00	****/15	****	3.00	4.06	4.14	****
5. Were there enough pr	roctors for all the students	11	0	0	0	0	0	1	5.00	****/12	****	4.09	4.16	3.92	****

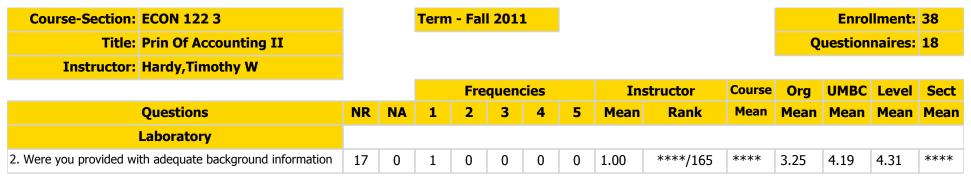
Credits Ea	arned	Cum. GP/	4	Expected	Grades	Reasons		Туре		Majors	
00-27	1	0.00-0.99	0	А	4	Required for Majors	9	Graduate	0	Major	1
28-55	1	1.00-1.99	0	В	3						
56-83	0	2.00-2.99	0	С	1	General	0	Under-grad	12	Non-major	11
84-150	0	3.00-3.49	0	D	0						
Grad.	0	3.50-4.00	1	F	0	Electives	0	**** - Means the	ere are not	enough responses	
				Р	0			to be significan	t		
				I	0	Other	0				
				?	4						

Course-Section: ECON 122 2			Term	ı - Fal	<mark>l 201</mark>	1						Enro	llment:	40
Title: Prin Of Accounting II											Q	uestion	naires:	12
Instructor: McBride, Charles														
				Fre	quen	cies		In	structor	Course	Org	UMBC	Level	Sect
Questions	NR	NA	1	2	3	4	5	Mean	Rank	Mean	Mean	Mean	Mean	Mean
General														
1. Did you gain new insights, skills from this course	0	0	4	0	2	5	1	2.92	1501/1520	3.89	4.13	4.31	4.14	2.92
2. Did the instructor make clear the expected goals	0	0	3	1	1	5	2	3.17	1450/1520	4.07	4.17	4.27	4.20	3.17
3. Did the exam questions reflect the expected goals	0	0	1	2	1	6	2	3.50	1182/1291	4.21	4.27	4.33	4.24	3.50
4. Did other evaluations reflect the expected goals	0	5	1	1	1	3	1	3.29	1404/1483	4.07	4.11	4.23	4.09	3.29
5. Did assigned readings contribute to what you learned	1	2	1	0	1	4	3	3.89	947/1417	4.10	4.02	4.08	4.02	3.89
6. Did written assignments contribute to what you learned	1	6	0	0	1	3	1	4.00	843/1405	3.93	3.96	4.12	3.96	4.00
7. Was the grading system clearly explained	0	0	1	1	0	6	4	3.92	1090/1504	4.32	4.23	4.16	4.13	3.92
8. How many times was class cancelled	0	1	0	0	0	8	3	4.27	1300/1519	4.48	4.59	4.70	4.71	4.27
9. How would you grade the overall teaching effectiveness	4	0	2	0	3	2	1	3.00	1415/1495	3.81	3.88	4.11	4.01	3.00
Lecture														
1. Were the instructor's lectures well prepared	0	0	2	0	3	5	2	3.42	1402/1459	4.25	4.43	4.47	4.40	3.42
2. Did the instructor seem interested in the subject	0	0	0	1	1	2	8	4.42	1260/1460	4.69	4.70	4.74	4.68	4.42
3. Was lecture material presented and explained clearly	0	0	3	1	3	1	4	3.17	1384/1455	4.03	4.17	4.32	4.26	3.17
4. Did the lectures contribute to what you learned	0	0	3	2	1	3	3	3.08	1395/1456	3.77	4.22	4.34	4.26	3.08
5. Did audiovisual techniques enhance your understanding	1	1	4	2	0	2	2	2.60	1274/1316	3.69	3.73	4.03	3.91	2.60
Discussion		-												
1. Did class discussions contribute to what you learned	6	0	2	0	0	2	2	3.33	1115/1243	3.78	3.82	4.17	3.98	3.33
2. Were all students actively encouraged to participate	6	0	0	0	1	0	5	4.67	415/1241	4.52	4.04	4.33	4.14	4.67
3. Did the instructor encourage fair and open discussion	6	0	0	0	1	1	4	4.50	649/1236	4.53	4.33	4.40	4.19	4.50



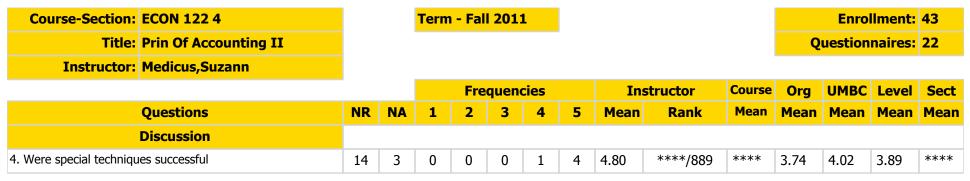
Credits Ea	arned	Cum. GP/	4	Expected	Grades	Reasons		Туре		Majors	
00-27	0	0.00-0.99	0	А	3	Required for Majors	7	Graduate	0	Major	2
28-55	0	1.00-1.99	0	В	3						
56-83	2	2.00-2.99	1	С	2	General	0	Under-grad	12	Non-major	10
84-150	2	3.00-3.49	2	D	0						
Grad.	0	3.50-4.00	0	F	0	Electives	0	**** - Means th	ere are not	enough responses	
				Р	0			to be significan	t		
				I	0	Other	0				
				?	4						

Course-Section:	ECON 122 3			Term	- Fal	<mark>l 201</mark>	1						Enro	llment:	38
Title:	Prin Of Accounting II											Q	uestion	naires:	18
Instructor:	Hardy,Timothy W														
					Fre	quen	cies		In	structor	Course	Org	UMBC	Level	Sect
	Questions	NR	NA	1	2	3	4	5	Mean	Rank	Mean	Mean	Mean	Mean	Mean
	General														
1. Did you gain new insi	ghts,skills from this course	0	0	1	0	2	5	10	4.28	904/1520	3.89	4.13	4.31	4.14	4.28
2. Did the instructor ma	ke clear the expected goals	0	0	0	0	3	5	10	4.39	747/1520	4.07	4.17	4.27	4.20	4.39
3. Did the exam question	ns reflect the expected goals	0	0	0	1	2	6	9	4.28	802/1291	4.21	4.27	4.33	4.24	4.28
4. Did other evaluations	reflect the expected goals	0	1	0	0	4	4	9	4.29	757/1483	4.07	4.11	4.23	4.09	4.29
5. Did assigned readings	s contribute to what you learned	0	2	1	0	2	3	10	4.31	560/1417	4.10	4.02	4.08	4.02	4.31
6. Did written assignmer	nts contribute to what you learned	0	2	1	1	3	7	4	3.75	1071/1405	3.93	3.96	4.12	3.96	3.75
7. Was the grading syste	em clearly explained	0	0	0	0	4	3	11	4.39	594/1504	4.32	4.23	4.16	4.13	4.39
8. How many times was	class cancelled	1	0	0	0	0	5	12	4.71	911/1519	4.48	4.59	4.70	4.71	4.71
9. How would you grade	e the overall teaching effectiveness	5	0	0	0	3	8	2	3.92	995/1495	3.81	3.88	4.11	4.01	3.92
	Lecture														
1. Were the instructor's	lectures well prepared	1	0	0	0	2	8	7	4.29	1062/1459	4.25	4.43	4.47	4.40	4.29
2. Did the instructor see	m interested in the subject	2	0	0	0	0	4	12	4.75	903/1460	4.69	4.70	4.74	4.68	4.75
3. Was lecture material	presented and explained clearly	1	0	0	1	5	4	7	4.00	1075/1455	4.03	4.17	4.32	4.26	4.00
4. Did the lectures contr	ibute to what you learned	1	0	1	3	4	3	6	3.59	1291/1456	3.77	4.22	4.34	4.26	3.59
5. Did audiovisual techn	iques enhance your understanding	2	8	0	1	3	1	3	3.75	927/1316	3.69	3.73	4.03	3.91	3.75
	Discussion			-		-	-	-				-	-	-	
1. Did class discussions	contribute to what you learned	10	0	0	0	3	1	4	4.13	724/1243	3.78	3.82	4.17	3.98	4.13
2. Were all students acti	vely encouraged to participate	10	0	0	0	0	3	5	4.63	455/1241	4.52	4.04	4.33	4.14	4.63
3. Did the instructor end	ourage fair and open discussion	10	0	0	0	0	2	6	4.75	404/1236	4.53	4.33	4.40	4.19	4.75
4. Were special techniqu	ies successful	10	6	0	0	0	0	2	5.00	****/889	****	3.74	4.02	3.89	****



Credits Ea	arned	Cum. GP/	4	Expected	Grades	Reasons		Туре		Majors	
00-27	0	0.00-0.99	0	А	5	Required for Majors	15	Graduate	0	Major	0
28-55	0	1.00-1.99	0	В	5						
56-83	0	2.00-2.99	5	С	6	General	0	Under-grad	18	Non-major	18
84-150	5	3.00-3.49	1	D	0						
Grad.	0	3.50-4.00	1	F	0	Electives	1	**** - Means the	ere are not	enough responses	
				Р	0			to be significan	t		
				Ι	0	Other	0				
				?	2						

Course-Section: ECON 122	2 4			Term	ı - Fal	<mark>l 201</mark>	1						Enro	llment:	43
Title: Prin Of A	ccounting II											Q	uestion	naires:	22
Instructor: Medicus,	Suzann														
					Fre	quen	cies		Ins	structor	Course	Org	UMBC	Level	Sect
Question	S	NR	NA	1	2	3	4	5	Mean	Rank	Mean	Mean	Mean	Mean	Mean
General															
1. Did you gain new insights, skills fro	om this course	0	0	0	0	1	10	11	4.45	681/1520	3.89	4.13	4.31	4.14	4.45
2. Did the instructor make clear the	expected goals	0	0	0	0	1	6	15	4.64	401/1520	4.07	4.17	4.27	4.20	4.64
3. Did the exam questions reflect the	e expected goals	0	0	0	0	1	6	15	4.64	414/1291	4.21	4.27	4.33	4.24	4.64
4. Did other evaluations reflect the e	expected goals	1	7	0	0	1	4	9	4.57	427/1483	4.07	4.11	4.23	4.09	4.57
5. Did assigned readings contribute t	to what you learned	0	1	1	0	3	5	12	4.29	587/1417	4.10	4.02	4.08	4.02	4.29
6. Did written assignments contribute	e to what you learned	2	7	0	0	2	3	8	4.46	433/1405	3.93	3.96	4.12	3.96	4.46
7. Was the grading system clearly ex	plained	1	0	0	0	1	7	13	4.57	362/1504	4.32	4.23	4.16	4.13	4.57
8. How many times was class cancel	led	1	0	0	0	0	10	11	4.52	1108/1519	4.48	4.59	4.70	4.71	4.52
9. How would you grade the overall	teaching effectiveness	5	0	0	0	0	7	10	4.59	279/1495	3.81	3.88	4.11	4.01	4.59
Lecture															
1. Were the instructor's lectures well	prepared	0	0	0	0	0	4	18	4.82	356/1459	4.25	4.43	4.47	4.40	4.82
2. Did the instructor seem interested	in the subject	1	0	0	0	0	3	18	4.86	675/1460	4.69	4.70	4.74	4.68	4.86
3. Was lecture material presented an	nd explained clearly	0	0	0	0	0	5	17	4.77	307/1455	4.03	4.17	4.32	4.26	4.77
4. Did the lectures contribute to what	t you learned	0	0	0	0	0	5	17	4.77	356/1456	3.77	4.22	4.34	4.26	4.77
5. Did audiovisual techniques enhand	ce your understanding	2	1	0	2	2	5	10	4.21	577/1316	3.69	3.73	4.03	3.91	4.21
Discussio	n														
1. Did class discussions contribute to	what you learned	13	0	0	0	1	1	7	4.67	298/1243	3.78	3.82	4.17	3.98	4.67
2. Were all students actively encoura	aged to participate	13	0	0	1	1	0	7	4.44	625/1241	4.52	4.04	4.33	4.14	4.44
3. Did the instructor encourage fair a	and open discussion	13	0	0	0	2	0	7	4.56	606/1236	4.53	4.33	4.40	4.19	4.56



Credits Ea	arned	Cum. GP/	4	Expected	Grades	Reasons		Туре		Majors	
00-27	1	0.00-0.99	1	А	11	Required for Majors	17	Graduate	0	Major	0
28-55	2	1.00-1.99	0	В	4						
56-83	2	2.00-2.99	1	С	1	General	0	Under-grad	22	Non-major	22
84-150	2	3.00-3.49	3	D	0						
Grad.	0	3.50-4.00	3	F	0	Electives	0	**** - Means th	ere are not	enough responses	
				Р	1			to be significan	t		
				I	0	Other	0				
				?	5						

Course-Section:	ECON 301 1			Term	ı - Fal	l 201	1						Enro	llment:	32
Title:	Intermed Accounting I											Q	uestion	naires:	16
Instructor:	Stmartin, Jeanne														
					Fre	quen	cies		In	structor	Course	Org	UMBC	Level	Sect
	Questions	NR	NA	1	2	3	4	5	Mean	Rank	Mean	Mean	Mean	Mean	Mean
	General														
1. Did you gain new insi	ghts,skills from this course	1	0	0	0	1	1	13	4.80	230/1520	4.80	4.13	4.31	4.33	4.80
2. Did the instructor mal	ke clear the expected goals	1	0	0	0	0	5	10	4.67	360/1520	4.68	4.17	4.27	4.26	4.67
3. Did the exam question	ns reflect the expected goals	1	0	0	0	0	3	12	4.80	232/1291	4.76	4.27	4.33	4.32	4.80
4. Did other evaluations	reflect the expected goals	1	0	0	1	1	2	11	4.53	464/1483	4.57	4.11	4.23	4.25	4.53
5. Did assigned readings	contribute to what you learned	1	2	0	0	2	3	8	4.46	406/1417	4.38	4.02	4.08	4.07	4.46
6. Did written assignmer	nts contribute to what you learned	1	0	0	0	0	7	8	4.53	354/1405	4.54	3.96	4.12	4.13	4.53
7. Was the grading system	em clearly explained	1	0	0	0	0	1	14	4.93	54/1504	4.89	4.23	4.16	4.15	4.93
8. How many times was	class cancelled	1	0	0	0	0	5	10	4.67	956/1519	4.76	4.59	4.70	4.69	4.67
9. How would you grade	the overall teaching effectiveness	4	0	0	0	0	3	9	4.75	158/1495	4.68	3.88	4.11	4.07	4.75
	Lecture														
1. Were the instructor's	lectures well prepared	2	0	0	0	0	1	13	4.93	159/1459	4.91	4.43	4.47	4.47	4.93
2. Did the instructor see	m interested in the subject	2	0	0	0	0	1	13	4.93	435/1460	4.96	4.70	4.74	4.72	4.93
3. Was lecture material	presented and explained clearly	2	0	0	0	0	3	11	4.79	294/1455	4.81	4.17	4.32	4.31	4.79
4. Did the lectures contr	ibute to what you learned	2	0	0	0	0	0	14	5.00	1/1456	4.89	4.22	4.34	4.32	5.00
5. Did audiovisual techni	iques enhance your understanding	3	7	1	0	0	0	5	4.33	462/1316	4.10	3.73	4.03	4.08	4.33
	Discussion					-		-							0
1. Did class discussions	contribute to what you learned	12	0	1	0	0	1	2	3.75	934/1243	4.09	3.82	4.17	4.16	3.75
2. Were all students acti	vely encouraged to participate	12	0	0	0	0	2	2	4.50	564/1241	4.68	4.04	4.33	4.34	4.50
3. Did the instructor enc	ourage fair and open discussion	12	0	0	0	1	1	2	4.25	829/1236	4.48	4.33	4.40	4.41	4.25
4. Were special techniqu	ies successful	12	3	0	0	0	0	1	5.00	****/889	****	3.74	4.02	4.02	****

Course-Section: ECON 301 1			Term	ı - Fal	<mark>l 201</mark> :	1						Enro	llment:	32
Title: Intermed Accounting I											Q	uestion	naires:	16
Instructor: Stmartin, Jeanne														
				Fre	quen	cies		Ins	structor	Course	Org	UMBC	Level	Sect
Questions	NR	NA	1	2	3	4	5	Mean	Rank	Mean	Mean	Mean	Mean	Mean
Laboratory														
1. Did the lab increase understanding of the material	15	0	0	0	0	1	0	4.00	****/164	****	3.00	4.15	4.12	****
2. Were you provided with adequate background informati	on 15	0	0	0	0	1	0	4.00	****/165	****	3.25	4.19	4.15	****
3. Were necessary materials available for lab activities	15	0	0	0	0	1	0	4.00	****/160	****	****	4.45	4.47	****
Self Paced														
1. Did self-paced system contribute to what you learned	15	0	0	0	0	0	1	5.00	****/24	****	3.56	4.17	3.90	****
2. Did study questions make clear the expected goal	15	0	0	0	0	0	1	5.00	****/15	****	3.50	4.17	4.60	****
3. Were your contacts with the instructor helpful	15	0	0	0	0	0	1	5.00	****/22	****	3.36	4.07	3.91	****
4. Was the feedback/tutoring by proctors helpful	15	0	0	0	0	1	0	4.00	****/15	****	3.00	4.06	4.40	****
5. Were there enough proctors for all the students	15	0	0	0	0	0	1	5.00	****/12	****	4.09	4.16	4.70	****

Credits Ea	arned	Cum. GP/	4	Expected	Grades	Reasons		Туре		Majors	
00-27	1	0.00-0.99	0	А	3	Required for Majors	10	Graduate	0	Major	0
28-55	1	1.00-1.99	0	В	7						
56-83	1	2.00-2.99	2	С	3	General	0	Under-grad	16	Non-major	16
84-150	2	3.00-3.49	3	D	0						
Grad.	0	3.50-4.00	3	F	0	Electives	1	**** - Means the	ere are not	enough responses	
				Р	0			to be significan	t		
				I	0	Other	0				
				?	3						

Course-Section: ECON 301 2			Term	- Fal	<mark>l 201</mark> :	1						Enro	llment:	33
Title: Intermed Accounting I											Q	uestion	naires:	20
Instructor: Stmartin,Jeanne														
				Fre	quen	cies		Ins	structor	Course	Org	UMBC	Level	Sect
Questions	NR	NA	1	2	3	4	5	Mean	Rank	Mean	Mean	Mean	Mean	Mean
General														
1. Did you gain new insights, skills from this course	0	0	0	0	1	2	17	4.80	230/1520	4.80	4.13	4.31	4.33	4.80
2. Did the instructor make clear the expected goals	0	0	0	0	1	4	15	4.70	306/1520	4.68	4.17	4.27	4.26	4.70
3. Did the exam questions reflect the expected goals	2	0	0	0	1	3	14	4.72	325/1291	4.76	4.27	4.33	4.32	4.72
4. Did other evaluations reflect the expected goals	3	2	0	0	2	2	11	4.60	399/1483	4.57	4.11	4.23	4.25	4.60
5. Did assigned readings contribute to what you learned	0	3	0	0	3	6	8	4.29	578/1417	4.38	4.02	4.08	4.07	4.29
6. Did written assignments contribute to what you learned	0	0	0	0	2	5	13	4.55	334/1405	4.54	3.96	4.12	4.13	4.55
7. Was the grading system clearly explained	0	0	0	0	0	3	17	4.85	112/1504	4.89	4.23	4.16	4.15	4.85
8. How many times was class cancelled	0	0	0	0	0	3	17	4.85	693/1519	4.76	4.59	4.70	4.69	4.85
9. How would you grade the overall teaching effectiveness	5	0	0	0	0	6	9	4.60	262/1495	4.68	3.88	4.11	4.07	4.60
Lecture														
1. Were the instructor's lectures well prepared	2	0	0	0	0	2	16	4.89	234/1459	4.91	4.43	4.47	4.47	4.89
2. Did the instructor seem interested in the subject	2	0	0	0	0	0	18	5.00	1/1460	4.96	4.70	4.74	4.72	5.00
3. Was lecture material presented and explained clearly	2	0	0	0	1	1	16	4.83	236/1455	4.81	4.17	4.32	4.31	4.83
4. Did the lectures contribute to what you learned	2	0	0	0	1	2	15	4.78	356/1456	4.89	4.22	4.34	4.32	4.78
5. Did audiovisual techniques enhance your understanding	4	9	0	0	4	0	3	3.86	859/1316	4.10	3.73	4.03	4.08	3.86
Discussion			-		-									-
1. Did class discussions contribute to what you learned	13	0	0	1	0	1	5	4.43	493/1243	4.09	3.82	4.17	4.16	4.43
2. Were all students actively encouraged to participate	13	0	0	0	0	1	6	4.86	220/1241	4.68	4.04	4.33	4.34	4.86
3. Did the instructor encourage fair and open discussion	13	0	0	0	0	2	5	4.71	454/1236	4.48	4.33	4.40	4.41	4.71

Course-Section:	ECON 301 2			Term	- Fal	l 201:	L						Enro	llment:	33
Title:	Intermed Accounting I											Q	uestion	naires:	20
Instructor:	Stmartin, Jeanne														
					Fre	quen	cies		Ins	structor	Course	Org	UMBC	Level	Sect
	Questions	NR	NA	1	2	3	4	5	Mean	Rank	Mean	Mean	Mean	Mean	Mean
	Discussion														
4. Were special technique	es successful	14	3	0	0	1	1	1	4.00	****/889	****	3.74	4.02	4.02	****

Credits E	arned	Cum. GP/	4	Expected	Grades	Reasons		Туре		Majors	
00-27	0	0.00-0.99	0	А	6	Required for Majors	17	Graduate	0	Major	2
28-55	0	1.00-1.99	0	В	7						
56-83	3	2.00-2.99	3	С	3	General	0	Under-grad	20	Non-major	18
84-150	3	3.00-3.49	1	D	0						
Grad.	0	3.50-4.00	3	F	0	Electives	0	**** - Means the	ere are not	enough responses	
				Р	0			to be significan	t		
				Ι	0	Other	0				
				?	3						

Course-Section: ECON 302 1			Term	- Fal	<mark>l 201</mark>	1						Enro	llment:	28
Title: Intermed Accounting II											Q	uestion	naires:	6
Instructor: McBride,Charles														
				Fre	quen	cies		In	structor	Course	Org	UMBC	Level	Sect
Questions	NR	NA	1	2	3	4	5	Mean	Rank	Mean	Mean	Mean	Mean	Mean
General						_					_	_		
1. Did you gain new insights, skills from this course	0	0	0	1	1	0	4	4.17	1008/1520	4.17	4.13	4.31	4.33	4.17
2. Did the instructor make clear the expected goals	0	0	0	1	1	1	3	4.00	1086/1520	4.00	4.17	4.27	4.26	4.00
3. Did the exam questions reflect the expected goals	0	0	0	0	1	2	3	4.33	756/1291	4.33	4.27	4.33	4.32	4.33
4. Did other evaluations reflect the expected goals	0	0	0	1	0	0	5	4.50	493/1483	4.50	4.11	4.23	4.25	4.50
5. Did assigned readings contribute to what you learned	0	0	0	1	1	1	3	4.00	803/1417	4.00	4.02	4.08	4.07	4.00
6. Did written assignments contribute to what you learned	0	0	2	1	0	1	2	3.00	1331/1405	3.00	3.96	4.12	4.13	3.00
7. Was the grading system clearly explained	0	0	1	0	0	2	3	4.00	999/1504	4.00	4.23	4.16	4.15	4.00
8. How many times was class cancelled	0	0	0	0	0	6	0	4.00	1435/1519	4.00	4.59	4.70	4.69	4.00
9. How would you grade the overall teaching effectiveness	3	0	1	0	0	1	1	3.33	1349/1495	3.33	3.88	4.11	4.07	3.33
Lecture														
1. Were the instructor's lectures well prepared	2	0	0	1	0	1	2	4.00	1230/1459	4.00	4.43	4.47	4.47	4.00
2. Did the instructor seem interested in the subject	2	0	0	0	0	1	3	4.75	903/1460	4.75	4.70	4.74	4.72	4.75
3. Was lecture material presented and explained clearly	2	0	0	0	1	2	1	4.00	1075/1455	4.00	4.17	4.32	4.31	4.00
4. Did the lectures contribute to what you learned	2	0	0	1	0	2	1	3.75	1234/1456	3.75	4.22	4.34	4.32	3.75
5. Did audiovisual techniques enhance your understanding	2	1	1	0	0	1	1	3.33	1131/1316	3.33	3.73	4.03	4.08	3.33
Discussion														
1. Did class discussions contribute to what you learned	4	0	0	0	1	0	1	4.00	766/1243	4.00	3.82	4.17	4.16	4.00
2. Were all students actively encouraged to participate	4	0	0	0	0	0	2	5.00	1/1241	5.00	4.04	4.33	4.34	5.00
3. Did the instructor encourage fair and open discussion	4	0	0	0	0	0	2	5.00	1/1236	5.00	4.33	4.40	4.41	5.00

Course-Section:	ECON 302 1			Term	- Fall	2 01	L						Enro	llment:	28
Title:	Intermed Accounting II											Q	uestion	naires:	6
Instructor:	McBride,Charles														
					Fre	quen	cies		Ins	structor	Course	Org	UMBC	Level	Sect
	Questions	NR	NA	1	2	3	4	5	Mean	Rank	Mean	Mean	Mean	Mean	Mean
	Discussion														
4. Were special technique	es successful	4	1	0	0	0	0	1	5.00	****/889	****	3.74	4.02	4.02	****

Credits Ea	arned	Cum. GP/	۱	Expected	Grades	Reasons		Туре		Majors	
00-27	0	0.00-0.99	0	А	2	Required for Majors	4	Graduate	0	Major	0
28-55	0	1.00-1.99	0	В	3						
56-83	1	2.00-2.99	2	С	0	General	0	Under-grad	6	Non-major	6
84-150	1	3.00-3.49	1	D	0						
Grad.	0	3.50-4.00	0	F	0	Electives	1	**** - Means the	ere are not	enough responses	
				Р	0			to be significant			
				Ι	0	Other	0				
				?	1						

Course-Section: ECON 311 1			Term	ı - Fal	<mark>l 201</mark>	1						Enro	llment:	26
Title: Interm Microecon Analys											Q	uestion	naires:	9
Instructor: Lord,William A														
				Fre	quen	cies		In	structor	Course	Org	UMBC	Level	Sect
Questions	NR	NA	1	2	3	4	5	Mean	Rank	Mean	Mean	Mean	Mean	Mean
General														
1. Did you gain new insights, skills from this course	0	0	0	0	3	3	3	4.00	1118/1520	4.16	4.13	4.31	4.33	4.00
2. Did the instructor make clear the expected goals	0	0	0	0	2	2	5	4.33	809/1520	4.32	4.17	4.27	4.26	4.33
3. Did the exam questions reflect the expected goals	0	0	0	0	1	2	6	4.56	494/1291	4.41	4.27	4.33	4.32	4.56
4. Did other evaluations reflect the expected goals	0	7	0	0	0	1	1	4.50	****/1483	4.28	4.11	4.23	4.25	****
5. Did assigned readings contribute to what you learned	0	1	0	1	3	1	3	3.75	1040/1417	3.84	4.02	4.08	4.07	3.75
6. Did written assignments contribute to what you learned	0	6	0	1	0	1	1	3.67	1117/1405	3.99	3.96	4.12	4.13	3.67
7. Was the grading system clearly explained	0	0	0	0	2	4	3	4.11	904/1504	4.26	4.23	4.16	4.15	4.11
8. How many times was class cancelled	0	0	0	0	0	4	5	4.56	1076/1519	4.59	4.59	4.70	4.69	4.56
9. How would you grade the overall teaching effectiveness	3	0	0	1	2	2	1	3.50	1288/1495	3.90	3.88	4.11	4.07	3.50
Lecture														
1. Were the instructor's lectures well prepared	0	0	0	0	0	2	7	4.78	427/1459	4.62	4.43	4.47	4.47	4.78
2. Did the instructor seem interested in the subject	0	0	0	0	0	2	7	4.78	864/1460	4.72	4.70	4.74	4.72	4.78
3. Was lecture material presented and explained clearly	0	0	0	0	1	3	5	4.44	711/1455	4.28	4.17	4.32	4.31	4.44
4. Did the lectures contribute to what you learned	0	0	0	0	0	2	7	4.78	356/1456	4.43	4.22	4.34	4.32	4.78
5. Did audiovisual techniques enhance your understanding	0	2	0	0	0	4	3	4.43	383/1316	3.83	3.73	4.03	4.08	4.43
Discussion														
1. Did class discussions contribute to what you learned	6	0	0	0	2	1	0	3.33	1115/1243	3.78	3.82	4.17	4.16	3.33
2. Were all students actively encouraged to participate	6	0	0	0	0	3	0	4.00	922/1241	4.01	4.04	4.33	4.34	4.00
3. Did the instructor encourage fair and open discussion	6	0	0	0	0	2	1	4.33	781/1236	4.33	4.33	4.40	4.41	4.33

Course-Section:	ECON 311 1			Term	- Fall	2 01	1						Enro	llment:	26
Title:	Interm Microecon Analys											Q	uestion	naires:	9
Instructor:	Lord,William A														
					Fre	quen	cies		Ins	structor	Course	Org	UMBC	Level	Sect
	Questions	NR	NA	1	2	3	4	5	Mean	Rank	Mean	Mean	Mean	Mean	Mean
	Discussion														
4. Were special techniqu	es successful	6	1	0	0	1	0	1	4.00	****/889	3.71	3.74	4.02	4.02	****

Credits E	arned	Cum. GP/	4	Expected	Grades	Reasons		Туре		Majors	
00-27	1	0.00-0.99	0	А	2	Required for Majors	7	Graduate	0	Major	1
28-55	1	1.00-1.99	0	В	2						
56-83	1	2.00-2.99	1	С	3	General	1	Under-grad	9	Non-major	8
84-150	3	3.00-3.49	2	D	0						
Grad.	0	3.50-4.00	1	F	0	Electives	0	**** - Means the	ere are not	enough responses	
				Р	0			to be significant			
				I	0	Other	1				
				?	1						

Course-Section:	ECON 311 2			Term	ı - Fal	l 201	1						Enro	lment:	43
Title:	Interm Microecon Analys											Q	uestion	naires:	31
Instructor:	Haselton, Mary G														
					Fre	quen	cies		In	structor	Course	Org	UMBC	Level	Sect
	Questions	NR	NA	1	2	3	4	5	Mean	Rank	Mean	Mean	Mean	Mean	Mean
	General														
1. Did you gain new insi	ghts,skills from this course	1	0	1	1	3	8	17	4.30	874/1520	4.16	4.13	4.31	4.33	4.30
2. Did the instructor ma	ke clear the expected goals	2	0	0	2	4	9	14	4.21	940/1520	4.32	4.17	4.27	4.26	4.21
3. Did the exam question	ns reflect the expected goals	1	0	0	0	4	7	19	4.50	546/1291	4.41	4.27	4.33	4.32	4.50
4. Did other evaluations	reflect the expected goals	1	12	0	0	3	6	9	4.33	713/1483	4.28	4.11	4.23	4.25	4.33
5. Did assigned readings	s contribute to what you learned	0	6	4	0	7	5	9	3.60	1139/1417	3.84	4.02	4.08	4.07	3.60
6. Did written assignmer	nts contribute to what you learned	1	19	1	0	1	3	6	4.18	725/1405	3.99	3.96	4.12	4.13	4.18
7. Was the grading system	em clearly explained	1	0	0	1	4	5	20	4.47	489/1504	4.26	4.23	4.16	4.15	4.47
8. How many times was	class cancelled	1	0	0	0	0	0	30	5.00	1/1519	4.59	4.59	4.70	4.69	5.00
9. How would you grade	e the overall teaching effectiveness	10	0	0	0	4	13	4	4.00	891/1495	3.90	3.88	4.11	4.07	4.00
	Lecture														
1. Were the instructor's	lectures well prepared	2	0	1	1	2	12	13	4.21	1132/1459	4.62	4.43	4.47	4.47	4.21
2. Did the instructor see	m interested in the subject	3	0	0	0	2	5	21	4.68	1036/1460	4.72	4.70	4.74	4.72	4.68
3. Was lecture material	presented and explained clearly	2	0	1	2	3	14	9	3.97	1109/1455	4.28	4.17	4.32	4.31	3.97
4. Did the lectures contr	ibute to what you learned	2	0	1	1	2	12	13	4.21	991/1456	4.43	4.22	4.34	4.32	4.21
5. Did audiovisual techn	iques enhance your understanding	2	15	2	0	5	4	3	3.43	1096/1316	3.83	3.73	4.03	4.08	3.43
	Discussion		-		-		-								
1. Did class discussions	contribute to what you learned	19	0	1	0	4	1	6	3.92	840/1243	3.78	3.82	4.17	4.16	3.92
2. Were all students acti	vely encouraged to participate	19	0	0	1	3	0	8	4.25	770/1241	4.01	4.04	4.33	4.34	4.25
3. Did the instructor end	ourage fair and open discussion	19	0	0	0	1	2	9	4.67	505/1236	4.33	4.33	4.40	4.41	4.67
4. Were special techniqu	ies successful	19	7	0	1	0	1	3	4.20	****/889	3.71	3.74	4.02	4.02	****

Course-Section: ECON 311 2			Term	ı - Fal	<mark>l 201</mark> :	1						Enro	llment:	43
Title: Interm Microecon Analys											Q	uestion	naires:	31
Instructor: Haselton,Mary G														
				Fre	quen	cies		Ins	tructor	Course	Org	UMBC	Level	Sect
Questions	NR	NA	1	2	3	4	5	Mean	Rank	Mean	Mean	Mean	Mean	Mean
Laboratory														
2. Were you provided with adequate background information	29	0	1	0	0	0	1	3.00	****/165	****	3.25	4.19	4.15	****
Seminar														
2. Was the instructor available for individual attention	29	1	0	0	0	0	1	5.00	****/66	****	****	4.55	4.35	****
Field Work														
1. Did field experience contribute to what you learned	29	0	0	0	0	0	2	5.00	****/32	****	****	4.36	3.94	****
2. Did you clearly understand your evaluation criteria	29	0	0	0	1	0	1	4.00	****/31	****	****	4.15	3.82	****
4. To what degree could you discuss your evaluations	29	1	0	0	0	0	1	5.00	****/27	****	****	4.23	4.32	****
Self Paced														
1. Did self-paced system contribute to what you learned	29	0	0	0	0	0	2	5.00	****/24	****	3.56	4.17	3.90	****
2. Did study questions make clear the expected goal	29	0	0	0	0	1	1	4.50	****/15	****	3.50	4.17	4.60	****
3. Were your contacts with the instructor helpful	29	0	0	0	0	0	2	5.00	****/22	****	3.36	4.07	3.91	****
4. Was the feedback/tutoring by proctors helpful	29	1	0	0	0	0	1	5.00	****/15	****	3.00	4.06	4.40	****

Course-Section:	ECON 311 2			Term	- Fall	201	1						Enro	llment:	43
Title:	Interm Microecon Analys											Q	uestion	naires:	31
Instructor:	Haselton, Mary G														
					Free	quene	cies		Ins	structor	Course	Org	UMBC	Level	Sect
	Questions	NR	NA	1	2	3	4	5	Mean	Rank	Mean	Mean	Mean	Mean	Mean
	Self Paced														
5. Were there enough pr	octors for all the students	29	1	0	0	0	0	1	5.00	****/12	****	4.09	4.16	4.70	****

Credits Ea	arned	Cum. GP/	4	Expected	Grades	Reasons		Туре		Majors	
00-27	0	0.00-0.99	0	А	12	Required for Majors	19	Graduate	0	Major	8
28-55	5	1.00-1.99	1	В	9						
56-83	5	2.00-2.99	7	С	2	General	0	Under-grad	31	Non-major	23
84-150	2	3.00-3.49	1	D	0						
Grad.	0	3.50-4.00	1	F	0	Electives	0	**** - Means the	ere are not	enough responses	
				Р	0			to be significan	t		
				I	0	Other	1				
				?	8						

Course-Section:	ECON 311 3			Term	- Fal	l 201	1						Enro	llment:	40
Title:	Interm Microecon Analys											Q	uestion	naires:	26
Instructor:	Ma,Bing														
					Fre	quen	cies		In	structor	Course	Org	UMBC	Level	Sect
	Questions	NR	NA	1	2	3	4	5	Mean	Rank	Mean	Mean	Mean	Mean	Mean
	General														
1. Did you gain new insi	ghts,skills from this course	1	0	0	2	0	8	15	4.44	695/1520	4.16	4.13	4.31	4.33	4.44
2. Did the instructor mal	ke clear the expected goals	1	0	0	1	1	7	16	4.52	555/1520	4.32	4.17	4.27	4.26	4.52
3. Did the exam question	ns reflect the expected goals	1	0	0	0	3	6	16	4.52	525/1291	4.41	4.27	4.33	4.32	4.52
4. Did other evaluations	reflect the expected goals	1	8	0	1	2	5	9	4.29	757/1483	4.28	4.11	4.23	4.25	4.29
5. Did assigned readings	contribute to what you learned	1	9	1	0	3	5	7	4.06	767/1417	3.84	4.02	4.08	4.07	4.06
6. Did written assignmer	nts contribute to what you learned	2	13	0	0	2	4	5	4.27	635/1405	3.99	3.96	4.12	4.13	4.27
7. Was the grading syste	em clearly explained	4	0	0	1	1	9	11	4.36	619/1504	4.26	4.23	4.16	4.15	4.36
8. How many times was	class cancelled	1	0	0	0	1	19	5	4.16	1371/1519	4.59	4.59	4.70	4.69	4.16
9. How would you grade	the overall teaching effectiveness	7	0	0	0	0	7	12	4.63	239/1495	3.90	3.88	4.11	4.07	4.63
	Lecture														
1. Were the instructor's	lectures well prepared	4	0	0	0	0	2	20	4.91	199/1459	4.62	4.43	4.47	4.47	4.91
2. Did the instructor see	m interested in the subject	4	0	0	0	1	3	18	4.77	864/1460	4.72	4.70	4.74	4.72	4.77
3. Was lecture material	presented and explained clearly	4	0	0	1	1	6	14	4.50	637/1455	4.28	4.17	4.32	4.31	4.50
4. Did the lectures contr	ibute to what you learned	4	0	0	1	0	3	18	4.73	425/1456	4.43	4.22	4.34	4.32	4.73
5. Did audiovisual techni	iques enhance your understanding	4	15	1	1	1	1	3	3.57	1030/1316	3.83	3.73	4.03	4.08	3.57
	Discussion														
1. Did class discussions	contribute to what you learned	13	0	1	0	2	4	6	4.08	748/1243	3.78	3.82	4.17	4.16	4.08
2. Were all students acti	vely encouraged to participate	13	0	1	1	3	3	5	3.77	1052/1241	4.01	4.04	4.33	4.34	3.77
3. Did the instructor end	ourage fair and open discussion	13	0	0	1	4	2	6	4.00	947/1236	4.33	4.33	4.40	4.41	4.00
4. Were special techniqu	ies successful	13	6	1	0	2	1	3	3.71	632/889	3.71	3.74	4.02	4.02	3.71

Course-Section:	ECON 311 3			Term	ı - Fal	I 201 :	1						Enro	llment:	40
Title:	Interm Microecon Analys											Q	uestion	naires:	26
Instructor:	Ma,Bing														
					Fre	quen	cies		In	structor	Course	Org	UMBC	Level	Sect
	Questions	NR	NA	1	2	3	4	5	Mean	Rank	Mean	Mean	Mean	Mean	Mear
	Laboratory														
2. Were you provided wi	ith adequate background information	24	0	1	0	1	0	0	2.00	****/165	****	3.25	4.19	4.15	****
3. Were necessary mate	rials available for lab activities	24	1	0	0	1	0	0	3.00	****/160	****	****	4.45	4.47	****
4. Did the lab instructor	provide assistance	24	1	0	1	0	0	0	2.00	****/158	****	****	4.36	4.31	****
5. Were requirements fo	or lab reports clearly specified	24	1	0	1	0	0	0	2.00	****/150	****	****	4.05	3.98	****
	Seminar														
1. Were assigned topics	relevant to the announced theme	23	1	0	1	0	0	1	3.50	****/67	****	****	4.60	4.75	****
2. Was the instructor av	ailable for individual attention	23	1	0	0	1	0	1	4.00	****/66	****	****	4.55	4.35	****
3. Did research projects	contribute to what you learned	23	1	0	1	0	0	1	3.50	****/62	****	3.00	4.54	4.55	****
4. Did presentations con	tribute to what you learned	23	1	0	1	0	0	1	3.50	****/68	****	****	4.59	4.63	****
5. Were criteria for grad	ing made clear	23	0	0	0	1	0	2	4.33	****/66	****	****	4.20	4.14	****
	Field Work														
1. Did field experience c	ontribute to what you learned	24	0	0	0	1	0	1	4.00	****/32	****	****	4.36	3.94	****
2. Did you clearly under	stand your evaluation criteria	24	0	0	0	1	0	1	4.00	****/31	****	****	4.15	3.82	****
3. Was the instructor av	ailable for consultation	24	0	0	0	1	0	1	4.00	****/23	****	****	4.48	4.77	****
4. To what degree could	l you discuss your evaluations	24	0	0	1	0	0	1	3.50	****/27	****	****	4.23	4.32	****
5. Did conferences help	you carry out field activities	24	1	0	1	0	0	0	2.00	****/20	****	****	4.23	4.50	****
	Self Paced														
1. Did self-paced system	n contribute to what you learned	23	0	0	0	2	0	1	3.67	****/24	****	3.56	4.17	3.90	****
2. Did study questions m	nake clear the expected goal	23	0	0	1	0	0	2	4.00	****/15	****	3.50	4.17	4.60	****
3. Were your contacts w	ith the instructor helpful	23	0	0	0	2	0	1	3.67	****/22	****	3.36	4.07	3.91	****
4. Was the feedback/tut	oring by proctors helpful	23	1	0	1	0	0	1	3.50	****/15	****	3.00	4.06	4.40	****

Run Date: 1/31/2012 11:41:19 AM

Course-Section:	ECON 311 3			Term	- Fal	l 201	L						Enro	llment:	40
Title:	Interm Microecon Analys											Q	uestion	naires:	26
Instructor:	Ma,Bing														
					Fre	quen	cies		Ins	tructor	Course	Org	UMBC	Level	Sect
	Questions	NR	NA	1	2	3	4	5	Mean	Rank	Mean	Mean	Mean	Mean	Mean
	Self Paced														
5. Were there enough pr	octors for all the students	23	1	0	1	0	0	1	3.50	****/12	****	4.09	4.16	4.70	****

Credits E	arned	Cum. GP/	4	Expected	Grades	Reasons		Туре		Majors	
00-27	1	0.00-0.99	1	А	11	Required for Majors	14	Graduate	0	Major	1
28-55	3	1.00-1.99	0	В	6						
56-83	5	2.00-2.99	2	С	1	General	0	Under-grad	26	Non-major	25
84-150	0	3.00-3.49	4	D	1						
Grad.	0	3.50-4.00	5	F	0	Electives	1	**** - Means th	ere are not	enough responses	
				Р	0			to be significan	it		
				I	0	Other	0				
				?	7						

Course-Section:	ECON 311 4			Term	ı - Fal	l 201	1						Enro	llment:	40
Title:	Interm Microecon Analys											Q	uestion	naires:	18
Instructor:	Lord,William A														
					Fre	quen	cies		In	structor	Course	Org	UMBC	Level	Sect
	Questions	NR	NA	1	2	3	4	5	Mean	Rank	Mean	Mean	Mean	Mean	Mear
	General														
1. Did you gain new insi	ghts,skills from this course	1	0	0	1	4	8	4	3.88	1229/1520	4.16	4.13	4.31	4.33	3.88
2. Did the instructor mal	ke clear the expected goals	1	0	0	0	2	9	6	4.24	912/1520	4.32	4.17	4.27	4.26	4.24
3. Did the exam question	ns reflect the expected goals	1	0	1	0	3	6	7	4.06	949/1291	4.41	4.27	4.33	4.32	4.06
4. Did other evaluations	reflect the expected goals	1	8	0	0	2	3	4	4.22	831/1483	4.28	4.11	4.23	4.25	4.22
5. Did assigned readings	Did assigned readings contribute to what you learned				1	3	4	7	3.94	893/1417	3.84	4.02	4.08	4.07	3.94
6. Did written assignmer	Did written assignments contribute to what you learned				0	0	4	2	3.86	1002/1405	3.99	3.96	4.12	4.13	3.86
7. Was the grading syste	em clearly explained	1	0	1	1	1	6	8	4.12	904/1504	4.26	4.23	4.16	4.15	4.12
8. How many times was	class cancelled	1	0	0	0	0	6	11	4.65	978/1519	4.59	4.59	4.70	4.69	4.65
9. How would you grade	the overall teaching effectiveness	5	0	0	1	6	5	1	3.46	1301/1495	3.90	3.88	4.11	4.07	3.46
	Lecture														
1. Were the instructor's	lectures well prepared	4	0	0	1	0	3	10	4.57	748/1459	4.62	4.43	4.47	4.47	4.57
2. Did the instructor see	m interested in the subject	3	0	0	0	1	3	11	4.67	1048/1460	4.72	4.70	4.74	4.72	4.67
3. Was lecture material	presented and explained clearly	4	0	0	1	2	4	7	4.21	955/1455	4.28	4.17	4.32	4.31	4.21
4. Did the lectures contr	ibute to what you learned	4	0	0	1	4	3	6	4.00	1094/1456	4.43	4.22	4.34	4.32	4.00
5. Did audiovisual techni	iques enhance your understanding	5	3	1	1	1	2	5	3.90	830/1316	3.83	3.73	4.03	4.08	3.90
	Discussion														
1. Did class discussions	contribute to what you learned	17	0	0	0	0	1	0	4.00	****/1243	3.78	3.82	4.17	4.16	****
2. Were all students acti	vely encouraged to participate	17	0	1	0	0	0	0	1.00	****/1241	4.01	4.04	4.33	4.34	****
3. Did the instructor enc	ourage fair and open discussion	17	0	0	0	1	0	0	3.00	****/1236	4.33	4.33	4.40	4.41	****
	Laboratory														
1. Did the lab increase u	nderstanding of the material	16	1	0	0	1	0	0	3.00	****/164	****	3.00	4.15	4.12	****

Course-Section: ECON 311 4			Term	- Fal	l 201	1						Enro	llment:	40
Title: Interm Microecon Analys							2				Q	uestion	naires:	18
Instructor: Lord,William A														
				Fre	quen	cies		In	structor	Course	Org	UMBC	Level	Sect
Questions	NR	NA	1	2	3	4	5	Mean	Rank	Mean	Mean	Mean	Mean	Mean
Laboratory														
2. Were you provided with adequate background information	17	0	0	0	0	0	1	5.00	****/165	****	3.25	4.19	4.15	****
3. Were necessary materials available for lab activities	16	1	0	0	0	0	1	5.00	****/160	****	****	4.45	4.47	****
4. Did the lab instructor provide assistance	16	1	0	0	0	0	1	5.00	****/158	****	****	4.36	4.31	****
5. Were requirements for lab reports clearly specified	16	1	0	0	0	0	1	5.00	****/150	****	****	4.05	3.98	****
Seminar														
3. Did research projects contribute to what you learned	16	1	0	0	1	0	0	3.00	****/62	****	3.00	4.54	4.55	****
4. Did presentations contribute to what you learned	16	1	0	0	0	1	0	4.00	****/68	****	****	4.59	4.63	****
5. Were criteria for grading made clear	16	1	0	0	0	1	0	4.00	****/66	****	****	4.20	4.14	****

Credits Ea	arned	Cum. GP/	4	Expected	Grades	Reasons		Туре		Majors	
00-27	1	0.00-0.99	0	А	4	Required for Majors	10	Graduate	0	Major	4
28-55	1	1.00-1.99	0	В	7						
56-83	4	2.00-2.99	2	С	4	General	0	Under-grad	18	Non-major	14
84-150	2	3.00-3.49	3	D	0						
Grad.	0	3.50-4.00	3	F	0	Electives	3	**** - Means the	ere are not	enough responses	
				Р	0			to be significan	t		
				I	0	Other	0				
				?	3						

Course-Section:	ECON 312 1			Term	ı - Fal	l 201	1						Enro	llment:	45
Title:	Interm Macroecon Analys											Q	uestion	naires:	25
Instructor:	Cinyabuguma,Mat														
					Fre	quen	cies		In	structor	Course	Org	UMBC	Level	Sect
	Questions	NR	NA	1	2	3	4	5	Mean	Rank	Mean	Mean	Mean	Mean	Mean
	General														
1. Did you gain new insi	ghts,skills from this course	2	0	1	0	5	10	7	3.96	1168/1520	4.21	4.13	4.31	4.33	3.96
2. Did the instructor ma	ke clear the expected goals	2	0	1	2	5	6	9	3.87	1212/1520	4.06	4.17	4.27	4.26	3.87
3. Did the exam question	ns reflect the expected goals	2	0	0	2	3	5	13	4.26	809/1291	4.31	4.27	4.33	4.32	4.26
4. Did other evaluations	reflect the expected goals	2	3	1	0	6	4	9	4.00	1010/1483	4.08	4.11	4.23	4.25	4.00
5. Did assigned readings	Did assigned readings contribute to what you learned				2	1	3	8	4.00	803/1417	4.00	4.02	4.08	4.07	4.00
6. Did written assignmer	Did written assignments contribute to what you learned				1	4	4	6	3.81	1034/1405	3.96	3.96	4.12	4.13	3.81
7. Was the grading system	em clearly explained	2	0	1	2	5	6	9	3.87	1134/1504	4.35	4.23	4.16	4.15	3.87
8. How many times was	class cancelled	2	0	0	0	2	15	6	4.17	1365/1519	4.59	4.59	4.70	4.69	4.17
9. How would you grade	e the overall teaching effectiveness	5	3	2	3	3	6	3	3.29	1363/1495	3.78	3.88	4.11	4.07	3.29
	Lecture														
1. Were the instructor's	lectures well prepared	4	0	0	2	6	7	6	3.81	1324/1459	4.35	4.43	4.47	4.47	3.81
2. Did the instructor see	m interested in the subject	4	0	0	0	4	4	13	4.43	1253/1460	4.63	4.70	4.74	4.72	4.43
3. Was lecture material	presented and explained clearly	4	0	3	1	2	6	9	3.81	1220/1455	4.26	4.17	4.32	4.31	3.81
4. Did the lectures contr	ibute to what you learned	5	0	2	2	3	4	9	3.80	1217/1456	4.26	4.22	4.34	4.32	3.80
5. Did audiovisual techn	iques enhance your understanding	5	10	0	0	2	3	5	4.30	489/1316	4.40	3.73	4.03	4.08	4.30
	Discussion														
1. Did class discussions	contribute to what you learned	17	0	1	0	1	1	5	4.13	724/1243	3.69	3.82	4.17	4.16	4.13
2. Were all students acti	ively encouraged to participate	16	0	1	0	1	2	5	4.11	874/1241	3.63	4.04	4.33	4.34	4.11
3. Did the instructor end	ourage fair and open discussion	16	0	0	1	1	2	5	4.22	842/1236	3.83	4.33	4.40	4.41	4.22
4. Were special techniqu	ues successful	16	7	0	0	0	0	2	5.00	****/889	****	3.74	4.02	4.02	****

Course-Section:	ECON 312 1			Term	ı - Fal	l 201	1						Enro	llment:	45
Title:	Interm Macroecon Analys											Q	uestion	naires:	25
Instructor:	Cinyabuguma, Mat														
					Fre	quen	cies		Ins	structor	Course	Org	UMBC	Level	Sect
	Questions	NR	NA	1	2	3	4	5	Mean	Rank	Mean	Mean	Mean	Mean	Mean
	Laboratory														
1. Did the lab increase u	inderstanding of the material	23	1	0	0	0	0	1	5.00	****/164	****	3.00	4.15	4.12	****
2. Were you provided with	ith adequate background information	23	0	0	0	0	1	1	4.50	****/165	****	3.25	4.19	4.15	****
3. Were necessary mate	Were necessary materials available for lab activities				0	0	0	1	5.00	****/160	****	****	4.45	4.47	****
4. Did the lab instructor	Did the lab instructor provide assistance					0	0	1	5.00	****/158	****	****	4.36	4.31	****
5. Were requirements for	r lab reports clearly specified	23	1	0	0	0	0	1	5.00	****/150	****	****	4.05	3.98	****
	Seminar														
3. Did research projects	contribute to what you learned	23	1	0	0	0	0	1	5.00	****/62	****	3.00	4.54	4.55	****
4. Did presentations con	tribute to what you learned	23	1	0	0	0	0	1	5.00	****/68	****	****	4.59	4.63	****
5. Were criteria for grad	ing made clear	23	1	0	0	0	0	1	5.00	****/66	****	****	4.20	4.14	****
	Field Work														
1. Did field experience c	ontribute to what you learned	23	0	0	0	0	1	1	4.50	****/32	****	****	4.36	3.94	****
2. Did you clearly under	stand your evaluation criteria	23	0	0	0	0	1	1	4.50	****/31	****	****	4.15	3.82	****
	Self Paced														
1. Did self-paced system	n contribute to what you learned	24	0	0	0	0	1	0	4.00	****/24	****	3.56	4.17	3.90	****
2. Did study questions m	nake clear the expected goal	23	1	0	0	0	0	1	5.00	****/15	****	3.50	4.17	4.60	****
4. Was the feedback/tut	oring by proctors helpful	23	1	0	0	0	0	1	5.00	****/15	****	3.00	4.06	4.40	****

Course-Section:	ECON 312 1			Term	- Fall	201	L						Enro	llment:	45
Title:	Interm Macroecon Analys											Q	uestion	naires:	25
Instructor:	Cinyabuguma, Mat														
					Free	quene	cies		Ins	structor	Course	Org	UMBC	Level	Sect
	Questions	NR	NA	1	2	3	4	5	Mean	Rank	Mean	Mean	Mean	Mean	Mean
	Self Paced														
5. Were there enough p	roctors for all the students	23	1	0	0	0	0	1	5.00	****/12	****	4.09	4.16	4.70	****

Credits E	arned	Cum. GP/	4	Expected	Grades	Reasons		Туре		Majors	
00-27	1	0.00-0.99	1	А	7	Required for Majors	13	Graduate	0	Major	3
28-55	1	1.00-1.99	0	В	4						
56-83	4	2.00-2.99	1	С	1	General	0	Under-grad	25	Non-major	22
84-150	1	3.00-3.49	0	D	0						
Grad.	0	3.50-4.00	2	F	0	Electives	0	**** - Means th	ere are not	enough responses	
				Р	0			to be significan	it		
				I	0	Other	0				
				?	13						

Course-Section:	ECON 312 2			Term	ı - Fal	<mark>l 201</mark>	1						Enro	llment:	40
Title:	Interm Macroecon Analys											Q	uestion	naires:	28
Instructor:	Rose,Morgan J														
					Fre	quen	cies		In	structor	Course	Org	UMBC	Level	Sect
	Questions	NR	NA	1	2	3	4	5	Mean	Rank	Mean	Mean	Mean	Mean	Mean
	General														
1. Did you gain new insi	ghts,skills from this course	0	0	1	0	1	9	17	4.46	666/1520	4.21	4.13	4.31	4.33	4.46
2. Did the instructor ma	ke clear the expected goals	0	0	0	1	5	8	14	4.25	893/1520	4.06	4.17	4.27	4.26	4.25
3. Did the exam questio	ns reflect the expected goals	0	0	0	2	2	8	16	4.36	739/1291	4.31	4.27	4.33	4.32	4.36
4. Did other evaluations	reflect the expected goals	0	16	0	2	0	4	6	4.17	895/1483	4.08	4.11	4.23	4.25	4.17
5. Did assigned readings	Did assigned readings contribute to what you learned				1	5	8	10	4.00	803/1417	4.00	4.02	4.08	4.07	4.00
6. Did written assignmen	nts contribute to what you learned	0	19	1	0	2	0	6	4.11	784/1405	3.96	3.96	4.12	4.13	4.11
7. Was the grading system	em clearly explained	0	0	1	0	0	1	26	4.82	133/1504	4.35	4.23	4.16	4.15	4.82
8. How many times was	class cancelled	0	0	0	0	0	0	28	5.00	1/1519	4.59	4.59	4.70	4.69	5.00
9. How would you grade	e the overall teaching effectiveness	9	0	0	0	2	10	7	4.26	650/1495	3.78	3.88	4.11	4.07	4.26
	Lecture														
1. Were the instructor's	lectures well prepared	0	0	0	1	0	0	27	4.89	216/1459	4.35	4.43	4.47	4.47	4.89
2. Did the instructor see	m interested in the subject	0	0	0	1	1	0	26	4.82	753/1460	4.63	4.70	4.74	4.72	4.82
3. Was lecture material	presented and explained clearly	0	0	0	0	1	6	21	4.71	387/1455	4.26	4.17	4.32	4.31	4.71
4. Did the lectures contr	ibute to what you learned	0	0	1	0	1	2	24	4.71	439/1456	4.26	4.22	4.34	4.32	4.71
5. Did audiovisual techn	iques enhance your understanding	0	20	0	0	1	2	5	4.50	312/1316	4.40	3.73	4.03	4.08	4.50
	Discussion		-	-	-		-								c
1. Did class discussions	contribute to what you learned	20	0	3	0	0	2	3	3.25	1142/1243	3.69	3.82	4.17	4.16	3.25
2. Were all students act	vely encouraged to participate	21	0	2	0	1	3	1	3.14	1193/1241	3.63	4.04	4.33	4.34	3.14
3. Did the instructor end	ourage fair and open discussion	21	0	2	0	1	1	3	3.43	1157/1236	3.83	4.33	4.40	4.41	3.43
4. Were special techniqu	ies successful	21	6	0	1	0	0	0	2.00	****/889	****	3.74	4.02	4.02	****

Course-Section:	ECON 312 2			Tern	ı - Fal	<mark>l 201</mark>	1						Enro	llment:	40
Title:	Interm Macroecon Analys											Q	uestion	naires:	28
Instructor:	Rose,Morgan J														
					Fre	quen	cies		Ins	structor	Course	Org	UMBC	Level	Sect
	Questions	NR	NA	1	2	3	4	5	Mean	Rank	Mean	Mean	Mean	Mean	Mean
	Laboratory														
2. Were you provided w	ith adequate background information	26	0	1	0	1	0	0	2.00	****/165	****	3.25	4.19	4.15	****
3. Were necessary mate	rials available for lab activities	26	1	1	0	0	0	0	1.00	****/160	****	****	4.45	4.47	****
	Seminar														
1. Were assigned topics	relevant to the announced theme	26	1	0	0	0	0	1	5.00	****/67	****	****	4.60	4.75	****
2. Was the instructor av	ailable for individual attention	26	1	0	0	1	0	0	3.00	****/66	****	****	4.55	4.35	****
	Field Work														
1. Did field experience c	ontribute to what you learned	26	0	0	0	0	0	2	5.00	****/32	****	****	4.36	3.94	****
2. Did you clearly under	stand your evaluation criteria	26	0	0	0	0	0	2	5.00	****/31	****	****	4.15	3.82	****
3. Was the instructor av	ailable for consultation	26	0	0	0	1	0	1	4.00	****/23	****	****	4.48	4.77	****
4. To what degree could	l you discuss your evaluations	26	1	0	0	0	0	1	5.00	****/27	****	****	4.23	4.32	****
5. Did conferences help	you carry out field activities	26	1	0	0	0	0	1	5.00	****/20	****	****	4.23	4.50	****
	Self Paced														
1. Did self-paced system	n contribute to what you learned	26	0	0	0	0	0	2	5.00	****/24	****	3.56	4.17	3.90	****
2. Did study questions n	nake clear the expected goal	26	0	0	0	1	0	1	4.00	****/15	****	3.50	4.17	4.60	****
3. Were your contacts w	vith the instructor helpful	26	1	0	0	0	0	1	5.00	****/22	****	3.36	4.07	3.91	****
4. Was the feedback/tut	oring by proctors helpful	26	1	0	0	0	0	1	5.00	****/15	****	3.00	4.06	4.40	****

Course-Section:	ECON 312 2			Term	- Fall	l 201	1						Enro	llment:	40
Title:	Interm Macroecon Analys											Q	uestion	naires:	28
Instructor:	Rose,Morgan J														
					Fre	quen	cies		Ins	structor	Course	Org	UMBC	Level	Sect
	Questions	NR	NA	1	2	3	4	5	Mean	Rank	Mean	Mean	Mean	Mean	Mean
	Self Paced														
5. Were there enough p	roctors for all the students	26	1	0	0	0	0	1	5.00	****/12	****	4.09	4.16	4.70	****

Credits Ea	arned	Cum. GP/	4	Expected	Grades	Reasons		Туре		Majors	
00-27	0	0.00-0.99	0	А	12	Required for Majors	26	Graduate	0	Major	7
28-55	6	1.00-1.99	0	В	5						
56-83	6	2.00-2.99	4	С	8	General	0	Under-grad	28	Non-major	21
84-150	3	3.00-3.49	5	D	0						
Grad.	0	3.50-4.00	8	F	0	Electives	0	**** - Means th	ere are not	enough responses	
				Р	0			to be significan	t		
				I	0	Other	1				
				?	2						

Course-Section: ECON 320 1			Term	ı - Fal	<mark>l 201</mark>	1						Enro	llment:	<mark>49</mark>
Title: Quant Mthds:Management											Q	uestion	naires:	29
Instructor: Palmateer,Jason														
				Fre	quen	cies		In	structor	Course	Org	UMBC	Level	Sect
Questions	NR	NA	1	2	3	4	5	Mean	Rank	Mean	Mean	Mean	Mean	Mean
General														
1. Did you gain new insights, skills from this course	1	0	2	0	3	11	12	4.11	1058/1520	4.11	4.13	4.31	4.33	4.11
2. Did the instructor make clear the expected goals	1	0	1	0	4	9	14	4.25	893/1520	4.25	4.17	4.27	4.26	4.25
3. Did the exam questions reflect the expected goals	2	1	0	1	2	8	15	4.42	666/1291	4.42	4.27	4.33	4.32	4.42
4. Did other evaluations reflect the expected goals	3	8	0	0	3	5	10	4.39	658/1483	4.39	4.11	4.23	4.25	4.39
5. Did assigned readings contribute to what you learned	2	8	2	0	4	7	6	3.79	1022/1417	3.79	4.02	4.08	4.07	3.79
6. Did written assignments contribute to what you learned	2	7	1	1	4	8	6	3.85	1002/1405	3.85	3.96	4.12	4.13	3.85
7. Was the grading system clearly explained	3	0	0	2	7	4	13	4.08	940/1504	4.08	4.23	4.16	4.15	4.08
8. How many times was class cancelled	2	0	1	1	10	11	4	3.59	1509/1519	3.59	4.59	4.70	4.69	3.59
9. How would you grade the overall teaching effectiveness	12	0	0	0	2	9	6	4.24	684/1495	4.24	3.88	4.11	4.07	4.24
Lecture														
1. Were the instructor's lectures well prepared	5	0	0	0	1	5	18	4.71	552/1459	4.71	4.43	4.47	4.47	4.71
2. Did the instructor seem interested in the subject	5	0	0	0	2	8	14	4.50	1195/1460	4.50	4.70	4.74	4.72	4.50
3. Was lecture material presented and explained clearly	5	0	1	0	1	7	15	4.46	699/1455	4.46	4.17	4.32	4.31	4.46
4. Did the lectures contribute to what you learned	5	1	1	0	0	7	15	4.52	662/1456	4.52	4.22	4.34	4.32	4.52
5. Did audiovisual techniques enhance your understanding	7	6	2	1	2	6	5	3.69	976/1316	3.69	3.73	4.03	4.08	3.69
Discussion		-			-	-								-
1. Did class discussions contribute to what you learned	20	0	1	0	1	2	5	4.11	732/1243	4.11	3.82	4.17	4.16	4.11
2. Were all students actively encouraged to participate	20	0	1	1	1	4	2	3.56	1122/1241	3.56	4.04	4.33	4.34	3.56
3. Did the instructor encourage fair and open discussion	19	0	0	1	2	3	4	4.00	947/1236	4.00	4.33	4.40	4.41	4.00

Course-Section:	ECON 320 1			Term	- Fall	201	L						Enro	llment:	<mark>49</mark>
Title:	Quant Mthds:Management							2				Q	uestion	naires:	29
Instructor:	Palmateer, Jason														
					Fre	quene	cies		In	structor	Course	Org	UMBC	Level	Sect
	Questions	NR	NA	1	2	3	4	5	Mean	Rank	Mean	Mean	Mean	Mean	Mean
	Discussion														
4. Were special techniqu	es successful	19	4	0	1	2	3	0	3.33	****/889	****	3.74	4.02	4.02	****

Credits E	Earned	Cum. GP/	4	Expected	Grades	Reasons		Туре		Majors	
00-27	0	0.00-0.99	0	А	8	Required for Majors	18	Graduate	0	Major	4
28-55	1	1.00-1.99	0	В	7						
56-83	2	2.00-2.99	4	С	3	General	0	Under-grad	29	Non-major	25
84-150	10	3.00-3.49	6	D	0						
Grad.	0	3.50-4.00	4	F	0	Electives	1	**** - Means the	ere are not	enough responses	
				Р	0			to be significan	t		
				I	0	Other	0				
				?	11						

Course-Section:	ECON 374 1			Term	ı - Fal	<mark>l 201</mark> :	1						Enro	llment:	30
Title:	Fund Financial Mgmt											Q	uestion	naires:	22
Instructor:	Lamdin,Douglas														
					Fre	quen	cies		In	structor	Course	Org	UMBC	Level	Sect
	Questions	NR	NA	1	2	3	4	5	Mean	Rank	Mean	Mean	Mean	Mean	Mean
	General														
1. Did you gain new insi	ghts,skills from this course	0	0	0	1	1	3	17	4.64	439/1520	4.54	4.13	4.31	4.33	4.64
2. Did the instructor make	ke clear the expected goals	0	0	0	0	1	5	16	4.68	333/1520	4.64	4.17	4.27	4.26	4.68
3. Did the exam question	ns reflect the expected goals	0	0	0	0	1	5	16	4.68	367/1291	4.57	4.27	4.33	4.32	4.68
4. Did other evaluations	reflect the expected goals	1	1	1	0	3	5	11	4.25	800/1483	4.40	4.11	4.23	4.25	4.25
5. Did assigned readings	contribute to what you learned	2	4	0	0	0	6	10	4.63	264/1417	4.38	4.02	4.08	4.07	4.63
6. Did written assignmer	nts contribute to what you learned	2	5	0	0	3	2	10	4.47	433/1405	4.30	3.96	4.12	4.13	4.47
7. Was the grading syste	em clearly explained	1	0	0	0	2	3	16	4.67	272/1504	4.75	4.23	4.16	4.15	4.67
8. How many times was	class cancelled	1	0	0	0	0	9	12	4.57	1055/1519	4.76	4.59	4.70	4.69	4.57
9. How would you grade	the overall teaching effectiveness	10	0	0	1	2	4	5	4.08	835/1495	4.20	3.88	4.11	4.07	4.08
	Lecture														
1. Were the instructor's	lectures well prepared	4	0	0	0	0	0	18	5.00	1/1459	4.91	4.43	4.47	4.47	5.00
2. Did the instructor see	m interested in the subject	4	0	0	0	0	1	17	4.94	326/1460	4.91	4.70	4.74	4.72	4.94
3. Was lecture material p	presented and explained clearly	4	0	0	0	0	2	16	4.89	184/1455	4.86	4.17	4.32	4.31	4.89
4. Did the lectures contri	ibute to what you learned	4	0	0	0	0	2	16	4.89	223/1456	4.77	4.22	4.34	4.32	4.89
5. Did audiovisual techni	ques enhance your understanding	5	0	0	0	3	1	13	4.59	248/1316	4.29	3.73	4.03	4.08	4.59
	Discussion		-	-	-	-	-	-							
1. Did class discussions of	contribute to what you learned	13	0	1	1	1	1	5	3.89	859/1243	3.89	3.82	4.17	4.16	3.89
2. Were all students acti	vely encouraged to participate	12	0	1	0	2	2	5	4.00	922/1241	4.00	4.04	4.33	4.34	4.00
3. Did the instructor enc	ourage fair and open discussion	12	0	0	0	3	1	6	4.30	806/1236	4.30	4.33	4.40	4.41	4.30
4. Were special techniqu	ies successful	12	4	0	1	1	0	4	4.17	385/889	4.17	3.74	4.02	4.02	4.17

Course-Section:	ECON 374 1			Term	ı - Fal	<mark>l 201</mark>	1						Enro	llment:	30
Title:	Fund Financial Mgmt											Q	uestion	naires:	22
Instructor:	Lamdin,Douglas														
					Fre	quen	cies		In	structor	Course	Org	UMBC	Level	Sect
	Questions	NR	NA	1	2	3	4	5	Mean	Rank	Mean	Mean	Mean	Mean	Mean
	Laboratory														
1. Did the lab increase u	understanding of the material	19	2	0	0	0	0	1	5.00	****/164	****	3.00	4.15	4.12	****
2. Were you provided w	ith adequate background information	20	0	0	0	0	0	2	5.00	****/165	****	3.25	4.19	4.15	****
3. Were necessary mate	rials available for lab activities	20	1	0	0	0	0	1	5.00	****/160	****	****	4.45	4.47	****
4. Did the lab instructor	provide assistance	20	1	0	0	0	0	1	5.00	****/158	****	****	4.36	4.31	****
5. Were requirements for	or lab reports clearly specified	20	1	0	0	0	0	1	5.00	****/150	****	****	4.05	3.98	****
	Seminar														
1. Were assigned topics	relevant to the announced theme	20	1	0	0	0	0	1	5.00	****/67	****	****	4.60	4.75	****
2. Was the instructor av	ailable for individual attention	20	0	0	0	0	0	2	5.00	****/66	****	****	4.55	4.35	****
3. Did research projects	contribute to what you learned	20	0	0	0	0	0	2	5.00	****/62	****	3.00	4.54	4.55	****
4. Did presentations con	ntribute to what you learned	20	1	0	0	0	0	1	5.00	****/68	****	****	4.59	4.63	****
5. Were criteria for grad	ling made clear	20	1	0	0	0	0	1	5.00	****/66	****	****	4.20	4.14	****
	Field Work														
1. Did field experience c	contribute to what you learned	21	0	0	0	0	0	1	5.00	****/32	****	****	4.36	3.94	****
2. Did you clearly under	stand your evaluation criteria	20	0	1	0	0	0	1	3.00	****/31	****	****	4.15	3.82	****
3. Was the instructor av	ailable for consultation	21	0	0	0	0	0	1	5.00	****/23	****	****	4.48	4.77	****
4. To what degree could	l you discuss your evaluations	21	0	0	0	0	0	1	5.00	****/27	****	****	4.23	4.32	****
5. Did conferences help	you carry out field activities	21	0	0	0	0	1	0	4.00	****/20	****	****	4.23	4.50	****
	Self Paced														1
1. Did self-paced system	n contribute to what you learned	20	0	0	0	0	0	2	5.00	****/24	****	3.56	4.17	3.90	****
2. Did study questions n	nake clear the expected goal	20	0	0	0	0	0	2	5.00	****/15	****	3.50	4.17	4.60	****
3. Were your contacts w	vith the instructor helpful	20	0	0	0	0	0	2	5.00	****/22	****	3.36	4.07	3.91	****

Run Date: 1/31/2012 11:41:19 AM

Course-Section:	ECON 374 1			Term	- Fal	l 201:	L						Enro	lment:	30
Title:	Fund Financial Mgmt							2				Q	uestion	naires:	22
Instructor:	Lamdin,Douglas														
					Fre	quen	cies		Ins	structor	Course	Org	UMBC	Level	Sect
	Questions	NR	NA	1	2	3	4	5	Mean	Rank	Mean	Mean	Mean	Mean	Mean
	Self Paced														
4. Was the feedback/tute	oring by proctors helpful	20	1	0	0	0	0	1	5.00	****/15	****	3.00	4.06	4.40	****
5. Were there enough pr	roctors for all the students	20	1	0	0	0	1	0	4.00	****/12	****	4.09	4.16	4.70	****

Credits Ea	arned	Cum. GP/	4	Expected	Grades	Reasons		Туре		Majors	
00-27	0	0.00-0.99	0	А	9	Required for Majors	15	Graduate	0	Major	1
28-55	0	1.00-1.99	0	В	5						
56-83	3	2.00-2.99	1	С	3	General	0	Under-grad	22	Non-major	21
84-150	3	3.00-3.49	5	D	0						
Grad.	0	3.50-4.00	4	F	0	Electives	0	**** - Means the	ere are not	enough responses	
				Р	0			to be significan	t		
				I	0	Other	1				
				?	5						

Course-Section: ECON 374 2				Term	- Fal	<mark> 201</mark> :	1						Enro	llment:	38
Title: Fund Financial M	gmt											Q	uestion	naires:	20
Instructor: Rose,Morgan J															
					Fre	quen	cies		Ins	structor	Course	Org	UMBC	Level	Sect
Questions	NF	R N	A	1	2	3	4	5	Mean	Rank	Mean	Mean	Mean	Mean	Mean
General															
1. Did you gain new insights, skills from this co	ourse 0		0	0	1	2	4	13	4.45	681/1520	4.54	4.13	4.31	4.33	4.45
2. Did the instructor make clear the expected	goals 0		0	0	1	0	5	14	4.60	443/1520	4.64	4.17	4.27	4.26	4.60
3. Did the exam questions reflect the expected	d goals 0		0	0	1	2	4	13	4.45	621/1291	4.57	4.27	4.33	4.32	4.45
4. Did other evaluations reflect the expected of	joals 0		2	0	0	1	6	11	4.56	446/1483	4.40	4.11	4.23	4.25	4.56
5. Did assigned readings contribute to what ye	ou learned 0		4	0	0	6	2	8	4.13	726/1417	4.38	4.02	4.08	4.07	4.13
6. Did written assignments contribute to what	you learned 0		4	0	1	4	3	8	4.13	776/1405	4.30	3.96	4.12	4.13	4.13
7. Was the grading system clearly explained	1		0	0	0	0	3	16	4.84	119/1504	4.75	4.23	4.16	4.15	4.84
8. How many times was class cancelled	1		0	0	0	0	1	18	4.95	355/1519	4.76	4.59	4.70	4.69	4.95
9. How would you grade the overall teaching	effectiveness 4		0	0	0	1	9	6	4.31	592/1495	4.20	3.88	4.11	4.07	4.31
Lecture															
1. Were the instructor's lectures well prepared	3		0	0	0	1	1	15	4.82	339/1459	4.91	4.43	4.47	4.47	4.82
2. Did the instructor seem interested in the su	bject 3		0	0	0	0	2	15	4.88	596/1460	4.91	4.70	4.74	4.72	4.88
3. Was lecture material presented and explain	ed clearly 3		0	0	0	0	3	14	4.82	247/1455	4.86	4.17	4.32	4.31	4.82
4. Did the lectures contribute to what you lear	med 3		0	0	0	2	2	13	4.65	528/1456	4.77	4.22	4.34	4.32	4.65
5. Did audiovisual techniques enhance your un	nderstanding 5		9	1	0	1	0	4	4.00	729/1316	4.29	3.73	4.03	4.08	4.00
Discussion															
1. Did class discussions contribute to what you	u learned 17	7	0	0	0	0	2	1	4.33	****/1243	3.89	3.82	4.17	4.16	****
2. Were all students actively encouraged to pa	articipate 17	7	0	0	0	1	1	1	4.00	****/1241	4.00	4.04	4.33	4.34	****
3. Did the instructor encourage fair and open	discussion 17	7	0	0	0	2	0	1	3.67	****/1236	4.30	4.33	4.40	4.41	****

Course-Section:	ECON 374 2			Term	- Fal	<mark>l 201</mark> :	L						Enro	llment:	38
Title:	Fund Financial Mgmt											Q	uestion	naires:	20
Instructor:	Rose,Morgan J														
					Fre	quen	cies		Ins	structor	Course	Org	UMBC	Level	Sect
	Questions	NR	NA	1	2	3	4	5	Mean	Rank	Mean	Mean	Mean	Mean	Mean
	Discussion														
4. Were special technique	es successful	17	2	0	0	0	0	1	5.00	****/889	4.17	3.74	4.02	4.02	****

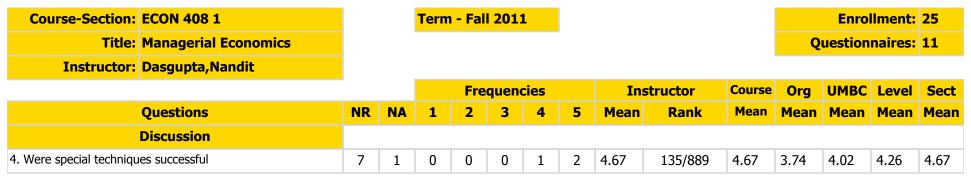
Credits E	arned	Cum. GP/	4	Expected	Grades	Reasons		Туре		Majors	
00-27	0	0.00-0.99	0	А	6	Required for Majors	18	Graduate	0	Major	1
28-55	0	1.00-1.99	0	В	5						
56-83	5	2.00-2.99	5	С	4	General	0	Under-grad	20	Non-major	19
84-150	3	3.00-3.49	2	D	0						
Grad.	0	3.50-4.00	5	F	0	Electives	0	**** - Means th	ere are not	enough responses	
				Р	0			to be significan	t		
				Ι	0	Other	0				
				?	4						

Course-Section: ECON 405 01			Term	ı - Fal	<mark>l 201</mark>	1						Enro	llment:	40
Title: Benefit-Cost Evaluation											Q	uestion	naires:	28
Instructor: Mutter,Ryan														
				Fre	quen	cies		In	structor	Course	Org	UMBC	Level	Sect
Questions	NR	NA	1	2	3	4	5	Mean	Rank	Mean	Mean	Mean	Mean	Mean
General														
1. Did you gain new insights, skills from this course	1	0	1	2	3	8	13	4.11	1049/1520	4.11	4.13	4.31	4.44	4.11
2. Did the instructor make clear the expected goals	0	0	1	2	2	5	18	4.32	822/1520	4.32	4.17	4.27	4.32	4.32
3. Did the exam questions reflect the expected goals	0	0	0	1	3	6	18	4.46	606/1291	4.46	4.27	4.33	4.38	4.46
4. Did other evaluations reflect the expected goals	1	12	0	2	0	5	8	4.27	789/1483	4.27	4.11	4.23	4.33	4.27
5. Did assigned readings contribute to what you learned	1	4	0	3	2	5	13	4.22	650/1417	4.22	4.02	4.08	4.12	4.22
6. Did written assignments contribute to what you learned	1	16	1	0	0	3	7	4.36	545/1405	4.36	3.96	4.12	4.25	4.36
7. Was the grading system clearly explained	1	0	2	1	4	5	15	4.11	904/1504	4.11	4.23	4.16	4.21	4.11
8. How many times was class cancelled	2	0	0	0	0	21	5	4.19	1354/1519	4.19	4.59	4.70	4.70	4.19
9. How would you grade the overall teaching effectiveness	5	0	1	0	5	9	8	4.00	891/1495	4.00	3.88	4.11	4.21	4.00
Lecture														
1. Were the instructor's lectures well prepared	5	0	0	0	1	3	19	4.78	409/1459	4.78	4.43	4.47	4.54	4.78
2. Did the instructor seem interested in the subject	4	0	0	0	1	2	21	4.83	727/1460	4.83	4.70	4.74	4.78	4.83
3. Was lecture material presented and explained clearly	4	0	0	1	2	2	19	4.63	500/1455	4.63	4.17	4.32	4.37	4.63
4. Did the lectures contribute to what you learned	4	0	1	1	0	3	19	4.58	599/1456	4.58	4.22	4.34	4.41	4.58
5. Did audiovisual techniques enhance your understanding	5	15	1	0	0	2	5	4.25	538/1316	4.25	3.73	4.03	4.12	4.25
Discussion		-	-				-				_	_		
1. Did class discussions contribute to what you learned	21	0	1	1	1	2	2	3.43	1085/1243	3.43	3.82	4.17	4.42	3.43
2. Were all students actively encouraged to participate	21	0	0	2	2	1	2	3.43	1153/1241	3.43	4.04	4.33	4.56	3.43
3. Did the instructor encourage fair and open discussion	22	0	0	1	2	1	2	3.67	****/1236	****	4.33	4.40	4.64	****

Course-Section:	ECON 405 01			Term	- Fal	<mark>l 201</mark> :	L						Enro	llment:	40
Title:	Benefit-Cost Evaluation											Q	uestion	naires:	28
Instructor:	Mutter,Ryan														
					Fre	quen	cies		Ins	structor	Course	Org	UMBC	Level	Sect
	Questions	NR	NA	1	2	3	4	5	Mean	Rank	Mean	Mean	Mean	Mean	Mean
	Discussion														
4. Were special techniqu	les successful	21	5	0	0	2	0	0	3.00	****/889	****	3.74	4.02	4.26	****

Credits Ea	arned	Cum. GP/	4	Expected	Grades	Reasons		Туре		Majors	
00-27	4	0.00-0.99	0	А	8	Required for Majors	14	Graduate	5	Major	7
28-55	0	1.00-1.99	0	В	9						
56-83	0	2.00-2.99	3	С	2	General	0	Under-grad	23	Non-major	21
84-150	9	3.00-3.49	4	D	0						
Grad.	5	3.50-4.00	7	F	0	Electives	5	**** - Means th	ere are not	enough responses	
				Р	0			to be significan	t		
				I	0	Other	1				
				?	9						

Course-Section: ECON 408 1			Term	ı - Fal	<mark>l 201</mark>	1						Enro	llment:	25
Title: Managerial Economics											Q	uestion	naires:	11
Instructor: Dasgupta,Nandit														
				Fre	quen	cies		In	structor	Course	Org	UMBC	Level	Sect
Questions	NR	NA	1	2	3	4	5	Mean	Rank	Mean	Mean	Mean	Mean	Mean
General														
1. Did you gain new insights, skills from this course	0	0	0	0	0	1	10	4.91	140/1520	4.91	4.13	4.31	4.44	4.91
2. Did the instructor make clear the expected goals	0	0	0	0	1	1	9	4.73	283/1520	4.73	4.17	4.27	4.32	4.73
3. Did the exam questions reflect the expected goals	0	0	0	0	0	1	10	4.91	139/1291	4.91	4.27	4.33	4.38	4.91
4. Did other evaluations reflect the expected goals	0	2	0	0	1	1	7	4.67	324/1483	4.67	4.11	4.23	4.33	4.67
5. Did assigned readings contribute to what you learned	0	0	0	0	2	2	7	4.45	417/1417	4.45	4.02	4.08	4.12	4.45
6. Did written assignments contribute to what you learned	0	1	0	0	2	1	7	4.50	385/1405	4.50	3.96	4.12	4.25	4.50
7. Was the grading system clearly explained	1	0	0	0	0	1	9	4.90	77/1504	4.90	4.23	4.16	4.21	4.90
8. How many times was class cancelled	0	0	0	0	2	6	3	4.09	1408/1519	4.09	4.59	4.70	4.70	4.09
9. How would you grade the overall teaching effectiveness	4	0	0	0	0	3	4	4.57	288/1495	4.57	3.88	4.11	4.21	4.57
Lecture														
1. Were the instructor's lectures well prepared	2	0	0	0	0	2	7	4.78	427/1459	4.78	4.43	4.47	4.54	4.78
2. Did the instructor seem interested in the subject	2	0	0	0	0	1	8	4.89	596/1460	4.89	4.70	4.74	4.78	4.89
3. Was lecture material presented and explained clearly	2	0	0	0	0	2	7	4.78	307/1455	4.78	4.17	4.32	4.37	4.78
4. Did the lectures contribute to what you learned	2	0	0	0	0	1	8	4.89	223/1456	4.89	4.22	4.34	4.41	4.89
5. Did audiovisual techniques enhance your understanding	3	2	1	0	0	4	1	3.67	987/1316	3.67	3.73	4.03	4.12	3.67
Discussion														
1. Did class discussions contribute to what you learned	7	0	0	1	0	1	2	4.00	766/1243	4.00	3.82	4.17	4.42	4.00
2. Were all students actively encouraged to participate	7	0	0	0	0	2	2	4.50	564/1241	4.50	4.04	4.33	4.56	4.50
3. Did the instructor encourage fair and open discussion	7	0	0	0	0	1	3	4.75	404/1236	4.75	4.33	4.40	4.64	4.75



Credits E	arned	Cum. GP/	4	Expected	Grades	Reasons		Туре		Majors	
00-27	0	0.00-0.99	0	А	2	Required for Majors	6	Graduate	0	Major	1
28-55	0	1.00-1.99	0	В	4						
56-83	0	2.00-2.99	2	С	1	General	0	Under-grad	11	Non-major	10
84-150	2	3.00-3.49	1	D	0						
Grad.	0	3.50-4.00	0	F	0	Electives	0	**** - Means th	ere are not	enough responses	
				Р	0			to be significan	t		
				I	0	Other	0				
				?	4						

Course-Section: ECON 415 1			Term	ı - Fal	<mark>l 201</mark>	1						Enro	llment:	21
Title: Orgs, Incentives, Behavior											Q	uestion	naires:	12
Instructor: Carroll,Kathlee														
				Fre	quen	cies		In	structor	Course	Org	UMBC	Level	Sect
Questions	NR	NA	1	2	3	4	5	Mean	Rank	Mean	Mean	Mean	Mean	Mean
General			-	-			-							
1. Did you gain new insights, skills from this course	0	0	1	2	1	2	6	3.83	1259/1520	3.83	4.13	4.31	4.44	3.83
2. Did the instructor make clear the expected goals	0	0	1	1	4	1	5	3.67	1320/1520	3.67	4.17	4.27	4.32	3.67
3. Did the exam questions reflect the expected goals	0	0	2	2	2	1	5	3.42	1211/1291	3.42	4.27	4.33	4.38	3.42
4. Did other evaluations reflect the expected goals	0	0	0	2	2	2	6	4.00	1010/1483	4.00	4.11	4.23	4.33	4.00
5. Did assigned readings contribute to what you learned	0	0	1	1	0	2	8	4.25	614/1417	4.25	4.02	4.08	4.12	4.25
6. Did written assignments contribute to what you learned	0	1	1	3	1	3	3	3.36	1255/1405	3.36	3.96	4.12	4.25	3.36
7. Was the grading system clearly explained	0	0	1	0	1	6	4	4.00	999/1504	4.00	4.23	4.16	4.21	4.00
8. How many times was class cancelled	0	0	0	0	0	2	10	4.83	733/1519	4.83	4.59	4.70	4.70	4.83
9. How would you grade the overall teaching effectiveness	1	0	2	1	2	5	1	3.18	1388/1495	3.18	3.88	4.11	4.21	3.18
Lecture														
1. Were the instructor's lectures well prepared	1	0	1	0	2	2	6	4.09	1195/1459	4.09	4.43	4.47	4.54	4.09
2. Did the instructor seem interested in the subject	1	0	0	1	1	0	9	4.55	1165/1460	4.55	4.70	4.74	4.78	4.55
3. Was lecture material presented and explained clearly	1	0	0	3	3	0	5	3.64	1283/1455	3.64	4.17	4.32	4.37	3.64
4. Did the lectures contribute to what you learned	1	0	1	3	1	1	5	3.55	1301/1456	3.55	4.22	4.34	4.41	3.55
5. Did audiovisual techniques enhance your understanding	1	9	0	0	1	0	1	4.00	****/1316	****	3.73	4.03	4.12	****
Discussion		-												
1. Did class discussions contribute to what you learned	6	0	0	1	2	1	2	3.67	987/1243	3.67	3.82	4.17	4.42	3.67
2. Were all students actively encouraged to participate	6	0	0	1	0	3	2	4.00	922/1241	4.00	4.04	4.33	4.56	4.00
3. Did the instructor encourage fair and open discussion	5	0	1	0	1	1	4	4.00	947/1236	4.00	4.33	4.40	4.64	4.00

Course-Section:	ECON 415 1			Term	- Fall	201	L						Enro	llment:	21
Title:	Orgs,Incentives,Behavior											Q	uestion	naires:	12
Instructor:	Carroll,Kathlee														
					Free	quene	cies		Ins	structor	Course	Org	UMBC	Level	Sect
	Questions	NR	NA	1	2	3	4	5	Mean	Rank	Mean	Mean	Mean	Mean	Mean
	Discussion														
4. Were special techniqu	es successful	7	3	0	0	2	0	0	3.00	****/889	****	3.74	4.02	4.26	****

Credits Ea	arned	Cum. GP/	4	Expected	Grades	Reasons		Туре		Majors	
00-27	0	0.00-0.99	0	А	1	Required for Majors	7	Graduate	0	Major	3
28-55	0	1.00-1.99	0	В	4						
56-83	1	2.00-2.99	1	С	3	General	0	Under-grad	12	Non-major	9
84-150	3	3.00-3.49	2	D	1						
Grad.	0	3.50-4.00	2	F	0	Electives	1	**** - Means the	ere are not	enough responses	
				Р	0			to be significan	t		
				Ι	0	Other	0				
				?	3						

Course-Section: ECC	ON 421 1			Term	ı - Fal	<mark>l 201</mark>	1						Enro	lment:	40
Title: Int	ro To Econometrics											Q	uestion	naires:	30
Instructor: Ma	,Bing														
					Fre	quen	cies		In	structor	Course	Org	UMBC	Level	Sect
Que	estions	NR	NA	1	2	3	4	5	Mean	Rank	Mean	Mean	Mean	Mean	Mean
Ge	eneral														
1. Did you gain new insights,	skills from this course	0	0	0	1	2	12	15	4.37	802/1520	4.37	4.13	4.31	4.44	4.37
2. Did the instructor make cle	ear the expected goals	0	0	0	0	3	8	19	4.53	541/1520	4.53	4.17	4.27	4.32	4.53
3. Did the exam questions re-	flect the expected goals	0	0	0	0	1	4	25	4.80	232/1291	4.80	4.27	4.33	4.38	4.80
4. Did other evaluations refle	ect the expected goals	1	3	0	1	0	10	15	4.50	493/1483	4.50	4.11	4.23	4.33	4.50
5. Did assigned readings cont	tribute to what you learned	1	10	2	1	3	0	13	4.11	743/1417	4.11	4.02	4.08	4.12	4.11
6. Did written assignments co	ontribute to what you learned	1	1	1	1	2	6	18	4.39	515/1405	4.39	3.96	4.12	4.25	4.39
7. Was the grading system cl	learly explained	1	0	0	0	0	5	24	4.83	133/1504	4.83	4.23	4.16	4.21	4.83
8. How many times was class	s cancelled	1	0	0	0	0	20	9	4.31	1273/1519	4.31	4.59	4.70	4.70	4.31
9. How would you grade the	overall teaching effectiveness	6	0	0	0	4	11	9	4.21	718/1495	4.21	3.88	4.11	4.21	4.21
Le	ecture														
1. Were the instructor's lectu	res well prepared	0	0	0	0	1	5	24	4.77	445/1459	4.77	4.43	4.47	4.54	4.77
2. Did the instructor seem int	terested in the subject	0	0	0	0	0	4	26	4.87	648/1460	4.87	4.70	4.74	4.78	4.87
3. Was lecture material prese	ented and explained clearly	0	0	0	2	4	7	17	4.30	877/1455	4.30	4.17	4.32	4.37	4.30
4. Did the lectures contribute	e to what you learned	0	0	4	1	3	1	21	4.13	1033/1456	4.13	4.22	4.34	4.41	4.13
5. Did audiovisual techniques	s enhance your understanding	1	13	1	2	0	4	9	4.13	651/1316	4.13	3.73	4.03	4.12	4.13
Dise	cussion														
1. Did class discussions contr	ibute to what you learned	18	0	1	2	1	0	8	4.00	766/1243	4.00	3.82	4.17	4.42	4.00
2. Were all students actively	encouraged to participate	17	0	0	0	1	0	12	4.85	230/1241	4.85	4.04	4.33	4.56	4.85
3. Did the instructor encourage	ge fair and open discussion	17	0	0	0	0	1	12	4.92	171/1236	4.92	4.33	4.40	4.64	4.92
4. Were special techniques su	uccessful	17	8	0	0	1	0	4	4.60	****/889	****	3.74	4.02	4.26	****

Course-Section: ECON 421	1			Term	- Fal	l 201	L						Enro	lment:	40
Title: Intro To Ec	conometrics							2				Q	uestion	naires:	30
Instructor: Ma,Bing															
					Fre	quen	cies		In	structor	Course	Org	UMBC	Level	Sect
Questions		NR	NA	1	2	3	4	5	Mean	Rank	Mean	Mean	Mean	Mean	Mean
Laboratory															
1. Did the lab increase understanding	of the material	28	1	0	0	1	0	0	3.00	****/164	****	3.00	4.15	4.36	****
2. Were you provided with adequate b	ackground information	28	0	0	0	0	1	1	4.50	****/165	****	3.25	4.19	4.23	****
3. Were necessary materials available	for lab activities	28	0	0	0	1	0	1	4.00	****/160	****	****	4.45	4.25	****
4. Did the lab instructor provide assista	ance	29	0	0	0	0	1	0	4.00	****/158	****	****	4.36	4.49	****
5. Were requirements for lab reports c	learly specified	28	1	0	0	0	1	0	4.00	****/150	****	****	4.05	3.93	****
Seminar															
2. Was the instructor available for indi	vidual attention	29	0	0	0	0	0	1	5.00	****/66	****	****	4.55	4.60	****
3. Did research projects contribute to	what you learned	29	0	0	0	0	0	1	5.00	****/62	****	3.00	4.54	4.60	****

Credits E	arned	Cum. GP	Α	Expected	l Grades	Reasons		Туре		Majors	
00-27	0	0.00-0.99	0	А	17	Required for Majors	23	Graduate	0	Major	4
28-55	0	1.00-1.99	0	В	9						
56-83	4	2.00-2.99	3	С	3	General	0	Under-grad	30	Non-major	26
84-150	14	3.00-3.49	8	D	0						
Grad.	0	3.50-4.00	12	F	0	Electives	5	**** - Means th	ere are not	enough responses	
				Р	0			to be significan	ıt		
				I	0	Other	0				
				?	1						

Course-Section: E	CON 433 01			Term	ı - Fal	l 201	1						Enro	llment:	25
Title: L	Jrban Economics											Q	uestion	naires:	18
Instructor: V	/iauroux,Christ														
					Fre	quen	cies		Ins	structor	Course	Org	UMBC	Level	Sect
Ç	Juestions	NR	NA	1	2	3	4	5	Mean	Rank	Mean	Mean	Mean	Mean	Mean
	General														
1. Did you gain new insigh	nts,skills from this course	1	0	1	2	2	7	5	3.76	1297/1520	3.76	4.13	4.31	4.44	3.76
2. Did the instructor make	clear the expected goals	1	0	1	2	7	4	3	3.35	1416/1520	3.35	4.17	4.27	4.32	3.35
3. Did the exam questions	reflect the expected goals	1	0	2	3	1	5	6	3.59	1163/1291	3.59	4.27	4.33	4.38	3.59
4. Did other evaluations re	eflect the expected goals	2	2	0	1	3	5	5	4.00	1010/1483	4.00	4.11	4.23	4.33	4.00
5. Did assigned readings of	contribute to what you learned	1	4	1	4	2	5	1	3.08	1334/1417	3.08	4.02	4.08	4.12	3.08
6. Did written assignments	s contribute to what you learned	1	0	1	2	4	9	1	3.41	1236/1405	3.41	3.96	4.12	4.25	3.41
7. Was the grading system	n clearly explained	2	0	0	4	2	4	6	3.75	1214/1504	3.75	4.23	4.16	4.21	3.75
8. How many times was cl	ass cancelled	2	0	0	0	0	2	14	4.88	652/1519	4.88	4.59	4.70	4.70	4.88
9. How would you grade t	he overall teaching effectiveness	4	0	0	0	7	6	1	3.57	1259/1495	3.57	3.88	4.11	4.21	3.57
	Lecture														
1. Were the instructor's le	ctures well prepared	3	0	0	0	1	2	12	4.73	498/1459	4.73	4.43	4.47	4.54	4.73
2. Did the instructor seem	interested in the subject	2	0	0	0	0	2	14	4.88	622/1460	4.88	4.70	4.74	4.78	4.88
3. Was lecture material pr	esented and explained clearly	2	0	0	2	3	5	6	3.94	1135/1455	3.94	4.17	4.32	4.37	3.94
4. Did the lectures contrib	ute to what you learned	2	0	1	1	1	5	8	4.13	1039/1456	4.13	4.22	4.34	4.41	4.13
5. Did audiovisual technique	ues enhance your understanding	2	0	1	1	3	5	6	3.88	847/1316	3.88	3.73	4.03	4.12	3.88
D	iscussion														
1. Did class discussions co	ntribute to what you learned	11	0	0	0	3	2	2	3.86	876/1243	3.86	3.82	4.17	4.42	3.86
2. Were all students active	ely encouraged to participate	11	0	0	0	1	2	4	4.43	645/1241	4.43	4.04	4.33	4.56	4.43
3. Did the instructor encou	urage fair and open discussion	11	0	0	0	1	1	5	4.57	589/1236	4.57	4.33	4.40	4.64	4.57

Course-Section:	ECON 433 01			Term	- Fall	201	1						Enro	llment:	25
Title:	Urban Economics											Q	uestion	naires:	18
Instructor:	Viauroux,Christ														
					Fre	quen	cies		Ins	tructor	Course	Org	UMBC	Level	Sect
	Questions	NR	NA	1	2	3	4	5	Mean	Rank	Mean	Mean	Mean	Mean	Mean
	Discussion														
4. Were special technique	es successful	11	1	0	2	1	1	2	3.50	709/889	3.50	3.74	4.02	4.26	3.50

Credits Ea	arned	Cum. GP/	4	Expected	Grades	Reasons		Туре		Majors	
00-27	2	0.00-0.99	1	А	3	Required for Majors	6	Graduate	1	Major	7
28-55	2	1.00-1.99	0	В	5						
56-83	1	2.00-2.99	1	С	4	General	3	Under-grad	17	Non-major	11
84-150	3	3.00-3.49	2	D	0						
Grad.	1	3.50-4.00	4	F	0	Electives	4	**** - Means the	ere are not	enough responses	
				Р	0			to be significan	t		
				Ι	0	Other	0				
				?	4						

Course-Section: ECON 437 01			Term	- Fal	<mark>l 201</mark> :	1						Enro	llment:	35
Title: Econ:Natural Resources											Q	uestion	naires:	26
Instructor: McConnell,Virgi														
				Fre	quen	cies		In	structor	Course	Org	UMBC	Level	Sect
Questions	NR	NA	1	2	3	4	5	Mean	Rank	Mean	Mean	Mean	Mean	Mean
General														
1. Did you gain new insights, skills from this course	0	0	1	1	3	7	14	4.23	944/1520	4.23	4.13	4.31	4.44	4.23
2. Did the instructor make clear the expected goals	0	0	0	1	5	7	13	4.23	912/1520	4.23	4.17	4.27	4.32	4.23
3. Did the exam questions reflect the expected goals	0	0	0	0	2	8	16	4.54	514/1291	4.54	4.27	4.33	4.38	4.54
4. Did other evaluations reflect the expected goals	0	0	0	0	4	5	17	4.50	493/1483	4.50	4.11	4.23	4.33	4.50
5. Did assigned readings contribute to what you learned	0	1	2	1	2	10	10	4.00	803/1417	4.00	4.02	4.08	4.12	4.00
6. Did written assignments contribute to what you learned	0	0	0	2	2	10	12	4.23	677/1405	4.23	3.96	4.12	4.25	4.23
7. Was the grading system clearly explained	0	0	1	1	2	8	14	4.27	737/1504	4.27	4.23	4.16	4.21	4.27
8. How many times was class cancelled	0	1	0	0	1	5	19	4.72	887/1519	4.72	4.59	4.70	4.70	4.72
9. How would you grade the overall teaching effectiveness	9	0	0	1	2	10	4	4.00	891/1495	4.00	3.88	4.11	4.21	4.00
Lecture														
1. Were the instructor's lectures well prepared	1	0	0	0	6	5	14	4.32	1037/1459	4.32	4.43	4.47	4.54	4.32
2. Did the instructor seem interested in the subject	1	0	0	0	0	4	21	4.84	701/1460	4.84	4.70	4.74	4.78	4.84
3. Was lecture material presented and explained clearly	1	0	0	2	2	7	14	4.32	853/1455	4.32	4.17	4.32	4.37	4.32
4. Did the lectures contribute to what you learned	1	0	0	0	2	6	17	4.60	579/1456	4.60	4.22	4.34	4.41	4.60
5. Did audiovisual techniques enhance your understanding	3	6	1	0	3	9	4	3.88	841/1316	3.88	3.73	4.03	4.12	3.88
Discussion														
1. Did class discussions contribute to what you learned	19	0	0	1	1	1	4	4.14	708/1243	4.14	3.82	4.17	4.42	4.14
2. Were all students actively encouraged to participate	19	0	0	1	0	1	5	4.43	645/1241	4.43	4.04	4.33	4.56	4.43
3. Did the instructor encourage fair and open discussion	19	0	0	1	0	0	6	4.57	589/1236	4.57	4.33	4.40	4.64	4.57

Course-Section:	ECON 437 01			Term - Fall 2011									Enro	llment:	35
Title:	Econ:Natural Resources											Q	uestion	naires:	26
Instructor:	McConnell,Virgi														
					Fre	quene	cies		Ins	structor	Course	Org	UMBC	Level	Sect
	Questions	NR	NA	1	2	3	4	5	Mean	Rank	Mean	Mean	Mean	Mean	Mean
	Discussion														
4. Were special technique	es successful	19	4	0	0	0	1	2	4.67	****/889	****	3.74	4.02	4.26	****

Credits Earned		Cum. GPA		Expected Grades		Reasons		Туре		Majors		
00-27	0	0.00-0.99	0	А	9	Required for Majors	15	Graduate	1	Major	13	
28-55	1	1.00-1.99	0	В	7							
56-83	0	2.00-2.99	4	С	5	General	0	Under-grad	25	Non-major	13	
84-150	9	3.00-3.49	2	D	0							
Grad.	1	3.50-4.00	3	F	0	Electives	5	**** - Means th	enough responses			
				Р	0			to be significan	t			
				Ι	0	Other	0					
				?	5							

Course-Section:	ECON 442 1			Term	ı - Fal	<mark>l 201</mark>	1						Enro	llment:	36
Title:	European Economic Hist											Q	uestion	naires:	26
Instructor:	Mitch,David F														
					Fre	quen	cies		In	structor	Course	Org	UMBC	Level	Sect
	Questions	NR	NA	1	2	3	4	5	Mean	Rank	Mean	Mean	Mean	Mean	Mean
	General														
1. Did you gain new insi	ghts,skills from this course	2	0	1	0	5	8	10	4.08	1070/1520	4.08	4.13	4.31	4.44	4.08
2. Did the instructor ma	ke clear the expected goals	2	0	0	1	5	8	10	4.13	1005/1520	4.13	4.17	4.27	4.32	4.13
3. Did the exam question	ns reflect the expected goals	2	0	0	0	5	8	11	4.25	816/1291	4.25	4.27	4.33	4.38	4.25
4. Did other evaluations	reflect the expected goals	3	1	0	2	8	5	7	3.77	1198/1483	3.77	4.11	4.23	4.33	3.77
5. Did assigned readings	s contribute to what you learned	1	0	1	2	7	4	11	3.88	947/1417	3.88	4.02	4.08	4.12	3.88
6. Did written assignmer	nts contribute to what you learned	1	0	0	4	6	8	7	3.72	1087/1405	3.72	3.96	4.12	4.25	3.72
7. Was the grading syste	em clearly explained	2	0	0	5	4	5	10	3.83	1159/1504	3.83	4.23	4.16	4.21	3.83
8. How many times was	class cancelled	1	2	0	0	1	4	18	4.74	875/1519	4.74	4.59	4.70	4.70	4.74
9. How would you grade	e the overall teaching effectiveness	7	1	0	1	5	8	4	3.83	1075/1495	3.83	3.88	4.11	4.21	3.83
	Lecture														
1. Were the instructor's	lectures well prepared	2	0	0	1	3	6	14	4.38	993/1459	4.38	4.43	4.47	4.54	4.38
2. Did the instructor see	m interested in the subject	2	0	0	0	4	1	19	4.63	1096/1460	4.63	4.70	4.74	4.78	4.63
3. Was lecture material	presented and explained clearly	2	0	1	1	8	4	10	3.88	1179/1455	3.88	4.17	4.32	4.37	3.88
4. Did the lectures contr	ibute to what you learned	2	1	0	1	7	5	10	4.04	1077/1456	4.04	4.22	4.34	4.41	4.04
5. Did audiovisual techn	iques enhance your understanding	3	2	4	4	4	4	5	3.10	1202/1316	3.10	3.73	4.03	4.12	3.10
	Discussion														
1. Did class discussions	contribute to what you learned	16	0	0	0	1	4	5	4.40	516/1243	4.40	3.82	4.17	4.42	4.40
2. Were all students acti	vely encouraged to participate	16	0	0	0	2	3	5	4.30	734/1241	4.30	4.04	4.33	4.56	4.30
3. Did the instructor end	ourage fair and open discussion	16	0	0	0	1	3	6	4.50	649/1236	4.50	4.33	4.40	4.64	4.50
4. Were special techniqu	ies successful	16	3	1	0	1	0	5	4.14	398/889	4.14	3.74	4.02	4.26	4.14

Course-Section:	ECON 442 1			Term	- Fal	l 201	1						Enro	llment:	36
Title:	European Economic Hist											Q	uestion	naires:	26
Instructor:	Mitch,David F														
					Fre	quen	cies		Ins	structor	Course	Org	UMBC	Level	Sect
	Questions				2	3	4	5	Mean	Rank	Mean	Mean	Mean	Mean	Mean
	Seminar														
1. Were assigned topics	relevant to the announced theme	25	0	0	0	0	1	0	4.00	****/67	****	****	4.60	4.59	****
2. Was the instructor ava	ailable for individual attention	25	0	0	0	0	0	1	5.00	****/66	****	****	4.55	4.60	****
3. Did research projects	contribute to what you learned	25	0	0	0	1	0	0	3.00	****/62	****	3.00	4.54	4.60	****
4. Did presentations con	d research projects contribute to what you learned d presentations contribute to what you learned			0	0	0	1	0	4.00	****/68	****	****	4.59	4.56	****
5. Were criteria for grad	ing made clear	25	0	0	0	1	0	0	3.00	****/66	****	****	4.20	4.19	****

Credits Ea	arned	Cum. GP/	4	Expected	Grades	Reasons		Туре		Majors	
00-27	0	0.00-0.99	0	А	3	Required for Majors	9	Graduate	0	Major	6
28-55	0	1.00-1.99	0	В	11						
56-83	1	2.00-2.99	3	С	0	General	1	Under-grad	26	Non-major	20
84-150	6	3.00-3.49	2	D	0						
Grad.	0	3.50-4.00	3	F	0	Electives	4	**** - Means th	ere are not	enough responses	
				Р	0			to be significan	t		
				I	0	Other	0				
				?	12						

Course-Section: ECON 463 01			Term	- Fal	l 201	1						Enro	llment:	37
Title: Theory Of Public Finance											Q	uestion	naires:	27
Instructor: Coates,Dennis C														
				Fre	quen	cies		In	structor	Course	Org	UMBC	Level	Sect
Questions	NR	NA	1	2	3	4	5	Mean	Rank	Mean	Mean	Mean	Mean	Mean
General														
1. Did you gain new insights, skills from this course	0	0	1	0	2	10	14	4.33	838/1520	4.33	4.13	4.31	4.44	4.33
2. Did the instructor make clear the expected goals	0	0	0	2	0	12	13	4.33	809/1520	4.33	4.17	4.27	4.32	4.33
3. Did the exam questions reflect the expected goals	0	0	1	1	1	8	16	4.37	721/1291	4.37	4.27	4.33	4.38	4.37
4. Did other evaluations reflect the expected goals	0	2	0	3	4	12	6	3.84	1159/1483	3.84	4.11	4.23	4.33	3.84
5. Did assigned readings contribute to what you learned	0	4	2	1	5	6	9	3.83	994/1417	3.83	4.02	4.08	4.12	3.83
6. Did written assignments contribute to what you learned	0	1	4	4	1	12	5	3.38	1248/1405	3.38	3.96	4.12	4.25	3.38
7. Was the grading system clearly explained	0	1	1	1	4	5	15	4.23	770/1504	4.23	4.23	4.16	4.21	4.23
8. How many times was class cancelled	0	1	0	0	0	15	11	4.42	1197/1519	4.42	4.59	4.70	4.70	4.42
9. How would you grade the overall teaching effectiveness	3	1	0	0	2	9	12	4.43	444/1495	4.43	3.88	4.11	4.21	4.43
Lecture														
1. Were the instructor's lectures well prepared	0	0	1	0	0	4	22	4.70	552/1459	4.70	4.43	4.47	4.54	4.70
2. Did the instructor seem interested in the subject	0	0	0	0	1	4	22	4.78	864/1460	4.78	4.70	4.74	4.78	4.78
3. Was lecture material presented and explained clearly	2	0	1	0	2	8	14	4.36	807/1455	4.36	4.17	4.32	4.37	4.36
4. Did the lectures contribute to what you learned	2	0	0	1	0	6	18	4.64	528/1456	4.64	4.22	4.34	4.41	4.64
5. Did audiovisual techniques enhance your understanding	3	15	1	2	1	3	2	3.33	1131/1316	3.33	3.73	4.03	4.12	3.33
Discussion											_	-		
1. Did class discussions contribute to what you learned	14	0	0	2	0	4	7	4.23	638/1243	4.23	3.82	4.17	4.42	4.23
2. Were all students actively encouraged to participate	13	0	1	0	3	2	8	4.14	852/1241	4.14	4.04	4.33	4.56	4.14
3. Did the instructor encourage fair and open discussion	14	0	0	1	2	3	7	4.23	838/1236	4.23	4.33	4.40	4.64	4.23

Course-Section:	ECON 463 01			Term	- Fal	l 201	L						Enro	llment:	37
Title:	Theory Of Public Finance											Q	uestion	naires:	27
Instructor:	Coates, Dennis C														
					Fre	quene	cies		Ins	structor	Course	Org	UMBC	Level	Sect
	Questions	NR	NA	1	2	3	4	5	Mean	Rank	Mean	Mean	Mean	Mean	Mean
	Discussion														
4. Were special techniqu	es successful	13	12	1	0	0	0	1	3.00	****/889	****	3.74	4.02	4.26	****

Credits Ea	arned	Cum. GP/	4	Expected	Grades	Reasons		Туре		Majors	
00-27	2	0.00-0.99	1	А	8	Required for Majors	19	Graduate	3	Major	2
28-55	0	1.00-1.99	0	В	9						
56-83	1	2.00-2.99	2	С	5	General	2	Under-grad	24	Non-major	25
84-150	6	3.00-3.49	3	D	0						
Grad.	3	3.50-4.00	6	F	0	Electives	3	**** - Means the	ere are not	enough responses	
				Р	0			to be significan	t		
				Ι	0	Other	1				
				?	1						

Course-Section:	ECON 467 1			Term	- Fal	<mark>l 201</mark>	1						Enro	llment:	40
Title:	Health Economics											Q	uestion	naires:	13
Instructor:	Goldfarb,M G														
					Fre	quen	cies		In	structor	Course	Org	UMBC	Level	Sect
	Questions	NR	NA	1	2	3	4	5	Mean	Rank	Mean	Mean	Mean	Mean	Mean
	General														
1. Did you gain new insi	ghts,skills from this course	0	0	0	0	2	3	8	4.46	666/1520	4.58	4.13	4.31	4.44	4.46
2. Did the instructor mal	ke clear the expected goals	0	0	0	0	0	4	9	4.69	319/1520	4.70	4.17	4.27	4.32	4.69
3. Did the exam question	ns reflect the expected goals	0	0	0	0	0	3	10	4.77	278/1291	4.77	4.27	4.33	4.38	4.77
4. Did other evaluations	reflect the expected goals	0	5	0	0	1	2	5	4.50	493/1483	4.38	4.11	4.23	4.33	4.50
5. Did assigned readings	contribute to what you learned	0	0	0	0	1	5	7	4.46	406/1417	4.26	4.02	4.08	4.12	4.46
6. Did written assignmer	Did written assignments contribute to what you learned					0	1	4	4.80	135/1405	4.35	3.96	4.12	4.25	4.80
7. Was the grading syste	em clearly explained	1	0	0	0	1	1	10	4.75	190/1504	4.40	4.23	4.16	4.21	4.75
8. How many times was	class cancelled	0	0	0	0	0	5	8	4.62	1012/1519	4.81	4.59	4.70	4.70	4.62
9. How would you grade	the overall teaching effectiveness	3	0	1	0	2	2	5	4.00	891/1495	4.13	3.88	4.11	4.21	4.00
	Lecture														
1. Were the instructor's	lectures well prepared	2	0	0	0	0	3	8	4.73	516/1459	4.78	4.43	4.47	4.54	4.73
2. Did the instructor see	m interested in the subject	2	0	0	0	0	3	8	4.73	962/1460	4.78	4.70	4.74	4.78	4.73
3. Was lecture material	presented and explained clearly	4	0	0	0	0	2	7	4.78	307/1455	4.65	4.17	4.32	4.37	4.78
4. Did the lectures contr	ibute to what you learned	2	0	0	0	0	2	9	4.82	303/1456	4.73	4.22	4.34	4.41	4.82
5. Did audiovisual techni	ques enhance your understanding	2	3	0	1	1	1	5	4.25	538/1316	3.71	3.73	4.03	4.12	4.25
	Discussion														0
1. Did class discussions	contribute to what you learned	9	0	0	0	1	0	3	4.50	405/1243	4.29	3.82	4.17	4.42	4.50
2. Were all students acti	vely encouraged to participate	9	0	0	0	2	0	2	4.00	922/1241	4.00	4.04	4.33	4.56	4.00
3. Did the instructor enc	ourage fair and open discussion	9	0	0	0	0	0	4	5.00	1/1236	4.46	4.33	4.40	4.64	5.00
4. Were special technique	les successful	9	1	0	0	1	0	2	4.33	****/889	3.20	3.74	4.02	4.26	****

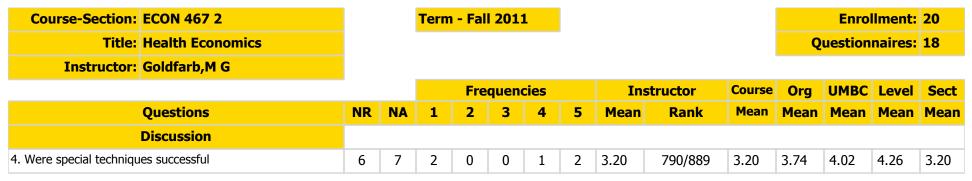
Course-Section:	ECON 467 1			Term	ı - Fal	l 201	1						Enro	llment:	40
Title:	Health Economics											Q	uestion	naires:	13
Instructor:	Goldfarb,M G														
					Fre	quen	cies		In	structor	Course	Org	UMBC	Level	Sect
	Questions	NR	NA	1	2	3	4	5	Mean	Rank	Mean	Mean	Mean	Mean	Mean
	Laboratory														
1. Did the lab increase up	nderstanding of the material	12	0	0	0	0	0	1	5.00	****/164	****	3.00	4.15	4.36	****
2. Were you provided wif	th adequate background information	12	0	0	0	0	0	1	5.00	****/165	****	3.25	4.19	4.23	****
3. Were necessary mater	rials available for lab activities	12	0	0	0	0	0	1	5.00	****/160	****	****	4.45	4.25	****
4. Did the lab instructor	provide assistance	12	0	0	0	0	0	1	5.00	****/158	****	****	4.36	4.49	****
5. Were requirements for	r lab reports clearly specified	12	0	0	0	0	0	1	5.00	****/150	****	****	4.05	3.93	****
	Seminar														
1. Were assigned topics	relevant to the announced theme	12	0	0	0	0	0	1	5.00	****/67	****	****	4.60	4.59	****
2. Was the instructor ava	ailable for individual attention	12	0	0	0	0	0	1	5.00	****/66	****	****	4.55	4.60	****
3. Did research projects	contribute to what you learned	12	0	0	0	0	0	1	5.00	****/62	****	3.00	4.54	4.60	****
4. Did presentations cont	tribute to what you learned	12	0	0	0	0	0	1	5.00	****/68	****	****	4.59	4.56	****
5. Were criteria for gradi	ng made clear	12	0	0	0	0	0	1	5.00	****/66	****	****	4.20	4.19	****
	Field Work														
1. Did field experience co	ontribute to what you learned	12	0	0	0	0	0	1	5.00	****/32	****	****	4.36	4.50	****
2. Did you clearly unders	stand your evaluation criteria	12	0	0	0	0	0	1	5.00	****/31	****	****	4.15	4.21	****
3. Was the instructor ava	ailable for consultation	12	0	0	0	0	0	1	5.00	****/23	****	****	4.48	4.33	****
4. To what degree could	you discuss your evaluations	12	0	0	0	0	0	1	5.00	****/27	****	****	4.23	4.04	****
5. Did conferences help y	you carry out field activities	12	0	0	0	0	0	1	5.00	****/20	****	****	4.23	4.01	****
	Self Paced														
1. Did self-paced system	contribute to what you learned	12	0	0	0	0	0	1	5.00	****/24	****	3.56	4.17	3.99	****
2. Did study questions m	ake clear the expected goal	12	0	0	0	0	0	1	5.00	****/15	****	3.50	4.17	3.43	****
3. Were your contacts wi	ith the instructor helpful	12	0	0	0	0	0	1	5.00	****/22	****	3.36	4.07	3.67	****

Run Date: 1/31/2012 11:41:20 AM

Course-Section:	ECON 467 1			Term	- Fall	201 1	L						Enro	llment:	40
Title:	Health Economics											Q	uestion	naires:	13
Instructor:	Goldfarb,M G														
		Frequencies					Ins	structor	Course	Org	UMBC	Level	Sect		
	Questions	NR					4	5	Mean	Rank	Mean	Mean	Mean	Mean	Mean
	Self Paced														
4. Was the feedback/tute	oring by proctors helpful	12	0	0	0	0	0	1	5.00	****/15	****	3.00	4.06	2.94	****
5. Were there enough pr	octors for all the students	12	0	0	0	0	0	1	5.00	****/12	****	4.09	4.16	3.28	****

Credits Ea	arned	Cum. GP/	4	Expected	Grades	Reasons		Туре		Majors	
00-27	0	0.00-0.99	0	А	4	Required for Majors	4	Graduate	0	Major	3
28-55	1	1.00-1.99	0	В	4						
56-83	0	2.00-2.99	1	С	1	General	2	Under-grad	13	Non-major	10
84-150	3	3.00-3.49	2	D	0						
Grad.	0	3.50-4.00	1	F	0	Electives	1	**** - Means the	ere are not	enough responses	
				Р	0			to be significan	t		
				I	0	Other	0				
				?	4						

Course-Section: ECON 467 2			Tern	ı - Fal	<mark>l 201</mark>	1						Enro	lment:	20
Title: Health Economics											Q	uestion	naires:	18
Instructor: Goldfarb,M G														
				Fre	quen	cies		In	structor	Course	Org	UMBC	Level	Sect
Questions	NF	NA	1	2	3	4	5	Mean	Rank	Mean	Mean	Mean	Mean	Mean
General														
1. Did you gain new insights, skills from this course	1	0	0	0	1	3	13	4.71	347/1520	4.58	4.13	4.31	4.44	4.71
2. Did the instructor make clear the expected goals	1	0	0	0	1	3	13	4.71	306/1520	4.70	4.17	4.27	4.32	4.71
3. Did the exam questions reflect the expected goal	5 1	0	0	0	1	2	14	4.76	278/1291	4.77	4.27	4.33	4.38	4.76
4. Did other evaluations reflect the expected goals	1	5	0	1	1	4	6	4.25	800/1483	4.38	4.11	4.23	4.33	4.25
5. Did assigned readings contribute to what you lead	ned 1	0	1	1	2	5	8	4.06	773/1417	4.26	4.02	4.08	4.12	4.06
6. Did written assignments contribute to what you le	arned 1	7	1	1	1	2	5	3.90	961/1405	4.35	3.96	4.12	4.25	3.90
7. Was the grading system clearly explained	1	0	0	2	4	2	9	4.06	957/1504	4.40	4.23	4.16	4.21	4.06
8. How many times was class cancelled	1	1	0	0	0	0	16	5.00	1/1519	4.81	4.59	4.70	4.70	5.00
9. How would you grade the overall teaching effecti	veness 2	0	0	0	3	6	7	4.25	661/1495	4.13	3.88	4.11	4.21	4.25
Lecture														
1. Were the instructor's lectures well prepared	1	0	0	1	0	0	16	4.82	339/1459	4.78	4.43	4.47	4.54	4.82
2. Did the instructor seem interested in the subject	1	0	0	1	0	0	16	4.82	753/1460	4.78	4.70	4.74	4.78	4.82
3. Was lecture material presented and explained cle	arly 1	0	0	1	2	1	13	4.53	614/1455	4.65	4.17	4.32	4.37	4.53
4. Did the lectures contribute to what you learned	1	0	0	1	0	3	13	4.65	528/1456	4.73	4.22	4.34	4.41	4.65
5. Did audiovisual techniques enhance your underst	anding 2	10	2	1	0	0	3	3.17	1184/1316	3.71	3.73	4.03	4.12	3.17
Discussion														
1. Did class discussions contribute to what you learn	ed 6	0	1	0	3	1	7	4.08	746/1243	4.29	3.82	4.17	4.42	4.08
2. Were all students actively encouraged to participation	ite 6	0	1	0	2	4	5	4.00	922/1241	4.00	4.04	4.33	4.56	4.00
3. Did the instructor encourage fair and open discus	sion 6	0	2	1	0	2	7	3.92	1010/1236	4.46	4.33	4.40	4.64	3.92



Credits E	arned	Cum. GP/	4	Expected	Grades	Reasons		Туре		Majors	
00-27	0	0.00-0.99	0	А	8	Required for Majors	12	Graduate	5	Major	1
28-55	0	1.00-1.99	0	В	5						
56-83	1	2.00-2.99	2	С	2	General	1	Under-grad	13	Non-major	17
84-150	5	3.00-3.49	1	D	0						
Grad.	5	3.50-4.00	4	F	0	Electives	2	**** - Means th	ere are not	enough responses	
				Р	0			to be significan	t		
				I	0	Other	0				
				?	3						

Course-Section:	ECON 472 1			Term	ı - Fal	<mark>l 201</mark>	1						Enro	llment:	38
Title:	Monetary Theory & Policy											Q	uestion	naires:	25
Instructor:	Carpenter,Rober														
					Fre	quen	cies		In	structor	Course	Org	UMBC	Level	Sect
	Questions	NR	NA	1	2	3	4	5	Mean	Rank	Mean	Mean	Mean	Mean	Mean
	General														
1. Did you gain new insi	ghts,skills from this course	0	0	0	1	1	4	19	4.64	426/1520	4.64	4.13	4.31	4.44	4.64
2. Did the instructor mal	ke clear the expected goals	0	0	0	0	2	7	16	4.56	499/1520	4.56	4.17	4.27	4.32	4.56
3. Did the exam question	ns reflect the expected goals	0	0	0	0	1	3	21	4.80	232/1291	4.80	4.27	4.33	4.38	4.80
4. Did other evaluations	reflect the expected goals	0	10	0	1	1	3	10	4.47	550/1483	4.47	4.11	4.23	4.33	4.47
5. Did assigned readings	contribute to what you learned	0	4	0	2	3	3	13	4.29	587/1417	4.29	4.02	4.08	4.12	4.29
6. Did written assignmer	Did written assignments contribute to what you learned					2	0	8	4.36	545/1405	4.36	3.96	4.12	4.25	4.36
7. Was the grading syste	em clearly explained	0	0	0	1	2	2	20	4.64	291/1504	4.64	4.23	4.16	4.21	4.64
8. How many times was	class cancelled	2	0	0	1	3	11	8	4.13	1388/1519	4.13	4.59	4.70	4.70	4.13
9. How would you grade	the overall teaching effectiveness	7	1	0	0	1	7	9	4.47	390/1495	4.47	3.88	4.11	4.21	4.47
	Lecture														
1. Were the instructor's	lectures well prepared	2	0	0	0	0	6	17	4.74	498/1459	4.74	4.43	4.47	4.54	4.74
2. Did the instructor see	m interested in the subject	1	0	0	0	0	0	24	5.00	1/1460	5.00	4.70	4.74	4.78	5.00
3. Was lecture material	presented and explained clearly	2	0	0	0	3	3	17	4.61	525/1455	4.61	4.17	4.32	4.37	4.61
4. Did the lectures contr	ibute to what you learned	1	0	0	0	1	3	20	4.79	328/1456	4.79	4.22	4.34	4.41	4.79
5. Did audiovisual techni	iques enhance your understanding	2	4	0	1	1	7	10	4.37	436/1316	4.37	3.73	4.03	4.12	4.37
	Discussion														
1. Did class discussions	contribute to what you learned	10	0	0	0	0	2	13	4.87	156/1243	4.87	3.82	4.17	4.42	4.87
2. Were all students acti	vely encouraged to participate	11	0	0	0	0	2	12	4.86	220/1241	4.86	4.04	4.33	4.56	4.86
3. Did the instructor enc	ourage fair and open discussion	10	0	0	0	0	1	14	4.93	150/1236	4.93	4.33	4.40	4.64	4.93
4. Were special techniqu	ies successful	10	11	0	0	0	1	3	4.75	****/889	****	3.74	4.02	4.26	****

Course-Section: ECON 472 1			Term	- Fall	2011	L						Enro	lment:	38
Title: Monetary Theory & Policy											Q	uestion	naires:	25
Instructor: Carpenter,Rober														
				Fre	quenc	cies		In	structor	Course	Org	UMBC	Level	Sect
Questions	NR	NA	1	2	3	4	5	Mean	Rank	Mean	Mean	Mean	Mean	Mean
Field Work														
1. Did field experience contribute to what you learned	24	0	1	0	0	0	0	1.00	****/32	****	****	4.36	4.50	****
Self Paced														
1. Did self-paced system contribute to what you learned	24	0	0	0	0	0	1	5.00	****/24	****	3.56	4.17	3.99	****
2. Did study questions make clear the expected goal	24	0	0	0	0	0	1	5.00	****/15	****	3.50	4.17	3.43	****
3. Were your contacts with the instructor helpful	24	0	0	0	0	0	1	5.00	****/22	****	3.36	4.07	3.67	****

Credits E	arned	Cum. GP/	4	Expected	Grades	Reasons		Туре		Majors	
00-27	0	0.00-0.99	2	А	13	Required for Majors	20	Graduate	2	Major	3
28-55	0	1.00-1.99	0	В	10						
56-83	1	2.00-2.99	3	С	1	General	0	Under-grad	23	Non-major	22
84-150	9	3.00-3.49	6	D	0						
Grad.	2	3.50-4.00	3	F	0	Electives	1	**** - Means th	ere are not	enough responses	
				Р	0			to be significan	t		
				I	0	Other	1				
				?	1						

Course-Section: ECON 475 1				Term	- Fal	<mark>l 201</mark> :	1						Enro	lment:	73
Title: Financial In	vstmnt Analy											Q	uestion	naires:	30
Instructor: Lamdin,Dou	iglas														
					Fre	quen	cies		In	structor	Course	Org	UMBC	Level	Sect
Questions		NR	NA	1	2	3	4	5	Mean	Rank	Mean	Mean	Mean	Mean	Mean
General															
1. Did you gain new insights, skills from	this course	0	0	2	1	7	7	13	3.93	1188/1520	3.93	4.13	4.31	4.44	3.93
2. Did the instructor make clear the exp	ected goals	0	0	0	0	6	8	16	4.33	809/1520	4.33	4.17	4.27	4.32	4.33
3. Did the exam questions reflect the ex	pected goals	0	0	0	0	4	11	15	4.37	730/1291	4.37	4.27	4.33	4.38	4.37
4. Did other evaluations reflect the expe	ected goals	0	3	0	1	5	7	14	4.26	800/1483	4.26	4.11	4.23	4.33	4.26
5. Did assigned readings contribute to v	vhat you learned	1	3	4	0	6	7	9	3.65	1104/1417	3.65	4.02	4.08	4.12	3.65
6. Did written assignments contribute to	what you learned	1	4	2	1	10	5	7	3.56	1166/1405	3.56	3.96	4.12	4.25	3.56
7. Was the grading system clearly expla	ined	0	0	0	0	3	8	19	4.53	405/1504	4.53	4.23	4.16	4.21	4.53
8. How many times was class cancelled		0	0	0	1	1	13	15	4.40	1214/1519	4.40	4.59	4.70	4.70	4.40
9. How would you grade the overall tea	ching effectiveness	6	0	1	1	6	8	8	3.88	1045/1495	3.88	3.88	4.11	4.21	3.88
Lecture															
1. Were the instructor's lectures well pro-	epared	1	0	0	2	3	8	16	4.31	1046/1459	4.31	4.43	4.47	4.54	4.31
2. Did the instructor seem interested in	the subject	1	0	0	0	4	8	17	4.45	1238/1460	4.45	4.70	4.74	4.78	4.45
3. Was lecture material presented and e	explained clearly	1	0	1	1	6	8	13	4.07	1046/1455	4.07	4.17	4.32	4.37	4.07
4. Did the lectures contribute to what ye	ou learned	1	0	2	2	5	7	13	3.93	1147/1456	3.93	4.22	4.34	4.41	3.93
5. Did audiovisual techniques enhance	our understanding	1	9	4	2	5	3	6	3.25	1157/1316	3.25	3.73	4.03	4.12	3.25
Discussion															
1. Did class discussions contribute to whether the second se	nat you learned	20	0	2	0	2	2	4	3.60	1021/1243	3.60	3.82	4.17	4.42	3.60
2. Were all students actively encourage	d to participate	20	0	1	0	3	3	3	3.70	1077/1241	3.70	4.04	4.33	4.56	3.70
3. Did the instructor encourage fair and	open discussion	21	0	0	0	3	2	4	4.11	911/1236	4.11	4.33	4.40	4.64	4.11

Course-Section:	ECON 475 1			Term	- Fall	2011	L						Enro	llment:	73
Title:	Financial Invstmnt Analy											Q	uestion	naires:	30
Instructor:	Lamdin,Douglas														
					Free	quenc	cies		Ins	structor	Course	Org	UMBC	Level	Sect
	Questions	NR	NA	1	2	3	4	5	Mean	Rank	Mean	Mean	Mean	Mean	Mean
	Discussion														
4. Were special techniqu	es successful	21	3	0	2	1	2	1	3.33	****/889	****	3.74	4.02	4.26	****

Credits Ea	arned	Cum. GP	Α	Expected	Grades	Reasons		Туре		Majors	
00-27	3	0.00-0.99	0	А	12	Required for Majors	21	Graduate	0	Major	3
28-55	0	1.00-1.99	0	В	10						
56-83	0	2.00-2.99	3	С	2	General	0	Under-grad	30	Non-major	27
84-150	8	3.00-3.49	5	D	0						
Grad.	0	3.50-4.00	10	F	0	Electives	2	**** - Means th	ere are not	enough responses	
				Р	0			to be significan	t		
				I	0	Other	0				
				?	6						

Course-Section: ECON	476 1			Term	- Fal	<mark> 201</mark> :	1						Enro	llment:	19
Title: Portfo	olio Management											Q	uestion	naires:	16
Instructor: Yuan,	Chunming														
					Fre	quen	cies		In	structor	Course	Org	UMBC	Level	Sect
Quest	tions	NR	NA	1	2	3	4	5	Mean	Rank	Mean	Mean	Mean	Mean	Mean
Gene	eral														
1. Did you gain new insights,ski	lls from this course	0	0	0	0	0	8	8	4.50	607/1520	4.50	4.13	4.31	4.44	4.50
2. Did the instructor make clear	the expected goals	0	0	0	0	3	5	8	4.31	834/1520	4.31	4.17	4.27	4.32	4.31
3. Did the exam questions reflect	ct the expected goals	0	0	0	0	1	5	10	4.56	483/1291	4.56	4.27	4.33	4.38	4.56
4. Did other evaluations reflect	the expected goals	0	0	0	0	2	6	8	4.38	669/1483	4.38	4.11	4.23	4.33	4.38
5. Did assigned readings contrib	oute to what you learned	0	5	1	2	0	5	3	3.64	1118/1417	3.64	4.02	4.08	4.12	3.64
6. Did written assignments cont	ribute to what you learned	0	0	0	1	3	6	6	4.06	813/1405	4.06	3.96	4.12	4.25	4.06
7. Was the grading system clear	rly explained	0	0	0	0	2	6	8	4.38	606/1504	4.38	4.23	4.16	4.21	4.38
8. How many times was class ca	ancelled	0	0	0	0	0	1	15	4.94	414/1519	4.94	4.59	4.70	4.70	4.94
9. How would you grade the over	erall teaching effectiveness	2	0	0	0	2	8	4	4.14	780/1495	4.14	3.88	4.11	4.21	4.14
Lect	ure														
1. Were the instructor's lectures	s well prepared	0	0	0	0	0	5	11	4.69	584/1459	4.69	4.43	4.47	4.54	4.69
2. Did the instructor seem intere	ested in the subject	0	0	0	0	0	3	13	4.81	779/1460	4.81	4.70	4.74	4.78	4.81
3. Was lecture material presente	ed and explained clearly	0	0	0	1	1	7	7	4.25	920/1455	4.25	4.17	4.32	4.37	4.25
4. Did the lectures contribute to	what you learned	0	0	0	0	1	7	8	4.44	756/1456	4.44	4.22	4.34	4.41	4.44
5. Did audiovisual techniques er	nhance your understanding	1	6	1	1	2	4	1	3.33	1131/1316	3.33	3.73	4.03	4.12	3.33
Discus	ssion														
1. Did class discussions contribu	ite to what you learned	8	0	0	0	3	2	3	4.00	766/1243	4.00	3.82	4.17	4.42	4.00
2. Were all students actively end	couraged to participate	9	0	0	0	2	3	2	4.00	922/1241	4.00	4.04	4.33	4.56	4.00
3. Did the instructor encourage	fair and open discussion	8	0	0	0	2	3	3	4.13	904/1236	4.13	4.33	4.40	4.64	4.13

Course-Section:	ECON 476 1			Term	- Fall	l 201:	L						Enro	llment:	19
Title:	Portfolio Management											Q	uestion	naires:	16
Instructor:	Yuan,Chunming														
					Fre	quen	cies		Ins	tructor	Course	Org	UMBC	Level	Sect
	Questions	NR	NA	1	2	3	4	5	Mean	Rank	Mean	Mean	Mean	Mean	Mean
	Discussion														
4. Were special technique	es successful	8	1	1	0	0	3	3	4.00	456/889	4.00	3.74	4.02	4.26	4.00

Credits Ea	arned	Cum. GP/	4	Expected	Grades	Reasons		Туре		Majors	
00-27	0	0.00-0.99	0	А	10	Required for Majors	13	Graduate	0	Major	0
28-55	0	1.00-1.99	0	В	4						
56-83	0	2.00-2.99	1	С	1	General	0	Under-grad	16	Non-major	16
84-150	9	3.00-3.49	5	D	0						
Grad.	0	3.50-4.00	2	F	0	Electives	1	**** - Means the	ere are not	enough responses	
				Р	0			to be significan	t		
				I	0	Other	0				
				?	1						

Course-Section: ECON 477 1			Term	ı - Fal	<mark>l 201</mark>	1						Enro	llment:	35
Title: Derivative Securities											Q	uestion	naires:	25
Instructor: Getter,Darryl E														
				Fre	quen	cies		In	structor	Course	Org	UMBC	Level	Sect
Questions	NR	NA	1	2	3	4	5	Mean	Rank	Mean	Mean	Mean	Mean	Mean
General														
1. Did you gain new insights, skills from this course	3	0	0	0	0	8	14	4.64	439/1520	4.64	4.13	4.31	4.44	4.64
2. Did the instructor make clear the expected goals	3	0	0	0	1	7	14	4.59	457/1520	4.59	4.17	4.27	4.32	4.59
3. Did the exam questions reflect the expected goals	4	0	0	0	4	4	13	4.43	666/1291	4.43	4.27	4.33	4.38	4.43
4. Did other evaluations reflect the expected goals	3	2	0	1	3	5	11	4.30	747/1483	4.30	4.11	4.23	4.33	4.30
5. Did assigned readings contribute to what you learned	3	10	2	1	2	3	4	3.50	1187/1417	3.50	4.02	4.08	4.12	3.50
6. Did written assignments contribute to what you learned	3	4	0	2	5	4	7	3.89	977/1405	3.89	3.96	4.12	4.25	3.89
7. Was the grading system clearly explained	3	1	0	2	3	4	12	4.24	770/1504	4.24	4.23	4.16	4.21	4.24
8. How many times was class cancelled	3	0	0	0	0	0	22	5.00	1/1519	5.00	4.59	4.70	4.70	5.00
9. How would you grade the overall teaching effectiveness	8	0	0	0	3	5	9	4.35	544/1495	4.35	3.88	4.11	4.21	4.35
Lecture														
1. Were the instructor's lectures well prepared	4	0	0	0	2	2	17	4.71	534/1459	4.71	4.43	4.47	4.54	4.71
2. Did the instructor seem interested in the subject	4	0	0	0	1	1	19	4.86	675/1460	4.86	4.70	4.74	4.78	4.86
3. Was lecture material presented and explained clearly	4	0	0	1	2	6	12	4.38	784/1455	4.38	4.17	4.32	4.37	4.38
4. Did the lectures contribute to what you learned	4	0	0	2	2	3	14	4.38	810/1456	4.38	4.22	4.34	4.41	4.38
5. Did audiovisual techniques enhance your understanding	6	10	1	1	2	0	5	3.78	912/1316	3.78	3.73	4.03	4.12	3.78
Discussion			-											-
1. Did class discussions contribute to what you learned	15	0	0	2	2	2	4	3.80	903/1243	3.80	3.82	4.17	4.42	3.80
2. Were all students actively encouraged to participate	17	0	0	0	0	1	7	4.88	198/1241	4.88	4.04	4.33	4.56	4.88
3. Did the instructor encourage fair and open discussion	17	0	0	0	0	1	7	4.88	252/1236	4.88	4.33	4.40	4.64	4.88

Course-Section:	ECON 477 1			Term	- Fal	l 201:	L						Enro	llment:	35
Title:	Derivative Securities											Q	uestion	naires:	25
Instructor:	Getter,Darryl E														
					Fre	quen	cies		In	structor	Course	Org	UMBC	Level	Sect
	Questions	NR	NA	1	2	3	4	5	Mean	Rank	Mean	Mean	Mean	Mean	Mean
	Discussion														
4. Were special technique	es successful	17	5	0	0	1	0	2	4.33	****/889	****	3.74	4.02	4.26	****

Credits E	Earned	Cum. GP/	4	Expected	Grades	Reasons		Туре		Majors	
00-27	1	0.00-0.99	0	А	8	Required for Majors	17	Graduate	0	Major	2
28-55	0	1.00-1.99	0	В	8						
56-83	0	2.00-2.99	2	С	6	General	0	Under-grad	25	Non-major	23
84-150	10	3.00-3.49	4	D	0						
Grad.	0	3.50-4.00	6	F	0	Electives	5	**** - Means th	ere are not	enough responses	
				Р	0			to be significan	t		
				Ι	0	Other	0				
				?	3						

Course-Section: ECON 481 1			Term	- Fal	<mark>l 201</mark>	1						Enro	llment:	40
Title: International Trade Thry											Q	uestion	naires:	21
Instructor: Takacs,Wendy E														
				Fre	quen	cies		Ins	structor	Course	Org	UMBC	Level	Sect
Questions	NR	NA	1	2	3	4	5	Mean	Rank	Mean	Mean	Mean	Mean	Mean
General						_						_		
1. Did you gain new insights, skills from this course	0	0	0	0	0	6	15	4.71	335/1520	4.71	4.13	4.31	4.44	4.71
2. Did the instructor make clear the expected goals	1	0	0	0	0	6	14	4.70	306/1520	4.70	4.17	4.27	4.32	4.70
3. Did the exam questions reflect the expected goals	0	0	0	0	1	7	13	4.57	473/1291	4.57	4.27	4.33	4.38	4.57
4. Did other evaluations reflect the expected goals	0	9	0	1	1	2	8	4.42	621/1483	4.42	4.11	4.23	4.33	4.42
5. Did assigned readings contribute to what you learned	0	5	3	0	0	6	7	3.88	955/1417	3.88	4.02	4.08	4.12	3.88
6. Did written assignments contribute to what you learned	0	11	1	1	1	0	7	4.10	793/1405	4.10	3.96	4.12	4.25	4.10
7. Was the grading system clearly explained	0	0	0	0	2	3	16	4.67	272/1504	4.67	4.23	4.16	4.21	4.67
8. How many times was class cancelled	0	0	0	0	0	1	20	4.95	296/1519	4.95	4.59	4.70	4.70	4.95
9. How would you grade the overall teaching effectiveness	4	0	0	0	1	9	7	4.35	544/1495	4.35	3.88	4.11	4.21	4.35
Lecture														
1. Were the instructor's lectures well prepared	0	0	0	0	0	4	17	4.81	374/1459	4.81	4.43	4.47	4.54	4.81
2. Did the instructor seem interested in the subject	0	0	0	0	0	0	21	5.00	1/1460	5.00	4.70	4.74	4.78	5.00
3. Was lecture material presented and explained clearly	0	0	0	0	1	3	17	4.76	321/1455	4.76	4.17	4.32	4.37	4.76
4. Did the lectures contribute to what you learned	0	0	0	0	1	2	18	4.81	315/1456	4.81	4.22	4.34	4.41	4.81
5. Did audiovisual techniques enhance your understanding	3	9	0	0	2	2	5	4.33	462/1316	4.33	3.73	4.03	4.12	4.33
Discussion														
1. Did class discussions contribute to what you learned	12	0	1	1	0	2	5	4.00	766/1243	4.00	3.82	4.17	4.42	4.00
2. Were all students actively encouraged to participate	12	0	1	0	1	1	6	4.22	792/1241	4.22	4.04	4.33	4.56	4.22
3. Did the instructor encourage fair and open discussion	12	0	1	0	0	0	8	4.56	606/1236	4.56	4.33	4.40	4.64	4.56

Course-Section:	ECON 481 1			Term	- Fall	l 201:	L						Enro	llment:	40
Title:	International Trade Thry											Q	uestion	naires:	21
Instructor:	Takacs, Wendy E														
					Fre	quene	cies		In	structor	Course	Org	UMBC	Level	Sect
	Questions	NR	NA	1	2	3	4	5	Mean	Rank	Mean	Mean	Mean	Mean	Mean
	Discussion														
4. Were special technique	es successful	12	6	1	0	0	0	2	3.67	****/889	****	3.74	4.02	4.26	****

Credits E	arned	Cum. GP/	4	Expected	Grades	Reasons		Туре		Majors	
00-27	1	0.00-0.99	0	А	7	Required for Majors	14	Graduate	0	Major	5
28-55	0	1.00-1.99	0	В	7						
56-83	0	2.00-2.99	3	С	5	General	0	Under-grad	21	Non-major	16
84-150	8	3.00-3.49	3	D	0						
Grad.	0	3.50-4.00	5	F	0	Electives	3	**** - Means the	ere are not	enough responses	
				Р	0			to be significan	t		
				Ι	0	Other	0				
				?	2						

Course-Section: ECON 490 1			Term	ı - Fal	<mark>l 201</mark>	1						Enro	llment:	40
Title: Analytic Methods In Econ											Q	uestion	naires:	30
Instructor: Brennan, Timothy														
				Fre	quen	cies		In	structor	Course	Org	UMBC	Level	Sect
Questions	NR	NA	1	2	3	4	5	Mean	Rank	Mean	Mean	Mean	Mean	Mean
General		-		-	-	-						_		
1. Did you gain new insights, skills from this course	0	0	3	3	10	7	7	3.40	1439/1520	3.40	4.13	4.31	4.44	3.40
2. Did the instructor make clear the expected goals	0	0	2	5	7	8	8	3.50	1378/1520	3.50	4.17	4.27	4.32	3.50
3. Did the exam questions reflect the expected goals	0	0	1	4	7	6	12	3.80	1078/1291	3.80	4.27	4.33	4.38	3.80
4. Did other evaluations reflect the expected goals	0	9	1	2	2	9	7	3.90	1124/1483	3.90	4.11	4.23	4.33	3.90
5. Did assigned readings contribute to what you learned	0	8	5	2	5	6	4	3.09	1330/1417	3.09	4.02	4.08	4.12	3.09
6. Did written assignments contribute to what you learned	0	8	2	3	3	10	4	3.50	1198/1405	3.50	3.96	4.12	4.25	3.50
7. Was the grading system clearly explained	0	0	2	3	4	10	11	3.83	1159/1504	3.83	4.23	4.16	4.21	3.83
8. How many times was class cancelled	0	0	0	0	0	6	24	4.80	794/1519	4.80	4.59	4.70	4.70	4.80
9. How would you grade the overall teaching effectiveness	5	1	0	2	9	8	5	3.67	1203/1495	3.67	3.88	4.11	4.21	3.67
Lecture														
1. Were the instructor's lectures well prepared	1	0	0	1	3	8	17	4.41	953/1459	4.41	4.43	4.47	4.54	4.41
2. Did the instructor seem interested in the subject	1	0	0	0	1	1	27	4.90	570/1460	4.90	4.70	4.74	4.78	4.90
3. Was lecture material presented and explained clearly	1	0	3	4	8	7	7	3.38	1351/1455	3.38	4.17	4.32	4.37	3.38
4. Did the lectures contribute to what you learned	1	0	1	4	4	8	12	3.90	1175/1456	3.90	4.22	4.34	4.41	3.90
5. Did audiovisual techniques enhance your understanding	3	18	2	0	3	1	3	3.33	1131/1316	3.33	3.73	4.03	4.12	3.33
Discussion							-							
1. Did class discussions contribute to what you learned	20	0	2	1	3	3	1	3.00	1187/1243	3.00	3.82	4.17	4.42	3.00
2. Were all students actively encouraged to participate	20	0	1	0	1	2	6	4.20	807/1241	4.20	4.04	4.33	4.56	4.20
3. Did the instructor encourage fair and open discussion	20	0	0	0	0	4	6	4.60	564/1236	4.60	4.33	4.40	4.64	4.60

Course-Section:	ECON 490 1			Term	- Fal	<mark>l 201</mark> :	1						Enro	llment:	40
Title:	Analytic Methods In Econ											Q	uestion	naires:	30
Instructor:	Brennan, Timothy														
					Fre	quen	cies		Ins	structor	Course	Org	UMBC	Level	Sect
	Questions	NR	NA	1	2	3	4	5	Mean	Rank	Mean	Mean	Mean	Mean	Mean
	Discussion														
4. Were special technique	les successful	20	7	1	1	0	0	1	2.67	****/889	****	3.74	4.02	4.26	****

Credits E	Earned	Cum. GP	Α	Expected	d Grades	Reasons		Туре		Majors	
00-27	1	0.00-0.99	0	А	9	Required for Majors	25	Graduate	0	Major	2
28-55	0	1.00-1.99	0	В	14						
56-83	4	2.00-2.99	2	С	3	General	0	Under-grad	30	Non-major	28
84-150	10	3.00-3.49	5	D	1						
Grad.	0	3.50-4.00	10	F	0	Electives	2	**** - Means th	ere are not	enough responses	
				Р	0			to be significan	t		
				I	0	Other	0				
				?	3						

Course-Section: ECON 600 1			Term	<mark>ı - Fal</mark>	<mark>l 201</mark> :	1						Enro	llment:	16
Title: Policy Consq:Econ Analy											Q	uestion	naires:	14
Instructor: Brennan, Timothy														
				Fre	quen	cies		In	structor	Course	Org	UMBC	Level	Sect
Questions	NR	NA	1	2	3	4	5	Mean	Rank	Mean	Mean	Mean	Mean	Mean
General														
1. Did you gain new insights, skills from this course	0	0	0	2	1	6	5	4.00	1118/1520	4.00	4.13	4.31	4.39	4.00
2. Did the instructor make clear the expected goals	0	0	1	0	1	6	6	4.14	989/1520	4.14	4.17	4.27	4.28	4.14
3. Did the exam questions reflect the expected goals	1	0	0	0	3	4	6	4.23	830/1291	4.23	4.27	4.33	4.38	4.23
4. Did other evaluations reflect the expected goals	0	3	1	1	1	3	5	3.91	1124/1483	3.91	4.11	4.23	4.25	3.91
5. Did assigned readings contribute to what you learned	0	1	0	0	2	2	9	4.54	338/1417	4.54	4.02	4.08	4.13	4.54
6. Did written assignments contribute to what you learned	0	3	1	0	2	3	5	4.00	843/1405	4.00	3.96	4.12	4.24	4.00
7. Was the grading system clearly explained	0	0	0	0	2	8	4	4.14	870/1504	4.14	4.23	4.16	4.21	4.14
8. How many times was class cancelled	0	0	0	0	0	1	13	4.93	473/1519	4.93	4.59	4.70	4.77	4.93
9. How would you grade the overall teaching effectiveness	2	0	1	0	3	6	2	3.67	1203/1495	3.67	3.88	4.11	4.20	3.67
Lecture														
1. Were the instructor's lectures well prepared	0	0	0	1	2	1	10	4.43	940/1459	4.43	4.43	4.47	4.48	4.43
2. Did the instructor seem interested in the subject	0	0	0	0	0	1	13	4.93	435/1460	4.93	4.70	4.74	4.77	4.93
3. Was lecture material presented and explained clearly	0	0	0	3	1	5	5	3.86	1191/1455	3.86	4.17	4.32	4.31	3.86
4. Did the lectures contribute to what you learned	0	0	2	1	1	2	8	3.93	1155/1456	3.93	4.22	4.34	4.32	3.93
5. Did audiovisual techniques enhance your understanding	0	9	1	1	1	0	2	3.20	1172/1316	3.20	3.73	4.03	3.86	3.20
Discussion		-	-			-	-							-
1. Did class discussions contribute to what you learned	1	0	3	0	1	4	5	3.62	1015/1243	3.62	3.82	4.17	4.23	3.62
2. Were all students actively encouraged to participate	1	0	1	0	2	2	8	4.23	785/1241	4.23	4.04	4.33	4.39	4.23
3. Did the instructor encourage fair and open discussion	1	0	1	0	1	2	9	4.38	741/1236	4.38	4.33	4.40	4.47	4.38

Course-Section:	ECON 600 1			Term	- Fall	201	L						Enro	llment:	16
Title:	Policy Consq:Econ Analy											Q	uestion	naires:	14
Instructor:	Brennan, Timothy														
					Fre	quene	cies		Ins	structor	Course	Org	UMBC	Level	Sect
	Questions	NR	NA	1	2	3	4	5	Mean	Rank	Mean	Mean	Mean	Mean	Mean
	Discussion														
4. Were special technique	es successful	1	10	0	0	2	0	1	3.67	****/889	****	3.74	4.02	4.06	****

Credits E	arned	Cum. GP/	4	Expected	Grades	Reasons		Туре		Majors	
00-27	0	0.00-0.99	4	А	4	Required for Majors	10	Graduate	13	Major	0
28-55	0	1.00-1.99	0	В	7						
56-83	0	2.00-2.99	0	С	0	General	1	Under-grad	1	Non-major	14
84-150	0	3.00-3.49	0	D	0						
Grad.	13	3.50-4.00	5	F	0	Electives	1	**** - Means the	ere are not	enough responses	
				Р	0			to be significant	t		
				I	0	Other	1				
				?	3						

Course-Section:	ECON 601 1			Term	ı - Fal	l 201	1						Enro	llment:	11
Title:	Microeconomic Analysis											Q	uestion	naires:	9
Instructor:	Coates, Dennis C														
					Fre	quen	cies		In	structor	Course	Org	UMBC	Level	Sect
	Questions	NR	NA	1	2	3	4	5	Mean	Rank	Mean	Mean	Mean	Mean	Mean
	General														
1. Did you gain new insi	ghts,skills from this course	0	0	0	0	0	3	6	4.67	399/1520	4.67	4.13	4.31	4.39	4.67
2. Did the instructor mal	ke clear the expected goals	0	0	0	0	1	4	4	4.33	809/1520	4.33	4.17	4.27	4.28	4.33
3. Did the exam question	ns reflect the expected goals	0	0	0	0	1	1	7	4.67	386/1291	4.67	4.27	4.33	4.38	4.67
4. Did other evaluations	reflect the expected goals	0	0	0	0	1	4	4	4.33	713/1483	4.33	4.11	4.23	4.25	4.33
5. Did assigned readings	contribute to what you learned	0	1	0	1	1	4	2	3.88	955/1417	3.88	4.02	4.08	4.13	3.88
6. Did written assignmer	nts contribute to what you learned	0	1	0	1	1	3	3	4.00	843/1405	4.00	3.96	4.12	4.24	4.00
7. Was the grading syste	em clearly explained	0	0	0	0	3	2	4	4.11	904/1504	4.11	4.23	4.16	4.21	4.11
8. How many times was	class cancelled	0	0	0	0	0	4	5	4.56	1076/1519	4.56	4.59	4.70	4.77	4.56
9. How would you grade	the overall teaching effectiveness	1	0	0	0	0	6	2	4.25	661/1495	4.25	3.88	4.11	4.20	4.25
	Lecture														
1. Were the instructor's	lectures well prepared	0	0	0	0	0	1	8	4.89	234/1459	4.89	4.43	4.47	4.48	4.89
2. Did the instructor see	m interested in the subject	0	0	0	0	0	2	7	4.78	864/1460	4.78	4.70	4.74	4.77	4.78
3. Was lecture material	presented and explained clearly	0	0	0	0	0	3	6	4.67	450/1455	4.67	4.17	4.32	4.31	4.67
4. Did the lectures contr	ibute to what you learned	0	0	0	0	0	1	8	4.89	223/1456	4.89	4.22	4.34	4.32	4.89
5. Did audiovisual techni	iques enhance your understanding	0	6	0	0	1	0	2	4.33	462/1316	4.33	3.73	4.03	3.86	4.33
	Discussion														
1. Did class discussions	contribute to what you learned	2	0	0	1	4	1	1	3.29	1132/1243	3.29	3.82	4.17	4.23	3.29
2. Were all students acti	vely encouraged to participate	2	0	0	2	2	2	1	3.29	1173/1241	3.29	4.04	4.33	4.39	3.29
3. Did the instructor end	ourage fair and open discussion	2	0	0	1	1	3	2	3.86	1034/1236	3.86	4.33	4.40	4.47	3.86
4. Were special techniqu	ies successful	2	6	0	0	0	1	0	4.00	****/889	****	3.74	4.02	4.06	****

Course-Section: ECON 601 1			Term	ı - Fal	l 201	1						Enro	llment:	11
Title: Microeconomic Analysis											Q	uestion	naires:	9
Instructor: Coates,Dennis C														
				Fre	quen	cies		In	structor	Course	Org	UMBC	Level	Sect
Questions	NR	NA	1	2	3	4	5	Mean	Rank	Mean	Mean	Mean	Mean	Mean
Laboratory														
2. Were you provided with adequate background informatio	n 8	0	1	0	0	0	0	1.00	****/165	****	3.25	4.19	3.75	****
Seminar														
2. Was the instructor available for individual attention	7	1	0	0	1	0	0	3.00	****/66	****	****	4.55	4.62	****
3. Did research projects contribute to what you learned	7	1	0	0	0	1	0	4.00	****/62	****	3.00	4.54	4.59	****
4. Did presentations contribute to what you learned	7	1	0	0	1	0	0	3.00	****/68	****	****	4.59	4.62	****
5. Were criteria for grading made clear	7	1	0	0	0	1	0	4.00	****/66	****	****	4.20	4.26	****
Field Work														
1. Did field experience contribute to what you learned	7	0	0	0	0	2	0	4.00	****/32	****	****	4.36	4.44	****
2. Did you clearly understand your evaluation criteria	7	0	0	0	1	1	0	3.50	****/31	****	****	4.15	4.39	****
3. Was the instructor available for consultation	7	0	0	0	0	0	2	5.00	****/23	****	****	4.48	4.56	****
4. To what degree could you discuss your evaluations	7	1	0	0	0	1	0	4.00	****/27	****	****	4.23	4.32	****
5. Did conferences help you carry out field activities	7	1	0	0	0	0	1	5.00	****/20	****	****	4.23	4.52	****
Self Paced			-	-	-									
1. Did self-paced system contribute to what you learned	7	0	0	0	0	2	0	4.00	****/24	****	3.56	4.17	4.13	****
2. Did study questions make clear the expected goal	7	0	0	0	1	1	0	3.50	****/15	****	3.50	4.17	4.48	****

Course-Section:	ECON 601 1			Term	- Fall	<mark>l 201</mark> :	1						Enro	llment:	11
Title:	Microeconomic Analysis											Q	uestion	naires:	9
Instructor:	Coates, Dennis C														
					Fre	quen	cies		In	structor	Course	Org	UMBC	Level	Sect
	Questions	NR	NA	1	2	3	4	5	Mean	Rank	Mean	Mean	Mean	Mean	Mean
	Self Paced														
3. Were your contacts w	ith the instructor helpful	7	0	0	0	1	1	0	3.50	****/22	****	3.36	4.07	4.67	****

Credits Earned		Cum. GPA		Expected	Grades	Reasons		Туре		Majors		
00-27	0	0.00-0.99	0	А	5	Required for Majors	6	Graduate	8	Major	1	
28-55	0	1.00-1.99	0	В	3							
56-83	0	2.00-2.99	1	С	0	General	0	Under-grad	1	Non-major	8	
84-150	1	3.00-3.49	0	D	0							
Grad.	8	3.50-4.00	1	F	0	Electives	1	**** - Means the	ere are not	enough responses		
				Р	0			to be significant				
				Ι	0	Other	0					
				?	0							

Course-Section: ECON 611 1				Term	ı - Fal	<mark>l 201</mark>	1						Enro	llment:	12
Title: Econometrics I												Q	uestion	naires:	11
Instructor:	Instructor: Yuan,Chunming														
					Fre	quen	cies		In	structor	Course	Org	UMBC	Level	Sect
	Questions	NR	NA	1	2	3	4	5	Mean	Rank	Mean	Mean	Mean	Mean	Mean
	General														
1. Did you gain new insi	ghts,skills from this course	0	0	0	0	0	4	7	4.64	439/1520	4.64	4.13	4.31	4.39	4.64
2. Did the instructor ma	ke clear the expected goals	0	0	0	0	3	3	5	4.18	956/1520	4.18	4.17	4.27	4.28	4.18
3. Did the exam question	ns reflect the expected goals	0	0	0	0	1	3	7	4.55	504/1291	4.55	4.27	4.33	4.38	4.55
4. Did other evaluations	reflect the expected goals	0	0	2	0	2	2	5	3.73	1225/1483	3.73	4.11	4.23	4.25	3.73
5. Did assigned readings	s contribute to what you learned	0	1	0	2	5	2	1	3.20	1304/1417	3.20	4.02	4.08	4.13	3.20
6. Did written assignme	nts contribute to what you learned	0	0	0	1	2	5	3	3.91	961/1405	3.91	3.96	4.12	4.24	3.91
7. Was the grading system	em clearly explained	2	0	0	1	2	2	4	4.00	999/1504	4.00	4.23	4.16	4.21	4.00
8. How many times was	8. How many times was class cancelled			0	0	0	0	11	5.00	1/1519	5.00	4.59	4.70	4.77	5.00
9. How would you grade	e the overall teaching effectiveness	0	0	0	0	4	7	0	3.64	1225/1495	3.64	3.88	4.11	4.20	3.64
	Lecture														
1. Were the instructor's	lectures well prepared	0	0	0	0	2	2	7	4.45	900/1459	4.45	4.43	4.47	4.48	4.45
2. Did the instructor see	m interested in the subject	0	0	0	0	0	2	9	4.82	779/1460	4.82	4.70	4.74	4.77	4.82
3. Was lecture material	presented and explained clearly	0	0	0	1	2	6	2	3.82	1214/1455	3.82	4.17	4.32	4.31	3.82
4. Did the lectures contr	ibute to what you learned	0	0	0	0	2	4	5	4.27	927/1456	4.27	4.22	4.34	4.32	4.27
5. Did audiovisual techn	iques enhance your understanding	0	8	1	0	2	0	0	2.33	1298/1316	2.33	3.73	4.03	3.86	2.33
	Discussion							-							
1. Did class discussions contribute to what you learned			0	1	2	2	2	1	3.00	1187/1243	3.00	3.82	4.17	4.23	3.00
2. Were all students actively encouraged to participate			0	0	2	2	1	4	3.78	1048/1241	3.78	4.04	4.33	4.39	3.78
3. Did the instructor end	ourage fair and open discussion	2	0	0	0	0	2	7	4.78	378/1236	4.78	4.33	4.40	4.47	4.78
4. Were special techniqu	ies successful	2	7	1	0	0	1	0	2.50	****/889	****	3.74	4.02	4.06	****

Course-Section: ECON 611 1				Term	ı - Fal	<mark>l 201</mark>	1						Enro	llment:	12
Title: Econometrics I												Q	uestion	naires:	11
Instructor:	Yuan,Chunming														
					Fre	quen	cies		In	structor	Course	Org	UMBC	Level	Sect
	Questions	NR	NA	1	2	3	4	5	Mean	Rank	Mean	Mean	Mean	Mean	Mean
	Laboratory														
1. Did the lab increase u	nderstanding of the material	5	3	0	2	0	0	1	3.00	151/164	3.00	3.00	4.15	3.66	3.00
2. Were you provided wi	th adequate background information	7	0	1	0	1	1	1	3.25	153/165	3.25	3.25	4.19	3.75	3.25
3. Were necessary mate	rials available for lab activities	8	2	0	0	0	0	1	5.00	****/160	****	****	4.45	3.91	****
4. Did the lab instructor	provide assistance	8	1	1	0	1	0	0	2.00	****/158	****	****	4.36	3.59	****
5. Were requirements for lab reports clearly specified			2	0	0	1	0	0	3.00	****/150	****	****	4.05	3.71	****
	Seminar														
2. Was the instructor ava	ailable for individual attention	9	0	0	1	0	1	0	3.00	****/66	****	****	4.55	4.62	****
3. Did research projects contribute to what you learned			0	1	0	0	2	0	3.00	61/62	3.00	3.00	4.54	4.59	3.00
5. Were criteria for grad	ing made clear	9	1	0	0	1	0	0	3.00	****/66	****	****	4.20	4.26	****
	Field Work														
1. Did field experience c	ontribute to what you learned	10	0	0	0	0	1	0	4.00	****/32	****	****	4.36	4.44	****
2. Did you clearly unders	stand your evaluation criteria	9	0	0	0	0	2	0	4.00	****/31	****	****	4.15	4.39	****
3. Was the instructor ava	ailable for consultation	9	0	0	0	0	1	1	4.50	****/23	****	****	4.48	4.56	****
4. To what degree could	you discuss your evaluations	10	0	0	0	0	0	1	5.00	****/27	****	****	4.23	4.32	****
5. Did conferences help	you carry out field activities	10	0	0	0	0	0	1	5.00	****/20	****	****	4.23	4.52	****
		-	-	-		-							-	c	
1. Did self-paced system contribute to what you learned			0	0	0	0	0	1	5.00	****/24	****	3.56	4.17	4.13	****
2. Did study questions make clear the expected goal			0	0	0	0	1	0	4.00	****/15	****	3.50	4.17	4.48	****
3. Were your contacts w	ith the instructor helpful	10	0	0	0	0	0	1	5.00	****/22	****	3.36	4.07	4.67	****
4. Was the feedback/tut	oring by proctors helpful	10	0	0	0	0	0	1	5.00	****/15	****	3.00	4.06	4.90	****

Course-Section:	ECON 611 1			Term	- Fall	201	1						Enro	llment:	12
Title:	Econometrics I											Q	uestion	naires:	11
Instructor:	Yuan,Chunming														
					Fre	quene	cies		Ins	structor	Course	Org	UMBC	Level	Sect
	Questions	NR	NA	1	2	3	4	5	Mean	Rank	Mean	Mean	Mean	Mean	Mean
	Self Paced														
5. Were there enough p	roctors for all the students	10	0	0	0	0	0	1	5.00	****/12	****	4.09	4.16	4.68	****

Credits Earned		Cum. GPA		Expected	Grades	Reasons		Туре		Majors		
00-27	2	0.00-0.99	0	А	6	Required for Majors	6	Graduate	7	Major	4	
28-55	0	1.00-1.99	0	В	3							
56-83	0	2.00-2.99	0	С	0	General	0	Under-grad	4	Non-major	7	
84-150	0	3.00-3.49	0	D	0							
Grad.	7	3.50-4.00	2	F	0	Electives	2	**** - Means the	ere are not	enough responses		
				Р	0			to be significant				
				Ι	0	Other	1					
				?	1							