Course-Section: P	SYC 100 01			Term	ı - Fal	<mark>l 201</mark> :	1						Enro	llment:	187
Title: I	ntro To Psychology											Q	uestion	naires:	113
Instructor: G	arrett,Adia J														
					Fre	quen	cies		In	structor	Course	Org	UMBC	Level	Sect
Q	uestions	NR	NA	1	2	3	4	5	Mean	Rank	Mean	Mean	Mean	Mean	Mean
	General														
1. Did you gain new insigh	ts,skills from this course	0	0	0	1	10	45	57	4.40	766/1520	4.37	4.41	4.31	4.14	4.40
2. Did the instructor make	clear the expected goals	1	0	1	2	21	37	51	4.21	940/1520	4.28	4.33	4.27	4.20	4.21
3. Did the exam questions	reflect the expected goals	1	0	2	5	14	42	49	4.17	880/1291	4.14	4.31	4.33	4.24	4.17
4. Did other evaluations re	flect the expected goals	2	21	3	9	16	32	30	3.86	1153/1483	3.84	4.24	4.23	4.09	3.86
5. Did assigned readings co	Did assigned readings contribute to what you learned					8	28	68	4.45	428/1417	4.32	4.27	4.08	4.02	4.45
6. Did written assignments	id written assignments contribute to what you learned					12	16	21	3.72	1093/1405	3.83	4.12	4.12	3.96	3.72
7. Was the grading system	clearly explained	4	0	0	5	19	26	59	4.28	726/1504	4.26	4.33	4.16	4.13	4.28
8. How many times was cla	ass cancelled	4	0	1	2	0	16	90	4.76	840/1519	4.82	4.71	4.70	4.71	4.76
9. How would you grade the	ne overall teaching effectiveness	16	0	0	2	11	51	33	4.19	738/1495	4.09	4.09	4.11	4.01	4.19
	Lecture														
1. Were the instructor's lec	tures well prepared	4	0	0	1	10	32	66	4.50	846/1459	4.63	4.50	4.47	4.40	4.50
2. Did the instructor seem	interested in the subject	2	0	0	0	4	12	95	4.82	779/1460	4.79	4.77	4.74	4.68	4.82
3. Was lecture material pre	esented and explained clearly	5	0	0	3	13	28	64	4.42	748/1455	4.49	4.39	4.32	4.26	4.42
4. Did the lectures contribu	ute to what you learned	4	0	2	6	14	23	64	4.29	909/1456	4.34	4.38	4.34	4.26	4.29
5. Did audiovisual techniqu	les enhance your understanding	4	0	1	3	13	30	62	4.37	436/1316	4.50	4.14	4.03	3.91	4.37
D	iscussion		-	-	-	-		-					-		
1. Did class discussions co	ntribute to what you learned	28	0	5	6	11	27	36	3.98	790/1243	3.89	4.15	4.17	3.98	3.98
2. Were all students active	ly encouraged to participate	28	0	2	5	12	15	51	4.27	755/1241	4.15	4.28	4.33	4.14	4.27
3. Did the instructor encou	rage fair and open discussion	28	0	1	1	4	18	61	4.61	554/1236	4.52	4.37	4.40	4.19	4.61
4. Were special techniques	successful	28	9	2	3	11	23	37	4.18	372/889	4.07	4.01	4.02	3.89	4.18

Titles				Term	- га	<mark>l 201</mark>							Enro	llment:	187
litie:	Intro To Psychology											Q	uestion	naires:	113
Instructor:	Garrett,Adia J														
					Fre	quen	cies		In	structor	Course	Org	UMBC	Level	Sect
	Questions	NR	NA	1	2	3	4	5	Mean	Rank	Mean	Mean	Mean	Mean	Mean
L	aboratory														
1. Did the lab increase ur	nderstanding of the material	100	2	1	1	3	1	5	3.73	****/164	****	4.26	4.15	4.13	****
2. Were you provided wit	h adequate background information	100	0	1	1	1	1	9	4.23	****/165	****	4.47	4.19	4.31	****
3. Were necessary mater	ials available for lab activities	100	2	1	1	2	1	6	3.91	****/160	****	4.60	4.45	4.49	****
4. Did the lab instructor p	provide assistance	100	2	1	1	3	1	5	3.73	****/158	****	4.43	4.36	4.43	****
5. Were requirements for	lab reports clearly specified	100	3	0	1	2	2	5	4.10	****/150	****	4.33	4.05	4.26	****
	Seminar														
1. Were assigned topics r	elevant to the announced theme	102	2	0	1	0	2	6	4.44	****/67	****	4.80	4.60	4.51	****
2. Was the instructor ava	ilable for individual attention	102	3	0	1	1	1	5	4.25	****/66	****	4.19	4.55	4.36	****
3. Did research projects o	contribute to what you learned	102	4	0	1	1	1	4	4.14	****/62	****	4.77	4.54	4.01	****
4. Did presentations cont	ribute to what you learned	102	3	0	1	0	1	6	4.50	****/68	****	4.64	4.59	4.43	****
5. Were criteria for gradir	ng made clear	102	3	0	2	0	0	6	4.25	****/66	****	4.03	4.20	3.90	****
1	Field Work														
1. Did field experience co	ntribute to what you learned	104	0	3	0	1	2	3	3.22	****/32	****	****	4.36	4.08	****
2. Did you clearly unders	tand your evaluation criteria	104	0	2	0	1	2	4	3.67	****/31	****	****	4.15	3.67	****
3. Was the instructor ava	ilable for consultation	104	3	0	1	1	2	2	3.83	****/23	****	****	4.48	****	****
4. To what degree could	you discuss your evaluations	104	2	1	1	1	0	4	3.71	****/27	****	****	4.23	5.00	****
5. Did conferences help y	ou carry out field activities	104	2	0	1	2	2	2	3.71	****/20	****	****	4.23	****	****
	Self Paced														
1. Did self-paced system	contribute to what you learned	69	0	1	7	10	11	15	3.73	18/24	3.73	3.73	4.17	4.37	3.73
2. Did study questions ma	ake clear the expected goal	70	4	3	4	6	13	13	3.74	11/15	3.74	3.74	4.17	4.22	3.74
3. Were your contacts wi	th the instructor helpful	71	10	1	4	12	6	9	3.56	16/22	3.56	3.56	4.07	3.99	3.56

Run Date: 1/31/2012 1:39:55 PM

Course-Section:	PSYC 100 01			Term	- Fall	l 201:	L						Enro	llment:	187
Title:	Intro To Psychology											Q	uestion	naires:	113
Instructor:	Garrett,Adia J														
			Frequencies					In	structor	Course	Org	UMBC	Level	Sect	
	Questions	NR	NA	1	2	3	4	5	Mean	Rank	Mean	Mean	Mean	Mean	Mean
	Self Paced														
4. Was the feedback/tute	oring by proctors helpful	70	5	1	5	8	9	15	3.84	9/15	3.84	3.84	4.06	4.14	3.84
5. Were there enough pr	octors for all the students	70	4	1	3	8	12	15	3.95	8/12	3.95	3.95	4.16	3.92	3.95

Credits E	arned	Cum. GP	Α	Expected	Grades	Reasons		Туре		Majors	
00-27	29	0.00-0.99	7	А	38	Required for Majors	22	Graduate	0	Major	5
28-55	11	1.00-1.99	0	В	41						
56-83	2	2.00-2.99	5	С	25	General	51	Under-grad	113	Non-major	108
84-150	7	3.00-3.49	8	D	1						
Grad.	0	3.50-4.00	16	F	0	Electives	18	**** - Means th	nere are not	enough responses	
				Р	0			to be significar	nt		
				I	0	Other	8				
				?	5						

Course-Section: PSY	/C 100 02			Term	- Fal	<mark>l 201</mark> :	L						Enro	lment:	178
Title: Intr	ro To Psychology											Q	uestion	naires:	109
Instructor: O'B	rien,Eileen														
					Fre	quen	cies		In	structor	Course	Org	UMBC	Level	Sect
Que	estions	NR	NA	1	2	3	4	5	Mean	Rank	Mean	Mean	Mean	Mean	Mean
Ge	eneral														
1. Did you gain new insights,	skills from this course	4	0	0	5	13	23	64	4.39	766/1520	4.37	4.41	4.31	4.14	4.39
2. Did the instructor make cle	ear the expected goals	3	0	2	4	13	40	47	4.19	956/1520	4.28	4.33	4.27	4.20	4.19
3. Did the exam questions ref	flect the expected goals	3	0	3	7	20	36	40	3.97	991/1291	4.14	4.31	4.33	4.24	3.97
4. Did other evaluations reflect	ct the expected goals	4	19	4	9	24	30	19	3.59	1286/1483	3.84	4.24	4.23	4.09	3.59
5. Did assigned readings cont	tribute to what you learned	4	5	0	6	14	32	48	4.22	641/1417	4.32	4.27	4.08	4.02	4.22
6. Did written assignments co	ontribute to what you learned	4	45	4	3	13	21	19	3.80	1043/1405	3.83	4.12	4.12	3.96	3.80
7. Was the grading system cle	early explained	5	1	1	13	14	21	54	4.11	916/1504	4.26	4.33	4.16	4.13	4.11
8. How many times was class	scancelled	7	1	0	1	2	10	88	4.83	733/1519	4.82	4.71	4.70	4.71	4.83
9. How would you grade the	overall teaching effectiveness	19	4	0	3	21	44	18	3.90	1029/1495	4.09	4.09	4.11	4.01	3.90
Le	ecture														
1. Were the instructor's lectur	res well prepared	8	0	0	0	7	20	74	4.66	616/1459	4.63	4.50	4.47	4.40	4.66
2. Did the instructor seem int	erested in the subject	8	0	0	2	2	20	77	4.70	1001/1460	4.79	4.77	4.74	4.68	4.70
3. Was lecture material prese	ented and explained clearly	8	0	1	2	12	33	53	4.34	842/1455	4.49	4.39	4.32	4.26	4.34
4. Did the lectures contribute	to what you learned	8	0	2	2	9	33	55	4.36	844/1456	4.34	4.38	4.34	4.26	4.36
5. Did audiovisual techniques	enhance your understanding	10	1	2	1	7	22	66	4.52	296/1316	4.50	4.14	4.03	3.91	4.52
Disc	cussion														
1. Did class discussions contri	ibute to what you learned	37	0	5	5	14	28	20	3.74	946/1243	3.89	4.15	4.17	3.98	3.74
2. Were all students actively e	encouraged to participate	37	0	1	7	15	27	22	3.86	1007/1241	4.15	4.28	4.33	4.14	3.86
3. Did the instructor encourage	ge fair and open discussion	37	0	1	1	15	23	32	4.17	878/1236	4.52	4.37	4.40	4.19	4.17
4. Were special techniques su	uccessful	38	2	5	4	9	23	28	3.94	507/889	4.07	4.01	4.02	3.89	3.94

Course-Section:	PSYC 100 02			Term	- Fal	201	1						Enro	llment:	178
Title:	Intro To Psychology											Q	uestion	naires:	109
Instructor:	O'Brien,Eileen														
					Fre	quen	cies		In	structor	Course	Org	UMBC	Level	Sect
	Questions	NR	NA	1	2	3	4	5	Mean	Rank	Mean	Mean	Mean	Mean	Mean
	Laboratory														
1. Did the lab increase u	nderstanding of the material	92	5	2	1	1	6	2	3.42	****/164	****	4.26	4.15	4.13	****
2. Were you provided wi	th adequate background information	93	0	2	0	2	4	8	4.00	****/165	****	4.47	4.19	4.31	****
3. Were necessary mater	rials available for lab activities	93	3	1	1	1	3	7	4.08	****/160	****	4.60	4.45	4.49	****
4. Did the lab instructor	provide assistance	96	5	1	1	1	4	1	3.38	****/158	****	4.43	4.36	4.43	****
5. Were requirements fo	r lab reports clearly specified	96	6	0	1	0	3	3	4.14	****/150	****	4.33	4.05	4.26	****
	Seminar														
1. Were assigned topics	relevant to the announced theme	97	4	0	2	3	2	1	3.25	****/67	****	4.80	4.60	4.51	****
2. Was the instructor ava	ailable for individual attention	98	5	0	2	3	1	0	2.83	****/66	****	4.19	4.55	4.36	****
3. Did research projects	contribute to what you learned	98	5	0	1	4	1	0	3.00	****/62	****	4.77	4.54	4.01	****
4. Did presentations con	tribute to what you learned	99	4	0	1	3	1	1	3.33	****/68	****	4.64	4.59	4.43	****
5. Were criteria for gradi	ng made clear	99	4	0	1	2	1	2	3.67	****/66	****	4.03	4.20	3.90	****
	Field Work														
1. Did field experience co	ontribute to what you learned	100	0	4	2	1	2	0	2.11	****/32	****	****	4.36	4.08	****
2. Did you clearly unders	stand your evaluation criteria	102	0	1	1	2	1	2	3.29	****/31	****	****	4.15	3.67	****
3. Was the instructor ava	ailable for consultation	102	3	0	1	1	1	1	3.50	****/23	****	****	4.48	****	****
4. To what degree could	you discuss your evaluations	102	3	0	0	3	1	0	3.25	****/27	****	****	4.23	5.00	****
5. Did conferences help	you carry out field activities	102	3	0	1	2	0	1	3.25	****/20	****	****	4.23	****	****
	Self Paced														
1. Did self-paced system	contribute to what you learned	101	0	0	0	5	1	2	3.63	****/24	3.73	3.73	4.17	4.37	****
2. Did study questions m	ake clear the expected goal	102	0	0	1	3	2	1	3.43	****/15	3.74	3.74	4.17	4.22	****
3. Were your contacts w	ith the instructor helpful	102	1	0	1	4	0	1	3.17	****/22	3.56	3.56	4.07	3.99	****

Course-Section:	PSYC 100 02			Term	- Fall	l 201	L						Enro	llment:	178
Title:	Intro To Psychology											Q	uestion	naires:	109
Instructor:	O'Brien,Eileen														
			Frequencies				Ins	structor	Course	Org	UMBC	Level	Sect		
	Questions	NR	NA	1	2	3	4	5	Mean	Rank	Mean	Mean	Mean	Mean	Mean
	Self Paced														
4. Was the feedback/tute	oring by proctors helpful	102	0	1	0	4	0	2	3.29	****/15	3.84	3.84	4.06	4.14	****
5. Were there enough pr	roctors for all the students	102	1	0	1	2	0	3	3.83	****/12	3.95	3.95	4.16	3.92	****

Credits E	arned	Cum. GP/	4	Expected	Grades	Reasons		Туре		Majors	
00-27	35	0.00-0.99	5	А	25	Required for Majors	21	Graduate	0	Major	1
28-55	4	1.00-1.99	2	В	40						
56-83	2	2.00-2.99	2	С	18	General	45	Under-grad	109	Non-major	108
84-150	3	3.00-3.49	5	D	1						
Grad.	0	3.50-4.00	4	F	1	Electives	12	**** - Means th	ere are not	enough responses	
				Р	0			to be significar	nt		
				I	0	Other	1				
				?	23						

Course-Section:	PSYC 100 03			Term	ı - Fal	<mark>l 201</mark> :	1						Enro	llment:	208
Title:	Intro To Psychology											Q	uestion	naires:	117
Instructor:	Shuttlesworth,M														
					Fre	quen	cies		In	structor	Course	Org	UMBC	Level	Sect
	Questions	NR	NA	1	2	3	4	5	Mean	Rank	Mean	Mean	Mean	Mean	Mean
	General														
1. Did you gain new insi	ghts,skills from this course	3	0	1	2	21	25	65	4.32	850/1520	4.37	4.41	4.31	4.14	4.32
2. Did the instructor mal	ke clear the expected goals	3	0	1	3	9	32	69	4.45	667/1520	4.28	4.33	4.27	4.20	4.45
3. Did the exam question	ns reflect the expected goals	4	0	3	5	9	36	60	4.28	795/1291	4.14	4.31	4.33	4.24	4.28
4. Did other evaluations	reflect the expected goals	4	33	3	4	13	24	36	4.08	975/1483	3.84	4.24	4.23	4.09	4.08
5. Did assigned readings	contribute to what you learned	4	7	4	3	14	23	62	4.28	587/1417	4.32	4.27	4.08	4.02	4.28
6. Did written assignmer	nts contribute to what you learned	4	64	2	4	9	12	22	3.98	878/1405	3.83	4.12	4.12	3.96	3.98
7. Was the grading system	em clearly explained	5	1	1	2	13	31	64	4.40	581/1504	4.26	4.33	4.16	4.13	4.40
8. How many times was	class cancelled	7	0	0	0	0	15	95	4.86	672/1519	4.82	4.71	4.70	4.71	4.86
9. How would you grade	the overall teaching effectiveness	25	6	1	1	10	42	32	4.20	728/1495	4.09	4.09	4.11	4.01	4.20
	Lecture														
1. Were the instructor's	lectures well prepared	4	0	2	1	2	15	93	4.73	498/1459	4.63	4.50	4.47	4.40	4.73
2. Did the instructor see	m interested in the subject	4	0	0	0	1	14	98	4.86	675/1460	4.79	4.77	4.74	4.68	4.86
3. Was lecture material	presented and explained clearly	4	0	0	1	5	18	89	4.73	374/1455	4.49	4.39	4.32	4.26	4.73
4. Did the lectures contr	ibute to what you learned	5	0	1	2	16	29	64	4.37	832/1456	4.34	4.38	4.34	4.26	4.37
5. Did audiovisual techni	ques enhance your understanding	7	0	0	1	6	29	74	4.60	233/1316	4.50	4.14	4.03	3.91	4.60
	Discussion														
1. Did class discussions	contribute to what you learned	56	0	3	4	13	14	27	3.95	807/1243	3.89	4.15	4.17	3.98	3.95
2. Were all students acti	vely encouraged to participate	55	0	3	2	7	11	39	4.31	734/1241	4.15	4.28	4.33	4.14	4.31
3. Did the instructor enc	ourage fair and open discussion	56	0	0	0	5	4	52	4.77	378/1236	4.52	4.37	4.40	4.19	4.77
4. Were special techniqu	les successful	56	11	0	5	8	15	22	4.08	430/889	4.07	4.01	4.02	3.89	4.08

Laboratory 1. Did the lab increase understanding of the material 107 2 0 1 0 3 4 4.25 ****/164 **** 4.26 4.15 4.13 2. Were you provided with adequate background information 108 0 0 0 1 4 4 4.33 ****/165 **** 4.47 4.19 4.31 3. Were necessary materials available for lab activities 108 3 1 0 0 1 4 4.33 ****/160 **** 4.60 4.45 4.49 4. Did the lab instructor provide assistance 108 3 1 0 1 0 5 4.67 ****/160 **** 4.33 4.36 4.43 4.36 4.60 4.51 4. Did the lab instructor provide assistance 108 3 0 0 1 0 5 4.67 **** 4.80 4.60 4.51 4. Did the lab instructor available for individual attention 111 4 0 0 1 1 4.00 *****/67 **** 4.80 4.6	Course-Section:	PSYC 100 03			Term	ı - Fal	l 201	1						Enro	llment:	208
QuestionsNRNANA12345MeanRankMeanMeanMeanMeanLaboratory1. Did lab increase understanding of the material1072010344.25****/164****4.264.154.132. Were you provided with adequate background information1080001444.33****/165****4.604.474.194.313. Were necessary materials available for lab activities1080001044.00****/168****4.604.454.944. Did the lab instructor provide assistance10831001044.00****/168****4.334.604.554.555. Were requirements for lab reports clearly specified11840010140.0****/168****4.804.604.554.552. Was the instructor available for individual attention111400114.00****/66****4.034.554.544.554.543. Did research projects contribute to what you learned111400114.00****/66****4.644.594.314. Did presentations contribute to what you learned111400124.67****4.644.594.6	Title:	Intro To Psychology											Q	uestion	naires:	117
QuestionsNRNA12345MeanRankMeanMeanMeanMeanMeanLaboratory1. Did the lab increase understanding of the material1072010344.25*****/164****4.264.154.132. Were you provided with adequate background information1080001444.33*****/165****4.074.194.313. Were necessary materials available for lab activities1083101044.00*****/160****4.604.454.434. Did the lab instructor provide assistance1083101054.67****4.334.564.435. Were requirements for lab reports clearly specified1083001054.67****4.804.604.554.431. Were assigned topics relevant to the announced theme111400114.00****/66****4.094.03****/62****4.604.554.362. Was the instructor available for individual attention111400114.00****/62****4.034.054.334.054.334.054.333. Did research projects contribute to what you learned111200114.00****/62**** <t< th=""><th>Instructor:</th><th>Shuttlesworth,M</th><th></th><th></th><th></th><th></th><th></th><th></th><th></th><th></th><th></th><th></th><th></th><th></th><th></th><th></th></t<>	Instructor:	Shuttlesworth,M														
Laboratory 1. Did the lab increase understanding of the material 107 2 0 1 0 3 4 4.25 ****/164 **** 4.26 4.15 4.13 2. Were you provided with adequate background information 108 0 0 0 1 4 4.33 ****/165 **** 4.47 4.19 4.31 3. Were necessary materials available for lab activities 108 3 1 0 1 0 4 4.00 ****/160 **** 4.43 4.36 4.43 4. Did the lab instructor provide assistance 108 3 1 0 1 0 5 4.67 ****/160 **** 4.33 4.36 4.43 5. Were requirements for lab reports clearly specified 108 3 0 0 1 0 5 4.67 **** 4.80 4.60 4.51 2. Ware assigned topics relevant to the announced theme 111 4 0 0 1 1 4.50 *****/						Fre	quen	cies		In	structor	Course	Org	UMBC	Level	Sect
1. Did the lab increase understanding of the material 107 2 0 1 0 3 4 4.25 ****/164 **** 4.26 4.15 4.13 2. Were you provided with adequate background information 108 0 0 0 1 4 4.33 ****/164 **** 4.60 4.53 4.74 4.19 4.31 3. Were necessary materials available for lab activities 108 0 0 0 1 0 4 4.00 ****/160 **** 4.60 4.53 4.75 4. Did the lab instructor provide assistance 108 0 0 1 0 5 4.67 **** 4.30 4.60 4.05 4.55 5. Were requirements for lab reports cleary specified 108 0 0 1 0 1 4.00 **** 4.60 **** 4.80 4.60 4.50 4.51 4. Were assigned topics relevant to the announced theme 111 4 0 0 1 4.00 1 4.00 **** 4.60 4.50 4.50 4.51 4.51 </th <th></th> <th>Questions</th> <th>NR</th> <th>NA</th> <th>1</th> <th>2</th> <th>3</th> <th>4</th> <th>5</th> <th>Mean</th> <th>Rank</th> <th>Mean</th> <th>Mean</th> <th>Mean</th> <th>Mean</th> <th>Mean</th>		Questions	NR	NA	1	2	3	4	5	Mean	Rank	Mean	Mean	Mean	Mean	Mean
2. Were you provided with adequate background information 108 0 0 1 4 4.33 ****/165 **** 4.47 4.19 4.31 3. Were necessary materials available for lab activities 108 0 0 0 1 0 4 4.00 ****/165 **** 4.60 4.49 4. Did the lab instructor provide assistance 108 3 1 0 1 0 4 4.00 ****/158 **** 4.33 4.36 4.49 5. Were requirements for lab reports clearly specified 108 3 0 0 1 0 5 4.67 ****/160 **** 4.33 4.36 4.49 5. Were requirements for lab reports clearly specified 108 3 0 0 1 1.0 5 4.67 **** 4.80 4.60 4.51 2. Was the instructor available for individual attention 111 4 0 0 1 1.0 4.67 **** 4.19 4.53 4.53 4.51 4.51 4.51 4.51 4.55 4.55 4.55 4.55 <th></th> <th>Laboratory</th> <th></th>		Laboratory														
3. Were necessary materials available for lab activities 108 0 0 0 0 2 7 4.78 ****/160 **** 4.60 4.45 4.43 4. Did the lab instructor provide assistance 108 3 1 0 1 0 4 4.00 ****/158 **** 4.43 4.36 4.43 5. Were requirements for lab reports clearly specified 108 3 0 0 1 0 5 4.67 ****/150 **** 4.43 4.36 4.43 5. Were requirements for lab reports clearly specified 108 3 0 0 1 0 1 4.00 ****/160 **** 4.80 4.60 4.51 2. Was the instructor available for individual attention 111 4 0 0 1 1 4.00 *****/62 **** 4.64 4.59 4.33 3. Did research projects contribute to what you learned 111 2 0 0 1 4.07 *****/62 **** 4.64 4.59 4.43 5. Were criteria for grading made clear 111	1. Did the lab increase u	nderstanding of the material	107	2	0	1	0	3	4	4.25	****/164	****	4.26	4.15	4.13	****
4. Did the lab instructor provide assistance 108 3 1 0 1 0 4 4.00 ****/158 **** 4.43 4.36 4.43 5. Were requirements for lab reports clearly specified 108 3 0 0 1 0 5 6.67 ****/150 **** 4.33 4.05 4.43 1. Were assigned topics relevant to the announced theme 111 4 0 0 1 1 4.00 ****/67 **** 4.80 4.60 4.51 2. Was the instructor available for individual attention 111 4 0 0 1 1 4.00 ****/67 **** 4.80 4.60 4.51 3. Did research projects contribute to what you learned 111 2 0 0 1 2 4.67 **** 4.64 4.59 4.43 4. Did presentations contribute to what you learned 111 2 0 0 1 2 4.67 ***** 4.64 4.59 4.43 5. Were criteria for grading made clear 111 3 0 0 1	2. Were you provided w	ith adequate background information	108	0	0	0	1	4	4	4.33	****/165	****	4.47	4.19	4.31	****
Solution Solution <th< td=""><td>3. Were necessary mate</td><td>rials available for lab activities</td><td>108</td><td>0</td><td>0</td><td>0</td><td>0</td><td>2</td><td>7</td><td>4.78</td><td>****/160</td><td>****</td><td>4.60</td><td>4.45</td><td>4.49</td><td>****</td></th<>	3. Were necessary mate	rials available for lab activities	108	0	0	0	0	2	7	4.78	****/160	****	4.60	4.45	4.49	****
Seminar Instruction of the announced theme 111 4 0 0 1 0 1 4.00 ****/67 **** 4.80 4.60 4.51 2. Was the instructor available for individual attention 111 4 0 0 1 1 4.00 ****/66 **** 4.80 4.60 4.51 3. Did research projects contribute to what you learned 111 4 0 0 1 0 1 4.00 ****/66 **** 4.64 4.59 4.64 4. Did presentations contribute to what you learned 111 2 0 0 0 1 2 4.67 **** 4.64 4.59 4.43 5. Were criteria for grading made clear 111 3 0 0 0 1 2 4.67 **** 4.03 4.20 3.90 1. Did field experience contribute to what you learned 112 0 1 0 2 2 3.80 *****/31 **** 4.36 4.03 4.03 4.03 4.03 4.03 4.03 4.03 4.03 4.03 <td>4. Did the lab instructor</td> <td>provide assistance</td> <td>108</td> <td>3</td> <td>1</td> <td>0</td> <td>1</td> <td>0</td> <td>4</td> <td>4.00</td> <td>****/158</td> <td>****</td> <td>4.43</td> <td>4.36</td> <td>4.43</td> <td>****</td>	4. Did the lab instructor	provide assistance	108	3	1	0	1	0	4	4.00	****/158	****	4.43	4.36	4.43	****
1. Were assigned topics relevant to the announced theme 111 4 0 0 1 0 1 4.00 ****/67 **** 4.80 4.60 4.51 2. Was the instructor available for individual attention 111 4 0 0 1 1 4.50 ****/66 **** 4.19 4.55 4.36 3. Did research projects contribute to what you learned 111 4 0 0 1 0 1 4.00 ****/68 **** 4.64 4.59 4.43 4. Did presentations contribute to what you learned 111 2 0 0 0 1 2 4.67 **** 4.64 4.59 4.43 5. Were criteria for grading made clear 111 3 0 0 0 1 2 4.67 ****/68 **** 4.64 4.59 4.43 1. Did field experience contribute to what you learned 112 0 1 0 0 1 2 3.60 ****/68 **** 4.36 4.08 *.08 2. Did you clearly understand your evaluation criteria 1	5. Were requirements fo	r lab reports clearly specified	108	3	0	0	1	0	5	4.67	****/150	****	4.33	4.05	4.26	****
2. Was the instructor available for individual attention 111 4 0 0 0 1 1 4.50 ****/66 **** 4.19 4.55 4.36 3. Did research projects contribute to what you learned 111 4 0 0 1 0 1 4.00 ****/68 **** 4.77 4.54 4.01 4. Did presentations contribute to what you learned 111 2 0 0 0 1 2 4.67 ****/66 **** 4.03 4.20 3.90 5. Were criteria for grading made clear 111 3 0 0 0 1 2 4.67 ****/66 **** 4.03 4.20 3.90 1. Did field experience contribute to what you learned 112 0 1 0 0 2 2 3.80 ****/32 **** 4.36 4.08 2. Did you clearly understand your evaluation criteria 114 0 0 0 1 2 5.00 ****/31 **** 4.48 **** 4. To what degree could you discuss your evaluations 114 0<		Seminar														
3. Did research projects contribute to what you learned 111 4 0 0 1 0 1 4.00 ****/62 **** 4.77 4.54 4.01 4. Did presentations contribute to what you learned 111 2 0 0 0 1 2 4.50 ****/68 **** 4.64 4.59 4.43 5. Were criteria for grading made clear 111 3 0 0 0 1 2 4.67 ****/66 **** 4.03 4.20 3.90 Field Work 1. Did field experience contribute to what you learned 112 0 1 0 0 1 2 4.67 ****/66 **** 4.03 4.20 3.90 2. Did you clearly understand your evaluation criteria 114 0 0 0 1 2 4.67 ****/31 **** 4.48 **** 3. Was the instructor available for consultation 114 1 0 0 0 2 5.00 *****/21 **** 4.23 5.00 5. Did conferences help you carry out field activities </td <td>1. Were assigned topics</td> <td>relevant to the announced theme</td> <td>111</td> <td>4</td> <td>0</td> <td>0</td> <td>1</td> <td>0</td> <td>1</td> <td>4.00</td> <td>****/67</td> <td>****</td> <td>4.80</td> <td>4.60</td> <td>4.51</td> <td>****</td>	1. Were assigned topics	relevant to the announced theme	111	4	0	0	1	0	1	4.00	****/67	****	4.80	4.60	4.51	****
4. Did presentations contribute to what you learned1112000224.50****/68***4.644.594.435. Were criteria for grading made clear111300124.67****/66****4.034.203.90Field Work1. Did field experience contribute to what you learned1120100223.80****/32****4.344.364.082. Did you clearly understand your evaluation criteria114000124.67****/32****4.344.153.673. Was the instructor available for consultation1141000025.00****/23****4.244.255.005. Did conferences help you carry out field activities1141000025.00****/23****4.234.235.00Self Paced1. Did self-paced system contribute to what you learned114000025.00****/23****4.234.235.005. Did conferences help you carry out field activities1141000025.00****/20****4.234.23****1. Did self-paced system contribute to what you learned1130001034.50****/243.733.734.17	2. Was the instructor av	ailable for individual attention	111	4	0	0	0	1	1	4.50	****/66	****	4.19	4.55	4.36	****
5. Were criteria for grading made clear 111 3 0 0 0 1 2 4.67 ****/66 **** 4.03 4.20 3.90 Field Work 111 3 0 1 0 0 2 4.67 ****/66 **** 4.03 4.20 3.90 I. Did field experience contribute to what you learned 112 0 1 0 0 2 2 3.80 ****/32 **** 4.36 4.08 2. Did you clearly understand your evaluation criteria 114 0 0 0 1 2 4.67 ****/31 **** 4.36 4.08 3. Was the instructor available for consultation 114 0 0 0 0 2 5.00 ****/23 **** 4.48 **** 4. To what degree could you discuss your evaluations 114 0 0 0 0 2 5.00 ****/23 **** 4.23 5.00 5. Did conferences help you carry out field activities 114 0 0 0 0 2 0 ****/20 *	3. Did research projects	contribute to what you learned	111	4	0	0	1	0	1	4.00	****/62	****	4.77	4.54	4.01	****
Init	4. Did presentations con	tribute to what you learned	111	2	0	0	0	2	2	4.50	****/68	****	4.64	4.59	4.43	****
1. Did field experience contribute to what you learned 112 0 1 0 2 2 3.80 ****/32 **** **** 4.36 4.08 2. Did you clearly understand your evaluation criteria 114 0 0 0 1 2 4.67 ****/31 **** 4.36 4.08 3. Was the instructor available for consultation 114 1 0 0 0 2 5.00 ****/31 **** 4.15 3.67 4. To what degree could you discuss your evaluations 114 1 0 0 0 2 5.00 ****/23 **** 4.48 **** 5. Did conferences help you carry out field activities 114 1 0 0 0 2 5.00 ****/20 **** 4.23 5.00 5. Did conferences help you carry out field activities 114 1 0 0 0 2 5.00 ****/20 **** 4.23 **** 1. Did self-paced system contribute to what you learned 113 0 0 1 0 3 4.50 ****/24 3.73	5. Were criteria for grad	ing made clear	111	3	0	0	0	1	2	4.67	****/66	****	4.03	4.20	3.90	****
2. Did you clearly understand your evaluation criteria 114 0 0 0 0 1 2 4.67 ****/31 **** 4.15 3.67 3. Was the instructor available for consultation 114 1 0 0 0 0 2 5.00 ****/31 **** 4.15 3.67 4. To what degree could you discuss your evaluations 114 0 0 0 0 2 5.00 ****/31 **** 4.48 **** 5. Did conferences help you carry out field activities 114 0 0 0 0 2 5.00 ****/20 **** 4.23 5.00 5. Did conferences help you carry out field activities 114 0 0 0 0 2 5.00 ****/20 **** 4.23 5.00 Self Paced 1. Did self-paced system contribute to what you learned 113 0 0 1 0 3 4.50 ****/24 3.73 3.73 4.17 4.37		Field Work														
3. Was the instructor available for consultation 114 1 0 0 0 0 2 5.00 ****/23 **** **** 4.48 **** 4. To what degree could you discuss your evaluations 114 0 0 0 0 0 3 5.00 ****/23 **** 4.48 **** 5. Did conferences help you carry out field activities 114 1 0 0 0 0 2 5.00 ****/27 **** 4.23 5.00 5. Did conferences help you carry out field activities 114 1 0 0 0 0 2 5.00 ****/20 **** 4.23 5.00 110 delf-paced system contribute to what you learned 113 0 0 0 1 0 3 4.50 ****/24 3.73 3.73 4.17 4.37	1. Did field experience c	ontribute to what you learned	112	0	1	0	0	2	2	3.80	****/32	****	****	4.36	4.08	****
A. To what degree could you discuss your evaluations 114 0 0 0 0 3 5.00 ****/27 **** **** 4.23 5.00 5. Did conferences help you carry out field activities 114 1 0 0 0 0 2 5.00 ****/20 **** 4.23 **** Self Paced 1. Did self-paced system contribute to what you learned 113 0 0 1 0 3 4.50 ****/24 3.73 4.17 4.37	2. Did you clearly under	stand your evaluation criteria	114	0	0	0	0	1	2	4.67	****/31	****	****	4.15	3.67	****
5. Did conferences help you carry out field activities 114 1 0 0 0 0 2 5.00 ****/20 **** 4.23 **** Self Paced 1. Did self-paced system contribute to what you learned 113 0 0 1 0 3 4.50 ****/24 3.73 3.73 4.17 4.37	3. Was the instructor av	ailable for consultation	114	1	0	0	0	0	2	5.00	****/23	****	****	4.48	****	****
Self Paced 113 0 0 0 1 0 3 4.50 ****/24 3.73 3.73 4.17 4.37	4. To what degree could	you discuss your evaluations	114	0	0	0	0	0	3	5.00	****/27	****	****	4.23	5.00	****
1. Did self-paced system contribute to what you learned 113 0 0 0 1 0 3 4.50 ****/24 3.73 3.73 4.17 4.37	5. Did conferences help	you carry out field activities	114	1	0	0	0	0	2	5.00	****/20	****	****	4.23	****	****
		Self Paced														
2. Did study questions make clear the expected goal 113 0 0 0 0 1 3 4.75 ****/15 3.74 3.74 4.17 4.22	1. Did self-paced system	o contribute to what you learned	113	0	0	0	1	0	3	4.50	****/24	3.73	3.73	4.17	4.37	****
	2. Did study questions n	nake clear the expected goal	113	0	0	0	0	1	3	4.75	****/15	3.74	3.74	4.17	4.22	****
3. Were your contacts with the instructor helpful 113 1 0 0 0 0 3 5.00 ****/22 3.56 3.56 4.07 3.99	3. Were your contacts w	ith the instructor helpful	113	1	0	0	0	0	3	5.00	****/22	3.56	3.56	4.07	3.99	****

Run Date: 1/31/2012 1:39:55 PM

Course-Section:	PSYC 100 03			Term	- Fall	l 201:	1						Enro	llment:	208
Title:	Intro To Psychology											Q	uestion	naires:	117
Instructor:	Shuttlesworth,M														
			Frequencie				cies		Ins	structor	Course	Org	UMBC	Level	Sect
	Questions	NR	NA	1	2	3	4	5	Mean	Rank	Mean	Mean	Mean	Mean	Mean
	Self Paced														
4. Was the feedback/tute	oring by proctors helpful	113	1	0	0	0	0	3	5.00	****/15	3.84	3.84	4.06	4.14	****
5. Were there enough pr	roctors for all the students	113	1	0	0	0	0	3	5.00	****/12	3.95	3.95	4.16	3.92	****

Credits E	arned	Cum. GP	Α	Expected	l Grades	Reasons		Туре		Majors	
00-27	24	0.00-0.99	2	А	34	Required for Majors	29	Graduate	0	Major	6
28-55	10	1.00-1.99	0	В	42						
56-83	5	2.00-2.99	2	С	11	General	44	Under-grad	117	Non-major	111
84-150	6	3.00-3.49	6	D	0						
Grad.	0	3.50-4.00	11	F	0	Electives	17	**** - Means th	ere are not	enough responses	
				Р	2			to be significar	nt		
				I	0	Other	1				
				?	27						

Course-Section:	PSYC 200 01			Term	ı - Fal	l 201	1						Enro	llment:	95
Title:	Child Developmental Psyc											Q	uestion	naires:	46
Instructor:	Garrett,Adia J														
					Fre	quen	cies		In	structor	Course	Org	UMBC	Level	Sect
	Questions	NR	NA	1	2	3	4	5	Mean	Rank	Mean	Mean	Mean	Mean	Mean
	General														
1. Did you gain new insi	ghts,skills from this course	4	0	1	1	1	12	27	4.50	607/1520	4.46	4.41	4.31	4.36	4.50
2. Did the instructor mal	ke clear the expected goals	5	0	0	2	0	10	29	4.61	443/1520	4.59	4.33	4.27	4.34	4.61
3. Did the exam question	ns reflect the expected goals	4	0	0	2	3	5	32	4.60	452/1291	4.46	4.31	4.33	4.44	4.60
4. Did other evaluations	reflect the expected goals	5	4	1	1	2	8	25	4.49	521/1483	4.34	4.24	4.23	4.28	4.49
5. Did assigned readings	s contribute to what you learned	7	1	0	1	0	4	33	4.82	114/1417	4.60	4.27	4.08	4.14	4.82
6. Did written assignmer	nts contribute to what you learned	7	0	1	0	4	10	24	4.44	469/1405	4.18	4.12	4.12	4.13	4.44
7. Was the grading syste	em clearly explained	7	0	0	0	0	10	29	4.74	199/1504	4.67	4.33	4.16	4.15	4.74
8. How many times was	class cancelled	7	1	0	0	0	0	38	5.00	1/1519	4.98	4.71	4.70	4.64	5.00
9. How would you grade	the overall teaching effectiveness	6	2	0	2	3	18	15	4.21	706/1495	4.31	4.09	4.11	4.16	4.21
	Lecture														
1. Were the instructor's	lectures well prepared	6	0	2	1	5	9	23	4.25	1093/1459	4.60	4.50	4.47	4.52	4.25
2. Did the instructor see	m interested in the subject	7	0	0	0	1	2	36	4.90	570/1460	4.88	4.77	4.74	4.80	4.90
3. Was lecture material	presented and explained clearly	7	0	0	2	6	7	24	4.36	819/1455	4.58	4.39	4.32	4.39	4.36
4. Did the lectures contr	ibute to what you learned	7	0	2	5	5	5	22	4.03	1085/1456	4.39	4.38	4.34	4.46	4.03
5. Did audiovisual techni	iques enhance your understanding	8	5	2	1	9	6	15	3.94	799/1316	4.31	4.14	4.03	4.18	3.94
	Discussion														
1. Did class discussions	contribute to what you learned	25	0	0	3	2	5	11	4.14	708/1243	4.21	4.15	4.17	4.22	4.14
2. Were all students acti	vely encouraged to participate	25	0	0	0	2	6	13	4.52	546/1241	4.52	4.28	4.33	4.38	4.52
3. Did the instructor end	ourage fair and open discussion	25	0	0	1	1	7	12	4.43	709/1236	4.60	4.37	4.40	4.45	4.43
4. Were special techniqu	ies successful	26	6	1	0	1	4	8	4.29	319/889	4.10	4.01	4.02	3.99	4.29

Course-Section:	PSYC 200 01			Term	- Fall	l 201	L						Enro	lment:	95
Title:	Child Developmental Psyc											Q	uestion	naires:	46
Instructor:	Garrett,Adia J														
					Fre	quen	cies		Ins	structor	Course	Org	UMBC	Level	Sect
	Questions	NR	NA	1	2	3	4	5	Mean	Rank	Mean	Mean	Mean	Mean	Mean
	Self Paced														
1. Did self-paced system	contribute to what you learned	43	0	0	1	0	1	1	3.67	****/24	****	3.73	4.17	4.60	****
2. Did study questions m	nake clear the expected goal	44	1	0	0	0	0	1	5.00	****/15	****	3.74	4.17	4.87	****
3. Were your contacts w	ith the instructor helpful	43	0	1	0	1	0	1	3.00	****/22	****	3.56	4.07	4.93	****
4. Was the feedback/tute	oring by proctors helpful	43	1	0	0	1	1	0	3.50	****/15	****	3.84	4.06	4.85	****
5. Were there enough pr	roctors for all the students	43	1	0	0	1	1	0	3.50	****/12	****	3.95	4.16	4.86	****

Credits E	arned	Cum. GP/	4	Expected	Grades	Reasons		Туре		Majors	
00-27	4	0.00-0.99	0	А	23	Required for Majors	24	Graduate	0	Major	10
28-55	9	1.00-1.99	0	В	12						
56-83	3	2.00-2.99	4	С	0	General	4	Under-grad	46	Non-major	36
84-150	5	3.00-3.49	3	D	0						
Grad.	0	3.50-4.00	4	F	0	Electives	3	**** - Means the	ere are not	enough responses	
				Р	0			to be significan	t		
				I	0	Other	2				
				?	10						

Course-Section:	PSYC 200 02			Term	ı - Fal	l 201	1						Enro	llment:	95
Title:	Child Developmental Psyc											Q	uestion	naires:	60
Instructor:	Schultz,David A														
					Fre	quen	cies		In	structor	Course	Org	UMBC	Level	Sect
	Questions	NR	NA	1	2	3	4	5	Mean	Rank	Mean	Mean	Mean	Mean	Mean
	General														
1. Did you gain new insi	ghts,skills from this course	0	0	1	0	7	14	38	4.47	666/1520	4.46	4.41	4.31	4.36	4.47
2. Did the instructor ma	ke clear the expected goals	0	0	0	0	2	20	38	4.60	443/1520	4.59	4.33	4.27	4.34	4.60
3. Did the exam question	ns reflect the expected goals	0	0	0	0	3	19	38	4.58	462/1291	4.46	4.31	4.33	4.44	4.58
4. Did other evaluations	reflect the expected goals	1	17	1	5	2	13	21	4.14	917/1483	4.34	4.24	4.23	4.28	4.14
5. Did assigned readings	s contribute to what you learned	0	1	0	2	9	12	36	4.39	492/1417	4.60	4.27	4.08	4.14	4.39
6. Did written assignme	nts contribute to what you learned	0	27	3	1	7	10	12	3.82	1034/1405	4.18	4.12	4.12	4.13	3.82
7. Was the grading syste	em clearly explained	0	0	0	1	3	16	40	4.58	352/1504	4.67	4.33	4.16	4.15	4.58
8. How many times was	class cancelled	0	1	0	0	0	2	57	4.97	237/1519	4.98	4.71	4.70	4.64	4.97
9. How would you grade	e the overall teaching effectiveness	9	0	1	0	4	19	27	4.39	496/1495	4.31	4.09	4.11	4.16	4.39
	Lecture														
1. Were the instructor's	lectures well prepared	2	0	0	0	0	10	48	4.83	339/1459	4.60	4.50	4.47	4.52	4.83
2. Did the instructor see	m interested in the subject	2	0	0	0	0	4	54	4.93	381/1460	4.88	4.77	4.74	4.80	4.93
3. Was lecture material	presented and explained clearly	1	0	0	0	1	17	41	4.68	438/1455	4.58	4.39	4.32	4.39	4.68
4. Did the lectures contr	ibute to what you learned	1	0	0	0	2	13	44	4.71	439/1456	4.39	4.38	4.34	4.46	4.71
5. Did audiovisual techn	iques enhance your understanding	2	3	1	1	4	7	42	4.60	233/1316	4.31	4.14	4.03	4.18	4.60
	Discussion														
1. Did class discussions	contribute to what you learned	19	0	3	1	3	11	23	4.22	652/1243	4.21	4.15	4.17	4.22	4.22
2. Were all students acti	ively encouraged to participate	19	0	1	0	6	8	26	4.41	655/1241	4.52	4.28	4.33	4.38	4.41
3. Did the instructor end	ourage fair and open discussion	19	0	0	0	4	9	28	4.59	581/1236	4.60	4.37	4.40	4.45	4.59
4. Were special techniqu	ues successful	19	8	2	4	7	8	12	3.73	629/889	4.10	4.01	4.02	3.99	3.73

Course-Section:	PSYC 200 02			Term	- Fal	l 201	1						Enro	llment:	95
Title:	Child Developmental Psyc											Q	uestion	naires:	60
Instructor:	Schultz,David A														
					Fre	quen	cies		In	structor	Course	Org	UMBC	Level	Sect
	Questions	NR	NA	1	2	3	4	5	Mean	Rank	Mean	Mean	Mean	Mean	Mean
	Laboratory														
1. Did the lab increase u	nderstanding of the material	56	3	0	0	0	1	0	4.00	****/164	****	4.26	4.15	4.57	****
2. Were you provided wi	th adequate background information	56	0	0	1	0	1	2	4.00	****/165	****	4.47	4.19	4.40	****
3. Were necessary mater	ials available for lab activities	56	3	0	0	0	1	0	4.00	****/160	****	4.60	4.45	4.74	****
4. Did the lab instructor	provide assistance	56	3	0	0	0	1	0	4.00	****/158	****	4.43	4.36	4.63	****
5. Were requirements fo	r lab reports clearly specified	56	3	0	0	0	1	0	4.00	****/150	****	4.33	4.05	4.59	****
	Seminar														
1. Were assigned topics	relevant to the announced theme	56	1	0	0	0	1	2	4.67	****/67	****	4.80	4.60	4.33	****
2. Was the instructor ava	ailable for individual attention	56	2	0	0	0	1	1	4.50	****/66	****	4.19	4.55	4.34	****
3. Did research projects	contribute to what you learned	56	2	0	0	0	0	2	5.00	****/62	****	4.77	4.54	4.48	****
4. Did presentations con	tribute to what you learned	56	2	0	0	0	0	2	5.00	****/68	****	4.64	4.59	4.59	****
5. Were criteria for gradi	ng made clear	56	1	0	0	0	1	2	4.67	****/66	****	4.03	4.20	4.34	****
	Field Work														
1. Did field experience co	ontribute to what you learned	56	0	1	0	0	1	2	3.75	****/32	****	****	4.36	4.37	****
2. Did you clearly unders	tand your evaluation criteria	56	0	0	0	0	1	3	4.75	****/31	****	****	4.15	4.11	****
3. Was the instructor ava	ailable for consultation	56	0	0	0	0	1	3	4.75	****/23	****	****	4.48	4.65	****
4. To what degree could	you discuss your evaluations	56	1	0	0	0	1	2	4.67	****/27	****	****	4.23	4.67	****
5. Did conferences help	you carry out field activities	57	2	0	0	0	0	1	5.00	****/20	****	****	4.23	4.53	****
	Self Paced														
1. Did self-paced system	contribute to what you learned	56	0	0	1	0	2	1	3.75	****/24	****	3.73	4.17	4.60	****
2. Did study questions m	ake clear the expected goal	56	1	0	0	0	1	2	4.67	****/15	****	3.74	4.17	4.87	****
3. Were your contacts w	ith the instructor helpful	56	0	0	0	1	1	2	4.25	****/22	****	3.56	4.07	4.93	****

Course-Section:	PSYC 200 02			Term	- Fal	l 201	L						Enro	lment:	95
Title:	Child Developmental Psyc											Q	uestion	naires:	60
Instructor:	Schultz,David A														
					Fre	quen	cies		In	structor	Course	Org	UMBC	Level	Sect
	Questions	NR	NA	1	2	3	4	5	Mean	Rank	Mean	Mean	Mean	Mean	Mean
	Self Paced														
4. Was the feedback/tute	oring by proctors helpful	56	0	0	0	1	1	2	4.25	****/15	****	3.84	4.06	4.85	****
5. Were there enough pr	roctors for all the students	56	1	0	0	1	1	1	4.00	****/12	****	3.95	4.16	4.86	****

Credits Ea	arned	Cum. GP	Α	Expected	Grades	Reasons		Туре		Majors	
00-27	7	0.00-0.99	3	А	20	Required for Majors	33	Graduate	0	Major	24
28-55	5	1.00-1.99	0	В	32						
56-83	7	2.00-2.99	2	С	2	General	14	Under-grad	60	Non-major	36
84-150	2	3.00-3.49	1	D	0						
Grad.	0	3.50-4.00	13	F	0	Electives	5	**** - Means the	ere are not	enough responses	
				Р	0			to be significan	t		
				I	0	Other	3				
				?	5						

Course-Section:	PSYC 200 03			Term	- Fal	<mark> 201</mark> :	1						Enro	llment:	95
Title:	Child Developmental Psyc											Q	uestion	naires:	40
Instructor:	Garrett,Adia J														
					Fre	quen	cies		In	structor	Course	Org	UMBC	Level	Sect
	Questions	NR	NA	1	2	3	4	5	Mean	Rank	Mean	Mean	Mean	Mean	Mean
	General														
1. Did you gain new insi	ghts,skills from this course	0	0	0	0	7	10	23	4.40	755/1520	4.46	4.41	4.31	4.36	4.40
2. Did the instructor mal	ke clear the expected goals	0	0	0	1	4	7	28	4.55	513/1520	4.59	4.33	4.27	4.34	4.55
3. Did the exam question	ns reflect the expected goals	0	0	0	3	5	13	19	4.20	851/1291	4.46	4.31	4.33	4.44	4.20
4. Did other evaluations	reflect the expected goals	0	1	1	0	5	10	23	4.38	658/1483	4.34	4.24	4.23	4.28	4.38
5. Did assigned readings	s contribute to what you learned	0	0	0	1	3	7	29	4.60	282/1417	4.60	4.27	4.08	4.14	4.60
6. Did written assignmer	nts contribute to what you learned	1	0	3	0	2	12	22	4.28	625/1405	4.18	4.12	4.12	4.13	4.28
7. Was the grading system	em clearly explained	1	0	0	1	1	7	30	4.69	242/1504	4.67	4.33	4.16	4.15	4.69
8. How many times was	class cancelled	1	0	0	0	0	1	38	4.97	178/1519	4.98	4.71	4.70	4.64	4.97
9. How would you grade	e the overall teaching effectiveness	8	0	1	0	4	10	17	4.31	592/1495	4.31	4.09	4.11	4.16	4.31
	Lecture														
1. Were the instructor's	lectures well prepared	2	0	0	0	2	6	30	4.74	498/1459	4.60	4.50	4.47	4.52	4.74
2. Did the instructor see	m interested in the subject	1	0	0	0	1	5	33	4.82	753/1460	4.88	4.77	4.74	4.80	4.82
3. Was lecture material	presented and explained clearly	1	0	0	0	3	5	31	4.72	387/1455	4.58	4.39	4.32	4.39	4.72
4. Did the lectures contr	ibute to what you learned	2	0	1	0	4	9	24	4.45	746/1456	4.39	4.38	4.34	4.46	4.45
5. Did audiovisual techni	iques enhance your understanding	2	0	0	0	4	15	19	4.39	409/1316	4.31	4.14	4.03	4.18	4.39
	Discussion		-	-			-	-							
1. Did class discussions	contribute to what you learned	15	0	1	2	2	4	16	4.28	603/1243	4.21	4.15	4.17	4.22	4.28
2. Were all students acti	vely encouraged to participate	16	0	0	0	1	7	16	4.63	455/1241	4.52	4.28	4.33	4.38	4.63
3. Did the instructor enc	ourage fair and open discussion	16	0	0	0	1	3	20	4.79	353/1236	4.60	4.37	4.40	4.45	4.79
4. Were special techniqu	ies successful	16	10	0	1	2	3	8	4.29	319/889	4.10	4.01	4.02	3.99	4.29

Course-Section:	PSYC 200 03			Term	ı - Fal	l 201	1						Enro	llment:	95
Title:	Child Developmental Psyc											Q	uestion	naires:	40
Instructor:	Garrett,Adia J														
	Questions				Fre	quen	cies		In	structor	Course	Org	UMBC	Level	Sect
			NA	1	2	3	4	5	Mean	Rank	Mean	Mean	Mean	Mean	Mean
	Self Paced														
1. Did self-paced system	contribute to what you learned	38	0	0	0	1	1	0	3.50	****/24	****	3.73	4.17	4.60	****
2. Did study questions m	nake clear the expected goal	38	0	0	0	0	1	1	4.50	****/15	****	3.74	4.17	4.87	****
3. Were your contacts w	ith the instructor helpful	38	1	0	0	0	1	0	4.00	****/22	****	3.56	4.07	4.93	****

Credits Ea	arned	Cum. GP/	4	Expected	Grades	Reasons		Туре		Majors	
00-27	5	0.00-0.99	0	А	23	Required for Majors	24	Graduate	0	Major	21
28-55	1	1.00-1.99	1	В	9						
56-83	7	2.00-2.99	3	С	0	General	5	Under-grad	40	Non-major	19
84-150	2	3.00-3.49	5	D	0						
Grad.	0	3.50-4.00	6	F	0	Electives	3	**** - Means the	ere are not	enough responses	
				Р	0			to be significan	t		
				Ι	0	Other	1				
				?	7						

Course-Section: PSYC 210	01			Term	<mark>ı - Fal</mark>	<mark>l 201</mark> :	1						Enro	llment:	102
Title: Psycholog	y Of Learning											Q	uestion	naires:	83
Instructor: Borrero,J	ohn C														
					Fre	quen	cies		In	structor	Course	Org	UMBC	Level	Sect
Questions	;	NR	NA	1	2	3	4	5	Mean	Rank	Mean	Mean	Mean	Mean	Mean
General															
1. Did you gain new insights, skills fro	m this course	6	0	0	0	1	19	57	4.73	323/1520	4.55	4.41	4.31	4.36	4.73
2. Did the instructor make clear the e	expected goals	6	0	0	0	0	15	62	4.81	192/1520	4.72	4.33	4.27	4.34	4.81
3. Did the exam questions reflect the	expected goals	6	0	0	0	2	14	61	4.77	278/1291	4.62	4.31	4.33	4.44	4.77
4. Did other evaluations reflect the e	xpected goals	6	30	0	2	5	9	31	4.47	550/1483	4.29	4.24	4.23	4.28	4.47
5. Did assigned readings contribute t	o what you learned	7	5	7	2	11	23	28	3.89	947/1417	3.56	4.27	4.08	4.14	3.89
6. Did written assignments contribute	e to what you learned	7	52	1	1	4	5	13	4.17	742/1405	4.06	4.12	4.12	4.13	4.17
7. Was the grading system clearly ex	plained	7	0	0	0	1	13	62	4.80	148/1504	4.77	4.33	4.16	4.15	4.80
8. How many times was class cancell	ed	7	0	0	0	1	65	10	4.12	1399/1519	4.56	4.71	4.70	4.64	4.12
9. How would you grade the overall t	eaching effectiveness	13	1	0	0	0	14	55	4.80	135/1495	4.49	4.09	4.11	4.16	4.80
Lecture															
1. Were the instructor's lectures well	prepared	7	0	0	0	0	6	70	4.92	159/1459	4.86	4.50	4.47	4.52	4.92
2. Did the instructor seem interested	in the subject	7	0	0	0	0	4	72	4.95	326/1460	4.92	4.77	4.74	4.80	4.95
3. Was lecture material presented an	d explained clearly	7	0	0	1	0	12	63	4.80	268/1455	4.71	4.39	4.32	4.39	4.80
4. Did the lectures contribute to what	t you learned	7	0	0	1	1	6	68	4.86	257/1456	4.78	4.38	4.34	4.46	4.86
5. Did audiovisual techniques enhance	e your understanding	7	0	0	1	2	9	64	4.79	126/1316	4.76	4.14	4.03	4.18	4.79
Discussion	۱ <u> </u>														
1. Did class discussions contribute to	what you learned	47	0	1	3	6	7	19	4.11	732/1243	4.22	4.15	4.17	4.22	4.11
2. Were all students actively encoura	ged to participate	47	0	0	1	4	6	25	4.53	546/1241	4.38	4.28	4.33	4.38	4.53
3. Did the instructor encourage fair a	nd open discussion	47	0	0	0	2	8	26	4.67	505/1236	4.58	4.37	4.40	4.45	4.67
4. Were special techniques successfu	I	48	22	1	3	1	1	7	3.77	****/889	3.65	4.01	4.02	3.99	****

Course-Section: PS	YC 210 01			Term	- Fall	201	L						Enro	llment:	102
Title: Psy	ychology Of Learning											Q	uestion	naires:	83
Instructor: Bo	rrero,John C														
					Fre	quen	cies		In	structor	Course	Org	UMBC	Level	Sect
Qu	lestions	NR	NA	1	2	3	4	5	Mean	Rank	Mean	Mean	Mean	Mean	Mean
Lab	poratory														
2. Were you provided with a	dequate background information	82	0	1	0	0	0	0	1.00	****/165	****	4.47	4.19	4.40	****

Credits E	Earned	Cum. GP	Α	Expected	d Grades	Reasons		Туре		Majors	
00-27	2	0.00-0.99	0	А	42	Required for Majors	53	Graduate	0	Major	44
28-55	6	1.00-1.99	5	В	23						
56-83	10	2.00-2.99	8	С	4	General	7	Under-grad	83	Non-major	39
84-150	16	3.00-3.49	17	D	0						
Grad.	0	3.50-4.00	12	F	0	Electives	10	**** - Means th	ere are not	enough responses	
				Р	0			to be significan	t		
				I	0	Other	1				
				?	13						

Course-Section:	PSYC 210 02			Term	<mark>ı - Fal</mark>	<mark>l 201</mark>	1						Enro	llment:	100
Title:	Psychology Of Learning											Q	uestion	naires:	49
Instructor:	Gonzalez, Meliss														
					Fre	quen	cies		In	structor	Course	Org	UMBC	Level	Sect
	Questions	NR	NA	1	2	3	4	5	Mean	Rank	Mean	Mean	Mean	Mean	Mean
	General														
1. Did you gain new insi	ghts,skills from this course	1	0	0	1	4	19	24	4.38	790/1520	4.55	4.41	4.31	4.36	4.38
2. Did the instructor mal	ke clear the expected goals	1	0	0	1	2	11	34	4.63	415/1520	4.72	4.33	4.27	4.34	4.63
3. Did the exam question	ns reflect the expected goals	1	0	1	1	4	10	32	4.48	591/1291	4.62	4.31	4.33	4.44	4.48
4. Did other evaluations	reflect the expected goals	1	15	1	2	5	9	16	4.12	938/1483	4.29	4.24	4.23	4.28	4.12
5. Did assigned readings	contribute to what you learned	3	0	5	10	9	13	9	3.24	1292/1417	3.56	4.27	4.08	4.14	3.24
6. Did written assignmer	nts contribute to what you learned	3	28	1	2	2	5	8	3.94	913/1405	4.06	4.12	4.12	4.13	3.94
7. Was the grading syste	em clearly explained	3	0	0	0	4	4	38	4.74	207/1504	4.77	4.33	4.16	4.15	4.74
8. How many times was	class cancelled	5	0	0	0	0	0	44	5.00	1/1519	4.56	4.71	4.70	4.64	5.00
9. How would you grade	the overall teaching effectiveness	12	3	0	0	6	16	12	4.18	749/1495	4.49	4.09	4.11	4.16	4.18
	Lecture														
1. Were the instructor's	lectures well prepared	4	0	0	0	2	5	38	4.80	374/1459	4.86	4.50	4.47	4.52	4.80
2. Did the instructor see	m interested in the subject	3	0	0	0	2	1	43	4.89	570/1460	4.92	4.77	4.74	4.80	4.89
3. Was lecture material	presented and explained clearly	4	0	0	0	3	11	31	4.62	500/1455	4.71	4.39	4.32	4.39	4.62
4. Did the lectures contr	ibute to what you learned	4	0	0	1	2	6	36	4.71	439/1456	4.78	4.38	4.34	4.46	4.71
5. Did audiovisual techni	iques enhance your understanding	4	1	0	0	2	8	34	4.73	163/1316	4.76	4.14	4.03	4.18	4.73
	Discussion														
1. Did class discussions	contribute to what you learned	19	0	0	2	3	8	17	4.33	567/1243	4.22	4.15	4.17	4.22	4.33
2. Were all students acti	vely encouraged to participate	19	0	1	0	3	13	13	4.23	785/1241	4.38	4.28	4.33	4.38	4.23
3. Did the instructor enc	ourage fair and open discussion	19	0	1	0	0	11	18	4.50	649/1236	4.58	4.37	4.40	4.45	4.50
4. Were special techniqu	ies successful	18	14	1	4	2	3	7	3.65	661/889	3.65	4.01	4.02	3.99	3.65

Course-Section:	PSYC 210 02			Term	- Fall	<mark>l 201</mark> :	1						Enro	llment:	100
Title:	Psychology Of Learning											Q	uestion	naires:	49
Instructor:	Gonzalez, Meliss														
					Fre	quen	cies		In	structor	Course	Org	UMBC	Level	Sect
	Questions	NR	NA	1	2	3	4	5	Mean	Rank	Mean	Mean	Mean	Mean	Mean
	Laboratory														
1. Did the lab increase u	nderstanding of the material	44	3	0	0	0	0	2	5.00	****/164	****	4.26	4.15	4.57	****
2. Were you provided wi	th adequate background information	45	0	1	0	0	0	3	4.00	****/165	****	4.47	4.19	4.40	****
3. Were necessary mater	rials available for lab activities	45	2	0	0	0	0	2	5.00	****/160	****	4.60	4.45	4.74	****
4. Did the lab instructor	provide assistance	45	2	0	0	0	0	2	5.00	****/158	****	4.43	4.36	4.63	****
5. Were requirements fo	r lab reports clearly specified	45	2	0	0	0	0	2	5.00	****/150	****	4.33	4.05	4.59	****
	Seminar														
1. Were assigned topics	relevant to the announced theme	45	1	0	0	0	0	3	5.00	****/67	****	4.80	4.60	4.33	****
2. Was the instructor ava	ailable for individual attention	45	2	0	0	0	0	2	5.00	****/66	****	4.19	4.55	4.34	****
3. Did research projects	contribute to what you learned	45	2	0	0	0	0	2	5.00	****/62	****	4.77	4.54	4.48	****
4. Did presentations con	tribute to what you learned	45	1	0	0	0	0	3	5.00	****/68	****	4.64	4.59	4.59	****
5. Were criteria for gradi	ng made clear	45	1	0	0	0	0	3	5.00	****/66	****	4.03	4.20	4.34	****
	Field Work														
1. Did field experience co	ontribute to what you learned	45	0	2	0	0	0	2	3.00	****/32	****	****	4.36	4.37	****
2. Did you clearly unders	stand your evaluation criteria	45	0	1	0	0	0	3	4.00	****/31	****	****	4.15	4.11	****
3. Was the instructor ava	ailable for consultation	45	0	0	0	1	0	3	4.50	****/23	****	****	4.48	4.65	****
4. To what degree could	you discuss your evaluations	45	2	0	0	0	0	2	5.00	****/27	****	****	4.23	4.67	****
5. Did conferences help	you carry out field activities	45	2	0	0	0	0	2	5.00	****/20	****	****	4.23	4.53	****
	Self Paced														
1. Did self-paced system	contribute to what you learned	45	0	0	0	0	1	3	4.75	****/24	****	3.73	4.17	4.60	****
2. Did study questions m	ake clear the expected goal	45	0	0	0	0	1	3	4.75	****/15	****	3.74	4.17	4.87	****
3. Were your contacts w	ith the instructor helpful	45	0	0	0	0	1	3	4.75	****/22	****	3.56	4.07	4.93	****

Run Date: 1/31/2012 1:39:55 PM

Course-Section:	PSYC 210 02			Term	- Fall	201	L						Enrol	Iment:	100
Title:	Psychology Of Learning											Q	uestion	naires:	49
Instructor:	Gonzalez, Meliss														
					Fre	quen	cies		Ins	structor	Course	Org	UMBC	Level	Sect
	Questions	NR	NA	1	2	3	4	5	Mean	Rank	Mean	Mean	Mean	Mean	Mean
	Self Paced														
4. Was the feedback/tute	oring by proctors helpful	45	0	0	0	0	1	3	4.75	****/15	****	3.84	4.06	4.85	****
5. Were there enough pr	roctors for all the students	45	0	0	0	0	1	3	4.75	****/12	****	3.95	4.16	4.86	****

Credits E	arned	Cum. GP/	4	Expected	Grades	Reasons		Туре		Majors	
00-27	6	0.00-0.99	7	А	22	Required for Majors	34	Graduate	0	Major	27
28-55	7	1.00-1.99	0	В	19						
56-83	14	2.00-2.99	1	С	6	General	6	Under-grad	49	Non-major	22
84-150	1	3.00-3.49	5	D	0						
Grad.	0	3.50-4.00	6	F	0	Electives	3	**** - Means the	ere are not	enough responses	
				Р	0			to be significan	t		
				I	0	Other	1				
				?	2						

Course-Section: PSYC 215 01			Term	ı - Fal	<mark>l 201</mark>	1						Enro	lment:	26
Title: Paraprofessional Res Com											Q	uestion	naires:	22
Instructor: Leisey,Kimberly														
				Fre	quen	cies		In	structor	Course	Org	UMBC	Level	Sect
Questions	NR	NA	1	2	3	4	5	Mean	Rank	Mean	Mean	Mean	Mean	Mean
General														
1. Did you gain new insights, skills from this course	0	0	0	0	2	4	16	4.64	439/1520	4.76	4.41	4.31	4.36	4.64
2. Did the instructor make clear the expected goals	0	0	0	0	2	11	9	4.32	834/1520	4.58	4.33	4.27	4.34	4.32
3. Did the exam questions reflect the expected goals	0	0	0	1	2	8	11	4.32	773/1291	4.60	4.31	4.33	4.44	4.32
4. Did other evaluations reflect the expected goals	0	0	0	2	0	10	10	4.27	778/1483	4.51	4.24	4.23	4.28	4.27
5. Did assigned readings contribute to what you learned	0	0	2	0	4	7	9	3.95	867/1417	4.16	4.27	4.08	4.14	3.95
6. Did written assignments contribute to what you learned	0	0	0	0	6	10	6	4.00	843/1405	4.27	4.12	4.12	4.13	4.00
7. Was the grading system clearly explained	1	0	0	0	6	11	4	3.90	1101/1504	4.37	4.33	4.16	4.15	3.90
8. How many times was class cancelled	1	0	0	0	0	2	19	4.90	592/1519	4.85	4.71	4.70	4.64	4.90
9. How would you grade the overall teaching effectiveness	3	0	1	0	5	11	2	3.68	1188/1495	4.18	4.09	4.11	4.16	3.68
Lecture														
1. Were the instructor's lectures well prepared	1	0	0	0	1	8	12	4.52	808/1459	4.74	4.50	4.47	4.52	4.52
2. Did the instructor seem interested in the subject	1	0	0	0	1	6	14	4.62	1108/1460	4.81	4.77	4.74	4.80	4.62
3. Was lecture material presented and explained clearly	2	0	0	0	2	9	9	4.35	819/1455	4.68	4.39	4.32	4.39	4.35
4. Did the lectures contribute to what you learned	1	0	0	0	1	7	13	4.57	610/1456	4.76	4.38	4.34	4.46	4.57
5. Did audiovisual techniques enhance your understanding	2	1	2	1	4	3	9	3.84	865/1316	4.23	4.14	4.03	4.18	3.84
Discussion														
1. Did class discussions contribute to what you learned	14	0	0	0	1	2	5	4.50	405/1243	4.66	4.15	4.17	4.22	4.50
2. Were all students actively encouraged to participate	14	0	0	0	0	1	7	4.88	198/1241	4.89	4.28	4.33	4.38	4.88
3. Did the instructor encourage fair and open discussion	14	0	0	0	0	4	4	4.50	649/1236	4.70	4.37	4.40	4.45	4.50

Course-Section:	PSYC 215 01			Term	- Fall	201	L						Enro	llment:	26
Title:	Paraprofessional Res Com							,				Q	uestion	naires:	22
Instructor:	Leisey,Kimberly														
					Fre	quene	cies		Ins	structor	Course	Org	UMBC	Level	Sect
	Questions	NR	NA	1	2	3	4	5	Mean	Rank	Mean	Mean	Mean	Mean	Mean
	Discussion														
4. Were special techniqu	es successful	14	2	0	0	2	1	3	4.17	385/889	4.49	4.01	4.02	3.99	4.17

Credits Ea	arned	Cum. GP/	4	Expected	Grades	Reasons		Туре		Majors	
00-27	0	0.00-0.99	0	А	13	Required for Majors	18	Graduate	0	Major	4
28-55	3	1.00-1.99	0	В	6						
56-83	5	2.00-2.99	1	С	2	General	1	Under-grad	22	Non-major	18
84-150	4	3.00-3.49	7	D	0						
Grad.	0	3.50-4.00	9	F	0	Electives	0	**** - Means th	ere are not	enough responses	
				Р	0			to be significan	t		
				I	0	Other	2				
				?	1						

Course-Section: PSYC 215 02			Term	- Fal	<mark>l 201</mark> :	1						Enro	lment:	25
Title: Paraprofessional Res Com											Q	uestion	naires:	25
Instructor: Leisey,Kimberly														
				Fre	quen	cies		Ins	structor	Course	Org	UMBC	Level	Sect
Questions	NR	NA	1	2	3	4	5	Mean	Rank	Mean	Mean	Mean	Mean	Mean
General														
1. Did you gain new insights, skills from this course	1	0	0	0	1	1	22	4.88	167/1520	4.76	4.41	4.31	4.36	4.88
2. Did the instructor make clear the expected goals	1	0	0	0	0	4	20	4.83	168/1520	4.58	4.33	4.27	4.34	4.83
3. Did the exam questions reflect the expected goals	1	0	0	0	0	3	21	4.88	166/1291	4.60	4.31	4.33	4.44	4.88
4. Did other evaluations reflect the expected goals	1	0	0	0	0	6	18	4.75	222/1483	4.51	4.24	4.23	4.28	4.75
5. Did assigned readings contribute to what you learned	1	0	0	2	1	7	14	4.38	502/1417	4.16	4.27	4.08	4.14	4.38
6. Did written assignments contribute to what you learned	1	0	0	0	1	9	14	4.54	344/1405	4.27	4.12	4.12	4.13	4.54
7. Was the grading system clearly explained	1	0	0	0	1	2	21	4.83	126/1504	4.37	4.33	4.16	4.15	4.83
8. How many times was class cancelled	1	0	0	0	0	5	19	4.79	805/1519	4.85	4.71	4.70	4.64	4.79
9. How would you grade the overall teaching effectiveness	3	1	0	0	0	7	14	4.67	217/1495	4.18	4.09	4.11	4.16	4.67
Lecture														
1. Were the instructor's lectures well prepared	3	0	0	0	0	1	21	4.95	100/1459	4.74	4.50	4.47	4.52	4.95
2. Did the instructor seem interested in the subject	3	0	0	0	0	0	22	5.00	1/1460	4.81	4.77	4.74	4.80	5.00
3. Was lecture material presented and explained clearly	3	0	0	0	0	0	22	5.00	1/1455	4.68	4.39	4.32	4.39	5.00
4. Did the lectures contribute to what you learned	3	0	0	0	0	1	21	4.95	100/1456	4.76	4.38	4.34	4.46	4.95
5. Did audiovisual techniques enhance your understanding	4	0	0	0	0	8	13	4.62	227/1316	4.23	4.14	4.03	4.18	4.62
Discussion						-								
1. Did class discussions contribute to what you learned	14	0	0	0	0	2	9	4.82	192/1243	4.66	4.15	4.17	4.22	4.82
2. Were all students actively encouraged to participate	14	0	0	0	0	1	10	4.91	167/1241	4.89	4.28	4.33	4.38	4.91
3. Did the instructor encourage fair and open discussion	14	0	0	0	0	1	10	4.91	214/1236	4.70	4.37	4.40	4.45	4.91

Course-Section:	PSYC 215 02			Term	- Fall	201	L						Enro	llment:	25
Title:	Paraprofessional Res Com							2				Q	uestion	naires:	25
Instructor:	Leisey,Kimberly														
					Fre	quene	cies		In	structor	Course	Org	UMBC	Level	Sect
	Questions	NR	NA	1	2	3	4	5	Mean	Rank	Mean	Mean	Mean	Mean	Mean
	Discussion														
4. Were special techniqu	es successful	14	0	0	0	0	2	9	4.82	89/889	4.49	4.01	4.02	3.99	4.82

Credits E	arned	Cum. GP	Α	Expected	Grades	Reasons		Туре		Majors	
00-27	0	0.00-0.99	0	А	20	Required for Majors	15	Graduate	1	Major	1
28-55	2	1.00-1.99	0	В	1						
56-83	3	2.00-2.99	2	С	0	General	0	Under-grad	24	Non-major	24
84-150	8	3.00-3.49	10	D	0						
Grad.	1	3.50-4.00	7	F	0	Electives	0	**** - Means th	ere are not	enough responses	
				Р	0			to be significan	t		
				I	0	Other	4				
				?	3						

Course-Section:	PSYC 216 01			Term	- Fal	<mark>l 201</mark>	1						Enro	llment:	21
Title:	Foundations Of Leadershp											Q	uestion	naires:	15
Instructor:	Cullen, Jeffrey														
					Fre	quen	cies		In	structor	Course	Org	UMBC	Level	Sect
	Questions	NR	NA	1	2	3	4	5	Mean	Rank	Mean	Mean	Mean	Mean	Mean
	General														
1. Did you gain new insi	ghts,skills from this course	0	0	1	0	0	3	11	4.53	568/1520	4.53	4.41	4.31	4.36	4.53
2. Did the instructor ma	ke clear the expected goals	0	0	0	0	1	2	12	4.73	271/1520	4.73	4.33	4.27	4.34	4.73
3. Did the exam questio	ns reflect the expected goals	0	0	0	0	0	3	12	4.80	232/1291	4.80	4.31	4.33	4.44	4.80
4. Did other evaluations	reflect the expected goals	0	0	0	2	0	3	10	4.40	636/1483	4.40	4.24	4.23	4.28	4.40
5. Did assigned readings	s contribute to what you learned	0	0	0	1	1	1	12	4.60	282/1417	4.60	4.27	4.08	4.14	4.60
6. Did written assignmen	nts contribute to what you learned	0	0	1	0	0	4	10	4.47	433/1405	4.47	4.12	4.12	4.13	4.47
7. Was the grading system	em clearly explained	0	0	1	4	3	2	5	3.40	1355/1504	3.40	4.33	4.16	4.15	3.40
8. How many times was	class cancelled	0	0	1	0	0	13	1	3.87	1492/1519	3.87	4.71	4.70	4.64	3.87
9. How would you grade	e the overall teaching effectiveness	6	1	0	1	0	3	4	4.25	661/1495	4.31	4.09	4.11	4.16	4.31
	Lecture														
1. Were the instructor's	lectures well prepared	0	0	0	0	1	6	8	4.47	886/1459	4.43	4.50	4.47	4.52	4.43
2. Did the instructor see	m interested in the subject	0	0	0	0	0	2	13	4.87	648/1460	4.83	4.77	4.74	4.80	4.83
3. Was lecture material	presented and explained clearly	0	0	0	0	0	4	11	4.73	361/1455	4.77	4.39	4.32	4.39	4.77
4. Did the lectures contr	ibute to what you learned	0	0	1	0	0	0	14	4.73	411/1456	4.67	4.38	4.34	4.46	4.67
5. Did audiovisual techn	iques enhance your understanding	0	0	0	0	1	3	11	4.67	198/1316	4.68	4.14	4.03	4.18	4.68
	Discussion		-	-		-	-								
1. Did class discussions	contribute to what you learned	6	0	0	0	0	0	9	5.00	1/1243	5.00	4.15	4.17	4.22	5.00
2. Were all students act	vely encouraged to participate	6	0	0	0	0	1	8	4.89	188/1241	4.89	4.28	4.33	4.38	4.89
3. Did the instructor end	ourage fair and open discussion	6	0	0	0	0	1	8	4.89	239/1236	4.89	4.37	4.40	4.45	4.89
4. Were special techniqu	ies successful	6	0	0	0	0	0	9	5.00	1/889	5.00	4.01	4.02	3.99	5.00

Course-Section:	PSYC 216 01			Term	ı - Fal	l 201	1						Enro	llment:	21
Title:	Foundations Of Leadershp											Q	uestion	naires:	15
Instructor:	Cullen, Jeffrey														
					Fre	quen	cies		In	structor	Course	Org	UMBC	Level	Sect
	Questions	NR	NA	1	2	3	4	5	Mean	Rank	Mean	Mean	Mean	Mean	Mean
	Laboratory														
1. Did the lab increase u	understanding of the material	13	1	0	0	0	0	1	5.00	****/164	****	4.26	4.15	4.57	****
2. Were you provided w	ith adequate background information	13	0	0	0	1	0	1	4.00	****/165	****	4.47	4.19	4.40	****
3. Were necessary mate	rials available for lab activities	13	0	0	0	0	1	1	4.50	****/160	****	4.60	4.45	4.74	****
4. Did the lab instructor	provide assistance	13	1	0	0	0	0	1	5.00	****/158	****	4.43	4.36	4.63	****
5. Were requirements for	or lab reports clearly specified	13	1	0	0	0	0	1	5.00	****/150	****	4.33	4.05	4.59	****
	Seminar														
1. Were assigned topics	relevant to the announced theme	13	1	0	0	0	1	0	4.00	****/67	****	4.80	4.60	4.33	****
2. Was the instructor av	ailable for individual attention	13	1	0	0	1	0	0	3.00	****/66	****	4.19	4.55	4.34	****
3. Did research projects	contribute to what you learned	13	1	0	0	0	1	0	4.00	****/62	****	4.77	4.54	4.48	****
4. Did presentations cor	ntribute to what you learned	13	1	0	0	0	1	0	4.00	****/68	****	4.64	4.59	4.59	****
5. Were criteria for grad	ling made clear	13	1	0	0	0	0	1	5.00	****/66	****	4.03	4.20	4.34	****
	Field Work														1
1. Did field experience of	contribute to what you learned	13	0	0	0	0	1	1	4.50	****/32	****	****	4.36	4.37	****
2. Did you clearly under	stand your evaluation criteria	13	0	0	0	1	0	1	4.00	****/31	****	****	4.15	4.11	****
3. Was the instructor av	ailable for consultation	13	0	0	0	1	0	1	4.00	****/23	****	****	4.48	4.65	****
4. To what degree could	you discuss your evaluations	13	1	0	0	1	0	0	3.00	****/27	****	****	4.23	4.67	****
5. Did conferences help	you carry out field activities	13	1	0	0	0	0	1	5.00	****/20	****	****	4.23	4.53	****
	Self Paced														1
1. Did self-paced system	n contribute to what you learned	13	0	0	0	0	0	2	5.00	****/24	****	3.73	4.17	4.60	****
2. Did study questions n	nake clear the expected goal	13	1	0	0	0	1	0	4.00	****/15	****	3.74	4.17	4.87	****
3. Were your contacts w	vith the instructor helpful	13	1	0	0	0	1	0	4.00	****/22	****	3.56	4.07	4.93	****
			<u> </u>				· •	Ŭ		144		5.50			

Course-Section:	PSYC 216 01			Term	- Fal	l 201	L						Enro	llment:	21
Title:	Foundations Of Leadershp							2				Q	uestion	naires:	15
Instructor:	Cullen,Jeffrey														
					Fre	quen	cies		In	structor	Course	Org	UMBC	Level	Sect
	Questions	NR	NA	1	2	3	4	5	Mean	Rank	Mean	Mean	Mean	Mean	Mean
	Self Paced														
4. Was the feedback/tut	oring by proctors helpful	13	1	0	0	0	1	0	4.00	****/15	****	3.84	4.06	4.85	****
5. Were there enough p	roctors for all the students	13	1	0	0	0	0	1	5.00	****/12	****	3.95	4.16	4.86	****

Credits E	arned	Cum. GP/	4	Expected	Grades	Reasons		Туре		Majors	
00-27	0	0.00-0.99	0	А	8	Required for Majors	5	Graduate	0	Major	8
28-55	6	1.00-1.99	0	В	7						
56-83	1	2.00-2.99	0	С	0	General	1	Under-grad	15	Non-major	7
84-150	3	3.00-3.49	5	D	0						
Grad.	0	3.50-4.00	3	F	0	Electives	6	**** - Means the	ere are not	enough responses	
				Р	0			to be significan	t		
				I	0	Other	0				
				?	0						

Course-Section:	PSYC 216 01			Term	ı - Fal	l 201	1						Enro	llment:	21
Title:	Foundations Of Leadershp											Q	uestion	naires:	15
Instructor:	DuMont,Susan Ly														
					Fre	quen	cies		In	structor	Course	Org	UMBC	Level	Sect
	Questions	NR	NA	1	2	3	4	5	Mean	Rank	Mean	Mean	Mean	Mean	Mean
	General														
1. Did you gain new insi	ghts,skills from this course	0	0	1	0	0	3	11	4.53	568/1520	4.53	4.41	4.31	4.36	4.53
2. Did the instructor ma	ke clear the expected goals	0	0	0	0	1	2	12	4.73	271/1520	4.73	4.33	4.27	4.34	4.73
3. Did the exam question	ns reflect the expected goals	0	0	0	0	0	3	12	4.80	232/1291	4.80	4.31	4.33	4.44	4.80
4. Did other evaluations	reflect the expected goals	0	0	0	2	0	3	10	4.40	636/1483	4.40	4.24	4.23	4.28	4.40
5. Did assigned readings	s contribute to what you learned	0	0	0	1	1	1	12	4.60	282/1417	4.60	4.27	4.08	4.14	4.60
6. Did written assignmer	nts contribute to what you learned	0	0	1	0	0	4	10	4.47	433/1405	4.47	4.12	4.12	4.13	4.47
7. Was the grading syste	em clearly explained	0	0	1	4	3	2	5	3.40	1355/1504	3.40	4.33	4.16	4.15	3.40
8. How many times was	class cancelled	0	0	1	0	0	13	1	3.87	1492/1519	3.87	4.71	4.70	4.64	3.87
9. How would you grade	e the overall teaching effectiveness	6	1	0	0	1	3	4	4.38	520/1495	4.31	4.09	4.11	4.16	4.31
	Lecture														
1. Were the instructor's	lectures well prepared	5	0	0	0	0	6	4	4.40	967/1459	4.43	4.50	4.47	4.52	4.43
2. Did the instructor see	m interested in the subject	5	0	0	0	0	2	8	4.80	806/1460	4.83	4.77	4.74	4.80	4.83
3. Was lecture material	presented and explained clearly	5	0	0	0	0	2	8	4.80	268/1455	4.77	4.39	4.32	4.39	4.77
4. Did the lectures contr	ibute to what you learned	5	0	1	0	0	0	9	4.60	579/1456	4.67	4.38	4.34	4.46	4.67
5. Did audiovisual techn	iques enhance your understanding	5	0	0	0	0	3	7	4.70	176/1316	4.68	4.14	4.03	4.18	4.68
	Discussion				_		_	-				-	-	-	
1. Did class discussions	contribute to what you learned	6	0	0	0	0	0	9	5.00	1/1243	5.00	4.15	4.17	4.22	5.00
2. Were all students acti	ively encouraged to participate	6	0	0	0	0	1	8	4.89	188/1241	4.89	4.28	4.33	4.38	4.89
3. Did the instructor end	ourage fair and open discussion	6	0	0	0	0	1	8	4.89	239/1236	4.89	4.37	4.40	4.45	4.89
4. Were special techniqu	ues successful	6	0	0	0	0	0	9	5.00	1/889	5.00	4.01	4.02	3.99	5.00

Course-Section:	PSYC 216 01			Term	ı - Fal	<mark>l 201</mark>	1						Enro	llment:	21
Title:	Foundations Of Leadershp											Q	uestion	naires:	15
Instructor:	DuMont,Susan Ly														
					Fre	quen	cies		In	structor	Course	Org	UMBC	Level	Sect
	Questions	NR	NA	1	2	3	4	5	Mean	Rank	Mean	Mean	Mean	Mean	Mean
	Laboratory														
1. Did the lab increase u	inderstanding of the material	13	1	0	0	0	0	1	5.00	****/164	****	4.26	4.15	4.57	****
2. Were you provided w	ith adequate background information	13	0	0	0	1	0	1	4.00	****/165	****	4.47	4.19	4.40	****
3. Were necessary mate	rials available for lab activities	13	0	0	0	0	1	1	4.50	****/160	****	4.60	4.45	4.74	****
4. Did the lab instructor	provide assistance	13	1	0	0	0	0	1	5.00	****/158	****	4.43	4.36	4.63	****
5. Were requirements for	or lab reports clearly specified	13	1	0	0	0	0	1	5.00	****/150	****	4.33	4.05	4.59	****
	Seminar														
1. Were assigned topics	relevant to the announced theme	13	1	0	0	0	1	0	4.00	****/67	****	4.80	4.60	4.33	****
2. Was the instructor av	ailable for individual attention	13	1	0	0	1	0	0	3.00	****/66	****	4.19	4.55	4.34	****
3. Did research projects	contribute to what you learned	13	1	0	0	0	1	0	4.00	****/62	****	4.77	4.54	4.48	****
4. Did presentations con	tribute to what you learned	13	1	0	0	0	1	0	4.00	****/68	****	4.64	4.59	4.59	****
5. Were criteria for grad	ling made clear	13	1	0	0	0	0	1	5.00	****/66	****	4.03	4.20	4.34	****
	Field Work														
1. Did field experience c	ontribute to what you learned	13	0	0	0	0	1	1	4.50	****/32	****	****	4.36	4.37	****
2. Did you clearly under	stand your evaluation criteria	13	0	0	0	1	0	1	4.00	****/31	****	****	4.15	4.11	****
3. Was the instructor av	ailable for consultation	13	0	0	0	1	0	1	4.00	****/23	****	****	4.48	4.65	****
4. To what degree could	l you discuss your evaluations	13	1	0	0	1	0	0	3.00	****/27	****	****	4.23	4.67	****
5. Did conferences help	you carry out field activities	13	1	0	0	0	0	1	5.00	****/20	****	****	4.23	4.53	****
	Self Paced														
1. Did self-paced system	n contribute to what you learned	13	0	0	0	0	0	2	5.00	****/24	****	3.73	4.17	4.60	****
2. Did study questions n	nake clear the expected goal	13	1	0	0	0	1	0	4.00	****/15	****	3.74	4.17	4.87	****
3. Were your contacts w	vith the instructor helpful	13	1	0	0	0	1	0	4.00	****/22	****	3.56	4.07	4.93	****
									1	I		1			

Course-Section:	PSYC 216 01			Term	- Fall	l 201:	L						Enro	llment:	21
Title:	Foundations Of Leadershp											Q	uestion	naires:	15
Instructor:	DuMont,Susan Ly														
					Fre	quen	cies		Ins	structor	Course	Org	UMBC	Level	Sect
	Questions	NR	NA	1	2	3	4	5	Mean	Rank	Mean	Mean	Mean	Mean	Mean
	Self Paced														
4. Was the feedback/tute	oring by proctors helpful	13	1	0	0	0	1	0	4.00	****/15	****	3.84	4.06	4.85	****
5. Were there enough pr	roctors for all the students	13	1	0	0	0	0	1	5.00	****/12	****	3.95	4.16	4.86	****

Credits E	arned	Cum. GP/	4	Expected	Grades	Reasons		Туре		Majors	
00-27	0	0.00-0.99	0	А	8	Required for Majors	5	Graduate	0	Major	8
28-55	6	1.00-1.99	0	В	7						
56-83	1	2.00-2.99	0	С	0	General	1	Under-grad	15	Non-major	7
84-150	3	3.00-3.49	5	D	0						
Grad.	0	3.50-4.00	3	F	0	Electives	6	**** - Means the	ere are not	enough responses	
				Р	0			to be significan	t		
				I	0	Other	0				
				?	0						

Course-Section: PSYC 230 01			Term	ı - Fal	<mark>l 201</mark> :	L						Enro	llment:	74
Title: Psychology And Culture											Q	uestion	naires:	47
Instructor: Tahseen,Madiha														
				Fre	quen	cies		In	structor	Course	Org	UMBC	Level	Sect
Questions	NR	NA	1	2	3	4	5	Mean	Rank	Mean	Mean	Mean	Mean	Mean
General														
1. Did you gain new insights, skills from this course	0	0	4	5	9	18	11	3.57	1376/1520	3.57	4.41	4.31	4.36	3.57
2. Did the instructor make clear the expected goals	0	0	3	3	10	16	15	3.79	1258/1520	3.79	4.33	4.27	4.34	3.79
3. Did the exam questions reflect the expected goals	0	0	3	10	10	14	10	3.38	1219/1291	3.38	4.31	4.33	4.44	3.38
4. Did other evaluations reflect the expected goals	0	2	5	3	8	14	15	3.69	1245/1483	3.69	4.24	4.23	4.28	3.69
5. Did assigned readings contribute to what you learned	0	0	2	5	7	22	11	3.74	1046/1417	3.74	4.27	4.08	4.14	3.74
6. Did written assignments contribute to what you learned	0	0	3	3	9	14	18	3.87	985/1405	3.87	4.12	4.12	4.13	3.87
7. Was the grading system clearly explained	0	0	2	4	7	17	17	3.91	1090/1504	3.91	4.33	4.16	4.15	3.91
8. How many times was class cancelled	0	0	0	1	17	24	5	3.70	1505/1519	3.70	4.71	4.70	4.64	3.70
9. How would you grade the overall teaching effectiveness	4	1	2	3	17	18	2	3.36	1341/1495	3.36	4.09	4.11	4.16	3.36
Lecture														
1. Were the instructor's lectures well prepared	0	0	0	2	2	13	30	4.51	820/1459	4.51	4.50	4.47	4.52	4.51
2. Did the instructor seem interested in the subject	0	0	0	2	4	12	29	4.45	1238/1460	4.45	4.77	4.74	4.80	4.45
3. Was lecture material presented and explained clearly	2	0	0	4	11	19	11	3.82	1208/1455	3.82	4.39	4.32	4.39	3.82
4. Did the lectures contribute to what you learned	1	0	1	2	11	14	18	4.00	1094/1456	4.00	4.38	4.34	4.46	4.00
5. Did audiovisual techniques enhance your understanding	1	0	4	2	6	22	12	3.78	904/1316	3.78	4.14	4.03	4.18	3.78
Discussion			-											
1. Did class discussions contribute to what you learned	37	0	0	0	2	3	5	4.30	****/1243	****	4.15	4.17	4.22	****
2. Were all students actively encouraged to participate	37	0	0	1	0	2	7	4.50	****/1241	****	4.28	4.33	4.38	****
3. Did the instructor encourage fair and open discussion	37	0	0	0	2	1	7	4.50	****/1236	****	4.37	4.40	4.45	****

Course-Section:	PSYC 230 01			Term	- Fal	l 201	L						Enro	llment:	74
Title:	Psychology And Culture											Q	uestion	naires:	47
Instructor:	Tahseen,Madiha														
					Fre	quene	cies		Ins	structor	Course	Org	UMBC	Level	Sect
	Questions	NR	NA	1	2	3	4	5	Mean	Rank	Mean	Mean	Mean	Mean	Mean
	Discussion														
4. Were special techniqu	es successful	37	2	2	0	2	1	3	3.38	****/889	****	4.01	4.02	3.99	****

Credits E	arned	Cum. GP	Α	Expected	Grades	Reasons		Туре		Majors	
00-27	3	0.00-0.99	0	А	12	Required for Majors	31	Graduate	0	Major	37
28-55	1	1.00-1.99	0	В	22						
56-83	9	2.00-2.99	4	С	8	General	11	Under-grad	47	Non-major	10
84-150	15	3.00-3.49	16	D	1						
Grad.	0	3.50-4.00	11	F	0	Electives	1	**** - Means the	ere are not	enough responses	
				Р	0			to be significan	t		
				I	0	Other	0				
				?	3						

Course-Section:	PSYC 285 01			Term	ı - Fal	<mark>l 201</mark>	1						Enro	llment:	66
Title:	Abnormal Psychology											Q	uestion	naires:	52
Instructor:	Anderson,Robert														
					Fre	quen	cies		In	structor	Course	Org	UMBC	Level	Sect
	Questions	NR	NA	1	2	3	4	5	Mean	Rank	Mean	Mean	Mean	Mean	Mean
	General														
1. Did you gain new insi	ghts,skills from this course	0	0	0	0	0	13	39	4.75	288/1520	4.69	4.41	4.31	4.36	4.75
2. Did the instructor mal	ke clear the expected goals	0	0	0	1	4	16	31	4.48	611/1520	4.58	4.33	4.27	4.34	4.48
3. Did the exam question	ns reflect the expected goals	0	0	0	1	5	13	33	4.50	546/1291	4.59	4.31	4.33	4.44	4.50
4. Did other evaluations	reflect the expected goals	1	21	0	0	3	11	16	4.43	593/1483	4.32	4.24	4.23	4.28	4.43
5. Did assigned readings	s contribute to what you learned	1	0	0	0	4	12	35	4.61	282/1417	4.46	4.27	4.08	4.14	4.61
6. Did written assignmer	nts contribute to what you learned	2	29	0	0	1	8	12	4.52	364/1405	4.26	4.12	4.12	4.13	4.52
7. Was the grading system	em clearly explained	1	0	0	6	5	17	23	4.12	904/1504	4.43	4.33	4.16	4.15	4.12
8. How many times was	class cancelled	1	0	0	0	0	12	39	4.76	840/1519	4.91	4.71	4.70	4.64	4.76
9. How would you grade	e the overall teaching effectiveness	0	0	0	0	4	16	32	4.54	324/1495	4.44	4.09	4.11	4.16	4.54
	Lecture														
1. Were the instructor's	lectures well prepared	0	0	0	0	5	16	31	4.50	833/1459	4.70	4.50	4.47	4.52	4.50
2. Did the instructor see	m interested in the subject	1	0	0	0	0	3	48	4.94	326/1460	4.91	4.77	4.74	4.80	4.94
3. Was lecture material	presented and explained clearly	1	0	0	1	4	14	32	4.51	637/1455	4.63	4.39	4.32	4.39	4.51
4. Did the lectures contr	ibute to what you learned	0	0	0	0	2	9	41	4.75	384/1456	4.74	4.38	4.34	4.46	4.75
5. Did audiovisual techni	iques enhance your understanding	0	2	1	2	4	16	27	4.32	471/1316	4.41	4.14	4.03	4.18	4.32
	Discussion						-								
1. Did class discussions	contribute to what you learned	25	0	0	0	2	3	22	4.74	242/1243	4.19	4.15	4.17	4.22	4.74
2. Were all students acti	vely encouraged to participate	25	0	0	0	2	2	23	4.78	303/1241	4.32	4.28	4.33	4.38	4.78
3. Did the instructor enc	ourage fair and open discussion	25	0	0	0	1	3	23	4.81	328/1236	4.42	4.37	4.40	4.45	4.81
4. Were special techniqu	ies successful	25	16	1	0	0	2	8	4.45	****/889	4.22	4.01	4.02	3.99	****

Course-Section: PSYC 285 01			Term	- Fal	<mark>l 201</mark> :	1						Enro	lment:	66
Title: Abnormal Psychology											Q	uestion	naires:	52
Instructor: Anderson,Robert														
				Fre	quen	cies		Ins	structor	Course	Org	UMBC	Level	Sect
Questions	NR	NA	1	2	3	4	5	Mean	Rank	Mean	Mean	Mean	Mean	Mean
Laboratory														
2. Were you provided with adequate background information	51	0	0	0	1	0	0	3.00	****/165	****	4.47	4.19	4.40	****
Field Work														
4. To what degree could you discuss your evaluations	51	0	0	0	0	0	1	5.00	****/27	****	****	4.23	4.67	****
		Fre	eaue	ncv I	Distr	ibuti	on							

Credits Earned		Cum. GPA		Expected Grades		Reasons	Туре		Majors		
00-27	3	0.00-0.99	1	А	20	Required for Majors	24	Graduate	0	Major	7
28-55	7	1.00-1.99	0	В	24						
56-83	5	2.00-2.99	1	С	3	General	5	Under-grad	52	Non-major	45
84-150	5	3.00-3.49	6	D	0						
Grad.	0	3.50-4.00	12	F	0	Electives	12	**** - Means th			
				Р	0			to be significan	t		
				I	0	Other	3				
				?	5						

Course-Section:	PSYC 285 02	Term - Fall 2011										Enro	llment:	65	
Title: Abnormal Psychology												Q	uestion	naires:	44
Instructor:	Dahlquist,Lynnd														
				Frequencies				Instructor		Course	Org	UMBC	Level	Sect	
	Questions	NR	NA	1	2	3	4	5	Mean	Rank	Mean	Mean	Mean	Mean	Mean
	General														
1. Did you gain new insights, skills from this course			0	0	0	0	9	34	4.79	241/1520	4.69	4.41	4.31	4.36	4.79
2. Did the instructor make clear the expected goals			0	0	0	2	11	30	4.65	374/1520	4.58	4.33	4.27	4.34	4.65
3. Did the exam questions reflect the expected goals			0	0	0	1	13	29	4.65	395/1291	4.59	4.31	4.33	4.44	4.65
4. Did other evaluations	reflect the expected goals	1	25	1	0	3	3	11	4.28	778/1483	4.32	4.24	4.23	4.28	4.28
5. Did assigned readings	5. Did assigned readings contribute to what you learned			0	0	4	15	24	4.47	406/1417	4.46	4.27	4.08	4.14	4.47
6. Did written assignmer	5. Did written assignments contribute to what you learned			1	0	2	5	5	4.00	843/1405	4.26	4.12	4.12	4.13	4.00
7. Was the grading system clearly explained			0	0	0	3	7	33	4.70	242/1504	4.43	4.33	4.16	4.15	4.70
8. How many times was	3. How many times was class cancelled			0	0	0	2	41	4.95	296/1519	4.91	4.71	4.70	4.64	4.95
9. How would you grade	the overall teaching effectiveness	5	1	0	0	1	12	25	4.63	239/1495	4.44	4.09	4.11	4.16	4.63
	Lecture														
1. Were the instructor's lectures well prepared			0	0	0	0	6	37	4.86	269/1459	4.70	4.50	4.47	4.52	4.86
2. Did the instructor seem interested in the subject			0	0	0	0	2	41	4.95	272/1460	4.91	4.77	4.74	4.80	4.95
3. Was lecture material presented and explained clearly			0	0	0	1	5	36	4.83	236/1455	4.63	4.39	4.32	4.39	4.83
4. Did the lectures contribute to what you learned			0	0	0	0	9	34	4.79	328/1456	4.74	4.38	4.34	4.46	4.79
5. Did audiovisual techni	5. Did audiovisual techniques enhance your understanding			0	1	6	10	25	4.40	401/1316	4.41	4.14	4.03	4.18	4.40
	Discussion		-		-			-					-		
1. Did class discussions contribute to what you learned			0	0	1	3	4	7	4.13	716/1243	4.19	4.15	4.17	4.22	4.13
2. Were all students acti	2. Were all students actively encouraged to participate			0	0	1	5	10	4.56	511/1241	4.32	4.28	4.33	4.38	4.56
3. Did the instructor encourage fair and open discussion			0	0	0	0	3	13	4.81	328/1236	4.42	4.37	4.40	4.45	4.81
4. Were special techniqu	ies successful	28	12	1	1	1	1	0	2.50	****/889	4.22	4.01	4.02	3.99	****

Course-Section:	PSYC 285 02			Term	ı - Fal	l 201	1						Enro	llment:	65
Title:	Abnormal Psychology											Q	uestion	naires:	44
Instructor:	Dahlquist,Lynnd														
					Fre	quen	cies		In	structor	Course	Org	UMBC	Level	Sect
	Questions	NR	NA	1	2	3	4	5	Mean	Rank	Mean	Mean	Mean	Mean	Mean
	Laboratory														
1. Did the lab increase u	nderstanding of the material	43	0	0	0	0	1	0	4.00	****/164	****	4.26	4.15	4.57	****
2. Were you provided wi	ith adequate background information	43	0	0	0	0	1	0	4.00	****/165	****	4.47	4.19	4.40	****
3. Were necessary mate	rials available for lab activities	43	0	0	0	0	1	0	4.00	****/160	****	4.60	4.45	4.74	****
4. Did the lab instructor	provide assistance	43	0	0	0	0	1	0	4.00	****/158	****	4.43	4.36	4.63	****
5. Were requirements fo	r lab reports clearly specified	43	0	0	0	0	1	0	4.00	****/150	****	4.33	4.05	4.59	****
	Seminar														
1. Were assigned topics	relevant to the announced theme	43	0	0	0	0	1	0	4.00	****/67	****	4.80	4.60	4.33	****
2. Was the instructor ava	ailable for individual attention	43	0	0	0	0	1	0	4.00	****/66	****	4.19	4.55	4.34	****
3. Did research projects	contribute to what you learned	43	0	0	0	0	1	0	4.00	****/62	****	4.77	4.54	4.48	****
4. Did presentations con	tribute to what you learned	43	0	0	0	0	1	0	4.00	****/68	****	4.64	4.59	4.59	****
5. Were criteria for gradi	ing made clear	43	0	0	0	0	1	0	4.00	****/66	****	4.03	4.20	4.34	****
	Field Work														
1. Did field experience c	ontribute to what you learned	43	0	0	0	0	1	0	4.00	****/32	****	****	4.36	4.37	****
3. Was the instructor ava	ailable for consultation	43	0	0	0	0	1	0	4.00	****/23	****	****	4.48	4.65	****
4. To what degree could	you discuss your evaluations	43	0	0	0	0	1	0	4.00	****/27	****	****	4.23	4.67	****
5. Did conferences help	you carry out field activities	43	0	0	0	0	1	0	4.00	****/20	****	****	4.23	4.53	****
	Self Paced														
2. Did study questions m	nake clear the expected goal	43	0	0	0	0	1	0	4.00	****/15	****	3.74	4.17	4.87	****
3. Were your contacts w	ith the instructor helpful	43	0	0	0	0	1	0	4.00	****/22	****	3.56	4.07	4.93	****
4. Was the feedback/tute	oring by proctors helpful	43	0	0	0	0	1	0	4.00	****/15	****	3.84	4.06	4.85	****

Course-Section:	PSYC 285 02			Term	- Fall	201	L						Enro	llment:	65
Title:	Abnormal Psychology											Q	uestion	naires:	44
Instructor:	Dahlquist,Lynnd														
					Fre	quene	cies		Ins	tructor	Course	Org	UMBC	Level	Sect
	Questions	NR	NA	1	2	3	4	5	Mean	Rank	Mean	Mean	Mean	Mean	Mean
	Self Paced														
5. Were there enough p	roctors for all the students	43	0	0	0	0	1	0	4.00	****/12	****	3.95	4.16	4.86	****

Credits E	Earned	Cum. GP	A	Expected	l Grades	Reasons		Туре		Majors	
00-27	2	0.00-0.99	0	А	16	Required for Majors	28	Graduate	0	Major	19
28-55	13	1.00-1.99	1	В	21						
56-83	4	2.00-2.99	2	С	5	General	3	Under-grad	44	Non-major	25
84-150	3	3.00-3.49	10	D	0						
Grad.	0	3.50-4.00	9	F	0	Electives	8	**** - Means the	ere are not	enough responses	
				Р	0			to be significan	t		
				I	0	Other	2				
				?	2						

Course-Section:	PSYC 285 03			Term	ı - Fal	<mark>l 201</mark>	1						Enro	llment:	64
Title:	Abnormal Psychology											Q	uestion	naires:	30
Instructor:	Resta,S P														
					Fre	quen	cies		In	structor	Course	Org	UMBC	Level	Sect
	Questions	NR	NA	1	2	3	4	5	Mean	Rank	Mean	Mean	Mean	Mean	Mean
	General														
1. Did you gain new insi	ghts,skills from this course	2	0	0	0	1	11	16	4.54	568/1520	4.69	4.41	4.31	4.36	4.54
2. Did the instructor ma	ke clear the expected goals	2	0	0	0	1	9	18	4.61	443/1520	4.58	4.33	4.27	4.34	4.61
3. Did the exam question	ns reflect the expected goals	2	0	1	0	0	7	20	4.61	442/1291	4.59	4.31	4.33	4.44	4.61
4. Did other evaluations	reflect the expected goals	2	4	1	1	1	9	12	4.25	800/1483	4.32	4.24	4.23	4.28	4.25
5. Did assigned readings	s contribute to what you learned	2	3	0	1	4	6	14	4.32	550/1417	4.46	4.27	4.08	4.14	4.32
6. Did written assignme	nts contribute to what you learned	2	2	1	1	4	4	16	4.27	646/1405	4.26	4.12	4.12	4.13	4.27
7. Was the grading syste	em clearly explained	2	0	1	0	3	5	19	4.46	489/1504	4.43	4.33	4.16	4.15	4.46
8. How many times was	class cancelled	2	0	0	0	0	0	28	5.00	1/1519	4.91	4.71	4.70	4.64	5.00
9. How would you grade	e the overall teaching effectiveness	5	0	1	0	5	7	12	4.16	759/1495	4.44	4.09	4.11	4.16	4.16
	Lecture														
1. Were the instructor's	lectures well prepared	2	0	0	1	1	2	24	4.75	463/1459	4.70	4.50	4.47	4.52	4.75
2. Did the instructor see	m interested in the subject	2	0	0	0	1	3	24	4.82	753/1460	4.91	4.77	4.74	4.80	4.82
3. Was lecture material	presented and explained clearly	2	0	0	2	1	5	20	4.54	603/1455	4.63	4.39	4.32	4.39	4.54
4. Did the lectures contr	ibute to what you learned	2	0	0	1	2	2	23	4.68	490/1456	4.74	4.38	4.34	4.46	4.68
5. Did audiovisual techn	iques enhance your understanding	3	0	0	1	3	4	19	4.52	304/1316	4.41	4.14	4.03	4.18	4.52
	Discussion														
1. Did class discussions	contribute to what you learned	14	0	2	1	3	4	6	3.69	976/1243	4.19	4.15	4.17	4.22	3.69
2. Were all students acti	ively encouraged to participate	14	0	3	0	3	4	6	3.63	1103/1241	4.32	4.28	4.33	4.38	3.63
3. Did the instructor end	ourage fair and open discussion	14	0	2	2	1	6	5	3.63	1106/1236	4.42	4.37	4.40	4.45	3.63
4. Were special techniqu	ues successful	14	7	0	0	2	3	4	4.22	349/889	4.22	4.01	4.02	3.99	4.22

Course-Section:	PSYC 285 03			Term	ı - Fal	<mark>l 201</mark>	1						Enro	llment:	64
Title:	Abnormal Psychology											Q	uestion	naires:	30
Instructor:	Resta,S P														
					Fre	quen	cies		Ins	structor	Course	Org	UMBC	Level	Sect
	Questions	NR	NA	1	2	3	4	5	Mean	Rank	Mean	Mean	Mean	Mean	Mean
	Laboratory														
1. Did the lab increase u	nderstanding of the material	29	0	0	0	0	0	1	5.00	****/164	****	4.26	4.15	4.57	****
2. Were you provided w	th adequate background information	29	0	0	0	0	0	1	5.00	****/165	****	4.47	4.19	4.40	****
3. Were necessary mate	rials available for lab activities	29	0	0	0	0	0	1	5.00	****/160	****	4.60	4.45	4.74	****
4. Did the lab instructor	provide assistance	29	0	0	0	0	0	1	5.00	****/158	****	4.43	4.36	4.63	****
5. Were requirements for	r lab reports clearly specified	29	0	0	0	0	0	1	5.00	****/150	****	4.33	4.05	4.59	****
	Seminar														
1. Were assigned topics	relevant to the announced theme	29	0	0	0	0	0	1	5.00	****/67	****	4.80	4.60	4.33	****
2. Was the instructor av	ailable for individual attention	29	0	0	0	0	0	1	5.00	****/66	****	4.19	4.55	4.34	****
3. Did research projects	contribute to what you learned	29	0	0	0	0	0	1	5.00	****/62	****	4.77	4.54	4.48	****
4. Did presentations con	tribute to what you learned	29	0	0	0	0	0	1	5.00	****/68	****	4.64	4.59	4.59	****
5. Were criteria for grad	ing made clear	29	0	0	0	0	0	1	5.00	****/66	****	4.03	4.20	4.34	****
	Field Work														
1. Did field experience c	ontribute to what you learned	29	0	0	0	0	0	1	5.00	****/32	****	****	4.36	4.37	****
2. Did you clearly under	stand your evaluation criteria	29	0	0	0	0	0	1	5.00	****/31	****	****	4.15	4.11	****
3. Was the instructor av	ailable for consultation	29	0	0	0	0	0	1	5.00	****/23	****	****	4.48	4.65	****
4. To what degree could	you discuss your evaluations	29	0	0	0	0	0	1	5.00	****/27	****	****	4.23	4.67	****
	Self Paced					-	-								
1. Did self-paced system	contribute to what you learned	29	0	0	0	0	0	1	5.00	****/24	****	3.73	4.17	4.60	****
2. Did study questions n	nake clear the expected goal	29	0	0	0	0	0	1	5.00	****/15	****	3.74	4.17	4.87	****

Course-Section:	PSYC 285 03			Term	- Fall	201	1						Enro	llment:	64
Title:	Abnormal Psychology											Q	uestion	naires:	30
Instructor:	Resta,S P														
					Fre	quene	cies		Ins	structor	Course	Org	UMBC	Level	Sect
	Questions	NR	NA	1	2	3	4	5	Mean	Rank	Mean	Mean	Mean	Mean	Mean
	Self Paced														
3. Were your contacts w	ith the instructor helpful	29	0	0	0	0	0	1	5.00	****/22	****	3.56	4.07	4.93	****

Credits Ea	arned	Cum. GP/	4	Expected	Grades	Reasons		Туре		Majors	
00-27	4	0.00-0.99	1	А	14	Required for Majors	13	Graduate	0	Major	11
28-55	7	1.00-1.99	0	В	9						
56-83	1	2.00-2.99	1	С	1	General	4	Under-grad	30	Non-major	19
84-150	1	3.00-3.49	5	D	0						
Grad.	0	3.50-4.00	5	F	0	Electives	4	**** - Means th	ere are not	enough responses	
				Р	0			to be significan	t		
				I	0	Other	1				
				?	5						

Course-Section:	PSYC 304 01			Term	ı - Fal	<mark>l 201</mark> :	1						Enro	lment:	50
Title:	Adolescent Psychology											Q	uestion	naires:	27
Instructor:	O'Brien,Eileen														
					Fre	quen	cies		Ins	structor	Course	Org	UMBC	Level	Sect
	Questions	NR	NA	1	2	3	4	5	Mean	Rank	Mean	Mean	Mean	Mean	Mean
	General														
1. Did you gain new insig	ghts,skills from this course	1	0	0	0	6	5	15	4.35	826/1520	4.35	4.41	4.31	4.33	4.35
2. Did the instructor mak	e clear the expected goals	1	0	0	1	4	9	12	4.23	912/1520	4.23	4.33	4.27	4.26	4.23
3. Did the exam question	ns reflect the expected goals	1	9	0	1	1	5	10	4.41	681/1291	4.41	4.31	4.33	4.32	4.41
4. Did other evaluations	reflect the expected goals	1	0	0	0	6	8	12	4.23	821/1483	4.23	4.24	4.23	4.25	4.23
5. Did assigned readings	contribute to what you learned	1	0	0	2	2	5	17	4.42	450/1417	4.42	4.27	4.08	4.07	4.42
6. Did written assignmen	ts contribute to what you learned	1	1	0	1	6	5	13	4.20	708/1405	4.20	4.12	4.12	4.13	4.20
7. Was the grading syste	m clearly explained	1	0	0	2	3	8	13	4.23	770/1504	4.23	4.33	4.16	4.15	4.23
8. How many times was	class cancelled	1	0	0	0	0	4	22	4.85	713/1519	4.85	4.71	4.70	4.69	4.85
9. How would you grade	the overall teaching effectiveness	4	0	0	0	6	9	8	4.09	835/1495	4.09	4.09	4.11	4.07	4.09
	Lecture														
1. Were the instructor's I	ectures well prepared	1	0	0	1	1	4	20	4.65	632/1459	4.65	4.50	4.47	4.47	4.65
2. Did the instructor seer	n interested in the subject	1	0	0	0	2	7	17	4.58	1142/1460	4.58	4.77	4.74	4.72	4.58
3. Was lecture material p	presented and explained clearly	1	0	0	0	2	7	17	4.58	558/1455	4.58	4.39	4.32	4.31	4.58
4. Did the lectures contri	bute to what you learned	1	0	0	2	3	8	13	4.23	963/1456	4.23	4.38	4.34	4.32	4.23
5. Did audiovisual technic	ques enhance your understanding	1	0	0	0	3	7	16	4.50	312/1316	4.50	4.14	4.03	4.08	4.50
	Discussion						-	-							-
1. Did class discussions of	contribute to what you learned	14	0	0	1	4	2	6	4.00	766/1243	4.00	4.15	4.17	4.16	4.00
2. Were all students activ	vely encouraged to participate	14	0	0	1	2	1	9	4.38	679/1241	4.38	4.28	4.33	4.34	4.38
3. Did the instructor enco	ourage fair and open discussion	14	0	0	1	2	2	8	4.31	806/1236	4.31	4.37	4.40	4.41	4.31

Course-Section:	PSYC 304 01			Term	- Fall	201	L						Enro	llment:	50
Title:	Adolescent Psychology											Q	uestion	naires:	27
Instructor:	O'Brien,Eileen														
					Fre	quene	cies		Ins	structor	Course	Org	UMBC	Level	Sect
	Questions	NR	NA	1	2	3	4	5	Mean	Rank	Mean	Mean	Mean	Mean	Mean
	Discussion														
4. Were special technique	es successful	14	1	0	4	1	5	2	3.42	735/889	3.42	4.01	4.02	4.02	3.42

Credits Ea	arned	Cum. GP/	4	Expected	Grades	Reasons		Туре		Majors	
00-27	0	0.00-0.99	0	А	18	Required for Majors	18	Graduate	0	Major	15
28-55	1	1.00-1.99	1	В	5						
56-83	2	2.00-2.99	5	С	1	General	2	Under-grad	27	Non-major	12
84-150	6	3.00-3.49	5	D	0						
Grad.	0	3.50-4.00	5	F	0	Electives	2	**** - Means the	ere are not	enough responses	
				Р	0			to be significan	t		
				I	0	Other	2				
				?	3						

Course-Section: PSYC 305 01			Term	ı - Fal	l 201	1						Enro	llment:	15
Title: The Exceptional Child											Q	uestion	naires:	12
Instructor: Morakinyo,Sue E														
				Fre	quen	cies		In	structor	Course	Org	UMBC	Level	Sect
Questions	NR	NA	1	2	3	4	5	Mean	Rank	Mean	Mean	Mean	Mean	Mean
General														
1. Did you gain new insights, skills from this course	1	0	0	0	1	3	7	4.55	555/1520	4.55	4.41	4.31	4.33	4.55
2. Did the instructor make clear the expected goals	1	0	0	0	1	2	8	4.64	401/1520	4.64	4.33	4.27	4.26	4.64
3. Did the exam questions reflect the expected goals	1	0	0	1	2	1	7	4.27	802/1291	4.27	4.31	4.33	4.32	4.27
4. Did other evaluations reflect the expected goals	2	0	0	1	1	1	7	4.40	636/1483	4.40	4.24	4.23	4.25	4.40
5. Did assigned readings contribute to what you learned	1	0	0	0	2	4	5	4.27	596/1417	4.27	4.27	4.08	4.07	4.27
6. Did written assignments contribute to what you learned	1	0	0	0	3	2	6	4.27	635/1405	4.27	4.12	4.12	4.13	4.27
7. Was the grading system clearly explained	1	0	0	0	3	3	5	4.18	825/1504	4.18	4.33	4.16	4.15	4.18
8. How many times was class cancelled	1	0	0	0	0	1	10	4.91	592/1519	4.91	4.71	4.70	4.69	4.91
9. How would you grade the overall teaching effectiveness	7	0	0	2	1	0	2	3.40	1321/1495	3.40	4.09	4.11	4.07	3.40
Lecture														
1. Were the instructor's lectures well prepared	2	0	1	0	1	3	5	4.10	1192/1459	4.10	4.50	4.47	4.47	4.10
2. Did the instructor seem interested in the subject	1	0	0	0	0	2	9	4.82	779/1460	4.82	4.77	4.74	4.72	4.82
3. Was lecture material presented and explained clearly	2	0	0	0	2	3	5	4.30	877/1455	4.30	4.39	4.32	4.31	4.30
4. Did the lectures contribute to what you learned	1	0	0	0	2	2	7	4.45	735/1456	4.45	4.38	4.34	4.32	4.45
5. Did audiovisual techniques enhance your understanding	1	0	2	0	2	2	5	3.73	950/1316	3.73	4.14	4.03	4.08	3.73
Discussion														
1. Did class discussions contribute to what you learned	4	0	0	1	0	2	5	4.38	537/1243	4.38	4.15	4.17	4.16	4.38
2. Were all students actively encouraged to participate	4	0	0	0	0	4	4	4.50	564/1241	4.50	4.28	4.33	4.34	4.50
3. Did the instructor encourage fair and open discussion	4	0	0	0	0	3	5	4.63	544/1236	4.63	4.37	4.40	4.41	4.63
4. Were special techniques successful	5	3	0	1	2	1	0	3.00	822/889	3.00	4.01	4.02	4.02	3.00

Course-Section:	PSYC 305 01			Term	ı - Fal	l 201	1						Enro	llment:	15
Title:	The Exceptional Child											Q	uestion	naires:	12
Instructor:	Morakinyo,Sue E														
					Fre	quen	cies		Ins	tructor	Course	Org	UMBC	Level	Sect
	Questions	NR	NA	1	2	3	4	5	Mean	Rank	Mean	Mean	Mean	Mean	Mean
	Seminar														
1. Were assigned topics	relevant to the announced theme	10	0	0	0	0	0	2	5.00	****/67	****	4.80	4.60	4.75	****
2. Was the instructor ava	ailable for individual attention	10	0	0	0	0	0	2	5.00	****/66	****	4.19	4.55	4.35	****
3. Did research projects	contribute to what you learned	10	0	0	0	0	0	2	5.00	****/62	****	4.77	4.54	4.55	****
4. Did presentations con	tribute to what you learned	10	0	0	0	0	0	2	5.00	****/68	****	4.64	4.59	4.63	****
5. Were criteria for grad	ing made clear	10	0	0	0	0	0	2	5.00	****/66	****	4.03	4.20	4.14	****
	Field Work														
1. Did field experience o	ontribute to what you learned	11	0	0	0	0	0	1	5.00	****/32	****	****	4.36	3.94	****
2. Did you clearly unders	stand your evaluation criteria	11	0	0	0	0	0	1	5.00	****/31	****	****	4.15	3.82	****
3. Was the instructor ava	ailable for consultation	11	0	0	0	0	0	1	5.00	****/23	****	****	4.48	4.77	****
4. To what degree could	you discuss your evaluations	11	0	0	0	0	0	1	5.00	****/27	****	****	4.23	4.32	****
5. Did conferences help	you carry out field activities	11	0	0	0	0	0	1	5.00	****/20	****	****	4.23	4.50	****
	Self Paced														
1. Did self-paced system	contribute to what you learned	11	0	0	0	0	0	1	5.00	****/24	****	3.73	4.17	3.90	****
2. Did study questions m	nake clear the expected goal	11	0	0	0	0	0	1	5.00	****/15	****	3.74	4.17	4.60	****
3. Were your contacts w	ith the instructor helpful	11	0	0	0	0	0	1	5.00	****/22	****	3.56	4.07	3.91	****
4. Was the feedback/tut	oring by proctors helpful	11	0	0	0	0	0	1	5.00	****/15	****	3.84	4.06	4.40	****

Course-Section:	PSYC 305 01			Term	- Fal	l 201:	L						Enro	llment:	15
Title:	The Exceptional Child							,				Q	uestion	naires:	12
Instructor:	Morakinyo,Sue E														
					Fre	quen	cies		Ins	structor	Course	Org	UMBC	Level	Sect
	Questions	NR	NA	1	2	3	4	5	Mean	Rank	Mean	Mean	Mean	Mean	Mean
	Self Paced														
5. Were there enough pr	roctors for all the students	11	0	0	0	0	0	1	5.00	****/12	****	3.95	4.16	4.70	****

Credits E	arned	Cum. GP/	4	Expected	Grades	Reasons		Туре		Majors	
00-27	0	0.00-0.99	0	А	3	Required for Majors	1	Graduate	0	Major	3
28-55	0	1.00-1.99	0	В	3						
56-83	0	2.00-2.99	0	С	0	General	2	Under-grad	12	Non-major	9
84-150	0	3.00-3.49	1	D	0						
Grad.	0	3.50-4.00	0	F	0	Electives	2	**** - Means th	ere are not	enough responses	
				Р	0			to be significan	t		
				I	0	Other	0				
				?	6						

Course-Section: PSYC 308 01			Term	ı - Fal	<mark>l 201</mark>	1						Enro	llment:	<mark>48</mark>
Title: Child Maltreatment											Q	uestion	naires:	32
Instructor: O'Brien,Eileen														
				Fre	quen	cies		Ins	structor	Course	Org	UMBC	Level	Sect
Questions	NR	NA	1	2	3	4	5	Mean	Rank	Mean	Mean	Mean	Mean	Mean
General														
1. Did you gain new insights, skills from this course	0	0	0	3	10	8	11	3.84	1253/1520	3.84	4.41	4.31	4.33	3.84
2. Did the instructor make clear the expected goals	0	0	0	6	7	10	9	3.69	1311/1520	3.69	4.33	4.27	4.26	3.69
3. Did the exam questions reflect the expected goals	0	0	5	1	9	11	6	3.38	1222/1291	3.38	4.31	4.33	4.32	3.38
4. Did other evaluations reflect the expected goals	0	2	2	3	4	11	10	3.80	1183/1483	3.80	4.24	4.23	4.25	3.80
5. Did assigned readings contribute to what you learned	0	0	2	3	3	13	11	3.88	955/1417	3.88	4.27	4.08	4.07	3.88
6. Did written assignments contribute to what you learned	2	2	2	5	4	8	9	3.61	1146/1405	3.61	4.12	4.12	4.13	3.61
7. Was the grading system clearly explained	0	0	2	6	6	8	10	3.56	1302/1504	3.56	4.33	4.16	4.15	3.56
8. How many times was class cancelled	0	0	1	1	0	1	29	4.75	852/1519	4.75	4.71	4.70	4.69	4.75
9. How would you grade the overall teaching effectiveness	3	0	4	1	9	11	4	3.34	1345/1495	3.34	4.09	4.11	4.07	3.34
Lecture														
1. Were the instructor's lectures well prepared	2	0	0	1	4	8	17	4.37	1002/1459	4.37	4.50	4.47	4.47	4.37
2. Did the instructor seem interested in the subject	2	0	0	1	1	6	22	4.63	1084/1460	4.63	4.77	4.74	4.72	4.63
3. Was lecture material presented and explained clearly	2	0	0	3	6	8	13	4.03	1060/1455	4.03	4.39	4.32	4.31	4.03
4. Did the lectures contribute to what you learned	2	0	0	2	5	10	13	4.13	1033/1456	4.13	4.38	4.34	4.32	4.13
5. Did audiovisual techniques enhance your understanding	2	0	1	4	5	4	16	4.00	729/1316	4.00	4.14	4.03	4.08	4.00
Discussion					-	-								-
1. Did class discussions contribute to what you learned	21	0	0	0	3	2	6	4.27	610/1243	4.27	4.15	4.17	4.16	4.27
2. Were all students actively encouraged to participate	21	0	0	1	2	1	7	4.27	755/1241	4.27	4.28	4.33	4.34	4.27
3. Did the instructor encourage fair and open discussion	21	0	0	1	1	2	7	4.36	757/1236	4.36	4.37	4.40	4.41	4.36

Course-Section:	PSYC 308 01			Term	- Fal	<mark>l 201</mark> :	L						Enro	llment:	<mark>48</mark>
Title:	Child Maltreatment											Q	uestion	naires:	32
Instructor:	O'Brien,Eileen														
					Fre	quen	cies		Ins	tructor	Course	Org	UMBC	Level	Sect
	Questions	NR	NA	1	2	3	4	5	Mean	Rank	Mean	Mean	Mean	Mean	Mean
	Discussion														
4. Were special techniqu	es successful	21	2	0	1	1	4	3	4.00	456/889	4.00	4.01	4.02	4.02	4.00

Credits E	arned	Cum. GP/	4	Expected	l Grades	Reasons		Туре		Majors	
00-27	1	0.00-0.99	1	А	10	Required for Majors	23	Graduate	0	Major	17
28-55	1	1.00-1.99	0	В	14						
56-83	4	2.00-2.99	0	С	4	General	2	Under-grad	32	Non-major	15
84-150	8	3.00-3.49	7	D	0						
Grad.	0	3.50-4.00	6	F	0	Electives	4	**** - Means the	ere are not	enough responses	
				Р	0			to be significan	t		
				I	0	Other	0				
				?	4						

Course-Section:	PSYC 317 01			Term	ı - Fal	<mark>l 201</mark> :	1						Enro	lment:	50
Title:	Cognitive Psychology											Q	uestion	naires:	27
Instructor:	Groninger,Lowel														
					Fre	quen	cies		In	structor	Course	Org	UMBC	Level	Sect
	Questions	NR	NA	1	2	3	4	5	Mean	Rank	Mean	Mean	Mean	Mean	Mean
	General						-					_			
1. Did you gain new insi	ghts,skills from this course	1	0	1	3	4	7	11	3.92	1198/1520	4.16	4.41	4.31	4.33	3.92
2. Did the instructor mal	ke clear the expected goals	1	0	3	2	12	3	6	3.27	1435/1520	3.91	4.33	4.27	4.26	3.27
3. Did the exam question	ns reflect the expected goals	1	0	2	8	6	6	4	3.08	1260/1291	3.68	4.31	4.33	4.32	3.08
4. Did other evaluations	reflect the expected goals	1	2	2	2	7	6	7	3.58	1291/1483	4.03	4.24	4.23	4.25	3.58
5. Did assigned readings	contribute to what you learned	2	0	1	0	3	10	11	4.20	659/1417	4.28	4.27	4.08	4.07	4.20
6. Did written assignmer	nts contribute to what you learned	1	2	3	2	10	5	4	3.21	1306/1405	3.71	4.12	4.12	4.13	3.21
7. Was the grading syste	em clearly explained	1	0	1	5	6	4	10	3.65	1268/1504	4.08	4.33	4.16	4.15	3.65
8. How many times was	class cancelled	1	0	0	1	1	19	5	4.08	1414/1519	4.47	4.71	4.70	4.69	4.08
9. How would you grade	the overall teaching effectiveness	9	1	2	2	8	5	0	2.94	1431/1495	3.59	4.09	4.11	4.07	2.94
	Lecture														
1. Were the instructor's	lectures well prepared	3	0	0	1	5	5	13	4.25	1093/1459	4.56	4.50	4.47	4.47	4.25
2. Did the instructor see	m interested in the subject	3	0	0	1	3	6	14	4.38	1283/1460	4.65	4.77	4.74	4.72	4.38
3. Was lecture material	presented and explained clearly	3	0	3	1	9	6	5	3.38	1351/1455	4.02	4.39	4.32	4.31	3.38
4. Did the lectures contr	ibute to what you learned	3	1	2	1	4	9	7	3.78	1224/1456	4.26	4.38	4.34	4.32	3.78
5. Did audiovisual techni	ques enhance your understanding	4	2	2	3	2	7	7	3.67	987/1316	4.12	4.14	4.03	4.08	3.67
	Discussion		-	-	-		-	-							
1. Did class discussions	contribute to what you learned	13	0	2	1	5	5	1	3.14	1170/1243	3.78	4.15	4.17	4.16	3.14
2. Were all students acti	vely encouraged to participate	13	0	3	2	5	1	3	2.93	1213/1241	3.70	4.28	4.33	4.34	2.93
3. Did the instructor enc	ourage fair and open discussion	13	0	2	0	5	3	4	3.50	1141/1236	4.08	4.37	4.40	4.41	3.50
4. Were special techniqu	ies successful	13	10	0	1	0	2	1	3.75	****/889	3.41	4.01	4.02	4.02	****

Course-Section:	PSYC 317 01			Term	- Fal	l 201	1						Enro	llment:	50
Title:	Cognitive Psychology											Q	uestion	naires:	27
Instructor:	Groninger,Lowel														
					Fre	quen	cies		In	structor	Course	Org	UMBC	Level	Sect
	Questions	NR	NA	1	2	3	4	5	Mean	Rank	Mean	Mean	Mean	Mean	Mean
	Laboratory														
1. Did the lab increase u	nderstanding of the material	26	0	0	0	0	1	0	4.00	****/164	****	4.26	4.15	4.12	****
2. Were you provided wi	th adequate background information	26	0	0	0	0	1	0	4.00	****/165	****	4.47	4.19	4.15	****
3. Were necessary mate	rials available for lab activities	26	0	0	0	0	0	1	5.00	****/160	****	4.60	4.45	4.47	****
4. Did the lab instructor	provide assistance	26	0	0	1	0	0	0	2.00	****/158	****	4.43	4.36	4.31	****
5. Were requirements fo	r lab reports clearly specified	26	0	0	0	0	1	0	4.00	****/150	****	4.33	4.05	3.98	****
	Seminar														
1. Were assigned topics	relevant to the announced theme	26	0	0	0	1	0	0	3.00	****/67	****	4.80	4.60	4.75	****
2. Was the instructor ava	ailable for individual attention	26	0	1	0	0	0	0	1.00	****/66	****	4.19	4.55	4.35	****
3. Did research projects	contribute to what you learned	26	0	0	1	0	0	0	2.00	****/62	****	4.77	4.54	4.55	****
4. Did presentations con	tribute to what you learned	26	0	0	0	1	0	0	3.00	****/68	****	4.64	4.59	4.63	****
5. Were criteria for gradi	ing made clear	26	0	0	0	1	0	0	3.00	****/66	****	4.03	4.20	4.14	****
	Field Work														
1. Did field experience c	ontribute to what you learned	26	0	0	0	0	1	0	4.00	****/32	****	****	4.36	3.94	****
2. Did you clearly unders	stand your evaluation criteria	26	0	0	0	0	1	0	4.00	****/31	****	****	4.15	3.82	****
3. Was the instructor ava	ailable for consultation	26	0	0	0	1	0	0	3.00	****/23	****	****	4.48	4.77	****
4. To what degree could	you discuss your evaluations	26	0	0	0	1	0	0	3.00	****/27	****	****	4.23	4.32	****
5. Did conferences help	you carry out field activities	26	0	0	0	1	0	0	3.00	****/20	****	****	4.23	4.50	****
	Self Paced														
1. Did self-paced system	contribute to what you learned	26	0	0	0	0	1	0	4.00	****/24	****	3.73	4.17	3.90	****
2. Did study questions m	nake clear the expected goal	26	0	0	0	1	0	0	3.00	****/15	****	3.74	4.17	4.60	****
3. Were your contacts w	ith the instructor helpful	26	0	0	1	0	0	0	2.00	****/22	****	3.56	4.07	3.91	****

Run Date: 1/31/2012 1:39:57 PM

Course-Section:	PSYC 317 01			Term	- Fall	201	1						Enro	lment:	50
Title:	Cognitive Psychology											Q	uestion	naires:	27
Instructor:	Groninger,Lowel														
					Fre	quene	cies		Ins	structor	Course	Org	UMBC	Level	Sect
	Questions	NR	NA	1	2	3	4	5	Mean	Rank	Mean	Mean	Mean	Mean	Mean
	Self Paced														
4. Was the feedback/tute	oring by proctors helpful	26	0	0	0	1	0	0	3.00	****/15	****	3.84	4.06	4.40	****
5. Were there enough pr	roctors for all the students	26	0	0	0	1	0	0	3.00	****/12	****	3.95	4.16	4.70	****

Credits Ea	arned	Cum. GP/	4	Expected	Grades	Reasons		Туре		Majors	
00-27	0	0.00-0.99	0	А	2	Required for Majors	20	Graduate	0	Major	12
28-55	1	1.00-1.99	0	В	13						
56-83	4	2.00-2.99	2	С	8	General	1	Under-grad	27	Non-major	15
84-150	4	3.00-3.49	4	D	0						
Grad.	0	3.50-4.00	4	F	0	Electives	2	**** - Means the	ere are not	enough responses	
				Р	0			to be significan	t		
				I	0	Other	1				
				?	2						

Course-Section: PSYC 317 02			Term	ı - Fal	l 201	1						Enro	llment:	37
Title: Cognitive Psychology											Q	uestion	naires:	32
Instructor: Alonso, Diane L														
				Fre	quen	cies		In	structor	Course	Org	UMBC	Level	Sect
Questions	NR	NA	1	2	3	4	5	Mean	Rank	Mean	Mean	Mean	Mean	Mean
General														
1. Did you gain new insights, skills from this course	1	0	0	0	6	7	18	4.39	778/1520	4.16	4.41	4.31	4.33	4.39
2. Did the instructor make clear the expected goals	1	0	0	0	4	6	21	4.55	527/1520	3.91	4.33	4.27	4.26	4.55
3. Did the exam questions reflect the expected goals	1	0	0	1	4	11	15	4.29	788/1291	3.68	4.31	4.33	4.32	4.29
4. Did other evaluations reflect the expected goals	1	1	1	0	1	10	18	4.47	550/1483	4.03	4.24	4.23	4.25	4.47
5. Did assigned readings contribute to what you learned	2	0	0	0	5	9	16	4.37	511/1417	4.28	4.27	4.08	4.07	4.37
6. Did written assignments contribute to what you learned	1	3	0	2	5	6	15	4.21	697/1405	3.71	4.12	4.12	4.13	4.21
7. Was the grading system clearly explained	1	0	0	2	1	7	21	4.52	426/1504	4.08	4.33	4.16	4.15	4.52
8. How many times was class cancelled	2	0	0	0	0	4	26	4.87	672/1519	4.47	4.71	4.70	4.69	4.87
9. How would you grade the overall teaching effectiveness	10	1	0	0	1	14	6	4.24	684/1495	3.59	4.09	4.11	4.07	4.24
Lecture														
1. Were the instructor's lectures well prepared	2	0	0	0	1	2	27	4.87	269/1459	4.56	4.50	4.47	4.47	4.87
2. Did the instructor seem interested in the subject	2	0	0	0	0	2	28	4.93	381/1460	4.65	4.77	4.74	4.72	4.93
3. Was lecture material presented and explained clearly	2	0	0	0	2	6	22	4.67	450/1455	4.02	4.39	4.32	4.31	4.67
4. Did the lectures contribute to what you learned	2	0	0	1	0	5	24	4.73	411/1456	4.26	4.38	4.34	4.32	4.73
5. Did audiovisual techniques enhance your understanding	2	0	0	0	3	7	20	4.57	264/1316	4.12	4.14	4.03	4.08	4.57
Discussion				-			-				-	-		
1. Did class discussions contribute to what you learned	6	0	0	0	3	9	14	4.42	493/1243	3.78	4.15	4.17	4.16	4.42
2. Were all students actively encouraged to participate	6	0	0	0	4	6	16	4.46	604/1241	3.70	4.28	4.33	4.34	4.46
3. Did the instructor encourage fair and open discussion	6	0	0	0	1	7	18	4.65	515/1236	4.08	4.37	4.40	4.41	4.65
4. Were special techniques successful	7	3	2	2	8	5	5	3.41	738/889	3.41	4.01	4.02	4.02	3.41

Course-Section:	PSYC 317 02			Term	ı - Fal	l 201	1						Enro	llment:	37
Title:	Cognitive Psychology											Q	uestion	naires:	32
Instructor:	Alonso,Diane L														
					Fre	quen	cies		Ins	structor	Course	Org	UMBC	Level	Sect
	Questions	NR	NA	1	2	3	4	5	Mean	Rank	Mean	Mean	Mean	Mean	Mean
	Laboratory														
1. Did the lab increase u	nderstanding of the material	29	0	1	0	1	1	0	2.67	****/164	****	4.26	4.15	4.12	****
2. Were you provided wi	th adequate background information	29	0	0	0	0	1	2	4.67	****/165	****	4.47	4.19	4.15	****
3. Were necessary mate	rials available for lab activities	29	0	0	0	1	1	1	4.00	****/160	****	4.60	4.45	4.47	****
5. Were requirements fo	r lab reports clearly specified	31	0	0	0	0	0	1	5.00	****/150	****	4.33	4.05	3.98	****
	Seminar														
1. Were assigned topics	relevant to the announced theme	31	0	0	0	1	0	0	3.00	****/67	****	4.80	4.60	4.75	****
2. Was the instructor ava	ailable for individual attention	31	0	0	1	0	0	0	2.00	****/66	****	4.19	4.55	4.35	****
3. Did research projects	contribute to what you learned	31	0	1	0	0	0	0	1.00	****/62	****	4.77	4.54	4.55	****
4. Did presentations con	tribute to what you learned	31	0	0	0	0	1	0	4.00	****/68	****	4.64	4.59	4.63	****
5. Were criteria for grad	ing made clear	31	0	0	0	1	0	0	3.00	****/66	****	4.03	4.20	4.14	****
	Field Work														
3. Was the instructor ava	ailable for consultation	31	0	1	0	0	0	0	1.00	****/23	****	****	4.48	4.77	****
4. To what degree could	you discuss your evaluations	31	0	0	0	1	0	0	3.00	****/27	****	****	4.23	4.32	****
5. Did conferences help	you carry out field activities	31	0	0	0	1	0	0	3.00	****/20	****	****	4.23	4.50	****
	Self Paced														
1. Did self-paced system	contribute to what you learned	31	0	1	0	0	0	0	1.00	****/24	****	3.73	4.17	3.90	****

Course-Section:	PSYC 317 02			Term	- Fall	201	1						Enro	llment:	37
Title:	Cognitive Psychology											Q	uestion	naires:	32
Instructor:	Alonso,Diane L														
					Free	quen	cies		Ins	structor	Course	Org	UMBC	Level	Sect
	Questions	NR	NA	1	2	3	4	5	Mean	Rank	Mean	Mean	Mean	Mean	Mean
	Self Paced														
2. Did study questions m	ake clear the expected goal	31	0	0	0	0	0	1	5.00	****/15	****	3.74	4.17	4.60	****

Credits E	arned	Cum. GP/	4	Expected	Grades	Reasons		Туре		Majors	
00-27	1	0.00-0.99	0	А	11	Required for Majors	16	Graduate	0	Major	23
28-55	1	1.00-1.99	0	В	13						
56-83	5	2.00-2.99	3	С	2	General	7	Under-grad	32	Non-major	9
84-150	7	3.00-3.49	3	D	0						
Grad.	0	3.50-4.00	8	F	0	Electives	3	**** - Means th	ere are not	enough responses	
				Р	0			to be significan	t		
				I	0	Other	0				
				?	6						

Course-Section:	PSYC 324 01			Term	ı - Fal	<mark>l 201</mark>	1						Enro	llment:	42
Title:	Intro Interview Techn											Q	uestion	naires:	41
Instructor:	Rudow,Edward														
					Fre	quen	cies		In	structor	Course	Org	UMBC	Level	Sect
	Questions	NR	NA	1	2	3	4	5	Mean	Rank	Mean	Mean	Mean	Mean	Mean
	General														
1. Did you gain new insi	ghts,skills from this course	15	0	0	1	4	7	14	4.31	874/1520	4.31	4.41	4.31	4.33	4.31
2. Did the instructor mal	ke clear the expected goals	15	0	0	0	4	8	14	4.38	747/1520	4.38	4.33	4.27	4.26	4.38
3. Did the exam question	ns reflect the expected goals	15	0	0	0	1	6	19	4.69	358/1291	4.69	4.31	4.33	4.32	4.69
4. Did other evaluations	reflect the expected goals	15	7	0	0	5	2	12	4.37	680/1483	4.37	4.24	4.23	4.25	4.37
5. Did assigned readings	contribute to what you learned	15	0	0	0	3	5	18	4.58	306/1417	4.58	4.27	4.08	4.07	4.58
6. Did written assignmer	Did written assignments contribute to what you learned					1	5	7	4.29	625/1405	4.29	4.12	4.12	4.13	4.29
7. Was the grading system	em clearly explained	15	0	0	1	3	5	17	4.46	489/1504	4.46	4.33	4.16	4.15	4.46
8. How many times was	class cancelled	17	0	0	0	0	11	13	4.54	1087/1519	4.54	4.71	4.70	4.69	4.54
9. How would you grade	the overall teaching effectiveness	19	1	1	0	2	12	6	4.05	863/1495	4.05	4.09	4.11	4.07	4.05
	Lecture														
1. Were the instructor's	lectures well prepared	15	0	0	0	3	5	18	4.58	748/1459	4.58	4.50	4.47	4.47	4.58
2. Did the instructor see	m interested in the subject	15	0	0	0	2	3	21	4.73	942/1460	4.73	4.77	4.74	4.72	4.73
3. Was lecture material	presented and explained clearly	15	0	0	0	2	8	16	4.54	603/1455	4.54	4.39	4.32	4.31	4.54
4. Did the lectures contr	ibute to what you learned	15	0	0	1	2	8	15	4.42	767/1456	4.42	4.38	4.34	4.32	4.42
5. Did audiovisual techni	ques enhance your understanding	16	4	1	3	4	3	10	3.86	859/1316	3.86	4.14	4.03	4.08	3.86
	Discussion														
1. Did class discussions	contribute to what you learned	18	0	1	0	5	3	14	4.26	617/1243	4.26	4.15	4.17	4.16	4.26
2. Were all students acti	vely encouraged to participate	18	0	2	0	2	6	13	4.22	799/1241	4.22	4.28	4.33	4.34	4.22
3. Did the instructor enc	ourage fair and open discussion	18	0	1	1	3	3	15	4.30	806/1236	4.30	4.37	4.40	4.41	4.30
4. Were special techniqu	es successful	18	15	0	0	0	2	6	4.75	****/889	****	4.01	4.02	4.02	****

Course-Section: PSYC 324 01			Term	ı - Fal	<mark>l 201</mark>	1						Enro	llment:	42
Title: Intro Interview Techn											Q	uestion	naires:	41
Instructor: Rudow,Edward														
				Fre	quen	cies		In	structor	Course	Org	UMBC	Level	Sect
Questions	NR	NA	1	2	3	4	5	Mean	Rank	Mean	Mean	Mean	Mean	Mean
Laboratory														
2. Were you provided with adequate background information	40	0	0	0	0	1	0	4.00	****/165	****	4.47	4.19	4.15	****
3. Were necessary materials available for lab activities	40	0	0	0	0	1	0	4.00	****/160	****	4.60	4.45	4.47	****
4. Did the lab instructor provide assistance	40	0	0	0	1	0	0	3.00	****/158	****	4.43	4.36	4.31	****
Seminar														
1. Were assigned topics relevant to the announced theme	40	0	0	1	0	0	0	2.00	****/67	****	4.80	4.60	4.75	****
2. Was the instructor available for individual attention	40	0	0	0	1	0	0	3.00	****/66	****	4.19	4.55	4.35	****
Field Work														
1. Did field experience contribute to what you learned	40	0	0	0	1	0	0	3.00	****/32	****	****	4.36	3.94	****
2. Did you clearly understand your evaluation criteria	40	0	0	0	1	0	0	3.00	****/31	****	****	4.15	3.82	****
3. Was the instructor available for consultation	40	0	0	0	1	0	0	3.00	****/23	****	****	4.48	4.77	****
4. To what degree could you discuss your evaluations	40	0	1	0	0	0	0	1.00	****/27	****	****	4.23	4.32	****
5. Did conferences help you carry out field activities	40	0	1	0	0	0	0	1.00	****/20	****	****	4.23	4.50	****
Self Paced														
1. Did self-paced system contribute to what you learned	40	0	0	0	0	1	0	4.00	****/24	****	3.73	4.17	3.90	****
2. Did study questions make clear the expected goal	40	0	0	0	1	0	0	3.00	****/15	****	3.74	4.17	4.60	****

Course-Section:	PSYC 324 01			Term	- Fall	201	1						Enro	llment:	42
Title:	Intro Interview Techn											Q	uestion	naires:	41
Instructor:	Rudow,Edward														
					Fre	quen	cies		Ins	structor	Course	Org	UMBC	Level	Sect
	Questions	NR	NA	1	2	3	4	5	Mean	Rank	Mean	Mean	Mean	Mean	Mean
	Self Paced														
3. Were your contacts w	ith the instructor helpful	40	0	0	0	0	1	0	4.00	****/22	****	3.56	4.07	3.91	****

Credits E	arned	Cum. GP/	4	Expected	l Grades	Reasons		Туре		Majors	
00-27	2	0.00-0.99	0	А	21	Required for Majors	7	Graduate	0	Major	19
28-55	0	1.00-1.99	0	В	1						
56-83	5	2.00-2.99	0	С	0	General	6	Under-grad	41	Non-major	22
84-150	4	3.00-3.49	6	D	0						
Grad.	0	3.50-4.00	7	F	0	Electives	9	**** - Means th	ere are not	enough responses	
				Р	0			to be significan	t		
				I	0	Other	0				
				?	18						

Course-Section: PSYC 330 01			Term	ı - Fal	<mark>l 201</mark>	1						Enro	llment:	33
Title: Child Devel And Culture											Q	uestion	naires:	31
Instructor: Goldstein,Robin														
				Fre	quen	cies		In	structor	Course	Org	UMBC	Level	Sect
Questions	NR	NA	1	2	3	4	5	Mean	Rank	Mean	Mean	Mean	Mean	Mean
General														
1. Did you gain new insights, skills from this course	6	0	0	0	1	2	22	4.84	194/1520	4.84	4.41	4.31	4.33	4.84
2. Did the instructor make clear the expected goals	6	0	1	0	2	4	18	4.52	555/1520	4.52	4.33	4.27	4.26	4.52
3. Did the exam questions reflect the expected goals	6	13	0	0	0	2	10	4.83	204/1291	4.83	4.31	4.33	4.32	4.83
4. Did other evaluations reflect the expected goals	7	1	0	0	0	5	18	4.78	191/1483	4.78	4.24	4.23	4.25	4.78
5. Did assigned readings contribute to what you learned	6	0	0	0	0	4	21	4.84	101/1417	4.84	4.27	4.08	4.07	4.84
6. Did written assignments contribute to what you learned	ed 6	0	0	1	0	5	19	4.68	219/1405	4.68	4.12	4.12	4.13	4.68
7. Was the grading system clearly explained	6	1	0	0	3	4	17	4.58	352/1504	4.58	4.33	4.16	4.15	4.58
8. How many times was class cancelled	6	0	0	0	0	1	24	4.96	237/1519	4.96	4.71	4.70	4.69	4.96
9. How would you grade the overall teaching effectivene	ss 12	0	0	0	1	6	12	4.58	288/1495	4.58	4.09	4.11	4.07	4.58
Lecture														
1. Were the instructor's lectures well prepared	6	0	1	0	1	3	20	4.64	648/1459	4.64	4.50	4.47	4.47	4.64
2. Did the instructor seem interested in the subject	6	0	0	0	0	0	25	5.00	1/1460	5.00	4.77	4.74	4.72	5.00
3. Was lecture material presented and explained clearly	6	0	1	0	1	3	20	4.64	475/1455	4.64	4.39	4.32	4.31	4.64
4. Did the lectures contribute to what you learned	6	0	0	0	1	4	20	4.76	370/1456	4.76	4.38	4.34	4.32	4.76
5. Did audiovisual techniques enhance your understanding	ng 6	1	0	1	2	3	18	4.58	248/1316	4.58	4.14	4.03	4.08	4.58
Discussion														
1. Did class discussions contribute to what you learned	9	0	0	0	1	1	20	4.86	156/1243	4.86	4.15	4.17	4.16	4.86
2. Were all students actively encouraged to participate	9	0	0	0	0	0	22	5.00	1/1241	5.00	4.28	4.33	4.34	5.00
3. Did the instructor encourage fair and open discussion	9	0	0	0	0	0	22	5.00	1/1236	5.00	4.37	4.40	4.41	5.00
4. Were special techniques successful	9	1	0	0	1	2	18	4.81	91/889	4.81	4.01	4.02	4.02	4.81

Course-Section: PSYC 330 01			Term	ı - Fal	l 201	L						Enro	llment:	33
Title: Child Devel And Culture											Q	uestion	naires:	31
Instructor: Goldstein,Robin														
				Fre	quen	cies		In	structor	Course	Org	UMBC	Level	Sect
Questions	NR	NA	1	2	3	4	5	Mean	Rank	Mean	Mean	Mean	Mean	Mean
Laboratory														
1. Did the lab increase understanding of the material	30	0	0	0	1	0	0	3.00	****/164	****	4.26	4.15	4.12	****
2. Were you provided with adequate background information	n 30	0	0	0	0	0	1	5.00	****/165	****	4.47	4.19	4.15	****
3. Were necessary materials available for lab activities	30	0	0	0	0	0	1	5.00	****/160	****	4.60	4.45	4.47	****
Field Work														
1. Did field experience contribute to what you learned	30	0	0	0	1	0	0	3.00	****/32	****	****	4.36	3.94	****
2. Did you clearly understand your evaluation criteria	30	0	0	0	1	0	0	3.00	****/31	****	****	4.15	3.82	****
Self Paced														
1. Did self-paced system contribute to what you learned	30	0	0	0	0	0	1	5.00	****/24	****	3.73	4.17	3.90	****

Credits E	arned	Cum. GP/	4	Expected	Grades	Reasons		Туре		Majors	
00-27	1	0.00-0.99	0	А	20	Required for Majors	13	Graduate	0	Major	18
28-55	0	1.00-1.99	0	В	2						
56-83	4	2.00-2.99	0	С	0	General	7	Under-grad	31	Non-major	13
84-150	11	3.00-3.49	5	D	0						
Grad.	0	3.50-4.00	7	F	0	Electives	2	**** - Means the	ere are not	enough responses	
				Р	0			to be significan	t		
				I	0	Other	0				
				?	8						

Course-Section:	PSYC 331 01			Term	ı - Fal	<mark>l 201</mark>	1						Enro	llment:	91
Title:	Experimental Psych I											Q	uestion	naires:	52
Instructor:	Rose,Laura E.														
					Fre	quen	cies		In	structor	Course	Org	UMBC	Level	Sect
	Questions	NR	NA	1	2	3	4	5	Mean	Rank	Mean	Mean	Mean	Mean	Mean
	General														
1. Did you gain new insig	ghts,skills from this course	0	0	1	1	1	15	34	4.54	568/1520	4.31	4.41	4.31	4.33	4.54
2. Did the instructor make	e clear the expected goals	0	0	0	1	0	9	42	4.77	237/1520	4.42	4.33	4.27	4.26	4.77
3. Did the exam question	ns reflect the expected goals	0	0	1	1	3	8	39	4.60	452/1291	4.57	4.31	4.33	4.32	4.60
4. Did other evaluations	reflect the expected goals	0	12	0	4	6	11	19	4.13	938/1483	4.33	4.24	4.23	4.25	4.13
5. Did assigned readings	contribute to what you learned	0	4	6	5	11	9	17	3.54	1167/1417	3.90	4.27	4.08	4.07	3.54
6. Did written assignmer	Did written assignments contribute to what you learned					7	7	13	3.94	925/1405	4.21	4.12	4.12	4.13	3.94
7. Was the grading syste	em clearly explained	0	0	0	1	3	7	41	4.69	242/1504	4.48	4.33	4.16	4.15	4.69
8. How many times was	class cancelled	0	1	0	0	0	0	51	5.00	1/1519	4.74	4.71	4.70	4.69	5.00
9. How would you grade	the overall teaching effectiveness	6	2	0	2	3	22	17	4.23	695/1495	4.07	4.09	4.11	4.07	4.23
	Lecture														
1. Were the instructor's	ectures well prepared	0	0	1	0	0	4	47	4.85	304/1459	4.48	4.50	4.47	4.47	4.85
2. Did the instructor see	m interested in the subject	0	0	0	0	3	10	39	4.69	1012/1460	4.52	4.77	4.74	4.72	4.69
3. Was lecture material p	presented and explained clearly	0	0	0	1	2	11	38	4.65	463/1455	4.34	4.39	4.32	4.31	4.65
4. Did the lectures contri	ibute to what you learned	0	0	1	1	3	9	38	4.58	610/1456	4.28	4.38	4.34	4.32	4.58
5. Did audiovisual techni	ques enhance your understanding	1	7	0	2	9	7	26	4.30	498/1316	4.16	4.14	4.03	4.08	4.30
	Discussion					-									0
1. Did class discussions of	contribute to what you learned	25	0	1	2	4	3	17	4.22	645/1243	3.80	4.15	4.17	4.16	4.22
2. Were all students acti	vely encouraged to participate	25	0	0	0	2	10	15	4.48	584/1241	4.22	4.28	4.33	4.34	4.48
3. Did the instructor enc	ourage fair and open discussion	25	0	1	1	5	6	14	4.15	891/1236	4.18	4.37	4.40	4.41	4.15
4. Were special techniqu	es successful	25	15	2	1	5	1	3	3.17	****/889	3.43	4.01	4.02	4.02	****

Course-Section:	PSYC 331 01			Term	- Fal	<mark>l 201</mark> :	1						Enro	llment:	91
Title:	Experimental Psych I							9				Q	uestion	naires:	52
Instructor:	Rose,Laura E.														
					Fre	quen	cies		In	structor	Course	Org	UMBC	Level	Sect
	Questions	NR	NA	1	2	3	4	5	Mean	Rank	Mean	Mean	Mean	Mean	Mean
	Laboratory														
1. Did the lab increase u	inderstanding of the material	33	0	0	0	0	4	15	4.79	22/164	4.47	4.26	4.15	4.12	4.79
2. Were you provided w	ith adequate background information	34	0	0	0	0	3	15	4.83	16/165	4.59	4.47	4.19	4.15	4.83
3. Were necessary mate	rials available for lab activities	34	3	0	0	1	2	12	4.73	46/160	4.63	4.60	4.45	4.47	4.73
4. Did the lab instructor	provide assistance	34	0	0	0	2	4	12	4.56	74/158	4.59	4.43	4.36	4.31	4.56
5. Were requirements for	or lab reports clearly specified	34	9	0	1	0	2	6	4.44	****/150	4.51	4.33	4.05	3.98	****
	Seminar														
1. Were assigned topics	Vere assigned topics relevant to the announced theme					0	2	0	4.00	****/67	****	4.80	4.60	4.75	****
2. Was the instructor av	ailable for individual attention	50	0	0	0	0	1	1	4.50	****/66	****	4.19	4.55	4.35	****
3. Did research projects	contribute to what you learned	50	1	0	0	0	1	0	4.00	****/62	****	4.77	4.54	4.55	****
4. Did presentations con	tribute to what you learned	50	1	0	0	0	1	0	4.00	****/68	****	4.64	4.59	4.63	****
5. Were criteria for grad	ing made clear	50	1	0	0	0	1	0	4.00	****/66	****	4.03	4.20	4.14	****
	Field Work														
1. Did field experience c	ontribute to what you learned	50	0	0	0	0	1	1	4.50	****/32	****	****	4.36	3.94	****
2. Did you clearly under	stand your evaluation criteria	50	0	0	0	0	1	1	4.50	****/31	****	****	4.15	3.82	****
3. Was the instructor av	ailable for consultation	50	1	0	0	0	0	1	5.00	****/23	****	****	4.48	4.77	****
4. To what degree could	l you discuss your evaluations	50	0	0	0	0	2	0	4.00	****/27	****	****	4.23	4.32	****
5. Did conferences help	you carry out field activities	50	1	0	0	0	1	0	4.00	****/20	****	****	4.23	4.50	****
	Self Paced														
1. Did self-paced system	n contribute to what you learned	51	0	0	0	0	0	1	5.00	****/24	****	3.73	4.17	3.90	****
2. Did study questions n	nake clear the expected goal	51	0	0	0	0	0	1	5.00	****/15	****	3.74	4.17	4.60	****
3. Were your contacts w	ith the instructor helpful	51	0	0	0	0	0	1	5.00	****/22	****	3.56	4.07	3.91	****

Course-Section:	PSYC 331 01			Term	- Fall	l 201:	L						Enro	llment:	91
Title:	Experimental Psych I											Q	uestion	naires:	52
Instructor:	Rose,Laura E.														
					Fre	quen	cies		Ins	structor	Course	Org	UMBC	Level	Sect
	Questions	NR	NA	1	2	3	4	5	Mean	Rank	Mean	Mean	Mean	Mean	Mean
	Self Paced														
4. Was the feedback/tut	oring by proctors helpful	51	0	0	0	0	0	1	5.00	****/15	****	3.84	4.06	4.40	****
5. Were there enough p	roctors for all the students	51	0	0	0	0	0	1	5.00	****/12	****	3.95	4.16	4.70	****

Credits E	arned	Cum. GP	Α	Expected	Grades	Reasons		Туре		Majors	
00-27	2	0.00-0.99	0	А	13	Required for Majors	47	Graduate	0	Major	47
28-55	5	1.00-1.99	0	В	23						
56-83	10	2.00-2.99	6	С	12	General	0	Under-grad	52	Non-major	5
84-150	11	3.00-3.49	12	D	1						
Grad.	0	3.50-4.00	10	F	0	Electives	0	**** - Means th	ere are not	enough responses	
				Р	0			to be significan	t		
				I	0	Other	1				
				?	3						

Course-Section: PSYC 331 05			Term	ı - Fal	<mark>l 201</mark> :	1						Enro	llment:	73
Title: Experimental Psych I											Q	uestion	naires:	42
Instructor: Barry,Robin A														
				Fre	quen	cies		In	structor	Course	Org	UMBC	Level	Sect
Questions	NR	NA	1	2	3	4	5	Mean	Rank	Mean	Mean	Mean	Mean	Mean
General														
1. Did you gain new insights, skills from this course	0	0	1	1	9	9	22	4.19	983/1520	4.31	4.41	4.31	4.33	4.19
2. Did the instructor make clear the expected goals	0	0	0	2	6	13	21	4.26	884/1520	4.42	4.33	4.27	4.26	4.26
3. Did the exam questions reflect the expected goals	0	0	0	4	2	10	26	4.38	713/1291	4.57	4.31	4.33	4.32	4.38
4. Did other evaluations reflect the expected goals	0	8	0	2	6	9	17	4.21	853/1483	4.33	4.24	4.23	4.25	4.21
5. Did assigned readings contribute to what you learned	0	6	3	4	10	7	12	3.58	1148/1417	3.90	4.27	4.08	4.07	3.58
6. Did written assignments contribute to what you learned	1	17	2	1	2	7	12	4.08	803/1405	4.21	4.12	4.12	4.13	4.08
7. Was the grading system clearly explained	1	0	0	3	4	9	25	4.37	619/1504	4.48	4.33	4.16	4.15	4.37
8. How many times was class cancelled	1	0	0	0	0	2	39	4.95	296/1519	4.74	4.71	4.70	4.69	4.95
9. How would you grade the overall teaching effectiveness	8	1	0	2	12	13	6	3.70	1181/1495	4.07	4.09	4.11	4.07	3.70
Lecture														
1. Were the instructor's lectures well prepared	0	0	0	1	6	14	21	4.31	1055/1459	4.48	4.50	4.47	4.47	4.31
2. Did the instructor seem interested in the subject	0	0	0	4	7	16	15	4.00	1394/1460	4.52	4.77	4.74	4.72	4.00
3. Was lecture material presented and explained clearly	1	0	0	1	7	20	13	4.10	1032/1455	4.34	4.39	4.32	4.31	4.10
4. Did the lectures contribute to what you learned	0	0	1	4	4	13	20	4.12	1045/1456	4.28	4.38	4.34	4.32	4.12
5. Did audiovisual techniques enhance your understanding	1	5	2	3	7	9	15	3.89	841/1316	4.16	4.14	4.03	4.08	3.89
Discussion														
1. Did class discussions contribute to what you learned	16	0	3	2	3	10	8	3.69	970/1243	3.80	4.15	4.17	4.16	3.69
2. Were all students actively encouraged to participate	16	0	1	1	3	8	13	4.19	814/1241	4.22	4.28	4.33	4.34	4.19
3. Did the instructor encourage fair and open discussion	16	0	1	2	2	10	11	4.08	926/1236	4.18	4.37	4.40	4.41	4.08
4. Were special techniques successful	16	11	2	0	3	6	4	3.67	653/889	3.43	4.01	4.02	4.02	3.67

Course-Section: PSYC 331 05			Term	- Fal	l 201	L						Enro	llment:	73
Title: Experimental Psych I							-				Q	uestion	naires:	42
Instructor: Barry,Robin A														
				Fre	quen	cies		In	structor	Course	Org	UMBC	Level	Sect
Questions	NR	NA	1	2	3	4	5	Mean	Rank	Mean	Mean	Mean	Mean	Mean
Laboratory														
1. Did the lab increase understanding of the material	24	0	0	0	0	5	13	4.72	28/164	4.47	4.26	4.15	4.12	4.72
2. Were you provided with adequate background information	24	0	0	0	1	8	9	4.44	60/165	4.59	4.47	4.19	4.15	4.44
3. Were necessary materials available for lab activities	24	1	0	0	2	3	12	4.59	72/160	4.63	4.60	4.45	4.47	4.59
4. Did the lab instructor provide assistance	24	0	0	0	3	4	11	4.44	86/158	4.59	4.43	4.36	4.31	4.44
5. Were requirements for lab reports clearly specified	24	5	0	0	0	6	7	4.54	35/150	4.51	4.33	4.05	3.98	4.54
Field Work					-							-		
1. Did field experience contribute to what you learned	41	0	1	0	0	0	0	1.00	****/32	****	****	4.36	3.94	****

Credits Ea	arned	Cum. GP/	4	Expected	l Grades	Reasons		Туре		Majors	
00-27	1	0.00-0.99	0	А	15	Required for Majors	29	Graduate	0	Major	27
28-55	4	1.00-1.99	1	В	12						
56-83	6	2.00-2.99	3	С	8	General	2	Under-grad	42	Non-major	15
84-150	3	3.00-3.49	8	D	0						
Grad.	0	3.50-4.00	5	F	0	Electives	1	**** - Means the	ere are not	enough responses	
				Р	0			to be significan	t		
				I	0	Other	1				
				?	6						

Course-Section: PSYC 331 09			Term	ı - Fal	<mark>l 201</mark> :	1						Enro	llment:	47
Title: Experimental Psyc	h I						9				Q	uestion	naires:	47
Instructor: Tarner,Nina L.														
				Fre	quen	cies		In	structor	Course	Org	UMBC	Level	Sect
Questions	NR	NA	1	2	3	4	5	Mean	Rank	Mean	Mean	Mean	Mean	Mean
General														
1. Did you gain new insights, skills from this cour	se 6	0	0	2	5	9	25	4.39	766/1520	4.31	4.41	4.31	4.33	4.39
2. Did the instructor make clear the expected go	als 6	0	0	0	0	8	33	4.80	192/1520	4.42	4.33	4.27	4.26	4.80
3. Did the exam questions reflect the expected g	joals 6	0	0	1	0	7	33	4.76	290/1291	4.57	4.31	4.33	4.32	4.76
4. Did other evaluations reflect the expected goa	als 8	8	0	0	3	8	20	4.55	455/1483	4.33	4.24	4.23	4.25	4.55
5. Did assigned readings contribute to what you	learned 7	14	3	1	2	8	12	3.96	854/1417	3.90	4.27	4.08	4.07	3.96
6. Did written assignments contribute to what yo	ou learned 6	11	0	0	4	8	18	4.47	433/1405	4.21	4.12	4.12	4.13	4.47
7. Was the grading system clearly explained	6	0	0	1	5	8	27	4.49	463/1504	4.48	4.33	4.16	4.15	4.49
8. How many times was class cancelled	6	1	0	0	1	25	14	4.33	1266/1519	4.74	4.71	4.70	4.69	4.33
9. How would you grade the overall teaching eff	ectiveness 10	0	0	0	2	12	23	4.57	297/1495	4.07	4.09	4.11	4.07	4.57
Lecture														
1. Were the instructor's lectures well prepared	7	0	0	0	1	9	30	4.73	516/1459	4.48	4.50	4.47	4.47	4.73
2. Did the instructor seem interested in the subject	ect 7	0	0	0	0	8	32	4.80	806/1460	4.52	4.77	4.74	4.72	4.80
3. Was lecture material presented and explained	clearly 7	0	0	0	2	8	30	4.70	401/1455	4.34	4.39	4.32	4.31	4.70
4. Did the lectures contribute to what you learned	ed 7	0	1	0	0	6	33	4.75	384/1456	4.28	4.38	4.34	4.32	4.75
5. Did audiovisual techniques enhance your under	erstanding 7	6	1	0	5	7	21	4.38	418/1316	4.16	4.14	4.03	4.08	4.38
Discussion														
1. Did class discussions contribute to what you le	earned 33	0	2	1	2	4	5	3.64	998/1243	3.80	4.15	4.17	4.16	3.64
2. Were all students actively encouraged to parti	cipate 33	0	2	1	1	2	8	3.93	975/1241	4.22	4.28	4.33	4.34	3.93
3. Did the instructor encourage fair and open dis	scussion 33	0	0	1	1	6	6	4.21	847/1236	4.18	4.37	4.40	4.41	4.21
4. Were special techniques successful	33	9	0	0	2	2	1	3.80	****/889	3.43	4.01	4.02	4.02	****

Course-Section:	PSYC 331 09			Term	ı - Fal	l 201	1						Enro	llment:	47
Title:	Experimental Psych I											Q	uestion	naires:	47
Instructor:	Tarner, Nina L.														
					Fre	quen	cies		In	structor	Course	Org	UMBC	Level	Sect
	Questions	NR	NA	1	2	3	4	5	Mean	Rank	Mean	Mean	Mean	Mean	Mean
	Laboratory														
1. Did the lab increase $\boldsymbol{\iota}$	inderstanding of the material	28	0	0	0	0	5	14	4.74	27/164	4.47	4.26	4.15	4.12	4.74
2. Were you provided w	ith adequate background information	28	0	0	0	1	2	16	4.79	19/165	4.59	4.47	4.19	4.15	4.79
3. Were necessary mate	rials available for lab activities	28	0	0	1	0	4	14	4.63	63/160	4.63	4.60	4.45	4.47	4.63
4. Did the lab instructor	provide assistance	28	1	0	0	0	4	14	4.78	44/158	4.59	4.43	4.36	4.31	4.78
5. Were requirements for	or lab reports clearly specified	28	1	0	1	0	3	14	4.67	22/150	4.51	4.33	4.05	3.98	4.67
	Seminar														-
1. Were assigned topics	relevant to the announced theme	43	2	0	0	0	0	2	5.00	****/67	****	4.80	4.60	4.75	****
2. Was the instructor av	ailable for individual attention	43	1	0	0	0	0	3	5.00	****/66	****	4.19	4.55	4.35	****
3. Did research projects	contribute to what you learned	43	1	0	0	0	1	2	4.67	****/62	****	4.77	4.54	4.55	****
4. Did presentations con	tribute to what you learned	43	1	0	0	1	0	2	4.33	****/68	****	4.64	4.59	4.63	****
5. Were criteria for grad	ing made clear	43	1	0	0	1	0	2	4.33	****/66	****	4.03	4.20	4.14	****
	Field Work														
1. Did field experience c	ontribute to what you learned	44	0	0	0	1	0	2	4.33	****/32	****	****	4.36	3.94	****
2. Did you clearly under	stand your evaluation criteria	44	0	0	0	0	1	2	4.67	****/31	****	****	4.15	3.82	****
3. Was the instructor av	ailable for consultation	44	1	0	0	0	0	2	5.00	****/23	****	****	4.48	4.77	****
4. To what degree could	l you discuss your evaluations	44	0	0	0	0	0	3	5.00	****/27	****	****	4.23	4.32	****
5. Did conferences help	you carry out field activities	44	1	0	0	0	0	2	5.00	****/20	****	****	4.23	4.50	****
	Self Paced														
1. Did self-paced system	n contribute to what you learned	43	0	0	0	0	1	3	4.75	****/24	****	3.73	4.17	3.90	****
2. Did study questions n	nake clear the expected goal	43	0	0	0	0	0	4	5.00	****/15	****	3.74	4.17	4.60	****
3. Were your contacts w	ith the instructor helpful	43	0	0	0	0	0	4	5.00	****/22	****	3.56	4.07	3.91	****
													L		

Run Date: 1/31/2012 1:39:58 PM

Course-Section:	PSYC 331 09			Term	- Fall	l 201:	L						Enro	llment:	47
Title:	Experimental Psych I											Q	uestion	naires:	47
Instructor:	Tarner,Nina L.														
					Fre	quen	cies		Ins	structor	Course	Org	UMBC	Level	Sect
	Questions	NR	NA	1	2	3	4	5	Mean	Rank	Mean	Mean	Mean	Mean	Mean
	Self Paced														
4. Was the feedback/tute	oring by proctors helpful	43	0	0	0	1	0	3	4.50	****/15	****	3.84	4.06	4.40	****
5. Were there enough pr	roctors for all the students	43	0	0	0	0	0	4	5.00	****/12	****	3.95	4.16	4.70	****

Credits Ea	arned	Cum. GP/	4	Expected	Grades	Reasons		Туре		Majors	
00-27	2	0.00-0.99	0	А	29	Required for Majors	33	Graduate	0	Major	21
28-55	3	1.00-1.99	0	В	5						
56-83	7	2.00-2.99	4	С	2	General	1	Under-grad	47	Non-major	26
84-150	6	3.00-3.49	6	D	0						
Grad.	0	3.50-4.00	7	F	0	Electives	0	**** - Means the	ere are not	enough responses	
				Р	0			to be significan	t		
				I	0	Other	0				
				?	10						

Course-Section: PSYC 331 13			Term	ı - Fal	l 201	1						Enro	llment:	<mark>48</mark>
Title: Experimental Psych I											Q	uestion	naires:	33
Instructor: Alonso,Diane L														
				Fre	quen	cies		In	structor	Course	Org	UMBC	Level	Sect
Questions	NR	NA	1	2	3	4	5	Mean	Rank	Mean	Mean	Mean	Mean	Mean
General														
1. Did you gain new insights, skills from this course	0	0	1	1	7	8	16	4.12	1041/1520	4.31	4.41	4.31	4.33	4.12
2. Did the instructor make clear the expected goals	0	0	2	2	5	14	10	3.85	1223/1520	4.42	4.33	4.27	4.26	3.85
3. Did the exam questions reflect the expected goals	1	0	0	0	3	8	21	4.56	483/1291	4.57	4.31	4.33	4.32	4.56
4. Did other evaluations reflect the expected goals	2	0	0	0	1	15	15	4.45	564/1483	4.33	4.24	4.23	4.25	4.45
5. Did assigned readings contribute to what you learned	1	0	0	0	3	9	20	4.53	338/1417	3.90	4.27	4.08	4.07	4.53
6. Did written assignments contribute to what you learned	1	0	0	0	4	13	15	4.34	565/1405	4.21	4.12	4.12	4.13	4.34
7. Was the grading system clearly explained	1	0	1	0	3	10	18	4.38	606/1504	4.48	4.33	4.16	4.15	4.38
8. How many times was class cancelled	1	0	0	0	0	10	22	4.69	933/1519	4.74	4.71	4.70	4.69	4.69
9. How would you grade the overall teaching effectiveness	6	2	0	1	7	13	4	3.80	1099/1495	4.07	4.09	4.11	4.07	3.80
Lecture														
1. Were the instructor's lectures well prepared	0	0	1	5	4	5	18	4.03	1218/1459	4.48	4.50	4.47	4.47	4.03
2. Did the instructor seem interested in the subject	0	0	0	1	3	5	24	4.58	1142/1460	4.52	4.77	4.74	4.72	4.58
3. Was lecture material presented and explained clearly	1	0	2	2	6	9	13	3.91	1162/1455	4.34	4.39	4.32	4.31	3.91
4. Did the lectures contribute to what you learned	1	0	3	5	5	6	13	3.66	1269/1456	4.28	4.38	4.34	4.32	3.66
5. Did audiovisual techniques enhance your understanding	1	4	0	1	8	7	12	4.07	686/1316	4.16	4.14	4.03	4.08	4.07
Discussion														
1. Did class discussions contribute to what you learned	5	0	3	0	8	10	7	3.64	998/1243	3.80	4.15	4.17	4.16	3.64
2. Were all students actively encouraged to participate	5	0	0	2	4	6	16	4.29	748/1241	4.22	4.28	4.33	4.34	4.29
3. Did the instructor encourage fair and open discussion	5	0	0	2	3	8	15	4.29	815/1236	4.18	4.37	4.40	4.41	4.29
4. Were special techniques successful	5	7	5	0	7	4	5	3.19	792/889	3.43	4.01	4.02	4.02	3.19

Course-Section:	PSYC 331 13			Term	ı - Fal	l 201	1						Enro	llment:	<mark>48</mark>
Title:	Experimental Psych I											Q	uestion	naires:	33
Instructor:	Alonso, Diane L														
					Fre	quen	cies		In	structor	Course	Org	UMBC	Level	Sect
	Questions	NR	NA	1	2	3	4	5	Mean	Rank	Mean	Mean	Mean	Mean	Mean
	Laboratory														
1. Did the lab increase u	inderstanding of the material	16	0	2	2	1	7	5	3.65	135/164	4.47	4.26	4.15	4.12	3.65
2. Were you provided w	ith adequate background information	16	0	0	0	4	4	9	4.29	77/165	4.59	4.47	4.19	4.15	4.29
3. Were necessary mate	rials available for lab activities	16	1	0	0	1	5	10	4.56	75/160	4.63	4.60	4.45	4.47	4.56
4. Did the lab instructor	provide assistance	16	0	0	0	2	3	12	4.59	69/158	4.59	4.43	4.36	4.31	4.59
5. Were requirements for	or lab reports clearly specified	16	2	0	1	2	3	9	4.33	59/150	4.51	4.33	4.05	3.98	4.33
	Seminar														-
1. Were assigned topics	relevant to the announced theme	31	0	0	0	2	0	0	3.00	****/67	****	4.80	4.60	4.75	****
2. Was the instructor av	ailable for individual attention	32	0	0	0	1	0	0	3.00	****/66	****	4.19	4.55	4.35	****
3. Did research projects	contribute to what you learned	32	0	0	1	0	0	0	2.00	****/62	****	4.77	4.54	4.55	****
4. Did presentations con	tribute to what you learned	32	0	0	1	0	0	0	2.00	****/68	****	4.64	4.59	4.63	****
5. Were criteria for grad	ing made clear	32	0	0	0	0	1	0	4.00	****/66	****	4.03	4.20	4.14	****
	Field Work														
1. Did field experience c	ontribute to what you learned	32	0	0	0	0	1	0	4.00	****/32	****	****	4.36	3.94	****
2. Did you clearly under	stand your evaluation criteria	32	0	0	0	0	1	0	4.00	****/31	****	****	4.15	3.82	****
3. Was the instructor av	ailable for consultation	32	0	0	0	0	1	0	4.00	****/23	****	****	4.48	4.77	****
4. To what degree could	l you discuss your evaluations	32	0	0	0	1	0	0	3.00	****/27	****	****	4.23	4.32	****
5. Did conferences help	you carry out field activities	32	0	0	1	0	0	0	2.00	****/20	****	****	4.23	4.50	****
	Self Paced														
1. Did self-paced system	n contribute to what you learned	32	0	0	0	0	1	0	4.00	****/24	****	3.73	4.17	3.90	****
2. Did study questions n	nake clear the expected goal	32	0	0	0	1	0	0	3.00	****/15	****	3.74	4.17	4.60	****
3. Were your contacts w	ith the instructor helpful	32	0	0	0	1	0	0	3.00	****/22	****	3.56	4.07	3.91	****

Run Date: 1/31/2012 1:39:58 PM

Course-Section:	PSYC 331 13			Term	- Fall	201 1	L						Enro	lment:	48
Title:	Experimental Psych I											Q	uestion	naires:	33
Instructor:	Alonso,Diane L														
					Fre	quene	cies		Ins	structor	Course	Org	UMBC	Level	Sect
	Questions	NR	NA	1	2	3	4	5	Mean	Rank	Mean	Mean	Mean	Mean	Mean
	Self Paced														
4. Was the feedback/tute	oring by proctors helpful	32	0	0	0	0	0	1	5.00	****/15	****	3.84	4.06	4.40	****
5. Were there enough pr	roctors for all the students	32	0	0	0	1	0	0	3.00	****/12	****	3.95	4.16	4.70	****

Credits Ea	arned	Cum. GP/	4	Expected	Grades	Reasons		Туре		Majors	
00-27	1	0.00-0.99	0	А	12	Required for Majors	26	Graduate	0	Major	26
28-55	2	1.00-1.99	0	В	12						
56-83	7	2.00-2.99	2	С	3	General	0	Under-grad	33	Non-major	7
84-150	2	3.00-3.49	5	D	0						
Grad.	0	3.50-4.00	7	F	0	Electives	0	**** - Means the	ere are not	enough responses	
				Р	0			to be significan	t		
				I	0	Other	0				
				?	6						

Course-Section:	PSYC 332 01			Term	- Fal	<mark> 201</mark> :	1						Enro	lment:	47
Title:	Experimental Psych II											Q	uestion	naires:	22
Instructor:	Capo,Thomas J														
					Fre	quen	cies		In	structor	Course	Org	UMBC	Level	Sect
	Questions	NR	NA	1	2	3	4	5	Mean	Rank	Mean	Mean	Mean	Mean	Mean
	General														
1. Did you gain new insi	ghts,skills from this course	0	0	10	3	5	2	2	2.23	1516/1520	3.28	4.41	4.31	4.33	2.23
2. Did the instructor mal	ke clear the expected goals	0	0	7	9	3	2	1	2.14	1516/1520	3.31	4.33	4.27	4.26	2.14
3. Did the exam question	ns reflect the expected goals	0	0	3	4	6	8	1	3.00	1266/1291	3.67	4.31	4.33	4.32	3.00
4. Did other evaluations	reflect the expected goals	0	0	3	3	5	7	4	3.27	1406/1483	3.82	4.24	4.23	4.25	3.27
5. Did assigned readings	contribute to what you learned	0	0	17	0	2	2	1	1.64	1415/1417	2.59	4.27	4.08	4.07	1.64
6. Did written assignmer	nts contribute to what you learned	1	0	4	4	3	5	5	3.14	1315/1405	3.79	4.12	4.12	4.13	3.14
7. Was the grading syste	em clearly explained	0	1	8	6	4	1	2	2.19	1492/1504	3.31	4.33	4.16	4.15	2.19
8. How many times was	class cancelled	0	0	0	0	0	0	22	5.00	1/1519	4.95	4.71	4.70	4.69	5.00
9. How would you grade	the overall teaching effectiveness	6	0	12	3	1	0	0	1.31	1495/1495	2.80	4.09	4.11	4.07	1.31
	Lecture														
1. Were the instructor's	lectures well prepared	1	0	3	0	4	9	5	3.62	1373/1459	4.07	4.50	4.47	4.47	3.62
2. Did the instructor see	m interested in the subject	1	0	1	2	4	5	9	3.90	1420/1460	4.29	4.77	4.74	4.72	3.90
3. Was lecture material	presented and explained clearly	1	0	2	7	8	2	2	2.76	1431/1455	3.59	4.39	4.32	4.31	2.76
4. Did the lectures contr	ibute to what you learned	1	0	10	7	2	0	2	1.90	1455/1456	3.12	4.38	4.34	4.32	1.90
5. Did audiovisual techni	ques enhance your understanding	1	9	4	3	1	3	1	2.50	1281/1316	3.30	4.14	4.03	4.08	2.50
	Discussion		-	-			-	-				_			
1. Did class discussions	contribute to what you learned	5	0	11	4	1	0	1	1.59	1241/1243	2.85	4.15	4.17	4.16	1.59
2. Were all students acti	vely encouraged to participate	6	0	8	6	1	0	1	1.75	1237/1241	3.06	4.28	4.33	4.34	1.75
3. Did the instructor enc	ourage fair and open discussion	5	0	10	6	0	0	1	1.59	1236/1236	2.95	4.37	4.40	4.41	1.59
4. Were special technique	les successful	6	12	4	0	0	0	0	1.00	****/889	3.67	4.01	4.02	4.02	****

Course-Section: PSYC 332 01		Term - Fall 2011					Enrollment:			47				
Title: Experimental Psych II											Q	uestion	naires:	22
Instructor: Capo,Thomas J														
				Fre	quen	cies		Ins	tructor	Course	Org	UMBC	Level	Sect
Questions	NR	NA	1	2	3	4	5	Mean	Rank	Mean	Mean	Mean	Mean	Mean
Laboratory														
1. Did the lab increase understanding of the material	16	0	2	0	0	1	3	3.50	143/164	3.79	4.26	4.15	4.12	3.50
2. Were you provided with adequate background information	on 16	0	1	0	1	2	2	3.67	139/165	3.96	4.47	4.19	4.15	3.67
3. Were necessary materials available for lab activities	16	0	1	0	0	1	4	4.17	128/160	4.33	4.60	4.45	4.47	4.17
4. Did the lab instructor provide assistance	16	0	1	1	0	0	4	3.83	134/158	4.14	4.43	4.36	4.31	3.83
5. Were requirements for lab reports clearly specified	16	0	2	0	0	1	3	3.50	118/150	3.89	4.33	4.05	3.98	3.50
Seminar														
2. Was the instructor available for individual attention	21	0	1	0	0	0	0	1.00	****/66	****	4.19	4.55	4.35	****
3. Did research projects contribute to what you learned	21	0	0	0	0	1	0	4.00	****/62	****	4.77	4.54	4.55	****
4. Did presentations contribute to what you learned	21	0	0	0	1	0	0	3.00	****/68	****	4.64	4.59	4.63	****
5. Were criteria for grading made clear	21	0	1	0	0	0	0	1.00	****/66	****	4.03	4.20	4.14	****

Frequency Distribution

Credits Earned		Cum. GPA		Expected Grades		Reasons	Туре		Majors			
00-27	1	0.00-0.99	0	А	5	Required for Majors	20	Graduate	0	Major	19	
28-55	1	1.00-1.99	0	В	9							
56-83	2	2.00-2.99	4	С	6	General	0	Under-grad	22	Non-major	3	
84-150	7	3.00-3.49	5	D	0							
Grad.	0	3.50-4.00	3	F	0	Electives 0		**** - Means there are not enough responses				
				Р	0			to be significan	t			
				I	0	Other	0					
				?	1							

Course-Section:	PSYC 332 09			Term	ı - Fal	<mark>l 201</mark> :	L						Enro	llment:	59
Title:	Experimental Psych II											Q	uestion	naires:	44
Instructor:	Garrett,Adia J														
					Fre	quen	cies		In	structor	Course	Org	UMBC	Level	Sect
	Questions	NR	NA	1	2	3	4	5	Mean	Rank	Mean	Mean	Mean	Mean	Mean
	General														
1. Did you gain new insi	ghts,skills from this course	0	0	0	2	5	13	24	4.34	826/1520	3.28	4.41	4.31	4.33	4.34
2. Did the instructor mal	ke clear the expected goals	0	0	0	1	3	14	26	4.48	625/1520	3.31	4.33	4.27	4.26	4.48
3. Did the exam question	ns reflect the expected goals	0	0	0	1	6	14	23	4.34	747/1291	3.67	4.31	4.33	4.32	4.34
4. Did other evaluations	reflect the expected goals	0	0	0	3	5	9	27	4.36	680/1483	3.82	4.24	4.23	4.25	4.36
5. Did assigned readings	s contribute to what you learned	0	1	6	1	10	16	10	3.53	1172/1417	2.59	4.27	4.08	4.07	3.53
6. Did written assignmer	nts contribute to what you learned	1	0	0	1	4	13	25	4.44	457/1405	3.79	4.12	4.12	4.13	4.44
7. Was the grading system	em clearly explained	0	0	0	0	6	13	25	4.43	529/1504	3.31	4.33	4.16	4.15	4.43
8. How many times was	class cancelled	1	0	0	0	0	4	39	4.91	592/1519	4.95	4.71	4.70	4.69	4.91
9. How would you grade	e the overall teaching effectiveness	2	0	0	1	5	17	19	4.29	627/1495	2.80	4.09	4.11	4.07	4.29
	Lecture														
1. Were the instructor's	lectures well prepared	0	0	0	0	3	15	26	4.52	808/1459	4.07	4.50	4.47	4.47	4.52
2. Did the instructor see	m interested in the subject	0	0	0	0	2	10	32	4.68	1024/1460	4.29	4.77	4.74	4.72	4.68
3. Was lecture material	presented and explained clearly	0	0	0	1	5	13	25	4.41	761/1455	3.59	4.39	4.32	4.31	4.41
4. Did the lectures contr	ibute to what you learned	0	0	0	3	3	14	24	4.34	855/1456	3.12	4.38	4.34	4.32	4.34
5. Did audiovisual techni	iques enhance your understanding	0	7	1	2	6	11	17	4.11	668/1316	3.30	4.14	4.03	4.08	4.11
	Discussion		-		-	-		-							
1. Did class discussions	contribute to what you learned	19	0	1	2	3	6	13	4.12	724/1243	2.85	4.15	4.17	4.16	4.12
2. Were all students acti	vely encouraged to participate	19	0	1	0	2	8	14	4.36	693/1241	3.06	4.28	4.33	4.34	4.36
3. Did the instructor enc	ourage fair and open discussion	19	0	1	0	3	7	14	4.32	789/1236	2.95	4.37	4.40	4.41	4.32
4. Were special techniqu	ies successful	19	7	1	1	5	7	4	3.67	653/889	3.67	4.01	4.02	4.02	3.67

Course-Section:	PSYC 332 09			Term	- Fall	201	L						Enro	llment:	59
Title:	Experimental Psych II											Q	uestion	naires:	44
Instructor:	Garrett,Adia J														
					Fre	quene	cies		Ins	tructor	Course	Org	UMBC	Level	Sect
	Questions	NR	NA	1	2	3	4	5	Mean	Rank	Mean	Mean	Mean	Mean	Mean
	Laboratory														
1. Did the lab increase u	nderstanding of the material	4	0	1	3	6	12	18	4.08	108/164	3.79	4.26	4.15	4.12	4.08
2. Were you provided wit	th adequate background information	4	0	0	2	7	10	21	4.25	85/165	3.96	4.47	4.19	4.15	4.25
3. Were necessary mater	ials available for lab activities	4	3	1	0	3	9	24	4.49	88/160	4.33	4.60	4.45	4.47	4.49
4. Did the lab instructor	provide assistance	4	0	1	0	5	8	26	4.45	86/158	4.14	4.43	4.36	4.31	4.45
5. Were requirements for	r lab reports clearly specified	4	5	1	2	2	11	19	4.29	63/150	3.89	4.33	4.05	3.98	4.29

Credits E	Earned	Cum. GP	Α	Expected	l Grades	Reasons		Туре		Majors	
00-27	2	0.00-0.99	0	А	17	Required for Majors	42	Graduate	0	Major	38
28-55	1	1.00-1.99	0	В	19						
56-83	6	2.00-2.99	10	С	4	General	0	Under-grad	44	Non-major	6
84-150	14	3.00-3.49	14	D	0						
Grad.	0	3.50-4.00	12	F	0	Electives	0	**** - Means th	ere are not	enough responses	
				Р	0			to be significan	t		
				I	0	Other	0				
				?	3						

Course-Section: PSYC 333 01			Term	ı - Fal	<mark>l 201</mark> :	1						Enro	llment:	50
Title: Laughter And Humor											Q	uestion	naires:	33
Instructor: Provine,Robert														
				Fre	quen	cies		In	structor	Course	Org	UMBC	Level	Sect
Questions	NR	NA	1	2	3	4	5	Mean	Rank	Mean	Mean	Mean	Mean	Mean
General														
1. Did you gain new insights, skills from this course	0	0	2	4	11	8	8	3.48	1415/1520	3.48	4.41	4.31	4.33	3.48
2. Did the instructor make clear the expected goals	0	0	3	8	5	12	5	3.24	1438/1520	3.24	4.33	4.27	4.26	3.24
3. Did the exam questions reflect the expected goals	0	0	2	9	5	10	7	3.33	1231/1291	3.33	4.31	4.33	4.32	3.33
4. Did other evaluations reflect the expected goals	1	13	4	2	6	2	5	3.11	1440/1483	3.11	4.24	4.23	4.25	3.11
5. Did assigned readings contribute to what you learned	2	0	0	2	4	10	15	4.23	641/1417	4.23	4.27	4.08	4.07	4.23
6. Did written assignments contribute to what you learned	1	11	7	6	2	1	5	2.57	1381/1405	2.57	4.12	4.12	4.13	2.57
7. Was the grading system clearly explained	2	0	0	2	6	1	22	4.39	594/1504	4.39	4.33	4.16	4.15	4.39
8. How many times was class cancelled	2	0	0	1	0	1	29	4.87	652/1519	4.87	4.71	4.70	4.69	4.87
9. How would you grade the overall teaching effectiveness	3	0	9	2	8	10	1	2.73	1466/1495	2.73	4.09	4.11	4.07	2.73
Lecture														
1. Were the instructor's lectures well prepared	3	0	1	1	9	11	8	3.80	1324/1459	3.80	4.50	4.47	4.47	3.80
2. Did the instructor seem interested in the subject	3	0	0	0	6	4	20	4.47	1224/1460	4.47	4.77	4.74	4.72	4.47
3. Was lecture material presented and explained clearly	3	0	1	4	8	7	10	3.70	1262/1455	3.70	4.39	4.32	4.31	3.70
4. Did the lectures contribute to what you learned	3	0	3	3	7	7	10	3.60	1286/1456	3.60	4.38	4.34	4.32	3.60
5. Did audiovisual techniques enhance your understanding	4	0	2	2	7	10	8	3.69	976/1316	3.69	4.14	4.03	4.08	3.69
Discussion		-												
1. Did class discussions contribute to what you learned	17	0	2	1	5	4	4	3.44	1082/1243	3.44	4.15	4.17	4.16	3.44
2. Were all students actively encouraged to participate	17	0	0	4	3	4	5	3.63	1103/1241	3.63	4.28	4.33	4.34	3.63
3. Did the instructor encourage fair and open discussion	17	0	0	3	5	4	4	3.56	1124/1236	3.56	4.37	4.40	4.41	3.56

Course-Section:	PSYC 333 01			Term	- Fall	201	1						Enro	llment:	50
Title:	Laughter And Humor							,				Q	uestion	naires:	33
Instructor:	Provine,Robert														
					Fre	quene	cies		Ins	structor	Course	Org	UMBC	Level	Sect
	Questions	NR	NA	1	2	3	4	5	Mean	Rank	Mean	Mean	Mean	Mean	Mean
	Discussion														
4. Were special techniqu	les successful	17	12	0	0	2	1	1	3.75	****/889	****	4.01	4.02	4.02	****

Credits E	Earned	Cum. GP/	4	Expected	l Grades	Reasons		Туре		Majors	
00-27	1	0.00-0.99	1	А	7	Required for Majors	10	Graduate	0	Major	20
28-55	2	1.00-1.99	0	В	19						
56-83	3	2.00-2.99	6	С	5	General	6	Under-grad	33	Non-major	13
84-150	13	3.00-3.49	5	D	0						
Grad.	0	3.50-4.00	6	F	0	Electives	10	**** - Means th	ere are not	enough responses	
				Р	0			to be significan	t		
				I	0	Other	3				
				?	1						

Course-Section: P	SYC 335 01			Term	ı - Fal	<mark>l 201</mark> :	1						Enro	llment:	153
Title: P	hysiological Psychology											Q	uestion	naires:	47
Instructor: F	orsyth,Zoe War														
					Fre	quen	cies		Ins	structor	Course	Org	UMBC	Level	Sect
Q	uestions	NR	NA	1	2	3	4	5	Mean	Rank	Mean	Mean	Mean	Mean	Mean
	General														
1. Did you gain new insigh	ts,skills from this course	1	0	1	2	2	16	25	4.35	826/1520	4.49	4.41	4.31	4.33	4.35
2. Did the instructor make	clear the expected goals	1	0	2	0	5	16	23	4.26	884/1520	4.29	4.33	4.27	4.26	4.26
3. Did the exam questions	reflect the expected goals	1	0	1	1	4	16	24	4.33	764/1291	4.11	4.31	4.33	4.32	4.33
4. Did other evaluations re	flect the expected goals	1	10	3	3	6	10	14	3.81	1183/1483	4.00	4.24	4.23	4.25	3.81
5. Did assigned readings co	ontribute to what you learned	1	2	2	2	4	14	22	4.18	675/1417	4.45	4.27	4.08	4.07	4.18
6. Did written assignments	s contribute to what you learned	1	8	3	5	10	8	12	3.55	1172/1405	3.98	4.12	4.12	4.13	3.55
7. Was the grading system	clearly explained	3	0	0	1	2	9	32	4.64	301/1504	4.27	4.33	4.16	4.15	4.64
8. How many times was cla	ass cancelled	2	0	0	0	0	11	34	4.76	852/1519	4.86	4.71	4.70	4.69	4.76
9. How would you grade the	ne overall teaching effectiveness	9	0	1	2	5	19	11	3.97	930/1495	3.96	4.09	4.11	4.07	3.97
	Lecture														
1. Were the instructor's lea	ctures well prepared	3	0	0	0	3	7	34	4.70	552/1459	4.70	4.50	4.47	4.47	4.70
2. Did the instructor seem	interested in the subject	3	0	0	1	2	6	35	4.70	1001/1460	4.84	4.77	4.74	4.72	4.70
3. Was lecture material pre	esented and explained clearly	3	0	1	1	6	7	29	4.41	761/1455	4.44	4.39	4.32	4.31	4.41
4. Did the lectures contribu	ute to what you learned	3	0	3	0	3	10	28	4.36	832/1456	4.45	4.38	4.34	4.32	4.36
5. Did audiovisual techniqu	ues enhance your understanding	4	3	2	2	7	9	20	4.08	686/1316	4.44	4.14	4.03	4.08	4.08
D	iscussion														-
1. Did class discussions con	ntribute to what you learned	35	0	1	2	3	1	5	3.58	1028/1243	3.84	4.15	4.17	4.16	3.58
2. Were all students active	ly encouraged to participate	35	0	3	3	1	0	5	3.08	1199/1241	3.59	4.28	4.33	4.34	3.08
3. Did the instructor encou	rage fair and open discussion	35	0	2	2	3	1	4	3.25	1185/1236	3.74	4.37	4.40	4.41	3.25

Course-Section:	PSYC 335 01			Term	- Fall	201	L						Enro	llment:	153
Title:	Physiological Psychology											Q	uestion	naires:	47
Instructor:	Forsyth,Zoe War														
					Free	quene	cies		Ins	structor	Course	Org	UMBC	Level	Sect
	Questions	NR	NA	1	2	3	4	5	Mean	Rank	Mean	Mean	Mean	Mean	Mean
	Discussion														
4. Were special techniqu	es successful	35	6	2	0	0	1	3	3.50	****/889	4.10	4.01	4.02	4.02	****

Credits E	Earned	Cum. GP	Α	Expected	Grades	Reasons		Туре		Majors	
00-27	2	0.00-0.99	1	А	19	Required for Majors	31	Graduate	0	Major	32
28-55	7	1.00-1.99	1	В	17						
56-83	4	2.00-2.99	2	С	4	General	3	Under-grad	47	Non-major	15
84-150	15	3.00-3.49	10	D	0						
Grad.	0	3.50-4.00	16	F	0	Electives	2	**** - Means th	ere are not	enough responses	
				Р	0			to be significan	t		
				I	0	Other	1				
				?	6						

Course-Section:	PSYC 335 02			Term	ı - Fal	<mark>l 201</mark>	1						Enro	llment:	36
Title:	Physiological Psychology											Q	uestion	naires:	36
Instructor:	Lynch,Minda R														
					Fre	quen	cies		In	structor	Course	Org	UMBC	Level	Sect
	Questions	NR	NA	1	2	3	4	5	Mean	Rank	Mean	Mean	Mean	Mean	Mean
	General														
1. Did you gain new insi	ghts,skills from this course	4	0	0	2	1	4	25	4.63	452/1520	4.49	4.41	4.31	4.33	4.63
2. Did the instructor mal	ke clear the expected goals	5	0	1	1	4	6	19	4.32	822/1520	4.29	4.33	4.27	4.26	4.32
3. Did the exam question	ns reflect the expected goals	4	3	3	4	2	4	16	3.90	1037/1291	4.11	4.31	4.33	4.32	3.90
4. Did other evaluations	reflect the expected goals	4	0	2	1	4	7	18	4.19	874/1483	4.00	4.24	4.23	4.25	4.19
5. Did assigned readings	contribute to what you learned	5	0	1	0	0	5	25	4.71	194/1417	4.45	4.27	4.08	4.07	4.71
6. Did written assignmer	nts contribute to what you learned	6	0	1	1	3	5	20	4.40	506/1405	3.98	4.12	4.12	4.13	4.40
7. Was the grading system	em clearly explained	5	0	2	4	4	6	15	3.90	1101/1504	4.27	4.33	4.16	4.15	3.90
8. How many times was	class cancelled	5	0	0	0	0	1	30	4.97	237/1519	4.86	4.71	4.70	4.69	4.97
9. How would you grade	the overall teaching effectiveness	15	0	1	1	1	13	5	3.95	956/1495	3.96	4.09	4.11	4.07	3.95
	Lecture														
1. Were the instructor's	lectures well prepared	4	0	0	1	2	3	26	4.69	584/1459	4.70	4.50	4.47	4.47	4.69
2. Did the instructor see	m interested in the subject	4	0	0	0	0	1	31	4.97	218/1460	4.84	4.77	4.74	4.72	4.97
3. Was lecture material	presented and explained clearly	4	0	1	1	1	8	21	4.47	686/1455	4.44	4.39	4.32	4.31	4.47
4. Did the lectures contr	ibute to what you learned	4	0	1	2	1	3	25	4.53	651/1456	4.45	4.38	4.34	4.32	4.53
5. Did audiovisual techni	iques enhance your understanding	5	0	1	0	0	2	28	4.81	114/1316	4.44	4.14	4.03	4.08	4.81
	Discussion														
1. Did class discussions	contribute to what you learned	14	0	3	0	2	4	13	4.09	743/1243	3.84	4.15	4.17	4.16	4.09
2. Were all students acti	vely encouraged to participate	14	0	1	2	3	4	12	4.09	886/1241	3.59	4.28	4.33	4.34	4.09
3. Did the instructor enc	ourage fair and open discussion	14	0	1	2	1	5	13	4.23	842/1236	3.74	4.37	4.40	4.41	4.23
4. Were special techniqu	ies successful	14	12	1	0	1	3	5	4.10	424/889	4.10	4.01	4.02	4.02	4.10

Course-Section: PSYC 335 02			Term	- Fal	<mark>l 201</mark>	1						Enro	llment:	36
Title: Physiological Psychology											Q	uestion	naires:	36
Instructor: Lynch,Minda R														
				Fre	quen	cies		Ins	structor	Course	Org	UMBC	Level	Sect
Questions	NR	NA	1	2	3	4	5	Mean	Rank	Mean	Mean	Mean	Mean	Mean
Laboratory														
2. Were you provided with adequate background information	34	0	0	0	0	1	1	4.50	****/165	****	4.47	4.19	4.15	****
Seminar														
3. Did research projects contribute to what you learned	34	1	0	0	0	1	0	4.00	****/62	****	4.77	4.54	4.55	****
Field Work														
1. Did field experience contribute to what you learned	34	0	0	0	1	0	1	4.00	****/32	****	****	4.36	3.94	****
2. Did you clearly understand your evaluation criteria	34	0	0	0	0	0	2	5.00	****/31	****	****	4.15	3.82	****
3. Was the instructor available for consultation	34	1	0	0	0	0	1	5.00	****/23	****	****	4.48	4.77	****
4. To what degree could you discuss your evaluations	34	1	0	0	0	0	1	5.00	****/27	****	****	4.23	4.32	****
5. Did conferences help you carry out field activities	34	1	0	0	0	0	1	5.00	****/20	****	****	4.23	4.50	****
Self Paced														
1. Did self-paced system contribute to what you learned	34	0	0	0	0	1	1	4.50	****/24	****	3.73	4.17	3.90	****
2. Did study questions make clear the expected goal	34	0	0	0	0	0	2	5.00	****/15	****	3.74	4.17	4.60	****
3. Were your contacts with the instructor helpful	34	1	0	0	0	0	1	5.00	****/22	****	3.56	4.07	3.91	****

Course-Section:	PSYC 335 02			Term	- Fall	201	1						Enro	llment:	36
Title:	Physiological Psychology											Q	uestion	naires:	36
Instructor:	Lynch,Minda R														
					Fre	quen	cies		Ins	structor	Course	Org	UMBC	Level	Sect
	Questions	NR	NA	1	2	3	4	5	Mean	Rank	Mean	Mean	Mean	Mean	Mean
	Self Paced														
4. Was the feedback/tute	oring by proctors helpful	34	1	0	0	0	0	1	5.00	****/15	****	3.84	4.06	4.40	****

Credits E	arned	Cum. GP/	4	Expected	l Grades	Reasons		Туре		Majors	
00-27	1	0.00-0.99	0	А	7	Required for Majors	17	Graduate	0	Major	27
28-55	0	1.00-1.99	0	В	11						
56-83	3	2.00-2.99	1	С	4	General	2	Under-grad	36	Non-major	9
84-150	5	3.00-3.49	2	D	1						
Grad.	0	3.50-4.00	4	F	0	Electives	3	**** - Means th	ere are not	enough responses	
				Р	0			to be significan	t		
				Ι	0	Other	0				
				?	11						

Course-Section: PSYC 340 01			Term	- Fal	<mark>l 201</mark> :	1						Enro	lment:	65
Title: Social Psychology											Q	uestion	naires:	45
Instructor: Blass,Thomas														
				Fre	quen	cies		Ins	structor	Course	Org	UMBC	Level	Sect
Questions	NR	NA	1	2	3	4	5	Mean	Rank	Mean	Mean	Mean	Mean	Mean
General														
1. Did you gain new insights, skills from this course	1	0	2	2	9	15	16	3.93	1188/1520	4.13	4.41	4.31	4.33	3.93
2. Did the instructor make clear the expected goals	1	0	2	3	14	15	10	3.64	1333/1520	4.09	4.33	4.27	4.26	3.64
3. Did the exam questions reflect the expected goals	2	0	1	5	9	14	14	3.81	1073/1291	4.22	4.31	4.33	4.32	3.81
4. Did other evaluations reflect the expected goals	2	9	1	2	9	11	11	3.85	1153/1483	3.88	4.24	4.23	4.25	3.85
5. Did assigned readings contribute to what you learned	2	0	2	3	8	14	16	3.91	932/1417	4.31	4.27	4.08	4.07	3.91
6. Did written assignments contribute to what you learned	2	32	0	0	4	3	4	4.00	****/1405	4.23	4.12	4.12	4.13	****
7. Was the grading system clearly explained	2	0	0	1	7	18	17	4.19	825/1504	4.40	4.33	4.16	4.15	4.19
8. How many times was class cancelled	2	0	0	0	0	0	43	5.00	1/1519	4.69	4.71	4.70	4.69	5.00
9. How would you grade the overall teaching effectiveness	9	1	3	2	12	14	4	3.40	1321/1495	3.65	4.09	4.11	4.07	3.40
Lecture														
1. Were the instructor's lectures well prepared	3	0	1	0	11	14	16	4.05	1214/1459	4.36	4.50	4.47	4.47	4.05
2. Did the instructor seem interested in the subject	4	0	0	1	4	9	27	4.51	1187/1460	4.60	4.77	4.74	4.72	4.51
3. Was lecture material presented and explained clearly	4	0	1	6	14	10	10	3.54	1310/1455	4.00	4.39	4.32	4.31	3.54
4. Did the lectures contribute to what you learned	4	0	2	3	6	12	18	4.00	1094/1456	4.14	4.38	4.34	4.32	4.00
5. Did audiovisual techniques enhance your understanding	4	7	1	2	2	10	19	4.29	498/1316	4.16	4.14	4.03	4.08	4.29
Discussion														-
1. Did class discussions contribute to what you learned	20	0	4	4	2	10	5	3.32	1119/1243	3.72	4.15	4.17	4.16	3.32
2. Were all students actively encouraged to participate	20	0	5	4	7	4	5	3.00	1206/1241	3.47	4.28	4.33	4.34	3.00
3. Did the instructor encourage fair and open discussion	20	0	2	4	9	4	6	3.32	1175/1236	3.81	4.37	4.40	4.41	3.32

Course-Section:	PSYC 340 01			Term	- Fal	<mark>l 201</mark> :	L						Enro	llment:	65
Title:	Social Psychology											Q	uestion	naires:	45
Instructor:	Blass,Thomas														
					Fre	quen	cies		Ins	structor	Course	Org	UMBC	Level	Sect
	Questions	NR	NA	1	2	3	4	5	Mean	Rank	Mean	Mean	Mean	Mean	Mean
	Discussion														
4. Were special technique	les successful	20	19	1	1	1	1	2	3.33	****/889	2.92	4.01	4.02	4.02	****

Credits E	Earned	Cum. GP	Α	Expected	d Grades	Reasons		Туре		Majors	
00-27	1	0.00-0.99	2	А	10	Required for Majors	26	Graduate	0	Major	29
28-55	3	1.00-1.99	0	В	13						
56-83	5	2.00-2.99	2	С	11	General	4	Under-grad	45	Non-major	16
84-150	10	3.00-3.49	15	D	1						
Grad.	0	3.50-4.00	7	F	0	Electives	5	**** - Means th	ere are not	enough responses	
				Р	0			to be significan	ıt		
				I	0	Other	3				
				?	8						

Course-Section:	PSYC 340 02			Term	ı - Fal	<mark>l 201</mark> :	1						Enro	llment:	61
Title:	Social Psychology							9				Q	uestion	naires:	48
Instructor:	Sto. Domingo,Ma														
					Fre	quen	cies		In	structor	Course	Org	UMBC	Level	Sect
	Questions	NR	NA	1	2	3	4	5	Mean	Rank	Mean	Mean	Mean	Mean	Mean
	General														
1. Did you gain new insig	ghts,skills from this course	0	0	2	2	9	17	18	3.98	1148/1520	4.13	4.41	4.31	4.33	3.98
2. Did the instructor mak	e clear the expected goals	1	0	1	3	11	9	23	4.06	1047/1520	4.09	4.33	4.27	4.26	4.06
3. Did the exam question	ns reflect the expected goals	0	0	0	2	8	9	29	4.35	739/1291	4.22	4.31	4.33	4.32	4.35
4. Did other evaluations	reflect the expected goals	0	33	1	1	4	2	7	3.87	1147/1483	3.88	4.24	4.23	4.25	3.87
5. Did assigned readings	contribute to what you learned	2	1	1	1	3	9	31	4.51	354/1417	4.31	4.27	4.08	4.07	4.51
6. Did written assignmen	ts contribute to what you learned	1	37	1	1	3	2	3	3.50	****/1405	4.23	4.12	4.12	4.13	****
7. Was the grading syste	m clearly explained	2	1	0	0	6	15	24	4.40	569/1504	4.40	4.33	4.16	4.15	4.40
8. How many times was	class cancelled	2	0	1	0	0	32	13	4.22	1342/1519	4.69	4.71	4.70	4.69	4.22
9. How would you grade	the overall teaching effectiveness	5	1	1	8	14	16	3	3.29	1365/1495	3.65	4.09	4.11	4.07	3.29
	Lecture														
1. Were the instructor's l	ectures well prepared	1	0	0	0	6	11	30	4.51	820/1459	4.36	4.50	4.47	4.47	4.51
2. Did the instructor seer	n interested in the subject	1	0	0	1	4	13	29	4.49	1209/1460	4.60	4.77	4.74	4.72	4.49
3. Was lecture material p	presented and explained clearly	1	0	2	3	10	15	17	3.89	1167/1455	4.00	4.39	4.32	4.31	3.89
4. Did the lectures contri	bute to what you learned	1	0	5	6	2	14	20	3.81	1217/1456	4.14	4.38	4.34	4.32	3.81
5. Did audiovisual technic	ques enhance your understanding	1	0	3	1	10	8	25	4.09	680/1316	4.16	4.14	4.03	4.08	4.09
	Discussion														
1. Did class discussions c	contribute to what you learned	17	0	3	2	4	9	13	3.87	865/1243	3.72	4.15	4.17	4.16	3.87
2. Were all students activ	vely encouraged to participate	17	0	1	1	5	8	16	4.19	814/1241	3.47	4.28	4.33	4.34	4.19
3. Did the instructor enco	ourage fair and open discussion	17	0	0	0	2	9	20	4.58	581/1236	3.81	4.37	4.40	4.41	4.58

Course-Section:	PSYC 340 02			Term	- Fall	l 201:	L						Enro	llment:	61
Title:	Social Psychology											Q	uestion	naires:	<mark>48</mark>
Instructor:	Sto. Domingo,Ma														
					Fre	quen	cies		Ins	tructor	Course	Org	UMBC	Level	Sect
	Questions	NR	NA	1	2	3	4	5	Mean	Rank	Mean	Mean	Mean	Mean	Mean
	Discussion														
4. Were special technique	les successful	17	11	1	4	6	2	7	3.50	709/889	2.92	4.01	4.02	4.02	3.50

Credits E	Earned	Cum. GP	Α	Expected	l Grades	Reasons		Туре		Majors	
00-27	1	0.00-0.99	0	А	15	Required for Majors	26	Graduate	0	Major	39
28-55	2	1.00-1.99	2	В	25						
56-83	6	2.00-2.99	8	С	3	General	5	Under-grad	48	Non-major	9
84-150	14	3.00-3.49	12	D	0						
Grad.	0	3.50-4.00	8	F	0	Electives	8	**** - Means th	ere are not	enough responses	
				Р	0			to be significan	t		
				I	0	Other	3				
				?	5						

Course-Section:	PSYC 340 03			Term	ı - Fal	<mark>l 201</mark>	1						Enro	llment:	34
Title:	Social Psychology											Q	uestion	naires:	33
Instructor:	Resta,S P														
					Fre	quen	cies		In	structor	Course	Org	UMBC	Level	Sect
	Questions	NR	NA	1	2	3	4	5	Mean	Rank	Mean	Mean	Mean	Mean	Mean
	General														
1. Did you gain new insi	ghts,skills from this course	4	0	0	1	2	8	18	4.48	636/1520	4.13	4.41	4.31	4.33	4.48
2. Did the instructor ma	ke clear the expected goals	5	0	0	0	3	6	19	4.57	485/1520	4.09	4.33	4.27	4.26	4.57
3. Did the exam question	ns reflect the expected goals	4	0	0	1	2	8	18	4.48	576/1291	4.22	4.31	4.33	4.32	4.48
4. Did other evaluations	reflect the expected goals	4	2	1	2	7	5	12	3.93	1101/1483	3.88	4.24	4.23	4.25	3.93
5. Did assigned readings	s contribute to what you learned	5	0	0	0	5	4	19	4.50	362/1417	4.31	4.27	4.08	4.07	4.50
6. Did written assignmen	nts contribute to what you learned	5	2	1	0	5	6	14	4.23	677/1405	4.23	4.12	4.12	4.13	4.23
7. Was the grading syste	em clearly explained	5	0	0	1	2	4	21	4.61	331/1504	4.40	4.33	4.16	4.15	4.61
8. How many times was	class cancelled	6	1	0	0	0	4	22	4.85	713/1519	4.69	4.71	4.70	4.69	4.85
9. How would you grade	e the overall teaching effectiveness	11	0	0	0	4	8	10	4.27	638/1495	3.65	4.09	4.11	4.07	4.27
	Lecture														
1. Were the instructor's	lectures well prepared	5	0	0	0	4	5	19	4.54	796/1459	4.36	4.50	4.47	4.47	4.54
2. Did the instructor see	m interested in the subject	5	0	0	0	1	4	23	4.79	845/1460	4.60	4.77	4.74	4.72	4.79
3. Was lecture material	presented and explained clearly	5	0	0	0	2	8	18	4.57	558/1455	4.00	4.39	4.32	4.31	4.57
4. Did the lectures contr	ibute to what you learned	5	0	0	0	3	5	20	4.61	579/1456	4.14	4.38	4.34	4.32	4.61
5. Did audiovisual techn	iques enhance your understanding	5	0	2	1	3	8	14	4.11	668/1316	4.16	4.14	4.03	4.08	4.11
	Discussion														
1. Did class discussions	contribute to what you learned	9	0	2	0	6	5	11	3.96	807/1243	3.72	4.15	4.17	4.16	3.96
2. Were all students acti	ively encouraged to participate	9	0	4	3	7	4	6	3.21	1187/1241	3.47	4.28	4.33	4.34	3.21
3. Did the instructor end	courage fair and open discussion	9	0	4	2	5	3	10	3.54	1130/1236	3.81	4.37	4.40	4.41	3.54
4. Were special techniqu	ues successful	9	15	5	1	0	1	2	2.33	884/889	2.92	4.01	4.02	4.02	2.33

Course-Section:	PSYC 340 03			Term	ı - Fal	<mark>l 201</mark>	1						Enro	llment:	34
Title:	Social Psychology											Q	uestion	naires:	33
Instructor:	Resta,S P														
					Fre	quen	cies		In	structor	Course	Org	UMBC	Level	Sect
	Questions	NR	NA	1	2	3	4	5	Mean	Rank	Mean	Mean	Mean	Mean	Mean
	Laboratory														
1. Did the lab increase u	nderstanding of the material	26	3	0	0	1	2	1	4.00	****/164	****	4.26	4.15	4.12	****
2. Were you provided wi	ith adequate background information	27	0	0	0	3	1	2	3.83	****/165	****	4.47	4.19	4.15	****
3. Were necessary mate	rials available for lab activities	27	2	1	0	1	1	1	3.25	****/160	****	4.60	4.45	4.47	****
4. Did the lab instructor	provide assistance	27	2	1	0	1	1	1	3.25	****/158	****	4.43	4.36	4.31	****
5. Were requirements fo	r lab reports clearly specified	27	3	0	0	2	0	1	3.67	****/150	****	4.33	4.05	3.98	****
	Seminar														
1. Were assigned topics	relevant to the announced theme	27	1	0	1	1	1	2	3.80	****/67	****	4.80	4.60	4.75	****
2. Was the instructor av	ailable for individual attention	27	2	0	0	1	2	1	4.00	****/66	****	4.19	4.55	4.35	****
3. Did research projects	contribute to what you learned	27	2	0	0	1	2	1	4.00	****/62	****	4.77	4.54	4.55	****
4. Did presentations con	tribute to what you learned	27	2	0	0	1	2	1	4.00	****/68	****	4.64	4.59	4.63	****
5. Were criteria for grad	ing made clear	27	3	0	0	1	1	1	4.00	****/66	****	4.03	4.20	4.14	****
	Field Work														
1. Did field experience c	ontribute to what you learned	27	0	0	0	1	2	3	4.33	****/32	****	****	4.36	3.94	****
2. Did you clearly under	stand your evaluation criteria	28	0	0	0	1	1	3	4.40	****/31	****	****	4.15	3.82	****
3. Was the instructor ava	ailable for consultation	27	2	0	0	1	1	2	4.25	****/23	****	****	4.48	4.77	****
4. To what degree could	you discuss your evaluations	27	1	0	0	2	1	2	4.00	****/27	****	****	4.23	4.32	****
5. Did conferences help	you carry out field activities	27	3	0	1	1	0	1	3.33	****/20	****	****	4.23	4.50	****
	Self Paced														
1. Did self-paced system	o contribute to what you learned	27	0	0	0	1	2	3	4.33	****/24	****	3.73	4.17	3.90	****
2. Did study questions m	nake clear the expected goal	27	1	0	0	1	1	3	4.40	****/15	****	3.74	4.17	4.60	****
3. Were your contacts w	ith the instructor helpful	27	3	0	0	1	1	1	4.00	****/22	****	3.56	4.07	3.91	****

Course-Section:	PSYC 340 03			Term	- Fall	l 201	1						Enro	llment:	34
Title:	Social Psychology							2				Q	uestion	naires:	33
Instructor:	Resta,S P														
					Fre	quen	cies		In	structor	Course	Org	UMBC	Level	Sect
	Questions		NA	1	2	3	4	5	Mean	Rank	Mean	Mean	Mean	Mean	Mean
	Self Paced														
4. Was the feedback/tute	oring by proctors helpful	27	3	0	0	2	0	1	3.67	****/15	****	3.84	4.06	4.40	****
5. Were there enough pr	roctors for all the students	27	4	0	0	1	0	1	4.00	****/12	****	3.95	4.16	4.70	****

Credits E	arned	Cum. GP/	4	Expected	l Grades	Reasons		Туре		Majors	
00-27	1	0.00-0.99	0	А	10	Required for Majors	11	Graduate	0	Major	14
28-55	0	1.00-1.99	0	В	9						
56-83	2	2.00-2.99	1	С	2	General	3	Under-grad	33	Non-major	19
84-150	5	3.00-3.49	7	D	0						
Grad.	0	3.50-4.00	4	F	0	Electives	6	**** - Means th	ere are not	enough responses	
				Р	0			to be significan	t		
				I	0	Other	2				
				?	11						

Questions NR NR NA 1 2 3 4 5 Mean Rank Mean Main Main	Course-Section:	PSYC 342 01			Term	ı - Fal	<mark>l 201</mark> :	1						Enro	llment:	80
Image: Im	Title:	Psych Of Aggression											Q	uestion	naires:	42
Questions NR NR NA 1 2 3 4 5 Mean Rank Mean Main Main	Instructor:	Schultz,David A														
General 1. Did you gain new insights,skills from this course 3 0 0 1 2 11 25 4.54 568/1520 4.54 4.41 4.31 4.33 4. 2. Did the instructor make clear the expected goals 3 0 0 2 1 12 24 4.49 611/1520 4.49 4.33 4.27 4.26 4. 3. Did the exam questions reflect the expected goals 3 0 0 2 5 8 24 4.38 713/1291 4.38 4.31 4.33 4.22 4.26 4.23 4.25 4. 5. Did assigned readings contribute to what you learned 4 0 0 1 2 9 26 4.58 306/1417 4.58 4.27 4.08 4.07 4. 6. Did written assignments contribute to what you learned 4 1 2 4 7 23 4.32 669/1504 4.32 4.33 4.16 4.15 4. 8. How many times was class						Fre	quen	cies		Ins	structor	Course	Org	UMBC	Level	Sect
1. Did you gain new insights,skills from this course 3 0 0 1 2 11 25 4.54 568/1520 4.54 4.41 4.31 4.33 4.3 2. Did the instructor make clear the expected goals 3 0 0 2 1 12 24 4.49 611/1520 4.49 4.33 4.27 4.26 4. 3. Did the exam questions reflect the expected goals 3 0 0 2 5 8 24 4.38 713/1291 4.38 4.31 4.33 4.32 4. 4. Did other evaluations reflect the expected goals 3 2 0 1 10 9 17 4.14 927/1483 4.14 4.24 4.23 4.25 4. 5. Did assigned readings contribute to what you learned 4 0 0 1 2 9 26 4.58 306/1417 4.58 4.27 4.08 4.07 4. 6. Did written assignments contribute to what you learned 4 0 0 1 0 4 33 4.82 773/1519 4.82 4.71 <th></th> <th>Questions</th> <th>NR</th> <th>NA</th> <th>1</th> <th>2</th> <th>3</th> <th>4</th> <th>5</th> <th>Mean</th> <th>Rank</th> <th>Mean</th> <th>Mean</th> <th>Mean</th> <th>Mean</th> <th>Mean</th>		Questions	NR	NA	1	2	3	4	5	Mean	Rank	Mean	Mean	Mean	Mean	Mean
2. Did the instructor make clear the expected goals 3 0 0 2 1 12 24 4.49 611/1520 4.49 4.33 4.27 4.26 4. 3. Did the exam questions reflect the expected goals 3 0 0 2 5 8 24 4.38 713/1291 4.38 4.31 4.33 4.32 4. 4. Did other evaluations reflect the expected goals 3 2 0 1 10 9 17 4.14 927/1483 4.14 4.24 4.23 4.25 4. 5. Did assigned readings contribute to what you learned 4 0 0 1 2 9 26 4.58 306/1417 4.58 4.27 4.08 4.07 4. 6. Did written assignments contribute to what you learned 4 1 2 3 8 9 15 3.86 993/150 3.86 4.12 4.12 4.13 3. 7. Was the grading system clearly explained 5 0 1 2 4 7 23 4.32 650/1495 4.26 4.09		General														
3. Did the exam questions reflect the expected goals 3 0 0 2 5 8 24 4.38 713/1291 4.38 4.31 4.33 4.32 4. 4. Did other evaluations reflect the expected goals 3 2 0 1 10 9 17 4.14 927/1483 4.14 4.24 4.23 4.25 4. 5. Did assigned readings contribute to what you learned 4 0 0 1 2 9 26 4.58 306/1417 4.58 4.27 4.08 4.07 4. 6. Did written assignments contribute to what you learned 4 1 2 3 8 9 15 3.86 993/1405 3.86 4.12 4.12 4.13 3. 7. Was the grading system clearly explained 5 0 1 2 4 7 23 4.32 669/1504 4.32 4.33 4.66 4.11 4.0 0 0 5 15 14 4.26 650/1495 4.26 4.00 4.32 4.33 4.11 4.07 4. 9	1. Did you gain new insi	ghts,skills from this course	3	0	0	1	2	11	25	4.54	568/1520	4.54	4.41	4.31	4.33	4.54
4. Did other evaluations reflect the expected goals 3 2 0 1 10 9 17 4.14 927/1483 4.14 4.24 4.23 4.25 4. 5. Did assigned readings contribute to what you learned 4 0 0 1 2 9 26 4.58 306/1417 4.58 4.27 4.08 4.07 4. 6. Did written assignments contribute to what you learned 4 1 2 3 8 9 15 3.86 993/1405 3.86 4.12 4.12 4.13 3. 7. Was the grading system clearly explained 5 0 1 2 4 7 23 4.32 669/1504 4.32 4.33 4.16 4.15 4. 8. How many times was class cancelled 4 0 0 1 0 4 33 4.82 773/1519 4.82 4.71 4.70 4.69 4. 9. How would you grade the overall teaching effectiveness 8 0 0 2 7 29 4.71 981/1460 4.71 4.77 4.74 4. <td>2. Did the instructor ma</td> <td>ke clear the expected goals</td> <td>3</td> <td>0</td> <td>0</td> <td>2</td> <td>1</td> <td>12</td> <td>24</td> <td>4.49</td> <td>611/1520</td> <td>4.49</td> <td>4.33</td> <td>4.27</td> <td>4.26</td> <td>4.49</td>	2. Did the instructor ma	ke clear the expected goals	3	0	0	2	1	12	24	4.49	611/1520	4.49	4.33	4.27	4.26	4.49
5. Did assigned readings contribute to what you learned 4 0 0 1 2 9 26 4.58 306/1417 4.58 4.27 4.08 4.07 4. 6. Did written assignments contribute to what you learned 4 1 2 3 8 9 15 3.86 993/1405 3.86 4.12 4.12 4.13 3. 7. Was the grading system clearly explained 5 0 1 2 4 7 23 4.32 669/1504 4.32 4.33 4.16 4.15 4. 8. How many times was class cancelled 4 0 0 1 0 4 33 4.82 773/1519 4.82 4.71 4.70 4.69 4. 9. How would you grade the overall teaching effectiveness 8 0 0 5 15 14 4.26 650/1495 4.26 4.09 4.11 4.07 4. 2. Did the instructor's lectures well prepared 4 0 0 2 7 29 4.71 981/1460 4.71 4.77 4.74 4.2	3. Did the exam question	ns reflect the expected goals	3	0	0	2	5	8	24	4.38	713/1291	4.38	4.31	4.33	4.32	4.38
6. Did written assignments contribute to what you learned 4 1 2 3 8 9 15 3.86 993/1405 3.86 4.12 4.12 4.13 3. 7. Was the grading system clearly explained 5 0 1 2 4 7 23 4.32 669/1504 4.32 4.33 4.16 4.15 4. 8. How many times was class cancelled 4 0 0 1 0 4 33 4.82 773/1519 4.82 4.71 4.70 4.69 4. 9. How would you grade the overall teaching effectiveness 8 0 0 5 15 14 4.26 650/1495 4.26 4.09 4.11 4.07 4. 1. Were the instructor's lectures well prepared 4 0 0 2 2 8 26 4.53 808/1459 4.53 4.50 4.47 4.47 4.47 4. 2. Did the instructor's lectures well prepared 4 0 0 2 2 13 21 4.39 772/1455 4.39 4.39 4.32 <t< td=""><td>4. Did other evaluations</td><td>reflect the expected goals</td><td>3</td><td>2</td><td>0</td><td>1</td><td>10</td><td>9</td><td>17</td><td>4.14</td><td>927/1483</td><td>4.14</td><td>4.24</td><td>4.23</td><td>4.25</td><td>4.14</td></t<>	4. Did other evaluations	reflect the expected goals	3	2	0	1	10	9	17	4.14	927/1483	4.14	4.24	4.23	4.25	4.14
7. Was the grading system clearly explained 5 0 1 2 4 7 23 4.32 669/1504 4.32 4.33 4.16 4.15 4. 8. How many times was class cancelled 4 0 0 1 0 4 33 4.82 773/1519 4.82 4.71 4.70 4.69 4. 9. How would you grade the overall teaching effectiveness 8 0 0 0 5 15 14 4.26 650/1495 4.26 4.09 4.11 4.07 4.69 4. 9. How would you grade the overall teaching effectiveness 8 0 0 0 5 15 14 4.26 650/1495 4.26 4.09 4.11 4.07 4. 1. Were the instructor's lectures well prepared 4 0 0 2 2 8 26 4.53 808/1459 4.53 4.50 4.47 4.47 4. 2. Did the instructor's lectures well prepared 4 0 0 2 2 13 21 4.39 772/1455 4.39 4.32	5. Did assigned readings	s contribute to what you learned	4	0	0	1	2	9	26	4.58	306/1417	4.58	4.27	4.08	4.07	4.58
8. How many times was class cancelled 4 0 0 1 0 4 33 4.82 773/1519 4.82 4.71 4.70 4.69 4. 9. How would you grade the overall teaching effectiveness 8 0 0 0 5 15 14 4.26 650/1495 4.26 4.09 4.11 4.07 4. 9. How would you grade the overall teaching effectiveness 8 0 0 0 5 15 14 4.26 650/1495 4.26 4.09 4.11 4.07 4. 1. Were the instructor's lectures well prepared 4 0 0 2 2 8 26 4.53 808/1459 4.53 4.50 4.47 4.47 4. 2. Did the instructor seem interested in the subject 4 0 0 2 7 29 4.71 981/1460 4.71 4.74 4.72 4. 3. Was lecture material presented and explained clearly 4 0 0 2 2 10 24 4.47 714/1456 4.47 4.38 4.34 4.32 <td< td=""><td>6. Did written assignme</td><td>nts contribute to what you learned</td><td>4</td><td>1</td><td>2</td><td>3</td><td>8</td><td>9</td><td>15</td><td>3.86</td><td>993/1405</td><td>3.86</td><td>4.12</td><td>4.12</td><td>4.13</td><td>3.86</td></td<>	6. Did written assignme	nts contribute to what you learned	4	1	2	3	8	9	15	3.86	993/1405	3.86	4.12	4.12	4.13	3.86
9. How would you grade the overall teaching effectiveness 8 0 0 5 15 14 4.26 650/1495 4.26 4.09 4.11 4.07 4. 9. How would you grade the overall teaching effectiveness 8 0 0 0 5 15 14 4.26 650/1495 4.26 4.09 4.11 4.07 4. 1. Were the instructor's lectures well prepared 4 0 0 2 2 8 26 4.53 808/1459 4.53 4.50 4.47 4.47 4. 2. Did the instructor's lectures well prepared 4 0 0 2 7 29 4.71 981/1460 4.71 4.77 4.74 4.72 4. 3. Was lecture material presented and explained clearly 4 0 0 2 2 10 24 4.47 714/1456 4.47 4.38 4.32 4.31 4. 4. Did the lectures contribute to what you learned 4 0 0 2 2 10 24 4.47 714/1456 4.47 4.38 4.32 4.33 <td>7. Was the grading system</td> <td>em clearly explained</td> <td>5</td> <td>0</td> <td>1</td> <td>2</td> <td>4</td> <td>7</td> <td>23</td> <td>4.32</td> <td>669/1504</td> <td>4.32</td> <td>4.33</td> <td>4.16</td> <td>4.15</td> <td>4.32</td>	7. Was the grading system	em clearly explained	5	0	1	2	4	7	23	4.32	669/1504	4.32	4.33	4.16	4.15	4.32
Lecture Image: Imag	8. How many times was	class cancelled	4	0	0	1	0	4	33	4.82	773/1519	4.82	4.71	4.70	4.69	4.82
1. Were the instructor's lectures well prepared 4 0 0 2 2 8 26 4.53 808/1459 4.53 4.50 4.47 4.47 4. 2. Did the instructor seem interested in the subject 4 0 0 2 7 29 4.71 981/1460 4.71 4.77 4.74 4.72 4. 3. Was lecture material presented and explained clearly 4 0 0 2 2 13 21 4.39 772/1455 4.39 4.39 4.32 4.31 4. 4. Did the lectures contribute to what you learned 4 0 0 2 2 10 24 4.47 714/1456 4.47 4.38 4.32 4.31 4. 5. Did audiovisual techniques enhance your understanding 4 0 1 1 3 3 30 4.58 256/1316 4.58 4.14 4.03 4.08 4.08 4.08 4.08 4.47 10.438 4.47 10.438 4.47 10.438 4.58 4.14 4.03 4.08 4.08 4.08 4.08	9. How would you grade	e the overall teaching effectiveness	8	0	0	0	5	15	14	4.26	650/1495	4.26	4.09	4.11	4.07	4.26
2. Did the instructor seem interested in the subject 4 0 0 2 7 29 4.71 981/1460 4.77 4.74 4.72 4. 3. Was lecture material presented and explained clearly 4 0 0 2 13 21 4.39 772/1455 4.39 4.47 4.47 4.47 4.47 4.47 4.47 4.47 4.47 4.47 4.49 4.49 4.03 4.08 4.08 4.08 4.08 4.08 4.08 4.08		Lecture														
3. Was lecture material presented and explained clearly 4 0 0 2 2 13 21 4.39 772/1455 4.39 4.39 4.32 4.31 4. 4. Did the lectures contribute to what you learned 4 0 0 2 2 10 24 4.47 714/1456 4.47 4.38 4.34 4.32 4.32 4.32 4.32 4.32 4.35 5. Did audiovisual techniques enhance your understanding 4 0 1 1 3 30 4.58 256/1316 4.47 4.14 4.03 4.08	1. Were the instructor's	lectures well prepared	4	0	0	2	2	8	26	4.53	808/1459	4.53	4.50	4.47	4.47	4.53
4. Did the lectures contribute to what you learned 4 0 0 2 2 10 24 4.47 714/1456 4.47 4.38 4.34 4.32 4. 5. Did audiovisual techniques enhance your understanding 4 0 1 1 3 30 4.58 256/1316 4.58 4.14 4.03 4.08 4.18 4.08 4.18 <td>2. Did the instructor see</td> <td>m interested in the subject</td> <td>4</td> <td>0</td> <td>0</td> <td>0</td> <td>2</td> <td>7</td> <td>29</td> <td>4.71</td> <td>981/1460</td> <td>4.71</td> <td>4.77</td> <td>4.74</td> <td>4.72</td> <td>4.71</td>	2. Did the instructor see	m interested in the subject	4	0	0	0	2	7	29	4.71	981/1460	4.71	4.77	4.74	4.72	4.71
5. Did audiovisual techniques enhance your understanding 4 0 1 1 3 30 4.58 256/1316 4.58 4.14 4.03 4.08 4. Discussion 1. Did class discussions contribute to what you learned 25 0 0 0 9 8 4.47 4.47 4.15 4.17 4.16 4.16 4.16	3. Was lecture material	presented and explained clearly	4	0	0	2	2	13	21	4.39	772/1455	4.39	4.39	4.32	4.31	4.39
Discussion 25 0 0 0 9 8 4.47 438/1243 4.47 4.15 4.17 4.16 4.16	4. Did the lectures contr	ibute to what you learned	4	0	0	2	2	10	24	4.47	714/1456	4.47	4.38	4.34	4.32	4.47
1. Did class discussions contribute to what you learned 25 0 0 0 9 8 4.47 438/1243 4.47 4.15 4.17 4.16 4.	5. Did audiovisual techn	iques enhance your understanding	4	0	1	1	3	3	30	4.58	256/1316	4.58	4.14	4.03	4.08	4.58
		Discussion					-		-							
	1. Did class discussions	contribute to what you learned	25	0	0	0	0	9	8	4.47	438/1243	4.47	4.15	4.17	4.16	4.47
2. Were all students actively encouraged to participate 25 0 1 0 0 7 9 4.35 700/1241 4.35 4.28 4.33 4.34 4.	2. Were all students acti	vely encouraged to participate	25	0	1	0	0	7	9	4.35	700/1241	4.35	4.28	4.33	4.34	4.35
3. Did the instructor encourage fair and open discussion 25 0 0 0 1 4 12 4.65 525/1236 4.65 4.37 4.40 4.41 4.	3. Did the instructor end	ourage fair and open discussion	25	0	0	0	1	4	12	4.65	525/1236	4.65	4.37	4.40	4.41	4.65

Course-Section:	PSYC 342 01			Term	- Fall	201	L						Enro	llment:	80
Title:	Psych Of Aggression											Q	uestion	naires:	42
Instructor:	Schultz,David A														
					Fre	quen	cies		Ins	structor	Course	Org	UMBC	Level	Sect
	Questions	NR	NA	1	2	3	4	5	Mean	Rank	Mean	Mean	Mean	Mean	Mear
	Discussion														
4. Were special techniqu	les successful	25	10	0	0	3	1	3	4.00	****/889	****	4.01	4.02	4.02	****

Credits E	Earned	Cum. GP	Α	Expected	l Grades	Reasons		Туре		Majors	
00-27	1	0.00-0.99	0	А	19	Required for Majors	28	Graduate	0	Major	31
28-55	2	1.00-1.99	0	В	14						
56-83	9	2.00-2.99	4	С	4	General	4	Under-grad	42	Non-major	11
84-150	11	3.00-3.49	13	D	0						
Grad.	0	3.50-4.00	14	F	0	Electives	4	**** - Means the	ere are not	enough responses	
				Р	0			to be significan	t		
				I	0	Other	0				
				?	4						

Course-Section: PSYC 345 01			Term	ı - Fal	l 201	1						Enro	llment:	60
Title: Intro Clinical Psych											Q	uestion	naires:	32
Instructor: Deluty,Robert H														
				Fre	quen	cies		In	structor	Course	Org	UMBC	Level	Sect
Questions	NR	NA	1	2	3	4	5	Mean	Rank	Mean	Mean	Mean	Mean	Mean
General														
1. Did you gain new insights, skills from this course	0	0	1	1	1	3	26	4.63	452/1520	4.63	4.41	4.31	4.33	4.63
2. Did the instructor make clear the expected goals	0	0	0	2	1	5	24	4.59	457/1520	4.59	4.33	4.27	4.26	4.59
3. Did the exam questions reflect the expected goals	1	0	1	1	1	7	21	4.48	576/1291	4.48	4.31	4.33	4.32	4.48
4. Did other evaluations reflect the expected goals	0	19	0	1	1	2	9	4.46	550/1483	4.46	4.24	4.23	4.25	4.46
5. Did assigned readings contribute to what you learned	0	0	0	2	2	10	18	4.38	502/1417	4.38	4.27	4.08	4.07	4.38
6. Did written assignments contribute to what you learned	0	21	0	2	1	1	7	4.18	725/1405	4.18	4.12	4.12	4.13	4.18
7. Was the grading system clearly explained	0	0	0	1	4	7	20	4.44	529/1504	4.44	4.33	4.16	4.15	4.44
8. How many times was class cancelled	0	0	0	0	0	12	20	4.63	1001/1519	4.63	4.71	4.70	4.69	4.63
9. How would you grade the overall teaching effectiveness	1	0	0	0	3	12	16	4.42	470/1495	4.42	4.09	4.11	4.07	4.42
Lecture														
1. Were the instructor's lectures well prepared	0	0	0	0	0	0	32	5.00	1/1459	5.00	4.50	4.47	4.47	5.00
2. Did the instructor seem interested in the subject	0	0	0	0	0	0	32	5.00	1/1460	5.00	4.77	4.74	4.72	5.00
3. Was lecture material presented and explained clearly	0	0	0	0	0	3	29	4.91	163/1455	4.91	4.39	4.32	4.31	4.91
4. Did the lectures contribute to what you learned	0	0	0	0	2	3	27	4.78	342/1456	4.78	4.38	4.34	4.32	4.78
5. Did audiovisual techniques enhance your understanding	0	7	3	4	2	3	13	3.76	919/1316	3.76	4.14	4.03	4.08	3.76
Discussion														
1. Did class discussions contribute to what you learned	1	0	2	1	4	7	17	4.16	692/1243	4.16	4.15	4.17	4.16	4.16
2. Were all students actively encouraged to participate	1	0	1	0	3	3	24	4.58	493/1241	4.58	4.28	4.33	4.34	4.58
3. Did the instructor encourage fair and open discussion	1	0	1	1	1	5	23	4.55	615/1236	4.55	4.37	4.40	4.41	4.55

Course-Section:	PSYC 345 01			Term	- Fall	l 201:	L						Enro	llment:	60
Title:	Intro Clinical Psych											Q	uestion	naires:	32
Instructor:	Deluty,Robert H														
					Fre	quene	cies		Ins	structor	Course	Org	UMBC	Level	Sect
	Questions	NR	NA	1	2	3	4	5	Mean	Rank	Mean	Mean	Mean	Mean	Mean
	Discussion														
4. Were special technique	les successful	1	28	0	0	0	2	1	4.33	****/889	****	4.01	4.02	4.02	****

Credits Ea	arned	Cum. GP/	4	Expected	l Grades	Reasons		Туре		Majors	
00-27	0	0.00-0.99	1	А	12	Required for Majors	24	Graduate	0	Major	27
28-55	0	1.00-1.99	0	В	13						
56-83	7	2.00-2.99	5	С	6	General	1	Under-grad	32	Non-major	5
84-150	9	3.00-3.49	6	D	0						
Grad.	0	3.50-4.00	7	F	0	Electives	4	**** - Means th	ere are not	enough responses	
				Р	0			to be significan	t		
				I	0	Other	0				
				?	1						

Course-Section:	PSYC 370 01			Term	- Fal	<mark>l 201</mark> :	1						Enro	llment:	98
Title:	Sensation And Perception											Q	uestion	naires:	58
Instructor:	Provine,Robert														
					Fre	quen	cies		In	structor	Course	Org	UMBC	Level	Sect
	Questions	NR	NA	1	2	3	4	5	Mean	Rank	Mean	Mean	Mean	Mean	Mean
	General														
1. Did you gain new insi	ghts,skills from this course	0	0	4	8	19	16	11	3.38	1447/1520	3.80	4.41	4.31	4.33	3.38
2. Did the instructor ma	ke clear the expected goals	1	0	10	9	21	14	3	2.84	1499/1520	3.49	4.33	4.27	4.26	2.84
3. Did the exam question	ns reflect the expected goals	0	0	6	11	18	17	6	3.10	1258/1291	3.53	4.31	4.33	4.32	3.10
4. Did other evaluations	reflect the expected goals	0	29	8	6	6	7	2	2.62	1473/1483	3.40	4.24	4.23	4.25	2.62
5. Did assigned readings	contribute to what you learned	1	4	8	8	15	9	13	3.21	1304/1417	3.69	4.27	4.08	4.07	3.21
6. Did written assignmen	nts contribute to what you learned	1	30	10	5	6	3	3	2.41	1388/1405	3.04	4.12	4.12	4.13	2.41
7. Was the grading system	em clearly explained	0	0	3	4	8	8	35	4.17	836/1504	4.38	4.33	4.16	4.15	4.17
8. How many times was	class cancelled	0	0	0	0	0	6	52	4.90	612/1519	4.59	4.71	4.70	4.69	4.90
9. How would you grade	the overall teaching effectiveness	8	1	12	9	22	5	1	2.47	1485/1495	3.07	4.09	4.11	4.07	2.47
	Lecture														
1. Were the instructor's	lectures well prepared	1	0	7	12	11	16	11	3.21	1421/1459	3.90	4.50	4.47	4.47	3.21
2. Did the instructor see	m interested in the subject	1	0	1	2	3	9	42	4.56	1150/1460	4.59	4.77	4.74	4.72	4.56
3. Was lecture material	presented and explained clearly	1	0	5	23	16	11	2	2.68	1438/1455	3.44	4.39	4.32	4.31	2.68
4. Did the lectures contr	ibute to what you learned	1	0	5	9	23	9	11	3.21	1379/1456	3.74	4.38	4.34	4.32	3.21
5. Did audiovisual techn	iques enhance your understanding	2	6	6	7	9	13	15	3.48	1066/1316	3.65	4.14	4.03	4.08	3.48
	Discussion														
1. Did class discussions	contribute to what you learned	26	0	9	7	6	6	4	2.66	1221/1243	3.08	4.15	4.17	4.16	2.66
2. Were all students acti	vely encouraged to participate	26	0	10	4	5	9	4	2.78	1217/1241	3.20	4.28	4.33	4.34	2.78
3. Did the instructor end	ourage fair and open discussion	26	0	10	7	7	4	4	2.53	1225/1236	3.15	4.37	4.40	4.41	2.53
4. Were special techniqu	ies successful	27	26	3	0	1	0	1	2.20	****/889	3.50	4.01	4.02	4.02	****

Course-Section: PSYC 370 01			Term	- Fal	<mark>l 201</mark> :	1						Enro	llment:	98
Title: Sensation And Perception							,				Q	uestion	naires:	58
Instructor: Provine,Robert														
				Fre	quen	cies		In	structor	Course	Org	UMBC	Level	Sect
Questions	NR	NA	1	2	3	4	5	Mean	Rank	Mean	Mean	Mean	Mean	Mean
Laboratory														
2. Were you provided with adequate background information	57	0	1	0	0	0	0	1.00	****/165	****	4.47	4.19	4.15	****
Field Work														
1. Did field experience contribute to what you learned	57	0	0	0	1	0	0	3.00	****/32	****	****	4.36	3.94	****
2. Did you clearly understand your evaluation criteria	57	0	0	0	1	0	0	3.00	****/31	****	****	4.15	3.82	****
Self Paced														
1. Did self-paced system contribute to what you learned	57	0	0	0	1	0	0	3.00	****/24	****	3.73	4.17	3.90	****
4. Was the feedback/tutoring by proctors helpful	57	0	1	0	0	0	0	1.00	****/15	****	3.84	4.06	4.40	****
5. Were there enough proctors for all the students	57	0	1	0	0	0	0	1.00	****/12	****	3.95	4.16	4.70	****

Credits E	arned	Cum. GP	Α	Expected	l Grades	Reasons		Туре		Majors	
00-27	1	0.00-0.99	2	А	12	Required for Majors	51	Graduate	0	Major	39
28-55	6	1.00-1.99	1	В	24						
56-83	7	2.00-2.99	11	С	14	General	1	Under-grad	58	Non-major	19
84-150	15	3.00-3.49	13	D	2						
Grad.	0	3.50-4.00	10	F	0	Electives	1	**** - Means the	ere are not	enough responses	
				Р	1			to be significan	t		
				I	0	Other	1				
				?	2						

Course-Section:	PSYC 370 02			Term	ı - Fal	l 201	1						Enro	llment:	37
Title:	Sensation And Perception											Q	uestion	naires:	22
Instructor:	Tarner,Nina L.														
					Fre	quen	cies		In	structor	Course	Org	UMBC	Level	Sect
	Questions	NR	NA	1	2	3	4	5	Mean	Rank	Mean	Mean	Mean	Mean	Mean
	General														
1. Did you gain new insi	ghts,skills from this course	0	0	0	2	3	5	12	4.23	954/1520	3.80	4.41	4.31	4.33	4.23
2. Did the instructor mal	ke clear the expected goals	0	0	1	1	4	4	12	4.14	997/1520	3.49	4.33	4.27	4.26	4.14
3. Did the exam question	ns reflect the expected goals	0	0	1	2	4	5	10	3.95	1003/1291	3.53	4.31	4.33	4.32	3.95
4. Did other evaluations	reflect the expected goals	0	6	1	0	3	3	9	4.19	874/1483	3.40	4.24	4.23	4.25	4.19
5. Did assigned readings	contribute to what you learned	0	0	0	2	4	4	12	4.18	675/1417	3.69	4.27	4.08	4.07	4.18
6. Did written assignmer	nts contribute to what you learned	0	7	1	2	4	2	6	3.67	1117/1405	3.04	4.12	4.12	4.13	3.67
7. Was the grading syste	em clearly explained	0	0	0	0	2	5	15	4.59	341/1504	4.38	4.33	4.16	4.15	4.59
8. How many times was	class cancelled	1	0	0	0	1	13	7	4.29	1293/1519	4.59	4.71	4.70	4.69	4.29
9. How would you grade	the overall teaching effectiveness	7	0	1	0	5	6	3	3.67	1203/1495	3.07	4.09	4.11	4.07	3.67
	Lecture														
1. Were the instructor's	lectures well prepared	0	0	0	0	2	5	15	4.59	724/1459	3.90	4.50	4.47	4.47	4.59
2. Did the instructor see	m interested in the subject	1	0	0	0	2	4	15	4.62	1108/1460	4.59	4.77	4.74	4.72	4.62
3. Was lecture material	presented and explained clearly	1	0	1	0	3	7	10	4.19	970/1455	3.44	4.39	4.32	4.31	4.19
4. Did the lectures contr	ibute to what you learned	0	0	1	2	1	4	14	4.27	927/1456	3.74	4.38	4.34	4.32	4.27
5. Did audiovisual techni	ques enhance your understanding	0	5	1	1	2	9	4	3.82	877/1316	3.65	4.14	4.03	4.08	3.82
	Discussion														
1. Did class discussions	contribute to what you learned	2	0	4	0	6	2	8	3.50	1060/1243	3.08	4.15	4.17	4.16	3.50
2. Were all students acti	vely encouraged to participate	1	0	1	4	4	5	7	3.62	1106/1241	3.20	4.28	4.33	4.34	3.62
3. Did the instructor enc	ourage fair and open discussion	1	0	3	1	4	3	10	3.76	1062/1236	3.15	4.37	4.40	4.41	3.76
4. Were special techniqu	ies successful	1	13	2	0	1	2	3	3.50	709/889	3.50	4.01	4.02	4.02	3.50

Course-Section: PSYC	370 02			Term	- Fall	201	L						Enro	llment:	37
Title: Sensa	tion And Perception											Q	uestion	naires:	22
Instructor: Tarne	r,Nina L.														
					Fre	quene	cies		Ins	structor	Course	Org	UMBC	Level	Sect
Quest	ions	NR	NA	1	2	3	4	5	Mean	Rank	Mean	Mean	Mean	Mean	Mean
Semi	nar														
1. Were assigned topics relevant	to the announced theme	21	0	0	0	0	0	1	5.00	****/67	****	4.80	4.60	4.75	****
2. Was the instructor available for	or individual attention	21	0	0	0	0	0	1	5.00	****/66	****	4.19	4.55	4.35	****
3. Did research projects contribu	te to what you learned	21	0	0	0	0	0	1	5.00	****/62	****	4.77	4.54	4.55	****
4. Did presentations contribute to	o what you learned	21	0	0	0	0	0	1	5.00	****/68	****	4.64	4.59	4.63	****
5. Were criteria for grading made	e clear	21	0	0	0	0	0	1	5.00	****/66	****	4.03	4.20	4.14	****

Credits E	arned	Cum. GP/	4	Expected	Grades	Reasons		Туре		Majors	
00-27	2	0.00-0.99	1	А	4	Required for Majors	15	Graduate	0	Major	16
28-55	0	1.00-1.99	0	В	8						
56-83	4	2.00-2.99	1	С	5	General	2	Under-grad	22	Non-major	6
84-150	0	3.00-3.49	2	D	0						
Grad.	0	3.50-4.00	3	F	0	Electives	2	**** - Means the	ere are not	enough responses	
				Р	0			to be significan	t		
				I	0	Other	0				
				?	3						

Course-Section:	PSYC 380 01			Term	ı - Fal	<mark>l 201</mark>	1						Enro	llment:	64
Title:	Personality											Q	uestion	naires:	50
Instructor:	Anderson,Robert														
					Fre	quen	cies		Ins	structor	Course	Org	UMBC	Level	Sect
	Questions	NR	NA	1	2	3	4	5	Mean	Rank	Mean	Mean	Mean	Mean	Mean
	General														
1. Did you gain new insi	ghts,skills from this course	1	0	0	2	2	13	32	4.53	568/1520	4.38	4.41	4.31	4.33	4.53
2. Did the instructor mal	ke clear the expected goals	1	0	0	3	6	14	26	4.29	865/1520	4.42	4.33	4.27	4.26	4.29
3. Did the exam question	ns reflect the expected goals	1	0	0	1	5	12	31	4.49	576/1291	4.58	4.31	4.33	4.32	4.49
4. Did other evaluations	reflect the expected goals	3	25	1	1	2	12	6	3.95	1067/1483	4.09	4.24	4.23	4.25	3.95
5. Did assigned readings	contribute to what you learned	1	0	1	2	8	15	23	4.16	692/1417	4.17	4.27	4.08	4.07	4.16
6. Did written assignmer	nts contribute to what you learned	2	21	5	2	3	8	9	3.52	1192/1405	3.77	4.12	4.12	4.13	3.52
7. Was the grading system	em clearly explained	2	0	1	4	12	15	16	3.85	1142/1504	4.20	4.33	4.16	4.15	3.85
8. How many times was	class cancelled	1	1	0	0	0	15	33	4.69	933/1519	4.79	4.71	4.70	4.69	4.69
9. How would you grade	the overall teaching effectiveness	8	0	0	0	2	19	21	4.45	417/1495	4.37	4.09	4.11	4.07	4.45
	Lecture														
1. Were the instructor's	lectures well prepared	2	0	0	0	1	17	30	4.60	712/1459	4.64	4.50	4.47	4.47	4.60
2. Did the instructor see	m interested in the subject	1	0	0	0	0	2	47	4.96	272/1460	4.91	4.77	4.74	4.72	4.96
3. Was lecture material	presented and explained clearly	2	0	0	1	5	20	22	4.31	865/1455	4.51	4.39	4.32	4.31	4.31
4. Did the lectures contr	ibute to what you learned	2	0	0	1	1	14	32	4.60	579/1456	4.65	4.38	4.34	4.32	4.60
5. Did audiovisual techni	iques enhance your understanding	3	19	3	0	9	11	5	3.54	1045/1316	3.59	4.14	4.03	4.08	3.54
	Discussion														
1. Did class discussions	contribute to what you learned	26	0	0	0	6	8	10	4.17	692/1243	4.17	4.15	4.17	4.16	4.17
2. Were all students acti	vely encouraged to participate	26	0	0	0	3	4	17	4.58	493/1241	4.25	4.28	4.33	4.34	4.58
3. Did the instructor enc	ourage fair and open discussion	26	0	0	0	2	5	17	4.63	544/1236	4.25	4.37	4.40	4.41	4.63

Course-Section:	PSYC 380 01			Term	- Fal	<mark>l 201</mark> :	L						Enro	llment:	64
Title:	Personality											Q	uestion	naires:	50
Instructor:	Anderson,Robert														
					Fre	quen	cies		Ins	structor	Course	Org	UMBC	Level	Sect
	Questions	NR	NA	1	2	3	4	5	Mean	Rank	Mean	Mean	Mean	Mean	Mean
	Discussion														
4. Were special technique	les successful	27	18	2	1	2	0	0	2.00	****/889	****	4.01	4.02	4.02	****

Credits E	Earned	Cum. GP	Α	Expected	l Grades	Reasons		Туре		Majors	
00-27	1	0.00-0.99	1	А	17	Required for Majors	25	Graduate	0	Major	25
28-55	2	1.00-1.99	1	В	21						
56-83	2	2.00-2.99	3	С	5	General	2	Under-grad	50	Non-major	25
84-150	13	3.00-3.49	7	D	0						
Grad.	0	3.50-4.00	17	F	0	Electives	11	**** - Means th	ere are not	enough responses	
				Р	0			to be significan	t		
				I	0	Other	3				
				?	6						

Course-Section:	PSYC 380 02			Term	- Fal	l 201	1						Enro	llment:	65
Title:	Personality											Q	uestion	naires:	43
Instructor:	Resta,S P														
					Fre	quen	cies		In	structor	Course	Org	UMBC	Level	Sect
	Questions	NR	NA	1	2	3	4	5	Mean	Rank	Mean	Mean	Mean	Mean	Mean
	General														
1. Did you gain new insi	ghts,skills from this course	3	0	2	1	6	8	23	4.23	954/1520	4.38	4.41	4.31	4.33	4.23
2. Did the instructor mal	ke clear the expected goals	3	0	0	0	6	6	28	4.55	513/1520	4.42	4.33	4.27	4.26	4.55
3. Did the exam question	ns reflect the expected goals	3	0	0	1	3	4	32	4.68	376/1291	4.58	4.31	4.33	4.32	4.68
4. Did other evaluations	reflect the expected goals	3	5	1	1	5	10	18	4.23	831/1483	4.09	4.24	4.23	4.25	4.23
5. Did assigned readings	Did assigned readings contribute to what you learned					6	5	23	4.18	675/1417	4.17	4.27	4.08	4.07	4.18
6. Did written assignmer	nts contribute to what you learned	3	3	2	3	7	5	20	4.03	833/1405	3.77	4.12	4.12	4.13	4.03
7. Was the grading system	em clearly explained	3	0	0	1	3	9	27	4.55	384/1504	4.20	4.33	4.16	4.15	4.55
8. How many times was	class cancelled	5	1	0	1	0	1	35	4.89	612/1519	4.79	4.71	4.70	4.69	4.89
9. How would you grade	the overall teaching effectiveness	15	0	0	0	4	12	12	4.29	627/1495	4.37	4.09	4.11	4.07	4.29
	Lecture														-
1. Were the instructor's	lectures well prepared	6	0	0	0	3	6	28	4.68	600/1459	4.64	4.50	4.47	4.47	4.68
2. Did the instructor see	m interested in the subject	6	0	0	0	1	3	33	4.86	648/1460	4.91	4.77	4.74	4.72	4.86
3. Was lecture material	presented and explained clearly	6	0	0	1	2	4	30	4.70	401/1455	4.51	4.39	4.32	4.31	4.70
4. Did the lectures contr	ibute to what you learned	6	0	1	0	1	5	30	4.70	453/1456	4.65	4.38	4.34	4.32	4.70
5. Did audiovisual techni	iques enhance your understanding	6	3	5	1	8	7	13	3.65	997/1316	3.59	4.14	4.03	4.08	3.65
	Discussion														
1. Did class discussions	contribute to what you learned	20	0	1	0	5	5	12	4.17	684/1243	4.17	4.15	4.17	4.16	4.17
2. Were all students acti	vely encouraged to participate	21	0	1	1	7	3	10	3.91	989/1241	4.25	4.28	4.33	4.34	3.91
3. Did the instructor enc	ourage fair and open discussion	20	0	2	1	6	3	11	3.87	1031/1236	4.25	4.37	4.40	4.41	3.87
4. Were special techniqu	ies successful	20	15	0	2	2	1	3	3.63	****/889	****	4.01	4.02	4.02	****

Course-Section: PSYC 380 02			Term	ı - Fal	l 201	1						Enro	llment:	65
Title: Personality											Q	uestion	naires:	43
Instructor: Resta,S P														
				Fre	quen	cies		Ins	structor	Course	Org	UMBC	Level	Sect
Questions	NR	NA	1	2	3	4	5	Mean	Rank	Mean	Mean	Mean	Mean	Mean
Laboratory														
1. Did the lab increase understanding of the material	41	1	0	0	1	0	0	3.00	****/164	****	4.26	4.15	4.12	****
2. Were you provided with adequate background information	42	0	0	1	0	0	0	2.00	****/165	****	4.47	4.19	4.15	****
3. Were necessary materials available for lab activities	41	1	0	1	0	0	0	2.00	****/160	****	4.60	4.45	4.47	****
4. Did the lab instructor provide assistance	41	1	0	0	1	0	0	3.00	****/158	****	4.43	4.36	4.31	****
5. Were requirements for lab reports clearly specified	41	1	1	0	0	0	0	1.00	****/150	****	4.33	4.05	3.98	****
Seminar														
1. Were assigned topics relevant to the announced theme	39	2	0	0	0	1	1	4.50	****/67	****	4.80	4.60	4.75	****
2. Was the instructor available for individual attention	39	2	0	0	1	0	1	4.00	****/66	****	4.19	4.55	4.35	****
3. Did research projects contribute to what you learned	39	3	0	1	0	0	0	2.00	****/62	****	4.77	4.54	4.55	****
4. Did presentations contribute to what you learned	39	1	0	1	1	0	1	3.33	****/68	****	4.64	4.59	4.63	****
5. Were criteria for grading made clear	39	2	0	0	1	1	0	3.50	****/66	****	4.03	4.20	4.14	****
Field Work														
1. Did field experience contribute to what you learned	42	0	0	0	1	0	0	3.00	****/32	****	****	4.36	3.94	****
2. Did you clearly understand your evaluation criteria	42	0	0	0	0	1	0	4.00	****/31	****	****	4.15	3.82	****
3. Was the instructor available for consultation	42	0	1	0	0	0	0	1.00	****/23	****	****	4.48	4.77	****
4. To what degree could you discuss your evaluations	41	1	0	1	0	0	0	2.00	****/27	****	****	4.23	4.32	****
5. Did conferences help you carry out field activities	41	1	0	0	0	1	0	4.00	****/20	****	****	4.23	4.50	****
Self Paced														
1. Did self-paced system contribute to what you learned	41	0	0	0	0	1	1	4.50	****/24	****	3.73	4.17	3.90	****
2. Did study questions make clear the expected goal	40	1	1	0	0	0	1	3.00	****/15	****	3.74	4.17	4.60	****
3. Were your contacts with the instructor helpful	40	1	0	0	0	1	1	4.50	****/22	****	3.56	4.07	3.91	****

Course-Section:	PSYC 380 02			Term	ı - Fal	l 201	L						Enro	llment:	65
Title:	Personality											Q	uestion	naires:	43
Instructor:	Resta,S P														
					Fre	quen	cies		Ins	structor	Course	Org	UMBC	Level	Sect
	Questions	NR	NA	1	2	3	4	5	Mean	Rank	Mean	Mean	Mean	Mean	Mean
	Self Paced														
4. Was the feedback/tute	oring by proctors helpful	41	1	0	0	1	0	0	3.00	****/15	****	3.84	4.06	4.40	****
5. Were there enough pr	roctors for all the students	40	2	1	0	0	0	0	1.00	****/12	****	3.95	4.16	4.70	****

Credits Ea	arned	Cum. GP	A	Expected	Grades	Reasons		Туре		Majors	
00-27	1	0.00-0.99	0	А	31	Required for Majors	20	Graduate	0	Major	9
28-55	1	1.00-1.99	0	В	5						
56-83	7	2.00-2.99	4	С	1	General	1	Under-grad	43	Non-major	34
84-150	7	3.00-3.49	11	D	0						
Grad.	0	3.50-4.00	6	F	0	Electives	7	**** - Means th	ere are not	enough responses	
				Р	0			to be significan	t		
				I	0	Other	3				
				?	6						

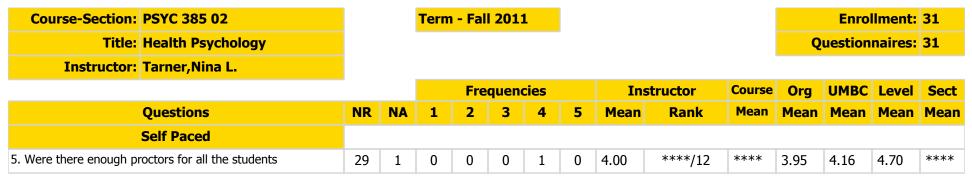
Course-Section: PSYC 385 01			Term	- Fal	<mark>l 201</mark> :	L						Enro	llment:	61
Title: Health Psychology											Q	uestion	naires:	42
Instructor: Beatty,Danielle														
				Fre	quen	cies		Ins	structor	Course	Org	UMBC	Level	Sect
Questions	NR	NA	1	2	3	4	5	Mean	Rank	Mean	Mean	Mean	Mean	Mean
General														
1. Did you gain new insights, skills from this course	0	0	4	7	8	14	9	3.40	1439/1520	3.98	4.41	4.31	4.33	3.40
2. Did the instructor make clear the expected goals	0	0	2	5	6	16	13	3.79	1258/1520	4.19	4.33	4.27	4.26	3.79
3. Did the exam questions reflect the expected goals	1	0	0	4	2	20	15	4.12	909/1291	4.31	4.31	4.33	4.32	4.12
4. Did other evaluations reflect the expected goals	0	3	5	3	8	18	5	3.38	1376/1483	3.87	4.24	4.23	4.25	3.38
5. Did assigned readings contribute to what you learned	0	0	2	0	5	16	19	4.19	667/1417	4.41	4.27	4.08	4.07	4.19
6. Did written assignments contribute to what you learned	0	27	1	2	4	6	2	3.40	1241/1405	3.97	4.12	4.12	4.13	3.40
7. Was the grading system clearly explained	0	0	0	6	9	17	10	3.74	1226/1504	4.28	4.33	4.16	4.15	3.74
8. How many times was class cancelled	0	0	0	0	1	5	36	4.83	733/1519	4.53	4.71	4.70	4.69	4.83
9. How would you grade the overall teaching effectiveness	5	1	5	9	19	3	0	2.56	1480/1495	3.31	4.09	4.11	4.07	2.56
Lecture														
1. Were the instructor's lectures well prepared	1	0	1	3	9	17	11	3.83	1316/1459	4.37	4.50	4.47	4.47	3.83
2. Did the instructor seem interested in the subject	1	0	0	1	5	19	16	4.22	1353/1460	4.52	4.77	4.74	4.72	4.22
3. Was lecture material presented and explained clearly	1	0	2	8	9	16	6	3.39	1347/1455	4.13	4.39	4.32	4.31	3.39
4. Did the lectures contribute to what you learned	1	1	10	4	9	11	6	2.98	1406/1456	3.90	4.38	4.34	4.32	2.98
5. Did audiovisual techniques enhance your understanding	1	1	7	7	12	8	6	2.98	1220/1316	3.46	4.14	4.03	4.08	2.98
Discussion														
1. Did class discussions contribute to what you learned	19	0	2	1	7	4	9	3.74	946/1243	4.14	4.15	4.17	4.16	3.74
2. Were all students actively encouraged to participate	19	0	0	0	7	8	8	4.04	906/1241	4.32	4.28	4.33	4.34	4.04
3. Did the instructor encourage fair and open discussion	19	0	1	1	2	10	9	4.09	923/1236	4.42	4.37	4.40	4.41	4.09

Course-Section:	PSYC 385 01			Term	- Fall	201	L						Enro	llment:	61
Title:	Health Psychology											Q	uestion	naires:	42
Instructor:	Beatty, Danielle														
					Fre	quene	cies		Ins	tructor	Course	Org	UMBC	Level	Sect
	Questions	NR	NA	1	2	3	4	5	Mean	Rank	Mean	Mean	Mean	Mean	Mean
	Discussion														
4. Were special technique	es successful	19	12	2	2	5	1	1	2.73	868/889	3.40	4.01	4.02	4.02	2.73

Credits Ea	arned	Cum. GP	Α	Expected	l Grades	Reasons		Туре		Majors	
00-27	1	0.00-0.99	0	А	20	Required for Majors	23	Graduate	0	Major	27
28-55	1	1.00-1.99	0	В	13						
56-83	4	2.00-2.99	3	С	1	General	3	Under-grad	42	Non-major	15
84-150	8	3.00-3.49	11	D	0						
Grad.	0	3.50-4.00	6	F	0	Electives	8	**** - Means th	ere are not	enough responses	
				Р	0			to be significan	t		
				I	0	Other	0				
				?	8						

Course-Section:	PSYC 385 02			Term	ı - Fal	<mark>l 201</mark>	1						Enro	llment:	31
Title:	Health Psychology											Q	uestion	naires:	31
Instructor:	Tarner, Nina L.														
					Fre	quen	cies		In	structor	Course	Org	UMBC	Level	Sect
	Questions	NR	NA	1	2	3	4	5	Mean	Rank	Mean	Mean	Mean	Mean	Mean
	General														
1. Did you gain new insi	ghts,skills from this course	9	0	0	0	2	6	14	4.55	555/1520	3.98	4.41	4.31	4.33	4.55
2. Did the instructor mal	ke clear the expected goals	9	0	0	1	0	6	15	4.59	457/1520	4.19	4.33	4.27	4.26	4.59
3. Did the exam question	ns reflect the expected goals	9	0	0	1	1	6	14	4.50	546/1291	4.31	4.31	4.33	4.32	4.50
4. Did other evaluations	reflect the expected goals	9	0	0	1	2	7	12	4.36	680/1483	3.87	4.24	4.23	4.25	4.36
5. Did assigned readings	Did assigned readings contribute to what you learned					2	4	16	4.64	255/1417	4.41	4.27	4.08	4.07	4.64
6. Did written assignmer	nts contribute to what you learned	9	0	0	1	1	5	15	4.55	344/1405	3.97	4.12	4.12	4.13	4.55
7. Was the grading system	em clearly explained	9	0	0	0	0	4	18	4.82	140/1504	4.28	4.33	4.16	4.15	4.82
8. How many times was	class cancelled	9	0	0	0	1	15	6	4.23	1335/1519	4.53	4.71	4.70	4.69	4.23
9. How would you grade	the overall teaching effectiveness	15	1	0	0	3	8	4	4.07	849/1495	3.31	4.09	4.11	4.07	4.07
	Lecture														
1. Were the instructor's	lectures well prepared	9	0	0	0	0	2	20	4.91	199/1459	4.37	4.50	4.47	4.47	4.91
2. Did the instructor see	m interested in the subject	9	0	0	0	1	2	19	4.82	779/1460	4.52	4.77	4.74	4.72	4.82
3. Was lecture material	presented and explained clearly	9	0	0	0	0	3	19	4.86	205/1455	4.13	4.39	4.32	4.31	4.86
4. Did the lectures contr	ibute to what you learned	9	0	0	0	1	2	19	4.82	303/1456	3.90	4.38	4.34	4.32	4.82
5. Did audiovisual techni	iques enhance your understanding	9	1	0	3	4	5	9	3.95	779/1316	3.46	4.14	4.03	4.08	3.95
	Discussion			-	_	-							_		
1. Did class discussions	contribute to what you learned	11	0	0	0	2	5	13	4.55	372/1243	4.14	4.15	4.17	4.16	4.55
2. Were all students acti	vely encouraged to participate	11	0	1	0	0	4	15	4.60	476/1241	4.32	4.28	4.33	4.34	4.60
3. Did the instructor enc	ourage fair and open discussion	11	0	0	1	0	2	17	4.75	404/1236	4.42	4.37	4.40	4.41	4.75
4. Were special techniqu	ies successful	11	6	1	0	4	1	8	4.07	433/889	3.40	4.01	4.02	4.02	4.07

Course-Section:	PSYC 385 02			Term	- Fal	<mark>l 201</mark>	1						Enro	llment:	31
Title:	Health Psychology											Q	uestion	naires:	31
Instructor:	Tarner,Nina L.														
					Fre	quen	cies		In	structor	Course	Org	UMBC	Level	Sect
	Questions	NR	NA	1	2	3	4	5	Mean	Rank	Mean	Mean	Mean	Mean	Mean
	Laboratory														
1. Did the lab increase u	inderstanding of the material	28	2	0	0	0	0	1	5.00	****/164	****	4.26	4.15	4.12	****
2. Were you provided with	ith adequate background information	28	0	0	0	0	2	1	4.33	****/165	****	4.47	4.19	4.15	****
3. Were necessary mate	rials available for lab activities	28	2	0	1	0	0	0	2.00	****/160	****	4.60	4.45	4.47	****
	Seminar														
4. Did presentations con	id presentations contribute to what you learned				1	0	0	0	2.00	****/68	****	4.64	4.59	4.63	****
5. Were criteria for grad	ing made clear	29	1	0	0	0	1	0	4.00	****/66	****	4.03	4.20	4.14	****
	Field Work														
1. Did field experience c	ontribute to what you learned	29	0	0	0	1	0	1	4.00	****/32	****	****	4.36	3.94	****
2. Did you clearly under	stand your evaluation criteria	30	0	0	1	0	0	0	2.00	****/31	****	****	4.15	3.82	****
3. Was the instructor av	ailable for consultation	30	0	0	0	0	0	1	5.00	****/23	****	****	4.48	4.77	****
4. To what degree could	l you discuss your evaluations	30	0	0	0	0	1	0	4.00	****/27	****	****	4.23	4.32	****
5. Did conferences help	you carry out field activities	29	1	0	0	1	0	0	3.00	****/20	****	****	4.23	4.50	****
	Self Paced														
1. Did self-paced system	o contribute to what you learned	29	0	0	0	0	1	1	4.50	****/24	****	3.73	4.17	3.90	****
2. Did study questions m	nake clear the expected goal	29	0	0	0	0	0	2	5.00	****/15	****	3.74	4.17	4.60	****
3. Were your contacts w	ith the instructor helpful	29	0	0	0	0	0	2	5.00	****/22	****	3.56	4.07	3.91	****
4. Was the feedback/tut	oring by proctors helpful	29	1	0	1	0	0	0	2.00	****/15	****	3.84	4.06	4.40	****



Credits E	arned	Cum. GP/	4	Expected	Grades	Reasons		Туре		Majors	
00-27	0	0.00-0.99	1	А	8	Required for Majors	11	Graduate	0	Major	11
28-55	1	1.00-1.99	0	В	9						
56-83	2	2.00-2.99	2	С	1	General	5	Under-grad	31	Non-major	20
84-150	4	3.00-3.49	3	D	0						
Grad.	0	3.50-4.00	3	F	0	Electives	1	**** - Means the	ere are not	enough responses	
				Р	0			to be significan	t		
				I	0	Other	1				
				?	13						

Course-Section:	Course-Section: PSYC 390 01		Term - Fall 2011									Enrollment: 98			
Title:	Neuropsychopharmacology											Q	uestion	naires:	53
Instructor:	Rabin,B M														
				Frequencies				Instructor		Course	Org	UMBC	Level	Sect	
Questions		NR	NA	1	2	3	4	5	Mean	Rank	Mean	Mean	Mean	Mean	Mean
	General														
1. Did you gain new insights, skills from this course		2	0	1	0	8	13	29	4.35	814/1520	4.35	4.41	4.31	4.33	4.35
2. Did the instructor make clear the expected goals		3	0	2	3	18	14	13	3.66	1320/1520	3.66	4.33	4.27	4.26	3.66
3. Did the exam questions reflect the expected goals		2	0	1	5	18	11	16	3.71	1121/1291	3.71	4.31	4.33	4.32	3.71
4. Did other evaluations reflect the expected goals		2	41	0	4	2	0	4	3.40	****/1483	****	4.24	4.23	4.25	****
5. Did assigned readings contribute to what you learned		3	8	1	3	16	12	10	3.64	1111/1417	3.64	4.27	4.08	4.07	3.64
6. Did written assignments contribute to what you learned		2	47	0	1	1	0	2	3.75	****/1405	****	4.12	4.12	4.13	****
7. Was the grading system clearly explained		2	0	1	0	9	13	28	4.31	681/1504	4.31	4.33	4.16	4.15	4.31
8. How many times was class cancelled		2	0	0	6	16	17	12	3.69	1505/1519	3.69	4.71	4.70	4.69	3.69
9. How would you grade	the overall teaching effectiveness	16	1	0	3	9	14	10	3.86	1052/1495	3.86	4.09	4.11	4.07	3.86
	Lecture														
1. Were the instructor's	lectures well prepared	3	0	1	0	3	10	36	4.60	712/1459	4.60	4.50	4.47	4.47	4.60
2. Did the instructor seem interested in the subject		3	0	0	1	3	12	34	4.58	1135/1460	4.58	4.77	4.74	4.72	4.58
3. Was lecture material presented and explained clearly		4	0	1	3	9	13	23	4.10	1028/1455	4.10	4.39	4.32	4.31	4.10
4. Did the lectures contribute to what you learned		3	0	2	0	5	9	34	4.46	725/1456	4.46	4.38	4.34	4.32	4.46
5. Did audiovisual techniques enhance your understanding		3	11	2	3	5	10	19	4.05	698/1316	4.05	4.14	4.03	4.08	4.05
	Discussion														
1. Did class discussions contribute to what you learned		24	0	9	6	8	4	2	2.45	1231/1243	2.45	4.15	4.17	4.16	2.45
2. Were all students actively encouraged to participate		24	0	8	3	13	0	5	2.69	1223/1241	2.69	4.28	4.33	4.34	2.69
3. Did the instructor encourage fair and open discussion		24	0	5	3	10	3	8	3.21	1191/1236	3.21	4.37	4.40	4.41	3.21
4. Were special techniques successful		25	27	0	1	0	0	0	2.00	****/889	****	4.01	4.02	4.02	****

Course-Section: PSYC 390 01		Term - Fall 2011											98		
Title:											Q	uestion	naires:	53	
Instructor:	Rabin,B M														
			Frequencies					Instructor		Course	Org	UMBC Lev	Level	Sect	
	Questions	NR	NA	1	2	3	4	5	Mean	Rank	Mean	Mean	Mean	Mean	Mean
	Laboratory														
1. Did the lab increase understanding of the material		51	1	0	1	0	0	0	2.00	****/164	****	4.26	4.15	4.12	****
2. Were you provided with adequate background information		52	0	0	0	1	0	0	3.00	****/165	****	4.47	4.19	4.15	****
3. Were necessary materials available for lab activities		52	0	0	0	1	0	0	3.00	****/160	****	4.60	4.45	4.47	****
4. Did the lab instructor provide assistance		52	0	0	0	1	0	0	3.00	****/158	****	4.43	4.36	4.31	****
5. Were requirements for lab reports clearly specified		52	0	0	1	0	0	0	2.00	****/150	****	4.33	4.05	3.98	****
	Seminar														
1. Were assigned topics relevant to the announced theme		52	0	0	1	0	0	0	2.00	****/67	****	4.80	4.60	4.75	****
2. Was the instructor available for individual attention		52	0	0	0	1	0	0	3.00	****/66	****	4.19	4.55	4.35	****
3. Did research projects contribute to what you learned		52	0	0	1	0	0	0	2.00	****/62	****	4.77	4.54	4.55	****
4. Did presentations contribute to what you learned		52	0	0	1	0	0	0	2.00	****/68	****	4.64	4.59	4.63	****
5. Were criteria for grading made clear		52	0	0	1	0	0	0	2.00	****/66	****	4.03	4.20	4.14	****
	Field Work														
1. Did field experience c	ontribute to what you learned	52	0	0	0	1	0	0	3.00	****/32	****	****	4.36	3.94	****
2. Did you clearly understand your evaluation criteria		52	0	0	0	1	0	0	3.00	****/31	****	****	4.15	3.82	****
3. Was the instructor available for consultation		52	0	0	0	1	0	0	3.00	****/23	****	****	4.48	4.77	****
4. To what degree could you discuss your evaluations		52	0	0	1	0	0	0	2.00	****/27	****	****	4.23	4.32	****
5. Did conferences help	you carry out field activities	52	0	0	1	0	0	0	2.00	****/20	****	****	4.23	4.50	****
	Self Paced														
1. Did self-paced system contribute to what you learned		52	0	0	0	1	0	0	3.00	****/24	****	3.73	4.17	3.90	****
2. Did study questions make clear the expected goal		52	0	0	0	1	0	0	3.00	****/15	****	3.74	4.17	4.60	****
3. Were your contacts with the instructor helpful		52	0	0	1	0	0	0	2.00	****/22	****	3.56	4.07	3.91	****

Course-Section:	PSYC 390 01			Term	- Fall	201 1	L						Enro	llment:	98
Title:	Neuropsychopharmacology											Q	uestion	naires:	53
Instructor:	Rabin,B M														
					Fre	quene	cies		Ins	structor	Course	Org	UMBC	Level	Sect
	Questions				2	3	4	5	Mean	Rank	Mean	Mean	Mean	Mean	Mean
	Self Paced														
4. Was the feedback/tute	oring by proctors helpful	52	0	0	1	0	0	0	2.00	****/15	****	3.84	4.06	4.40	****
5. Were there enough pr	roctors for all the students	52	0	0	1	0	0	0	2.00	****/12	****	3.95	4.16	4.70	****

Credits E	arned	Cum. GP	Α	Expected	Grades	Reasons		Туре		Majors	
00-27	0	0.00-0.99	0	А	8	Required for Majors	30	Graduate	0	Major	20
28-55	3	1.00-1.99	0	В	22						
56-83	11	2.00-2.99	9	С	16	General	7	Under-grad	53	Non-major	33
84-150	14	3.00-3.49	12	D	0						
Grad.	0	3.50-4.00	8	F	0	Electives	9	**** - Means the	ere are not	enough responses	
				Р	0			to be significan	t		
				I	0	Other	0				
				?	7						

Course-Section:	PSYC 393 05			Term	ı - Fal	l 201	1						Enro	llment:	34
Title:	Special Topics In Psych											Q	uestion	naires:	27
Instructor:	Watkins-Lewis,K														
					Fre	quen	cies		In	structor	Course	Org	UMBC	Level	Sect
	Questions	NR	NA	1	2	3	4	5	Mean	Rank	Mean	Mean	Mean	Mean	Mean
	General														
1. Did you gain new insi	ghts,skills from this course	1	0	0	0	1	8	17	4.62	465/1520	4.62	4.41	4.31	4.33	4.62
2. Did the instructor ma	ke clear the expected goals	0	0	0	0	2	6	19	4.63	415/1520	4.63	4.33	4.27	4.26	4.63
3. Did the exam question	ns reflect the expected goals	0	0	0	0	4	6	17	4.48	576/1291	4.48	4.31	4.33	4.32	4.48
4. Did other evaluations	reflect the expected goals	0	1	0	0	3	7	16	4.50	493/1483	4.50	4.24	4.23	4.25	4.50
5. Did assigned readings	contribute to what you learned	1	0	0	1	2	6	17	4.50	362/1417	4.50	4.27	4.08	4.07	4.50
6. Did written assignmer	id written assignments contribute to what you learned					1	7	9	4.00	843/1405	4.00	4.12	4.12	4.13	4.00
7. Was the grading system	em clearly explained	1	0	0	2	0	5	19	4.58	362/1504	4.58	4.33	4.16	4.15	4.58
8. How many times was	class cancelled	1	0	0	0	0	5	21	4.81	794/1519	4.81	4.71	4.70	4.69	4.81
9. How would you grade	the overall teaching effectiveness	7	0	0	0	4	8	8	4.20	718/1495	4.20	4.09	4.11	4.07	4.20
	Lecture														
1. Were the instructor's	lectures well prepared	0	0	0	0	1	6	20	4.70	552/1459	4.70	4.50	4.47	4.47	4.70
2. Did the instructor see	m interested in the subject	0	0	0	0	0	1	26	4.96	218/1460	4.96	4.77	4.74	4.72	4.96
3. Was lecture material	presented and explained clearly	0	0	0	0	1	4	22	4.78	307/1455	4.78	4.39	4.32	4.31	4.78
4. Did the lectures contr	ibute to what you learned	0	0	0	1	1	4	21	4.67	503/1456	4.67	4.38	4.34	4.32	4.67
5. Did audiovisual techn	iques enhance your understanding	0	0	1	0	2	8	16	4.41	401/1316	4.41	4.14	4.03	4.08	4.41
	Discussion		-		-		-								c
1. Did class discussions	contribute to what you learned	1	0	0	0	1	5	20	4.73	249/1243	4.73	4.15	4.17	4.16	4.73
2. Were all students acti	vely encouraged to participate	2	0	0	1	1	0	23	4.80	273/1241	4.80	4.28	4.33	4.34	4.80
3. Did the instructor end	ourage fair and open discussion	2	0	0	1	0	2	22	4.80	341/1236	4.80	4.37	4.40	4.41	4.80
4. Were special techniqu	ies successful	2	11	2	0	3	1	8	3.93	524/889	3.93	4.01	4.02	4.02	3.93

Course-Section:	PSYC 393 05			Term	ı - Fal	l 201	1						Enro	llment:	34
Title:	Special Topics In Psych							9				Q	uestion	naires:	27
Instructor:	Watkins-Lewis,K														
					Fre	quen	cies		In	structor	Course	Org	UMBC	Level	Sect
	Questions	NR	NA	1	2	3	4	5	Mean	Rank	Mean	Mean	Mean	Mean	Mean
	Laboratory														
1. Did the lab increase u	inderstanding of the material	24	2	0	0	0	0	1	5.00	****/164	****	4.26	4.15	4.12	****
2. Were you provided w	ith adequate background information	24	0	0	0	0	0	3	5.00	****/165	****	4.47	4.19	4.15	****
3. Were necessary mate	rials available for lab activities	24	1	0	0	0	0	2	5.00	****/160	****	4.60	4.45	4.47	****
4. Did the lab instructor	provide assistance	25	0	0	0	0	0	2	5.00	****/158	****	4.43	4.36	4.31	****
5. Were requirements for	or lab reports clearly specified	24	2	0	0	0	0	1	5.00	****/150	****	4.33	4.05	3.98	****
	Seminar														
1. Were assigned topics	relevant to the announced theme	23	1	0	0	0	0	3	5.00	****/67	****	4.80	4.60	4.75	****
2. Was the instructor av	ailable for individual attention	22	0	0	0	1	1	3	4.40	****/66	****	4.19	4.55	4.35	****
3. Did research projects	contribute to what you learned	22	0	0	0	0	0	5	5.00	****/62	****	4.77	4.54	4.55	****
4. Did presentations con	tribute to what you learned	22	0	0	0	0	0	5	5.00	****/68	****	4.64	4.59	4.63	****
5. Were criteria for grad	ing made clear	22	0	0	0	0	1	4	4.80	****/66	****	4.03	4.20	4.14	****
	Field Work														
1. Did field experience c	ontribute to what you learned	24	0	1	0	0	0	2	3.67	****/32	****	****	4.36	3.94	****
2. Did you clearly under	stand your evaluation criteria	24	0	1	0	0	0	2	3.67	****/31	****	****	4.15	3.82	****
3. Was the instructor av	ailable for consultation	25	0	0	0	1	0	1	4.00	****/23	****	****	4.48	4.77	****
4. To what degree could	l you discuss your evaluations	25	0	0	0	0	1	1	4.50	****/27	****	****	4.23	4.32	****
5. Did conferences help	you carry out field activities	25	1	0	0	0	0	1	5.00	****/20	****	****	4.23	4.50	****
	Self Paced														
1. Did self-paced system	n contribute to what you learned	24	0	0	0	0	0	3	5.00	****/24	****	3.73	4.17	3.90	****
2. Did study questions n	nake clear the expected goal	24	0	0	0	0	1	2	4.67	****/15	****	3.74	4.17	4.60	****
3. Were your contacts w	ith the instructor helpful	24	0	0	0	1	0	2	4.33	****/22	****	3.56	4.07	3.91	****
										1					

Run Date: 1/31/2012 1:40:00 PM

Course-Section:	PSYC 393 05			Term	- Fall	l 201:	L						Enro	llment:	34
Title:	Special Topics In Psych											Q	uestion	naires:	27
Instructor:	Watkins-Lewis,K														
					Fre	quen	cies		In	structor	Course	Org	UMBC	Level	Sect
	Questions	NR	NA	1	2	3	4	5	Mean	Rank	Mean	Mean	Mean	Mean	Mean
	Self Paced														
4. Was the feedback/tute	oring by proctors helpful	24	0	0	0	0	1	2	4.67	****/15	****	3.84	4.06	4.40	****
5. Were there enough pr	roctors for all the students	24	0	0	0	1	0	2	4.33	****/12	****	3.95	4.16	4.70	****

Credits Ea	arned	Cum. GP/	4	Expected	Grades	Reasons		Туре		Majors	
00-27	3	0.00-0.99	0	А	12	Required for Majors	11	Graduate	0	Major	18
28-55	0	1.00-1.99	0	В	6						
56-83	1	2.00-2.99	1	С	1	General	1	Under-grad	27	Non-major	9
84-150	3	3.00-3.49	2	D	0						
Grad.	0	3.50-4.00	3	F	0	Electives	5	**** - Means the	ere are not	enough responses	
				Р	0			to be significan	t		
				I	0	Other	1				
				?	7						

Course-Section: PSYC 405 01			Term	ı - Fal	<mark>l 201</mark>	1						Enro	llment:	28
Title: Hist & Systems Of Psyc											Q	uestion	naires:	25
Instructor: Bediako,Shawn M														
				Fre	quen	cies		In	structor	Course	Org	UMBC	Level	Sect
Questions	NR	NA	1	2	3	4	5	Mean	Rank	Mean	Mean	Mean	Mean	Mean
General														
1. Did you gain new insights, skills from this course	0	0	0	0	1	4	20	4.76	276/1520	4.76	4.41	4.31	4.44	4.76
2. Did the instructor make clear the expected goals	0	0	0	0	1	2	22	4.84	161/1520	4.84	4.33	4.27	4.32	4.84
3. Did the exam questions reflect the expected goals	0	0	0	0	0	6	19	4.76	278/1291	4.76	4.31	4.33	4.38	4.76
4. Did other evaluations reflect the expected goals	0	1	0	0	1	5	18	4.71	274/1483	4.71	4.24	4.23	4.33	4.71
5. Did assigned readings contribute to what you learned	0	0	0	0	3	3	19	4.64	246/1417	4.64	4.27	4.08	4.12	4.64
6. Did written assignments contribute to what you learned	0	0	1	0	1	5	18	4.56	323/1405	4.56	4.12	4.12	4.25	4.56
7. Was the grading system clearly explained	0	0	0	0	2	5	18	4.64	291/1504	4.64	4.33	4.16	4.21	4.64
8. How many times was class cancelled	2	0	0	0	2	14	7	4.22	1342/1519	4.22	4.71	4.70	4.70	4.22
9. How would you grade the overall teaching effectiveness	1	0	0	0	0	11	13	4.54	315/1495	4.54	4.09	4.11	4.21	4.54
Lecture														
1. Were the instructor's lectures well prepared	0	0	0	0	1	6	18	4.68	584/1459	4.68	4.50	4.47	4.54	4.68
2. Did the instructor seem interested in the subject	0	0	0	0	0	0	25	5.00	1/1460	5.00	4.77	4.74	4.78	5.00
3. Was lecture material presented and explained clearly	1	0	0	0	1	2	21	4.83	236/1455	4.83	4.39	4.32	4.37	4.83
4. Did the lectures contribute to what you learned	0	0	0	0	2	1	22	4.80	315/1456	4.80	4.38	4.34	4.41	4.80
5. Did audiovisual techniques enhance your understanding	0	1	0	0	6	3	15	4.38	427/1316	4.38	4.14	4.03	4.12	4.38
Discussion			-											
1. Did class discussions contribute to what you learned	9	0	0	2	1	3	10	4.31	581/1243	4.31	4.15	4.17	4.42	4.31
2. Were all students actively encouraged to participate	9	0	0	0	0	4	12	4.75	324/1241	4.75	4.28	4.33	4.56	4.75
3. Did the instructor encourage fair and open discussion	9	0	0	0	0	3	13	4.81	328/1236	4.81	4.37	4.40	4.64	4.81

Course-Section:	PSYC 405 01			Term	- Fal	l 201:	L						Enro	llment:	28
Title:	Hist & Systems Of Psyc											Q	uestion	naires:	25
Instructor:	Bediako,Shawn M														
					Fre	quene	cies		Ins	tructor	Course	Org	UMBC	Level	Sect
	Questions	NR	NA	1	2	3	4	5	Mean	Rank	Mean	Mean	Mean	Mean	Mean
	Discussion														
4. Were special technique	es successful	9	2	1	1	2	5	5	3.86	571/889	3.86	4.01	4.02	4.26	3.86

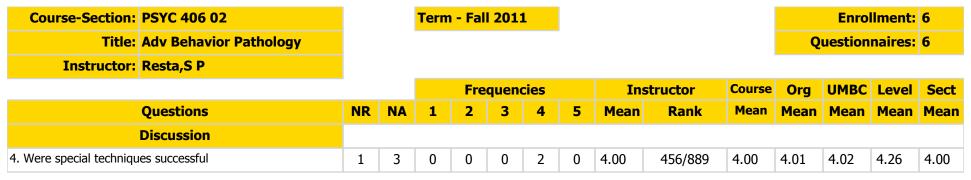
Credits E	Earned	Cum. GP/	4	Expected	d Grades	Reasons		Туре		Majors	
00-27	0	0.00-0.99	0	А	11	Required for Majors	17	Graduate	0	Major	21
28-55	0	1.00-1.99	0	В	10						
56-83	0	2.00-2.99	3	С	0	General	3	Under-grad	25	Non-major	4
84-150	10	3.00-3.49	3	D	0						
Grad.	0	3.50-4.00	3	F	0	Electives	0	**** - Means th	ere are not	enough responses	
				Р	0			to be significan	t		
				I	0	Other	0				
				?	4						

Course-Section:	PSYC 406 01			Term	ı - Fal	<mark>l 201</mark>	1						Enro	llment:	25
Title:	Adv Behavior Pathology											Q	uestion	naires:	16
Instructor:	Murphy,Christop														
					Fre	quen	cies		In	structor	Course	Org	UMBC	Level	Sect
	Questions	NR	NA	1	2	3	4	5	Mean	Rank	Mean	Mean	Mean	Mean	Mean
	General														
1. Did you gain new insig	hts,skills from this course	1	0	0	0	2	7	6	4.27	914/1520	4.63	4.41	4.31	4.44	4.27
2. Did the instructor make	e clear the expected goals	1	0	0	0	3	4	8	4.33	809/1520	4.67	4.33	4.27	4.32	4.33
3. Did the exam question	s reflect the expected goals	1	0	0	0	3	4	8	4.33	756/1291	4.58	4.31	4.33	4.38	4.33
4. Did other evaluations r	eflect the expected goals	1	2	0	0	3	3	7	4.31	747/1483	4.57	4.24	4.23	4.33	4.31
5. Did assigned readings	contribute to what you learned	1	0	0	0	0	2	13	4.87	93/1417	4.93	4.27	4.08	4.12	4.87
6. Did written assignmen	ts contribute to what you learned	1	3	2	0	1	4	5	3.83	1018/1405	4.33	4.12	4.12	4.25	3.83
7. Was the grading system	m clearly explained	1	0	0	2	0	2	11	4.47	489/1504	4.65	4.33	4.16	4.21	4.47
8. How many times was o	class cancelled	1	1	0	0	1	2	11	4.71	899/1519	4.86	4.71	4.70	4.70	4.71
9. How would you grade	the overall teaching effectiveness	3	0	0	0	3	7	3	4.00	891/1495	4.25	4.09	4.11	4.21	4.00
	Lecture														
1. Were the instructor's le	ectures well prepared	2	0	0	0	1	7	6	4.36	1011/1459	4.60	4.50	4.47	4.54	4.36
2. Did the instructor seen	n interested in the subject	2	0	0	0	0	4	10	4.71	981/1460	4.86	4.77	4.74	4.78	4.71
3. Was lecture material p	resented and explained clearly	2	0	0	0	1	6	7	4.43	736/1455	4.63	4.39	4.32	4.37	4.43
4. Did the lectures contril	bute to what you learned	2	0	0	1	2	5	6	4.14	1027/1456	4.57	4.38	4.34	4.41	4.14
5. Did audiovisual technic	ques enhance your understanding	2	0	0	0	1	5	8	4.50	312/1316	4.58	4.14	4.03	4.12	4.50
	Discussion										-				
1. Did class discussions c	ontribute to what you learned	9	0	0	0	0	4	3	4.43	493/1243	4.41	4.15	4.17	4.42	4.43
2. Were all students activ	ely encouraged to participate	9	0	0	0	0	2	5	4.71	364/1241	4.66	4.28	4.33	4.56	4.71
3. Did the instructor enco	ourage fair and open discussion	9	0	0	0	0	3	4	4.57	589/1236	4.79	4.37	4.40	4.64	4.57

Course-Section:	PSYC 406 01			Term	- Fal	<mark>l 201</mark> :	L						Enro	llment:	25
Title:	Adv Behavior Pathology							,				Q	uestion	naires:	16
Instructor:	Murphy,Christop														
					Fre	quen	cies		Ins	structor	Course	Org	UMBC	Level	Sect
	Questions	NR	NA	1	2	3	4	5	Mean	Rank	Mean	Mean	Mean	Mean	Mean
	Discussion														
4. Were special technique	es successful	9	4	0	0	0	1	2	4.67	****/889	4.00	4.01	4.02	4.26	****

Credits E	Earned	Cum. GP/	4	Expected	Grades	Reasons		Туре		Majors	
00-27	0	0.00-0.99	0	А	6	Required for Majors	14	Graduate	0	Major	13
28-55	0	1.00-1.99	0	В	4						
56-83	1	2.00-2.99	0	С	5	General	0	Under-grad	16	Non-major	3
84-150	10	3.00-3.49	4	D	0						
Grad.	0	3.50-4.00	6	F	0	Electives	1	**** - Means the	ere are not	enough responses	
				Р	0			to be significan	t		
				Ι	0	Other	0				
				?	1						

Course-Section: PSYC 406 02			Term	ı - Fal	<mark>l 201</mark>	1						Enro	llment:	6
Title: Adv Behavior Patholo	gy										Q	uestion	naires:	6
Instructor: Resta,S P														
				Fre	quen	cies		Ins	structor	Course	Org	UMBC	Level	Sect
Questions	NR	NA	1	2	3	4	5	Mean	Rank	Mean	Mean	Mean	Mean	Mean
General														
1. Did you gain new insights, skills from this course	0	0	0	0	0	0	6	5.00	1/1520	4.63	4.41	4.31	4.44	5.00
2. Did the instructor make clear the expected goals	0	0	0	0	0	0	6	5.00	1/1520	4.67	4.33	4.27	4.32	5.00
3. Did the exam questions reflect the expected goals	s 0	0	0	0	0	1	5	4.83	204/1291	4.58	4.31	4.33	4.38	4.83
4. Did other evaluations reflect the expected goals	0	0	0	0	0	1	5	4.83	151/1483	4.57	4.24	4.23	4.33	4.83
5. Did assigned readings contribute to what you lear	rned 0	0	0	0	0	0	6	5.00	1/1417	4.93	4.27	4.08	4.12	5.00
6. Did written assignments contribute to what you le	earned 0	0	0	0	0	1	5	4.83	121/1405	4.33	4.12	4.12	4.25	4.83
7. Was the grading system clearly explained	0	0	0	0	0	1	5	4.83	126/1504	4.65	4.33	4.16	4.21	4.83
8. How many times was class cancelled	0	0	0	0	0	0	6	5.00	1/1519	4.86	4.71	4.70	4.70	5.00
9. How would you grade the overall teaching effective	veness 0	0	0	0	0	3	3	4.50	351/1495	4.25	4.09	4.11	4.21	4.50
Lecture														
1. Were the instructor's lectures well prepared	0	0	0	0	0	1	5	4.83	321/1459	4.60	4.50	4.47	4.54	4.83
2. Did the instructor seem interested in the subject	0	0	0	0	0	0	6	5.00	1/1460	4.86	4.77	4.74	4.78	5.00
3. Was lecture material presented and explained cle	arly 0	0	0	0	0	1	5	4.83	236/1455	4.63	4.39	4.32	4.37	4.83
4. Did the lectures contribute to what you learned	0	0	0	0	0	0	6	5.00	1/1456	4.57	4.38	4.34	4.41	5.00
5. Did audiovisual techniques enhance your understa	anding 0	0	0	0	1	0	5	4.67	198/1316	4.58	4.14	4.03	4.12	4.67
Discussion														
1. Did class discussions contribute to what you learn	ned 1	0	0	0	1	1	3	4.40	516/1243	4.41	4.15	4.17	4.42	4.40
2. Were all students actively encouraged to participation	ate 1	0	0	0	1	0	4	4.60	476/1241	4.66	4.28	4.33	4.56	4.60
3. Did the instructor encourage fair and open discus	sion 1	0	0	0	0	0	5	5.00	1/1236	4.79	4.37	4.40	4.64	5.00



Credits E	arned	Cum. GP/	4	Expected	Grades	Reasons		Туре		Majors	
00-27	0	0.00-0.99	0	А	2	Required for Majors	2	Graduate	0	Major	6
28-55	0	1.00-1.99	0	В	4						
56-83	1	2.00-2.99	1	С	0	General	0	Under-grad	6	Non-major	0
84-150	4	3.00-3.49	2	D	0						
Grad.	0	3.50-4.00	3	F	0	Electives	2	**** - Means the	ere are not	enough responses	
				Р	0			to be significant			
				Ι	0	Other	0				
				?	0						

Course-Section: PSY	′C 407 01			Term	ı - Fal	<mark> 201</mark> :	1						Enro	llment:	18
Title: Adv	Child Psychology											Q	uestion	naires:	18
Instructor: Gold	dstein,Robin														
					Fre	quen	cies		Ins	structor	Course	Org	UMBC	Level	Sect
Que	estions	NR	NA	1	2	3	4	5	Mean	Rank	Mean	Mean	Mean	Mean	Mean
Ge	neral														
1. Did you gain new insights,	skills from this course	5	0	0	1	0	1	11	4.69	360/1520	4.69	4.41	4.31	4.44	4.69
2. Did the instructor make cle	ar the expected goals	6	0	1	0	1	0	10	4.50	584/1520	4.50	4.33	4.27	4.32	4.50
3. Did the exam questions ref	lect the expected goals	6	6	0	0	0	1	5	4.83	204/1291	4.83	4.31	4.33	4.38	4.83
4. Did other evaluations reflect	ct the expected goals	6	1	0	0	1	0	10	4.82	164/1483	4.82	4.24	4.23	4.33	4.82
5. Did assigned readings cont	ribute to what you learned	6	1	0	0	0	4	7	4.64	255/1417	4.64	4.27	4.08	4.12	4.64
6. Did written assignments co	ntribute to what you learned	5	0	0	0	0	2	11	4.85	117/1405	4.85	4.12	4.12	4.25	4.85
7. Was the grading system cle	early explained	6	1	0	0	2	0	9	4.64	301/1504	4.64	4.33	4.16	4.21	4.64
8. How many times was class	cancelled	6	0	0	0	0	2	10	4.83	733/1519	4.83	4.71	4.70	4.70	4.83
9. How would you grade the o	overall teaching effectiveness	8	0	0	0	1	0	9	4.80	130/1495	4.80	4.09	4.11	4.21	4.80
Le	cture														
1. Were the instructor's lectur	res well prepared	6	0	1	1	0	3	7	4.17	1156/1459	4.17	4.50	4.47	4.54	4.17
2. Did the instructor seem inte	erested in the subject	6	0	0	0	0	1	11	4.92	489/1460	4.92	4.77	4.74	4.78	4.92
3. Was lecture material presen	nted and explained clearly	6	0	0	0	1	2	9	4.67	450/1455	4.67	4.39	4.32	4.37	4.67
4. Did the lectures contribute	to what you learned	6	0	0	0	1	1	10	4.75	384/1456	4.75	4.38	4.34	4.41	4.75
5. Did audiovisual techniques	enhance your understanding	6	2	1	0	0	2	7	4.40	401/1316	4.40	4.14	4.03	4.12	4.40
Disc	cussion														
1. Did class discussions contri	ibute to what you learned	7	0	0	0	1	0	10	4.82	192/1243	4.82	4.15	4.17	4.42	4.82
2. Were all students actively e	encouraged to participate	7	0	0	1	1	0	9	4.55	528/1241	4.55	4.28	4.33	4.56	4.55
3. Did the instructor encourag	ge fair and open discussion	7	0	0	0	0	0	11	5.00	1/1236	5.00	4.37	4.40	4.64	5.00

Course-Section:	PSYC 407 01			Term	- Fal	<mark>l 201</mark> :	L						Enro	llment:	18
Title:	Adv Child Psychology											Q	uestion	naires:	18
Instructor:	Goldstein,Robin														
					Fre	quene	cies		Ins	tructor	Course	Org	UMBC	Level	Sect
	Questions	NR	NA	1	2	3	4	5	Mean	Rank	Mean	Mean	Mean	Mean	Mean
	Discussion														
4. Were special techniqu	es successful	7	1	0	1	0	3	6	4.40	255/889	4.40	4.01	4.02	4.26	4.40

Credits Ea	arned	Cum. GP/	4	Expected	Grades	Reasons		Туре		Majors	
00-27	0	0.00-0.99	0	А	9	Required for Majors	10	Graduate	0	Major	11
28-55	0	1.00-1.99	0	В	3						
56-83	0	2.00-2.99	0	С	0	General	1	Under-grad	18	Non-major	7
84-150	5	3.00-3.49	0	D	0						
Grad.	0	3.50-4.00	8	F	0	Electives	1	**** - Means the	ere are not	enough responses	
				Р	0			to be significan	t		
				Ι	0	Other	0				
				?	6						

Course-Section: PSYC 437 01				Term	- Fall	201	L						Enro	llment:	25
Title: Making A Differ	ence											Q	uestion	naires:	15
Instructor: Sto. Domingo,M	a														
					Fre	quen	cies		Ins	structor	Course	Org	UMBC	Level	Sect
Questions	N	NR	NA	1	2	3	4	5	Mean	Rank	Mean	Mean	Mean	Mean	Mean
General															
1. Did you gain new insights, skills from this o	course	0	0	0	0	2	3	10	4.53	568/1520	4.53	4.41	4.31	4.44	4.53
2. Did the instructor make clear the expected	l goals	0	0	0	1	4	2	8	4.13	997/1520	4.13	4.33	4.27	4.32	4.13
3. Did the exam questions reflect the expected	ed goals	0	13	0	0	0	0	2	5.00	****/1291	****	4.31	4.33	4.38	****
4. Did other evaluations reflect the expected	goals	0	0	0	0	1	6	8	4.47	550/1483	4.47	4.24	4.23	4.33	4.47
5. Did assigned readings contribute to what	/ou learned	0	0	0	0	0	5	10	4.67	229/1417	4.67	4.27	4.08	4.12	4.67
6. Did written assignments contribute to what	t you learned	0	0	0	0	1	4	10	4.60	283/1405	4.60	4.12	4.12	4.25	4.60
7. Was the grading system clearly explained		0	0	1	1	2	3	8	4.07	949/1504	4.07	4.33	4.16	4.21	4.07
8. How many times was class cancelled		0	0	0	0	0	6	9	4.60	1024/1519	4.60	4.71	4.70	4.70	4.60
9. How would you grade the overall teaching	effectiveness	2	1	0	0	3	4	5	4.17	759/1495	4.17	4.09	4.11	4.21	4.17
Lecture															
1. Were the instructor's lectures well prepare	d	0	0	0	0	1	5	9	4.53	796/1459	4.53	4.50	4.47	4.54	4.53
2. Did the instructor seem interested in the s	ubject	0	0	0	0	0	3	12	4.80	806/1460	4.80	4.77	4.74	4.78	4.80
3. Was lecture material presented and explai	ned clearly	0	0	0	0	4	3	8	4.27	911/1455	4.27	4.39	4.32	4.37	4.27
4. Did the lectures contribute to what you lea	arned	0	0	0	0	3	4	8	4.33	866/1456	4.33	4.38	4.34	4.41	4.33
5. Did audiovisual techniques enhance your u	inderstanding	0	1	0	2	2	5	5	3.93	809/1316	3.93	4.14	4.03	4.12	3.93
Discussion															
1. Did class discussions contribute to what yo	ou learned	5	0	0	0	1	2	7	4.60	339/1243	4.60	4.15	4.17	4.42	4.60
2. Were all students actively encouraged to p	participate	5	0	0	0	0	0	10	5.00	1/1241	5.00	4.28	4.33	4.56	5.00
3. Did the instructor encourage fair and oper	discussion	5	0	0	0	0	0	10	5.00	1/1236	5.00	4.37	4.40	4.64	5.00

Course-Section:	PSYC 437 01			Term	- Fall	l 201	L						Enro	llment:	25
Title:	Making A Difference											Q	uestion	naires:	15
Instructor:	Sto. Domingo,Ma														
					Fre	quene	cies		Ins	tructor	Course	Org	UMBC	Level	Sect
	Questions	NR	NA	1	2	3	4	5	Mean	Rank	Mean	Mean	Mean	Mean	Mean
	Discussion														
4. Were special techniqu	es successful	5	1	0	0	2	1	6	4.44	227/889	4.44	4.01	4.02	4.26	4.44

Credits E	arned	Cum. GP/	4	Expected	Grades	Reasons		Туре		Majors	
00-27	0	0.00-0.99	0	А	13	Required for Majors	10	Graduate	0	Major	10
28-55	0	1.00-1.99	0	В	2						
56-83	0	2.00-2.99	2	С	0	General	0	Under-grad	15	Non-major	5
84-150	9	3.00-3.49	4	D	0						
Grad.	0	3.50-4.00	3	F	0	Electives	1	**** - Means the	ere are not	enough responses	
				Р	0			to be significan	t		
				I	0	Other	1				
				?	0						

Course-Section:	PSYC 440 01			Term	ı - Fal	<mark>l 201</mark> :	1						Enro	llment:	10
Title:	Seminar In Social Psyc											Q	uestion	naires:	9
Instructor:	Blass,Thomas														
					Fre	quen	cies		In	structor	Course	Org	UMBC	Level	Sect
	Questions	NR	NA	1	2	3	4	5	Mean	Rank	Mean	Mean	Mean	Mean	Mean
	General														
1. Did you gain new insi	ghts,skills from this course	0	0	0	0	0	1	8	4.89	158/1520	4.89	4.41	4.31	4.44	4.89
2. Did the instructor ma	ke clear the expected goals	0	0	0	0	1	2	6	4.56	513/1520	4.56	4.33	4.27	4.32	4.56
3. Did the exam question	ns reflect the expected goals	0	3	0	0	1	2	3	4.33	756/1291	4.33	4.31	4.33	4.38	4.33
4. Did other evaluations	reflect the expected goals	0	1	0	0	0	3	5	4.63	374/1483	4.63	4.24	4.23	4.33	4.63
5. Did assigned readings	s contribute to what you learned	0	0	0	0	1	2	6	4.56	322/1417	4.56	4.27	4.08	4.12	4.56
6. Did written assignmer	nts contribute to what you learned	0	0	0	0	3	1	5	4.22	687/1405	4.22	4.12	4.12	4.25	4.22
7. Was the grading system	em clearly explained	0	0	0	1	1	2	5	4.22	781/1504	4.22	4.33	4.16	4.21	4.22
8. How many times was	class cancelled	0	0	0	0	0	0	9	5.00	1/1519	5.00	4.71	4.70	4.70	5.00
9. How would you grade	e the overall teaching effectiveness	1	0	0	0	0	4	4	4.50	351/1495	4.50	4.09	4.11	4.21	4.50
	Lecture														
1. Were the instructor's	lectures well prepared	0	0	0	0	0	3	6	4.67	616/1459	4.67	4.50	4.47	4.54	4.67
2. Did the instructor see	m interested in the subject	1	0	0	0	0	0	8	5.00	1/1460	5.00	4.77	4.74	4.78	5.00
3. Was lecture material	presented and explained clearly	1	0	0	0	0	2	6	4.75	334/1455	4.75	4.39	4.32	4.37	4.75
4. Did the lectures contr	ibute to what you learned	1	0	0	0	0	0	8	5.00	1/1456	5.00	4.38	4.34	4.41	5.00
5. Did audiovisual techn	iques enhance your understanding	0	0	0	1	0	1	7	4.56	272/1316	4.56	4.14	4.03	4.12	4.56
	Discussion		-	-	-	-	-								
1. Did class discussions	contribute to what you learned	1	0	0	0	1	1	6	4.63	325/1243	4.63	4.15	4.17	4.42	4.63
2. Were all students acti	vely encouraged to participate	1	0	0	1	0	0	7	4.63	455/1241	4.63	4.28	4.33	4.56	4.63
3. Did the instructor end	ourage fair and open discussion	1	0	0	0	1	1	6	4.63	544/1236	4.63	4.37	4.40	4.64	4.63
4. Were special techniqu	ies successful	1	4	0	0	2	1	1	3.75	618/889	3.75	4.01	4.02	4.26	3.75

Course-Section:	PSYC 440 01			Term	- Fall	l 201	1						Enro	lment:	10
Title:	Seminar In Social Psyc											Q	uestion	naires:	9
Instructor:	Blass,Thomas														
					Fre	quen	cies		Ins	structor	Course	Org	UMBC	Level	Sect
	Questions	NR	NA	1	2	3	4	5	Mean	Rank	Mean	Mean	Mean	Mean	Mean
	Seminar														
1. Were assigned topics	relevant to the announced theme	7	0	0	0	0	0	2	5.00	****/67	****	4.80	4.60	4.59	****
2. Was the instructor ava	ailable for individual attention	7	1	0	0	0	0	1	5.00	****/66	****	4.19	4.55	4.60	****
3. Did research projects	contribute to what you learned	7	1	0	0	0	0	1	5.00	****/62	****	4.77	4.54	4.60	****
4. Did presentations con	tribute to what you learned	7	0	0	0	0	0	2	5.00	****/68	****	4.64	4.59	4.56	****
5. Were criteria for gradi	ing made clear	7	0	0	0	0	0	2	5.00	****/66	****	4.03	4.20	4.19	****

Credits Ea	arned	Cum. GP/	4	Expected	Grades	Reasons		Туре		Majors	
00-27	1	0.00-0.99	0	А	7	Required for Majors	8	Graduate	0	Major	8
28-55	0	1.00-1.99	0	В	2						
56-83	1	2.00-2.99	2	С	0	General	0	Under-grad	9	Non-major	1
84-150	7	3.00-3.49	4	D	0						
Grad.	0	3.50-4.00	2	F	0	Electives	1	**** - Means the	ere are not	enough responses	
				Р	0			to be significant			
				I	0	Other	0				
				?	0						

Course-Section: PSYC 455 01			Terr	n - Fal	<mark>l 201</mark>	1						Enro	llment:	25
Title: Schizophrenia											Q	uestion	naires:	20
Instructor: Schiffman,Jason														
				Fre	quen	cies		Ins	structor	Course	Org	UMBC	Level	Sect
Questions	N	R NA	1	2	3	4	5	Mean	Rank	Mean	Mean	Mean	Mean	Mean
General														
1. Did you gain new insights, skills from this course	0	0	0	0	0	0	20	5.00	1/1520	5.00	4.41	4.31	4.44	5.00
2. Did the instructor make clear the expected goals	0	0	0	0	0	0	20	5.00	1/1520	5.00	4.33	4.27	4.32	5.00
3. Did the exam questions reflect the expected goals	0	14	0	0	0	0	6	5.00	1/1291	5.00	4.31	4.33	4.38	5.00
4. Did other evaluations reflect the expected goals	0	0	0	0	0	0	20	5.00	1/1483	5.00	4.24	4.23	4.33	5.00
5. Did assigned readings contribute to what you lear	ned 0	0	0	0	1	2	17	4.80	119/1417	4.80	4.27	4.08	4.12	4.80
6. Did written assignments contribute to what you le	arned 0	0	0	0	0	2	18	4.90	90/1405	4.90	4.12	4.12	4.25	4.90
7. Was the grading system clearly explained	1	0	0	0	0	4	15	4.79	165/1504	4.79	4.33	4.16	4.21	4.79
8. How many times was class cancelled	1	0	0	0	0	1	18	4.95	355/1519	4.95	4.71	4.70	4.70	4.95
9. How would you grade the overall teaching effective	veness 3	0	0	0	0	1	16	4.94	54/1495	4.94	4.09	4.11	4.21	4.94
Lecture														
1. Were the instructor's lectures well prepared	0	0	0	0	0	0	20	5.00	1/1459	5.00	4.50	4.47	4.54	5.00
2. Did the instructor seem interested in the subject	0	0	0	0	0	0	20	5.00	1/1460	5.00	4.77	4.74	4.78	5.00
3. Was lecture material presented and explained clea	arly O	0	0	0	0	0	20	5.00	1/1455	5.00	4.39	4.32	4.37	5.00
4. Did the lectures contribute to what you learned	0	0	0	0	0	1	19	4.95	100/1456	4.95	4.38	4.34	4.41	4.95
5. Did audiovisual techniques enhance your understa	inding 0	0	0	0	0	2	18	4.90	80/1316	4.90	4.14	4.03	4.12	4.90
Discussion			1				-							-
1. Did class discussions contribute to what you learn	ed 13	6 0	0	0	0	0	7	5.00	1/1243	5.00	4.15	4.17	4.42	5.00
2. Were all students actively encouraged to participa	te 13	6 0	0	0	0	0	7	5.00	1/1241	5.00	4.28	4.33	4.56	5.00
3. Did the instructor encourage fair and open discuss	sion 13	6 0	0	0	0	0	7	5.00	1/1236	5.00	4.37	4.40	4.64	5.00

Course-Section:	PSYC 455 01			Term	- Fall	201	L						Enro	llment:	25
Title:	Schizophrenia											Q	uestion	naires:	20
Instructor:	Schiffman,Jason														
					Fre	quene	cies		Ins	tructor	Course	Org	UMBC	Level	Sect
	Questions	NR	NA	1	2	3	4	5	Mean	Rank	Mean	Mean	Mean	Mean	Mean
	Discussion														
4. Were special technique	les successful	13	0	0	0	0	2	5	4.71	117/889	4.71	4.01	4.02	4.26	4.71

Credits Ea	arned	Cum. GP	Α	Expected	Grades	Reasons		Туре		Majors	
00-27	0	0.00-0.99	0	А	6	Required for Majors	15	Graduate	0	Major	18
28-55	0	1.00-1.99	0	В	13						
56-83	1	2.00-2.99	3	С	0	General	1	Under-grad	20	Non-major	2
84-150	8	3.00-3.49	10	D	0						
Grad.	0	3.50-4.00	0	F	0	Electives	3	**** - Means th	ere are not	enough responses	
				Р	0			to be significan	t		
				I	0	Other	0				
				?	1						

Course-Section:	PSYC 493 01			Term	<mark>ı - Fal</mark>	<mark>l 201</mark>	1						Enro	llment:	17
Title:	Advanced Topics In Psyc											Q	uestion	naires:	10
Instructor:	Anderson,Robert														
					Fre	quen	cies		In	structor	Course	Org	UMBC	Level	Sect
	Questions	NR	NA	1	2	3	4	5	Mean	Rank	Mean	Mean	Mean	Mean	Mean
	General														
1. Did you gain new insi	ghts,skills from this course	1	0	0	0	0	0	9	5.00	1/1520	5.00	4.41	4.31	4.44	5.00
2. Did the instructor mal	ke clear the expected goals	1	0	0	0	0	2	7	4.78	226/1520	4.78	4.33	4.27	4.32	4.78
3. Did the exam question	ns reflect the expected goals	1	6	0	0	0	0	3	5.00	1/1291	5.00	4.31	4.33	4.38	5.00
4. Did other evaluations	reflect the expected goals	2	1	0	0	1	1	5	4.57	427/1483	4.57	4.24	4.23	4.33	4.57
5. Did assigned readings	id assigned readings contribute to what you learned				0	0	2	7	4.78	141/1417	4.78	4.27	4.08	4.12	4.78
6. Did written assignmer	id written assignments contribute to what you learned				0	0	0	9	5.00	1/1405	5.00	4.12	4.12	4.25	5.00
7. Was the grading system	em clearly explained	1	0	0	1	3	3	2	3.67	1263/1504	3.67	4.33	4.16	4.21	3.67
8. How many times was	class cancelled	1	0	0	0	0	0	9	5.00	1/1519	5.00	4.71	4.70	4.70	5.00
9. How would you grade	e the overall teaching effectiveness	1	0	0	0	0	1	8	4.89	98/1495	4.89	4.09	4.11	4.21	4.89
	Lecture														
1. Were the instructor's	lectures well prepared	1	0	0	0	0	0	9	5.00	1/1459	5.00	4.50	4.47	4.54	5.00
2. Did the instructor see	m interested in the subject	1	0	0	0	0	0	9	5.00	1/1460	5.00	4.77	4.74	4.78	5.00
3. Was lecture material	presented and explained clearly	1	0	0	0	1	0	8	4.78	307/1455	4.78	4.39	4.32	4.37	4.78
4. Did the lectures contr	ibute to what you learned	1	0	0	0	0	1	8	4.89	223/1456	4.89	4.38	4.34	4.41	4.89
5. Did audiovisual techni	iques enhance your understanding	1	0	0	0	0	0	9	5.00	1/1316	5.00	4.14	4.03	4.12	5.00
	Discussion		-		-	-	-		-						c
1. Did class discussions	contribute to what you learned	2	0	0	0	0	0	8	5.00	1/1243	5.00	4.15	4.17	4.42	5.00
2. Were all students acti	vely encouraged to participate	2	0	0	0	0	0	8	5.00	1/1241	5.00	4.28	4.33	4.56	5.00
3. Did the instructor enc	ourage fair and open discussion	2	0	0	0	0	0	8	5.00	1/1236	5.00	4.37	4.40	4.64	5.00
4. Were special techniqu	ies successful	3	0	0	0	1	2	4	4.43	241/889	4.43	4.01	4.02	4.26	4.43

Course-Section:	PSYC 493 01			Term	- Fal	l 201	L						Enro	llment:	17
Title:	Advanced Topics In Psyc							-				Q	uestion	naires:	10
Instructor:	Anderson,Robert														
					Fre	quen	cies		Ins	tructor	Course	Org	UMBC	Level	Sect
	Questions				2	3	4	5	Mean	Rank	Mean	Mean	Mean	Mean	Mean
	Seminar														
1. Were assigned topics	relevant to the announced theme	7	0	0	0	0	0	3	5.00	1/67	5.00	4.80	4.60	4.59	5.00
2. Was the instructor ava	ailable for individual attention	7	0	0	0	0	1	2	4.67	36/66	4.67	4.19	4.55	4.60	4.67
3. Did research projects	contribute to what you learned	7	0	0	0	0	0	3	5.00	1/62	5.00	4.77	4.54	4.60	5.00
4. Did presentations con	bid presentations contribute to what you learned			0	0	0	0	3	5.00	1/68	5.00	4.64	4.59	4.56	5.00
5. Were criteria for grad	ing made clear	7	0	0	0	1	2	0	3.67	54/66	3.67	4.03	4.20	4.19	3.67

Credits Ea	arned	Cum. GP/	4	Expected	Grades	Reasons		Туре		Majors	
00-27	0	0.00-0.99	0	А	3	Required for Majors	5	Graduate	0	Major	8
28-55	0	1.00-1.99	0	В	2						
56-83	0	2.00-2.99	1	С	1	General	0	Under-grad	10	Non-major	2
84-150	2	3.00-3.49	1	D	0						
Grad.	0	3.50-4.00	3	F	0	Electives	1	**** - Means the	ere are not	enough responses	
				Р	0			to be significan	t		
				Ι	0	Other	2				
				?	3						

Course-Section: PSYC 601 03			Term	ı - Fal	<mark>l 201</mark>	1						Enro	llment:	11
Title: Special Topics In Psych											Q	uestion	naires:	10
Instructor: Borrero, John C														
				Fre	quen	cies		In	structor	Course	Org	UMBC	Level	Sect
Questions	NR	NA	1	2	3	4	5	Mean	Rank	Mean	Mean	Mean	Mean	Mean
General														
1. Did you gain new insights, skills from this course	0	0	0	0	0	0	10	5.00	1/1520	4.95	4.41	4.31	4.39	5.00
2. Did the instructor make clear the expected goals	0	0	0	0	0	0	10	5.00	1/1520	4.76	4.33	4.27	4.28	5.00
3. Did the exam questions reflect the expected goals	0	2	0	0	0	1	7	4.88	166/1291	4.63	4.31	4.33	4.38	4.88
4. Did other evaluations reflect the expected goals	0	0	0	0	0	1	9	4.90	106/1483	4.59	4.24	4.23	4.25	4.90
5. Did assigned readings contribute to what you learned	0 t	0	0	0	0	0	10	5.00	1/1417	4.74	4.27	4.08	4.13	5.00
6. Did written assignments contribute to what you learn	ed 0	0	0	0	1	0	9	4.80	135/1405	4.42	4.12	4.12	4.24	4.80
7. Was the grading system clearly explained	0	0	0	0	1	1	8	4.70	233/1504	4.76	4.33	4.16	4.21	4.70
8. How many times was class cancelled	0	0	0	0	0	8	2	4.20	1349/1519	4.64	4.71	4.70	4.77	4.20
9. How would you grade the overall teaching effectiven	ess 3	0	0	0	0	0	7	5.00	1/1495	4.55	4.09	4.11	4.20	5.00
Lecture														
1. Were the instructor's lectures well prepared	1	0	0	0	0	0	9	5.00	1/1459	4.88	4.50	4.47	4.48	5.00
2. Did the instructor seem interested in the subject	1	0	0	0	0	0	9	5.00	1/1460	5.00	4.77	4.74	4.77	5.00
3. Was lecture material presented and explained clearly	1	0	0	0	0	0	9	5.00	1/1455	4.94	4.39	4.32	4.31	5.00
4. Did the lectures contribute to what you learned	1	0	0	0	0	1	8	4.89	223/1456	4.94	4.38	4.34	4.32	4.89
5. Did audiovisual techniques enhance your understand	ing 1	0	0	0	1	2	6	4.56	272/1316	4.39	4.14	4.03	3.86	4.56
Discussion														
1. Did class discussions contribute to what you learned	0	0	0	0	0	3	7	4.70	271/1243	4.80	4.15	4.17	4.23	4.70
2. Were all students actively encouraged to participate	0	0	0	0	0	1	9	4.90	167/1241	4.82	4.28	4.33	4.39	4.90
3. Did the instructor encourage fair and open discussion	n 0	0	0	0	1	0	9	4.80	341/1236	4.79	4.37	4.40	4.47	4.80

Course-Section:	PSYC 601 03			Term	- Fal	<mark>l 201</mark> :	L						Enro	llment:	11
Title:	Special Topics In Psych							2				Q	uestion	naires:	10
Instructor:	Borrero, John C														
					Fre	quene	cies		Ins	tructor	Course	Org	UMBC	Level	Sect
	Questions	NR	NA	1	2	3	4	5	Mean	Rank	Mean	Mean	Mean	Mean	Mean
	Discussion														
4. Were special technique	es successful	0	4	0	1	0	0	5	4.50	186/889	4.26	4.01	4.02	4.06	4.50

Credits E	arned	Cum. GP/	4	Expected	Grades	Reasons		Туре		Majors	
00-27	1	0.00-0.99	0	А	6	Required for Majors	9	Graduate	7	Major	7
28-55	0	1.00-1.99	0	В	3						
56-83	0	2.00-2.99	0	С	0	General	0	Under-grad	3	Non-major	3
84-150	0	3.00-3.49	1	D	0						
Grad.	7	3.50-4.00	4	F	0	Electives	0	**** - Means the	ere are not	enough responses	
				Р	0			to be significant			
				I	0	Other	0				
				?	1						

Course-Section:	PSYC 601 05			Term	ı - Fal	<mark>l 201</mark>	1						Enro	llment:	18
Title:	Special Topics In Psych											Q	uestion	naires:	14
Instructor:	Dunleavy,Eric M														
					Fre	quen	cies		In	structor	Course	Org	UMBC	Level	Sect
	Questions	NR	NA	1	2	3	4	5	Mean	Rank	Mean	Mean	Mean	Mean	Mean
	General														
1. Did you gain new insi	ghts,skills from this course	0	0	0	0	0	1	13	4.93	112/1520	4.95	4.41	4.31	4.39	4.93
2. Did the instructor mal	ke clear the expected goals	0	0	0	0	1	3	10	4.64	388/1520	4.76	4.33	4.27	4.28	4.64
3. Did the exam question	ns reflect the expected goals	0	0	0	0	0	7	7	4.50	546/1291	4.63	4.31	4.33	4.38	4.50
4. Did other evaluations	reflect the expected goals	0	0	0	1	0	5	8	4.43	607/1483	4.59	4.24	4.23	4.25	4.43
5. Did assigned readings	Did assigned readings contribute to what you learned				0	1	3	9	4.62	273/1417	4.74	4.27	4.08	4.13	4.62
6. Did written assignmer	id written assignments contribute to what you learned				0	4	2	7	4.23	677/1405	4.42	4.12	4.12	4.24	4.23
7. Was the grading system	em clearly explained	0	0	0	0	1	1	12	4.79	165/1504	4.76	4.33	4.16	4.21	4.79
8. How many times was	class cancelled	0	0	0	0	1	0	13	4.86	693/1519	4.64	4.71	4.70	4.77	4.86
9. How would you grade	e the overall teaching effectiveness	3	0	0	0	0	7	4	4.36	532/1495	4.55	4.09	4.11	4.20	4.33
	Lecture														
1. Were the instructor's	lectures well prepared	1	0	0	0	1	0	12	4.85	304/1459	4.88	4.50	4.47	4.48	4.82
2. Did the instructor see	m interested in the subject	1	0	0	0	0	0	13	5.00	1/1460	5.00	4.77	4.74	4.77	5.00
3. Was lecture material	presented and explained clearly	1	0	0	0	0	1	12	4.92	130/1455	4.94	4.39	4.32	4.31	4.92
4. Did the lectures contr	ibute to what you learned	1	0	0	0	0	1	12	4.92	160/1456	4.94	4.38	4.34	4.32	4.96
5. Did audiovisual techni	iques enhance your understanding	0	0	0	1	1	5	7	4.29	508/1316	4.39	4.14	4.03	3.86	4.31
	Discussion														
1. Did class discussions	contribute to what you learned	0	0	0	0	0	2	12	4.86	164/1243	4.80	4.15	4.17	4.23	4.86
2. Were all students acti	ively encouraged to participate	0	0	0	0	0	3	11	4.79	293/1241	4.82	4.28	4.33	4.39	4.79
3. Did the instructor enc	ourage fair and open discussion	0	0	0	0	0	3	11	4.79	366/1236	4.79	4.37	4.40	4.47	4.79
4. Were special techniqu	ues successful	0	0	0	2	1	4	7	4.14	398/889	4.26	4.01	4.02	4.06	4.14

Course-Section:	PSYC 601 05			Term	- Fal	l 201	1						Enro	llment:	18
Title:	Special Topics In Psych											Q	uestion	naires:	14
Instructor:	Dunleavy,Eric M														
					Fre	quen	cies		In	structor	Course	Org	UMBC	Level	Sect
	Questions	NR	NA	1	2	3	4	5	Mean	Rank	Mean	Mean	Mean	Mean	Mean
	Laboratory														
1. Did the lab increase u	nderstanding of the material	13	0	0	0	1	0	0	3.00	****/164	****	4.26	4.15	3.66	****
2. Were you provided wi	th adequate background information	13	0	0	0	0	1	0	4.00	****/165	****	4.47	4.19	3.75	****
3. Were necessary mater	rials available for lab activities	13	0	0	0	0	1	0	4.00	****/160	****	4.60	4.45	3.91	****
4. Did the lab instructor	provide assistance	13	0	0	1	0	0	0	2.00	****/158	****	4.43	4.36	3.59	****
5. Were requirements fo	Nere requirements for lab reports clearly specified					0	1	0	4.00	****/150	****	4.33	4.05	3.71	****
	Seminar														
1. Were assigned topics	relevant to the announced theme	11	0	0	0	0	0	3	5.00	****/67	****	4.80	4.60	4.62	****
2. Was the instructor ava	ailable for individual attention	11	0	0	0	0	0	3	5.00	****/66	****	4.19	4.55	4.62	****
3. Did research projects	contribute to what you learned	11	1	0	0	0	1	1	4.50	****/62	****	4.77	4.54	4.59	****
4. Did presentations con	tribute to what you learned	11	0	0	0	0	2	1	4.33	****/68	****	4.64	4.59	4.62	****
5. Were criteria for gradi	ing made clear	11	0	0	0	1	1	1	4.00	****/66	****	4.03	4.20	4.26	****
	Field Work														
1. Did field experience co	ontribute to what you learned	13	0	0	0	0	1	0	4.00	****/32	****	****	4.36	4.44	****
2. Did you clearly unders	stand your evaluation criteria	13	0	0	0	1	0	0	3.00	****/31	****	****	4.15	4.39	****
3. Was the instructor ava	ailable for consultation	13	0	0	0	0	1	0	4.00	****/23	****	****	4.48	4.56	****
4. To what degree could	you discuss your evaluations	13	0	0	0	0	1	0	4.00	****/27	****	****	4.23	4.32	****
5. Did conferences help	you carry out field activities	13	0	0	0	0	1	0	4.00	****/20	****	****	4.23	4.52	****
	Self Paced														
1. Did self-paced system	contribute to what you learned	13	0	0	0	0	1	0	4.00	****/24	****	3.73	4.17	4.13	****
2. Did study questions m	nake clear the expected goal	13	0	0	0	0	1	0	4.00	****/15	****	3.74	4.17	4.48	****
3. Were your contacts w	ith the instructor helpful	13	0	0	0	0	1	0	4.00	****/22	****	3.56	4.07	4.67	****

Course-Section:	PSYC 601 05			Term	- Fall	201	L						Enro	llment:	18
Title:	Special Topics In Psych											Q	uestion	naires:	14
Instructor:	Dunleavy,Eric M														
					Fre	quene	cies		Ins	structor	Course	Org	UMBC	Level	Sect
	Questions	NR	NA	1	2	3	4	5	Mean	Rank	Mean	Mean	Mean	Mean	Mean
	Self Paced														
4. Was the feedback/tute	oring by proctors helpful	13	0	0	0	0	1	0	4.00	****/15	****	3.84	4.06	4.90	****
5. Were there enough pr	roctors for all the students	13	0	0	0	0	1	0	4.00	****/12	****	3.95	4.16	4.68	****

Credits Ea	arned	Cum. GP/	4	Expected	Grades	Reasons		Туре		Majors	
00-27	2	0.00-0.99	0	А	8	Required for Majors	8	Graduate	5	Major	13
28-55	0	1.00-1.99	0	В	2						
56-83	0	2.00-2.99	0	С	0	General	0	Under-grad	9	Non-major	1
84-150	1	3.00-3.49	1	D	0						
Grad.	5	3.50-4.00	5	F	0	Electives	1	**** - Means the	ere are not	enough responses	
				Р	0			to be significant			
				Ι	0	Other	1				
				?	4						

Course-Section:	PSYC 601 05			Term	ı - Fal	l 201	1						Enro	llment:	18
Title:	Special Topics In Psych											Q	uestion	naires:	14
Instructor:	Mueller,Lorin M														
					Fre	quen	cies		In	structor	Course	Org	UMBC	Level	Sect
	Questions	NR	NA	1	2	3	4	5	Mean	Rank	Mean	Mean	Mean	Mean	Mean
	General														
1. Did you gain new insi	ghts,skills from this course	0	0	0	0	0	1	13	4.93	112/1520	4.95	4.41	4.31	4.39	4.93
2. Did the instructor ma	ke clear the expected goals	0	0	0	0	1	3	10	4.64	388/1520	4.76	4.33	4.27	4.28	4.64
3. Did the exam question	ns reflect the expected goals	0	0	0	0	0	7	7	4.50	546/1291	4.63	4.31	4.33	4.38	4.50
4. Did other evaluations	reflect the expected goals	0	0	0	1	0	5	8	4.43	607/1483	4.59	4.24	4.23	4.25	4.43
5. Did assigned readings	s contribute to what you learned	1	0	0	0	1	3	9	4.62	273/1417	4.74	4.27	4.08	4.13	4.62
6. Did written assignmer	nts contribute to what you learned	1	0	0	0	4	2	7	4.23	677/1405	4.42	4.12	4.12	4.24	4.23
7. Was the grading syste	em clearly explained	0	0	0	0	1	1	12	4.79	165/1504	4.76	4.33	4.16	4.21	4.79
8. How many times was	class cancelled	0	0	0	0	1	0	13	4.86	693/1519	4.64	4.71	4.70	4.77	4.86
9. How would you grade	e the overall teaching effectiveness	4	0	0	0	0	7	3	4.30	605/1495	4.55	4.09	4.11	4.20	4.33
	Lecture														
1. Were the instructor's	lectures well prepared	4	0	0	0	1	0	9	4.80	374/1459	4.88	4.50	4.47	4.48	4.82
2. Did the instructor see	m interested in the subject	3	0	0	0	0	0	11	5.00	1/1460	5.00	4.77	4.74	4.77	5.00
3. Was lecture material	presented and explained clearly	3	0	0	0	0	1	10	4.91	163/1455	4.94	4.39	4.32	4.31	4.92
4. Did the lectures contr	ibute to what you learned	3	0	0	0	0	0	11	5.00	1/1456	4.94	4.38	4.34	4.32	4.96
5. Did audiovisual techn	iques enhance your understanding	2	0	0	1	1	3	7	4.33	462/1316	4.39	4.14	4.03	3.86	4.31
	Discussion							-							
1. Did class discussions	contribute to what you learned	0	0	0	0	0	2	12	4.86	164/1243	4.80	4.15	4.17	4.23	4.86
2. Were all students acti	vely encouraged to participate	0	0	0	0	0	3	11	4.79	293/1241	4.82	4.28	4.33	4.39	4.79
3. Did the instructor end	ourage fair and open discussion	0	0	0	0	0	3	11	4.79	366/1236	4.79	4.37	4.40	4.47	4.79
4. Were special techniqu	ies successful	0	0	0	2	1	4	7	4.14	398/889	4.26	4.01	4.02	4.06	4.14

Course-Section:	PSYC 601 05			Term	- Fal	l 201	1						Enro	llment:	18
Title:	Special Topics In Psych											Q	uestion	naires:	14
Instructor:	Mueller,Lorin M														
					Fre	quen	cies		In	structor	Course	Org	UMBC	Level	Sect
	Questions	NR	NA	1	2	3	4	5	Mean	Rank	Mean	Mean	Mean	Mean	Mean
	Laboratory														
1. Did the lab increase u	nderstanding of the material	13	0	0	0	1	0	0	3.00	****/164	****	4.26	4.15	3.66	****
2. Were you provided wi	th adequate background information	13	0	0	0	0	1	0	4.00	****/165	****	4.47	4.19	3.75	****
3. Were necessary mate	rials available for lab activities	13	0	0	0	0	1	0	4.00	****/160	****	4.60	4.45	3.91	****
4. Did the lab instructor	provide assistance	13	0	0	1	0	0	0	2.00	****/158	****	4.43	4.36	3.59	****
5. Were requirements fo	r lab reports clearly specified	13	0	0	0	0	1	0	4.00	****/150	****	4.33	4.05	3.71	****
	Seminar														
1. Were assigned topics	relevant to the announced theme	11	0	0	0	0	0	3	5.00	****/67	****	4.80	4.60	4.62	****
2. Was the instructor ava	ailable for individual attention	11	0	0	0	0	0	3	5.00	****/66	****	4.19	4.55	4.62	****
3. Did research projects	contribute to what you learned	11	1	0	0	0	1	1	4.50	****/62	****	4.77	4.54	4.59	****
4. Did presentations con	tribute to what you learned	11	0	0	0	0	2	1	4.33	****/68	****	4.64	4.59	4.62	****
5. Were criteria for gradi	ing made clear	11	0	0	0	1	1	1	4.00	****/66	****	4.03	4.20	4.26	****
	Field Work														
1. Did field experience c	ontribute to what you learned	13	0	0	0	0	1	0	4.00	****/32	****	****	4.36	4.44	****
2. Did you clearly unders	stand your evaluation criteria	13	0	0	0	1	0	0	3.00	****/31	****	****	4.15	4.39	****
3. Was the instructor ava	ailable for consultation	13	0	0	0	0	1	0	4.00	****/23	****	****	4.48	4.56	****
4. To what degree could	you discuss your evaluations	13	0	0	0	0	1	0	4.00	****/27	****	****	4.23	4.32	****
5. Did conferences help	you carry out field activities	13	0	0	0	0	1	0	4.00	****/20	****	****	4.23	4.52	****
	Self Paced														
1. Did self-paced system	contribute to what you learned	13	0	0	0	0	1	0	4.00	****/24	****	3.73	4.17	4.13	****
2. Did study questions m	nake clear the expected goal	13	0	0	0	0	1	0	4.00	****/15	****	3.74	4.17	4.48	****
3. Were your contacts w	ith the instructor helpful	13	0	0	0	0	1	0	4.00	****/22	****	3.56	4.07	4.67	****

Run Date: 1/31/2012 1:40:01 PM

Course-Section:	PSYC 601 05			Term	- Fal	l 201	L						Enro	llment:	18
Title:	Special Topics In Psych							2				Q	uestion	naires:	14
Instructor:	Mueller,Lorin M														
					Fre	quen	cies		Ins	structor	Course	Org	UMBC	Level	Sect
	Questions	NR	NA	1	2	3	4	5	Mean	Rank	Mean	Mean	Mean	Mean	Mean
	Self Paced														
4. Was the feedback/tute	oring by proctors helpful	13	0	0	0	0	1	0	4.00	****/15	****	3.84	4.06	4.90	****
5. Were there enough pr	roctors for all the students	13	0	0	0	0	1	0	4.00	****/12	****	3.95	4.16	4.68	****

Credits Ea	arned	Cum. GP/	4	Expected	Grades	Reasons		Туре		Majors	
00-27	2	0.00-0.99	0	А	8	Required for Majors	8	Graduate	5	Major	13
28-55	0	1.00-1.99	0	В	2						
56-83	0	2.00-2.99	0	С	0	General	0	Under-grad	9	Non-major	1
84-150	1	3.00-3.49	1	D	0						
Grad.	5	3.50-4.00	5	F	0	Electives	1	**** - Means the	ere are not	enough responses	
				Р	0			to be significant			
				Ι	0	Other	1				
				?	4						

Course-Section:	PSYC 602 01			Term	ı - Fal	<mark>l 201</mark>	1						Enro	llment:	10
Title:	Bio,Cog. & Dev Bases											Q	uestion	naires:	9
Instructor:	Baker,Linda														
					Fre	quen	cies		In	structor	Course	Org	UMBC	Level	Sect
	Questions	NR	NA	1	2	3	4	5	Mean	Rank	Mean	Mean	Mean	Mean	Mean
	General														
1. Did you gain new insi	ights,skills from this course	0	0	0	0	0	3	6	4.67	399/1520	4.67	4.41	4.31	4.39	4.67
2. Did the instructor ma	ke clear the expected goals	0	0	0	0	2	3	4	4.22	921/1520	4.22	4.33	4.27	4.28	4.22
4. Did other evaluations	reflect the expected goals	0	0	0	0	1	6	2	4.11	949/1483	4.11	4.24	4.23	4.25	4.11
5. Did assigned readings	s contribute to what you learned	0	0	0	0	1	5	3	4.22	641/1417	4.22	4.27	4.08	4.13	4.22
6. Did written assignme	nts contribute to what you learned	0	0	0	0	1	8	0	3.89	977/1405	3.89	4.12	4.12	4.24	3.89
7. Was the grading system	em clearly explained	0	0	0	1	0	4	4	4.22	781/1504	4.22	4.33	4.16	4.21	4.22
8. How many times was	class cancelled	0	0	0	0	0	9	0	4.00	1435/1519	4.00	4.71	4.70	4.77	4.00
9. How would you grade	e the overall teaching effectiveness	2	0	0	0	2	5	0	3.71	1166/1495	3.71	4.09	4.11	4.20	3.71
	Lecture														
1. Were the instructor's	lectures well prepared	1	0	0	0	1	2	5	4.50	833/1459	4.50	4.50	4.47	4.48	4.50
2. Did the instructor see	m interested in the subject	1	0	0	0	0	2	6	4.75	903/1460	4.88	4.77	4.74	4.77	4.88
3. Was lecture material	presented and explained clearly	1	0	0	0	1	2	5	4.50	637/1455	4.50	4.39	4.32	4.31	4.50
4. Did the lectures contr	ibute to what you learned	1	0	1	0	0	3	4	4.13	1039/1456	4.13	4.38	4.34	4.32	4.13
5. Did audiovisual techn	iques enhance your understanding	2	0	1	1	1	3	1	3.29	1148/1316	3.29	4.14	4.03	3.86	3.29
	Discussion														
1. Did class discussions	contribute to what you learned	0	0	0	1	0	3	5	4.33	567/1243	4.33	4.15	4.17	4.23	4.33
2. Were all students act	ively encouraged to participate	0	0	0	0	0	2	7	4.78	303/1241	4.78	4.28	4.33	4.39	4.78
3. Did the instructor end	courage fair and open discussion	0	0	0	0	1	3	5	4.44	694/1236	4.44	4.37	4.40	4.47	4.44
4. Were special techniqu	ues successful	0	3	1	1	1	0	3	3.50	709/889	3.50	4.01	4.02	4.06	3.50
	Seminar														
1. Were assigned topics	relevant to the announced theme	6	0	0	0	0	1	2	4.67	42/67	4.67	4.80	4.60	4.62	4.67

Course-Section:	PSYC 602 01			Term	- Fal	l 201	1						Enro	llment:	10
Title:	Bio,Cog. & Dev Bases							2				Q	uestion	naires:	9
Instructor:	Baker,Linda														
					Fre	quen	cies		In	structor	Course	Org	UMBC	Level	Sect
	Questions	NR	NA	1	2	3	4	5	Mean	Rank	Mean	Mean	Mean	Mean	Mean
	Seminar														
2. Was the instructor ava	ailable for individual attention	6	0	0	0	1	2	0	3.67	60/66	3.67	4.19	4.55	4.62	3.67
3. Did research projects	contribute to what you learned	6	1	0	0	0	2	0	4.00	****/62	****	4.77	4.54	4.59	****
4. Did presentations cont	tribute to what you learned	6	0	0	0	0	1	2	4.67	39/68	4.67	4.64	4.59	4.62	4.67
5. Were criteria for gradi	ng made clear	6	0	0	0	1	1	1	4.00	38/66	4.00	4.03	4.20	4.26	4.00

Credits Ea	arned	Cum. GP/	4	Expected	Grades	Reasons		Туре		Majors	
00-27	2	0.00-0.99	0	А	3	Required for Majors	8	Graduate	5	Major	0
28-55	0	1.00-1.99	0	В	1						
56-83	0	2.00-2.99	0	С	0	General	0	Under-grad	4	Non-major	9
84-150	0	3.00-3.49	0	D	0						
Grad.	5	3.50-4.00	4	F	0	Electives	0	**** - Means the	ere are not	enough responses	
				Р	0			to be significant	:		
				I	0	Other	0				
				?	4						

Course-Section:	PSYC 602 01			Term	ı - Fal	l 201	1						Enro	llment:	10
Title:	Bio,Cog. & Dev Bases											Q	uestion	naires:	9
Instructor:	Waldstein,Shari														
					Fre	quen	cies		In	structor	Course	Org	UMBC	Level	Sect
	Questions	NR	NA	1	2	3	4	5	Mean	Rank	Mean	Mean	Mean	Mean	Mean
	General														
1. Did you gain new insig	ghts,skills from this course	0	0	0	0	0	3	6	4.67	399/1520	4.67	4.41	4.31	4.39	4.67
2. Did the instructor mak	e clear the expected goals	0	0	0	0	2	3	4	4.22	921/1520	4.22	4.33	4.27	4.28	4.22
4. Did other evaluations	reflect the expected goals	0	0	0	0	1	6	2	4.11	949/1483	4.11	4.24	4.23	4.25	4.11
5. Did assigned readings	contribute to what you learned	0	0	0	0	1	5	3	4.22	641/1417	4.22	4.27	4.08	4.13	4.22
6. Did written assignmer	ts contribute to what you learned	0	0	0	0	1	8	0	3.89	977/1405	3.89	4.12	4.12	4.24	3.89
7. Was the grading syste	em clearly explained	0	0	0	1	0	4	4	4.22	781/1504	4.22	4.33	4.16	4.21	4.22
8. How many times was	class cancelled	0	0	0	0	0	9	0	4.00	1435/1519	4.00	4.71	4.70	4.77	4.00
9. How would you grade	the overall teaching effectiveness	3	4	0	0	0	1	1	4.50	****/1495	3.71	4.09	4.11	4.20	3.71
	Lecture														
2. Did the instructor see	m interested in the subject	5	0	0	0	0	0	4	5.00	1/1460	4.88	4.77	4.74	4.77	4.88
3. Was lecture material p	presented and explained clearly	8	0	0	0	0	0	1	5.00	****/1455	4.50	4.39	4.32	4.31	4.50
	Discussion														
1. Did class discussions of	contribute to what you learned	0	0	0	1	0	3	5	4.33	567/1243	4.33	4.15	4.17	4.23	4.33
2. Were all students active	vely encouraged to participate	0	0	0	0	0	2	7	4.78	303/1241	4.78	4.28	4.33	4.39	4.78
3. Did the instructor enc	ourage fair and open discussion	0	0	0	0	1	3	5	4.44	694/1236	4.44	4.37	4.40	4.47	4.44
4. Were special techniqu	es successful	0	3	1	1	1	0	3	3.50	709/889	3.50	4.01	4.02	4.06	3.50
	Seminar														
1. Were assigned topics	relevant to the announced theme	6	0	0	0	0	1	2	4.67	42/67	4.67	4.80	4.60	4.62	4.67
2. Was the instructor ava	ailable for individual attention	6	0	0	0	1	2	0	3.67	60/66	3.67	4.19	4.55	4.62	3.67
3. Did research projects	contribute to what you learned	6	1	0	0	0	2	0	4.00	****/62	****	4.77	4.54	4.59	****
4. Did presentations con	tribute to what you learned	6	0	0	0	0	1	2	4.67	39/68	4.67	4.64	4.59	4.62	4.67

Course-Section:	PSYC 602 01			Term	- Fall	201	L						Enro	liment:	10
Title:	Bio,Cog. & Dev Bases											Q	uestion	naires:	9
Instructor:	Waldstein,Shari														
					Fre	quene	cies		Inst	ructor	Course	Org	UMBC	Level	Sect
	Questions	NR	NA	1	2	3	4	5	Mean	Rank	Mean	Mean	Mean	Mean	Mean
	Seminar														
5. Were criteria for grad	ing made clear	6	0	0	0	1	1	1	4.00	38/66	4.00	4.03	4.20	4.26	4.00

Credits E	arned	Cum. GP/	4	Expected	Grades	Reasons		Туре		Majors	
00-27	2	0.00-0.99	0	А	3	Required for Majors	8	Graduate	5	Major	0
28-55	0	1.00-1.99	0	В	1						
56-83	0	2.00-2.99	0	С	0	General	0	Under-grad	4	Non-major	9
84-150	0	3.00-3.49	0	D	0						
Grad.	5	3.50-4.00	4	F	0	Electives	0	**** - Means the	ere are not	enough responses	
				Р	0			to be significant			
				Ι	0	Other	0				
				?	4						

Course-Section: PSYC 605 1			Term	ı - Fal	l 201	1						Enro	llment:	13
Title: Learning And Cognition											Q	uestion	naires:	12
Instructor: Sigurdsson,Sigu														
				Fre	quen	cies		Ins	structor	Course	Org	UMBC	Level	Sect
Questions	NR	NA	1	2	3	4	5	Mean	Rank	Mean	Mean	Mean	Mean	Mean
General														
1. Did you gain new insights, skills from this course	0	0	0	0	2	1	9	4.58	504/1520	4.58	4.41	4.31	4.39	4.58
2. Did the instructor make clear the expected goals	0	0	0	0	1	1	10	4.75	249/1520	4.75	4.33	4.27	4.28	4.75
3. Did the exam questions reflect the expected goals	0	0	0	0	1	2	9	4.67	386/1291	4.67	4.31	4.33	4.38	4.67
4. Did other evaluations reflect the expected goals	0	0	0	0	1	3	8	4.58	417/1483	4.58	4.24	4.23	4.25	4.58
5. Did assigned readings contribute to what you learned	0	0	0	0	4	1	7	4.25	614/1417	4.25	4.27	4.08	4.13	4.25
6. Did written assignments contribute to what you learned	1	6	0	0	2	1	2	4.00	843/1405	4.00	4.12	4.12	4.24	4.00
7. Was the grading system clearly explained	0	0	0	0	1	2	9	4.67	272/1504	4.67	4.33	4.16	4.21	4.67
8. How many times was class cancelled	0	0	0	0	0	0	12	5.00	1/1519	5.00	4.71	4.70	4.77	5.00
9. How would you grade the overall teaching effectiveness	2	0	1	0	0	5	4	4.10	822/1495	4.10	4.09	4.11	4.20	4.10
Lecture														
1. Were the instructor's lectures well prepared	0	0	0	0	1	2	9	4.67	616/1459	4.67	4.50	4.47	4.48	4.67
2. Did the instructor seem interested in the subject	0	0	0	0	1	1	10	4.75	903/1460	4.75	4.77	4.74	4.77	4.75
3. Was lecture material presented and explained clearly	1	0	0	0	1	1	9	4.73	374/1455	4.73	4.39	4.32	4.31	4.73
4. Did the lectures contribute to what you learned	0	0	0	0	1	4	7	4.50	683/1456	4.50	4.38	4.34	4.32	4.50
5. Did audiovisual techniques enhance your understanding	0	0	0	0	2	7	3	4.08	680/1316	4.08	4.14	4.03	3.86	4.08
Discussion														
1. Did class discussions contribute to what you learned	3	0	0	1	2	4	2	3.78	921/1243	3.78	4.15	4.17	4.23	3.78
2. Were all students actively encouraged to participate	3	0	0	0	3	1	5	4.22	792/1241	4.22	4.28	4.33	4.39	4.22
3. Did the instructor encourage fair and open discussion	3	0	0	1	0	5	3	4.11	911/1236	4.11	4.37	4.40	4.47	4.11

Course-Section:	PSYC 605 1			Term	- Fall	201	L						Enro	llment:	13
Title:	Learning And Cognition											Q	uestion	naires:	12
Instructor:	Sigurdsson,Sigu														
					Free	quene	cies		Ins	structor	Course	Org	UMBC	Level	Sect
	Questions	NR	NA	1	2	3	4	5	Mean	Rank	Mean	Mean	Mean	Mean	Mean
	Discussion														
4. Were special technique	es successful	4	1	1	1	0	3	2	3.57	688/889	3.57	4.01	4.02	4.06	3.57

Credits Earned		Cum. GPA		Expected	Grades	Reasons	Туре		Majors		
00-27	1	0.00-0.99	0	А	6	Required for Majors	9	Graduate	4	Major	1
28-55	0	1.00-1.99	0	В	1						
56-83	0	2.00-2.99	0	С	1	General	0	Under-grad	8	Non-major	11
84-150	0	3.00-3.49	1	D	0						
Grad.	4	3.50-4.00	3.50-4.00 0 F 0 Electives		Electives	0	0 **** - Means there are not enough responses				
				Р	0			to be significant			
				Ι	0	Other	0				
				?	4						

Course-Section:	Course-Section: PSYC 606 01			Term - Fall 2011									Enrollment:			
Title: Adult Psychopathology								9				Q	uestion	naires:	6	
Instructor:																
				Fre	quen	cies		Ins	structor	Course	Org	UMBC	Level	Sect		
	NR	NA	1	2	3	4	5	Mean	Rank	Mean	Mean	Mean	Mean	Mean		
	General															
1. Did you gain new insig	ghts,skills from this course	0	0	0	0	1	2	3	4.33	838/1520	4.33	4.41	4.31	4.39	4.33	
2. Did the instructor mak	e clear the expected goals	0	0	0	0	2	1	3	4.17	972/1520	4.17	4.33	4.27	4.28	4.17	
3. Did the exam question	ns reflect the expected goals	0	2	0	0	1	1	2	4.25	816/1291	4.25	4.31	4.33	4.38	4.25	
4. Did other evaluations	reflect the expected goals	0	0	0	0	1	0	5	4.67	324/1483	4.67	4.24	4.23	4.25	4.67	
5. Did assigned readings	contribute to what you learned	0	0	0	0	0	1	5	4.83	106/1417	4.83	4.27	4.08	4.13	4.83	
6. Did written assignmen	ts contribute to what you learned	0	0	0	0	0	3	3	4.50	385/1405	4.50	4.12	4.12	4.24	4.50	
7. Was the grading syste	m clearly explained	0	0	0	0	1	1	4	4.50	437/1504	4.50	4.33	4.16	4.21	4.50	
8. How many times was	class cancelled	0	0	0	0	0	0	6	5.00	1/1519	5.00	4.71	4.70	4.77	5.00	
9. How would you grade	the overall teaching effectiveness	1	0	0	0	2	1	2	4.00	891/1495	4.00	4.09	4.11	4.20	4.00	
	Lecture															
1. Were the instructor's l	ectures well prepared	0	0	0	0	2	0	4	4.33	1028/1459	4.33	4.50	4.47	4.48	4.33	
2. Did the instructor seer	n interested in the subject	0	0	0	0	1	1	4	4.50	1195/1460	4.50	4.77	4.74	4.77	4.50	
3. Was lecture material p	presented and explained clearly	0	0	0	0	0	2	4	4.67	450/1455	4.67	4.39	4.32	4.31	4.67	
4. Did the lectures contri	4. Did the lectures contribute to what you learned				0	0	1	5	4.83	280/1456	4.83	4.38	4.34	4.32	4.83	
5. Did audiovisual technic	0	0	0	0	2	2	2	4.00	729/1316	4.00	4.14	4.03	3.86	4.00		
1. Did class discussions c	0	0	0	0	0	2	4	4.67	298/1243	4.67	4.15	4.17	4.23	4.67		
2. Were all students activ	vely encouraged to participate	0	0	0	0	0	2	4	4.67	415/1241	4.67	4.28	4.33	4.39	4.67	
3. Did the instructor enco	ourage fair and open discussion	0	0	0	0	0	1	5	4.83	302/1236	4.83	4.37	4.40	4.47	4.83	

Course-Section:	tion: PSYC 606 01			Term	- Fall	l 201:	L						Enro	llment:	7
Title:	Adult Psychopathology											Q	uestion	naires:	6
Instructor:	Murphy,Christop														
					Fre	quen	cies		Ins	tructor	Course	Org	UMBC	Level	Sect
	Questions	NR	NA	1	2	3	4	5	Mean	Rank	Mean	Mean	Mean	Mean	Mean
	Discussion														
4. Were special techniqu	es successful	0	1	0	0	1	1	3	4.40	255/889	4.40	4.01	4.02	4.06	4.40

Credits Earned		Cum. GPA		Expected Grades		Reasons	Туре		Majors			
00-27	0	0.00-0.99	1	А	4	Required for Majors	6	Graduate	5	Major	0	
28-55	0	1.00-1.99	0	В	2							
56-83	0	2.00-2.99	0	С	0	General	0	Under-grad	1	Non-major	6	
84-150	0	3.00-3.49	0	D	0							
Grad.	5	3.50-4.00 0 F 0		0	Electives	0	**** - Means the	ere are not enough responses				
				Р	0			to be significant				
				Ι	0	Other	0					
				?	0							

Course-Section:	PSYC 611 1			Term	- Fal	<mark> 201</mark> :	1						Enro	llment:	13
Title:	Data Analytic Proc I											Q	uestion	naires:	13
Instructor:	Pitts,Steven C														
					Fre	quen	cies		In	structor	Course	Org	UMBC	Level	Sect
	Questions	NR	NA	1	2	3	4	5	Mean	Rank	Mean	Mean	Mean	Mean	Mean
	General														
1. Did you gain new insi	ghts,skills from this course	0	0	0	1	1	0	11	4.62	465/1520	4.62	4.41	4.31	4.39	4.62
2. Did the instructor ma	ke clear the expected goals	0	0	0	0	2	4	7	4.38	747/1520	4.38	4.33	4.27	4.28	4.38
3. Did the exam question	ns reflect the expected goals	0	0	0	1	0	5	7	4.38	713/1291	4.38	4.31	4.33	4.38	4.38
4. Did other evaluations	reflect the expected goals	0	1	0	1	0	6	5	4.25	800/1483	4.25	4.24	4.23	4.25	4.25
5. Did assigned readings	s contribute to what you learned	0	2	0	0	3	2	6	4.27	596/1417	4.27	4.27	4.08	4.13	4.27
6. Did written assignmer	nts contribute to what you learned	0	2	2	0	0	3	6	4.00	843/1405	4.00	4.12	4.12	4.24	4.00
7. Was the grading syste	em clearly explained	0	0	0	0	2	6	5	4.23	770/1504	4.23	4.33	4.16	4.21	4.23
8. How many times was	class cancelled	0	0	0	0	0	0	13	5.00	1/1519	5.00	4.71	4.70	4.77	5.00
9. How would you grade	e the overall teaching effectiveness	0	0	0	0	1	7	5	4.31	605/1495	4.31	4.09	4.11	4.20	4.31
	Lecture														
1. Were the instructor's	lectures well prepared	0	0	0	1	0	6	6	4.31	1055/1459	4.31	4.50	4.47	4.48	4.31
2. Did the instructor see	m interested in the subject	0	0	0	0	0	0	13	5.00	1/1460	5.00	4.77	4.74	4.77	5.00
3. Was lecture material	presented and explained clearly	0	0	1	1	3	6	2	3.54	1310/1455	3.54	4.39	4.32	4.31	3.54
4. Did the lectures contr	ibute to what you learned	0	0	1	1	2	2	7	4.00	1094/1456	4.00	4.38	4.34	4.32	4.00
5. Did audiovisual techn	iques enhance your understanding	0	12	0	0	1	0	0	3.00	****/1316	****	4.14	4.03	3.86	****
	Discussion		-				-								c
1. Did class discussions	contribute to what you learned	4	0	4	3	1	1	0	1.89	1240/1243	1.89	4.15	4.17	4.23	1.89
2. Were all students acti	ively encouraged to participate	4	0	4	1	2	2	0	2.22	1235/1241	2.22	4.28	4.33	4.39	2.22
3. Did the instructor end	ourage fair and open discussion	4	0	4	1	4	0	0	2.00	1231/1236	2.00	4.37	4.40	4.47	2.00
4. Were special techniqu	ues successful	4	8	0	0	1	0	0	3.00	****/889	****	4.01	4.02	4.06	****

Course-Section: PSYC 611 1			Term	ı - Fal	<mark>l 201</mark>	1						Enro	llment:	13
Title: Data Analytic Proc I											Q	uestion	naires:	13
Instructor: Pitts,Steven C														
				Fre	quen	cies		In	structor	Course	Org	UMBC	Level	Sect
Questions	NR	NA	1	2	3	4	5	Mean	Rank	Mean	Mean	Mean	Mean	Mean
Laboratory														
1. Did the lab increase understanding of the material	12	0	0	0	0	0	1	5.00	****/164	****	4.26	4.15	3.66	****
2. Were you provided with adequate background information	ו 12	0	0	0	0	0	1	5.00	****/165	****	4.47	4.19	3.75	****
3. Were necessary materials available for lab activities	12	0	0	0	0	0	1	5.00	****/160	****	4.60	4.45	3.91	****
4. Did the lab instructor provide assistance	12	0	0	0	0	0	1	5.00	****/158	****	4.43	4.36	3.59	****
5. Were requirements for lab reports clearly specified	12	0	0	0	0	0	1	5.00	****/150	****	4.33	4.05	3.71	****
Field Work			-		-	-					-			
4. To what degree could you discuss your evaluations	12	0	0	0	0	1	0	4.00	****/27	****	****	4.23	4.32	****

Credits E	arned	Cum. GP/	4	Expected	Grades	Reasons		Туре		Majors	
00-27	1	0.00-0.99	2	А	5	Required for Majors	12	Graduate	10	Major	0
28-55	0	1.00-1.99	0	В	7						
56-83	0	2.00-2.99	0	С	1	General	0	Under-grad	3	Non-major	13
84-150	0	3.00-3.49	0	D	0						
Grad.	10	3.50-4.00	1	F	0	Electives	1	**** - Means the	ere are not	enough responses	
				Р	0			to be significan	t		
				Ι	0	Other	0				
				?	0						

Course-Section:	PSYC 611L 1			Term	ı - Fal	<mark>l 201</mark> :	1						Enro	llment:	11
Title:	Data Analytic Proc. I La											Q	uestion	naires:	11
Instructor:	Pitts,Steven C														
					Fre	quen	cies		In	structor	Course	Org	UMBC	Level	Sect
	Questions	NR	NA	1	2	3	4	5	Mean	Rank	Mean	Mean	Mean	Mean	Mear
	General														
1. Did you gain new insi	ghts,skills from this course	0	0	0	2	0	3	6	4.18	991/1520	4.18	4.41	4.31	4.39	4.18
2. Did the instructor mal	ke clear the expected goals	0	0	0	0	2	3	6	4.36	772/1520	4.36	4.33	4.27	4.28	4.36
3. Did the exam question	ns reflect the expected goals	0	5	0	0	1	1	4	4.50	546/1291	4.50	4.31	4.33	4.38	4.50
4. Did other evaluations	reflect the expected goals	0	1	0	1	0	2	7	4.50	493/1483	4.50	4.24	4.23	4.25	4.50
5. Did assigned readings	s contribute to what you learned	0	3	0	0	4	2	2	3.75	1040/1417	3.75	4.27	4.08	4.13	3.75
6. Did written assignmer	written assignments contribute to what you learned				0	2	1	5	4.00	843/1405	4.00	4.12	4.12	4.24	4.00
7. Was the grading syste	s the grading system clearly explained				0	0	7	4	4.36	619/1504	4.36	4.33	4.16	4.21	4.36
8. How many times was	class cancelled	0	0	0	0	0	0	11	5.00	1/1519	5.00	4.71	4.70	4.77	5.00
9. How would you grade	the overall teaching effectiveness	1	0	0	0	2	6	2	4.00	891/1495	4.00	4.09	4.11	4.20	4.00
	Lecture														
1. Were the instructor's	lectures well prepared	2	0	0	0	1	4	4	4.33	1028/1459	4.33	4.50	4.47	4.48	4.33
2. Did the instructor see	m interested in the subject	2	0	0	0	1	4	4	4.33	1303/1460	4.33	4.77	4.74	4.77	4.33
3. Was lecture material	presented and explained clearly	2	0	0	1	2	4	2	3.78	1232/1455	3.78	4.39	4.32	4.31	3.78
4. Did the lectures contr	ibute to what you learned	2	0	1	0	3	0	5	3.89	1180/1456	3.89	4.38	4.34	4.32	3.89
5. Did audiovisual techni	iques enhance your understanding	2	0	0	0	1	4	4	4.33	462/1316	4.33	4.14	4.03	3.86	4.33
	Discussion														
1. Did class discussions	contribute to what you learned	5	0	0	2	2	2	0	3.00	1187/1243	3.00	4.15	4.17	4.23	3.00
2. Were all students acti	vely encouraged to participate	5	0	2	0	2	2	0	2.67	1224/1241	2.67	4.28	4.33	4.39	2.67
3. Did the instructor end	ourage fair and open discussion	5	0	2	0	2	2	0	2.67	1222/1236	2.67	4.37	4.40	4.47	2.67
	Laboratory														
1. Did the lab increase u	inderstanding of the material	8	0	0	0	1	0	2	4.33	66/164	4.33	4.26	4.15	3.66	4.33

Course-Section: PSYC 611L 1			Term	ı - Fal	l 201	L						Enro	llment:	11
Title: Data Analytic Proc. I La											Q	uestion	naires:	11
Instructor: Pitts,Steven C														
				Fre	quene	cies		Ins	structor	Course	Org	UMBC	Level	Sect
Questions	NR	NA	1	2	3	4	5	Mean	Rank	Mean	Mean	Mean	Mean	Mean
Laboratory														
2. Were you provided with adequate background information	8	0	0	0	0	0	3	5.00	1/165	5.00	4.47	4.19	3.75	5.00
3. Were necessary materials available for lab activities	8	0	0	0	0	0	3	5.00	1/160	5.00	4.60	4.45	3.91	5.00
4. Did the lab instructor provide assistance	8	0	0	0	1	0	2	4.33	94/158	4.33	4.43	4.36	3.59	4.33
5. Were requirements for lab reports clearly specified	8	0	0	0	0	1	2	4.67	22/150	4.67	4.33	4.05	3.71	4.67

Credits E	arned	Cum. GP/	4	Expected	Grades	Reasons		Туре		Majors	
00-27	3	0.00-0.99	2	А	5	Required for Majors	11	Graduate	7	Major	0
28-55	0	1.00-1.99	0	В	5						
56-83	0	2.00-2.99	0	С	1	General	0	Under-grad	4	Non-major	11
84-150	0	3.00-3.49	0	D	0						
Grad.	7	3.50-4.00	0	F	0	Electives	0	**** - Means the	ere are not	enough responses	
				Р	0			to be significant			
				I	0	Other	0				
				?	0						

Course-Section:	PSYC 615 1			Term	ı - Fal	<mark>l 201</mark>	1						Enro	lment:	11
Title:	Meth Appl Behav An							9				Q	uestion	naires:	9
Instructor:	Kahng,Sungwoo														
					Fre	quen	cies		In	structor	Course	Org	UMBC	Level	Sect
	Questions	NR	NA	1	2	3	4	5	Mean	Rank	Mean	Mean	Mean	Mean	Mean
	General		-				-								
1. Did you gain new insi	ghts,skills from this course	1	0	0	0	2	3	3	4.13	1041/1520	4.13	4.41	4.31	4.39	4.13
2. Did the instructor mal	ke clear the expected goals	1	0	0	0	3	2	3	4.00	1086/1520	4.00	4.33	4.27	4.28	4.00
3. Did the exam question	ns reflect the expected goals	1	0	0	1	2	1	4	4.00	974/1291	4.00	4.31	4.33	4.38	4.00
4. Did other evaluations	reflect the expected goals	1	0	0	0	1	3	4	4.38	669/1483	4.38	4.24	4.23	4.25	4.38
5. Did assigned readings	contribute to what you learned	1	0	0	0	1	2	5	4.50	362/1417	4.50	4.27	4.08	4.13	4.50
6. Did written assignmer	nts contribute to what you learned	1	0	0	0	2	2	4	4.25	656/1405	4.25	4.12	4.12	4.24	4.25
7. Was the grading syste	em clearly explained	1	0	0	0	1	1	6	4.63	311/1504	4.63	4.33	4.16	4.21	4.63
8. How many times was	class cancelled	1	0	0	0	0	0	8	5.00	1/1519	5.00	4.71	4.70	4.77	5.00
9. How would you grade	the overall teaching effectiveness	3	0	0	0	0	2	4	4.67	217/1495	4.67	4.09	4.11	4.20	4.67
	Lecture														
1. Were the instructor's	lectures well prepared	1	0	0	1	1	4	2	3.88	1296/1459	3.88	4.50	4.47	4.48	3.88
2. Did the instructor see	m interested in the subject	1	0	0	0	1	2	5	4.50	1195/1460	4.50	4.77	4.74	4.77	4.50
3. Was lecture material	presented and explained clearly	1	0	0	1	1	4	2	3.88	1179/1455	3.88	4.39	4.32	4.31	3.88
4. Did the lectures contr	ibute to what you learned	1	0	1	0	0	1	6	4.38	821/1456	4.38	4.38	4.34	4.32	4.38
5. Did audiovisual techni	iques enhance your understanding	2	0	1	1	1	2	2	3.43	1096/1316	3.43	4.14	4.03	3.86	3.43
	Discussion														
1. Did class discussions	contribute to what you learned	2	0	0	0	2	2	3	4.14	708/1243	4.14	4.15	4.17	4.23	4.14
2. Were all students acti	vely encouraged to participate	2	0	0	0	0	4	3	4.43	645/1241	4.43	4.28	4.33	4.39	4.43
3. Did the instructor enc	ourage fair and open discussion	2	0	0	0	0	2	5	4.71	454/1236	4.71	4.37	4.40	4.47	4.71
4. Were special techniqu	ies successful	2	2	0	0	2	3	0	3.60	679/889	3.60	4.01	4.02	4.06	3.60

Course-Section:	PSYC 615 1			Term	ı - Fal	<mark>l 201</mark> :	1						Enro	llment:	11
Title:	Meth Appl Behav An											Q	uestion	naires:	9
Instructor:	Kahng,Sungwoo														
					Fre	quen	cies		Ins	structor	Course	Org	UMBC	Level	Sect
	Questions	NR	NA	1	2	3	4	5	Mean	Rank	Mean	Mean	Mean	Mean	Mean
	Laboratory														
3. Were necessary mater	ials available for lab activities	8	0	0	0	0	0	1	5.00	****/160	****	4.60	4.45	3.91	****
4. Did the lab instructor p	d the lab instructor provide assistance				0	0	1	0	4.00	****/158	****	4.43	4.36	3.59	****
5. Were requirements for	r lab reports clearly specified	8	0	0	0	0	1	0	4.00	****/150	****	4.33	4.05	3.71	****
	Seminar														
1. Were assigned topics	relevant to the announced theme	7	1	0	0	0	0	1	5.00	****/67	****	4.80	4.60	4.62	****
2. Was the instructor ava	ilable for individual attention	8	0	0	0	0	0	1	5.00	****/66	****	4.19	4.55	4.62	****
3. Did research projects of	contribute to what you learned	8	0	0	0	0	0	1	5.00	****/62	****	4.77	4.54	4.59	****
4. Did presentations cont	ribute to what you learned	8	0	0	0	0	1	0	4.00	****/68	****	4.64	4.59	4.62	****
5. Were criteria for gradi	ng made clear	8	0	0	0	0	0	1	5.00	****/66	****	4.03	4.20	4.26	****

Credits Ea	arned	Cum. GP/	4	Expected	Grades	Reasons		Туре		Majors	
00-27	0	0.00-0.99	0	А	5	Required for Majors	6	Graduate	2	Major	0
28-55	0	1.00-1.99	0	В	1						
56-83	0	2.00-2.99	0	С	0	General	0	Under-grad	7	Non-major	9
84-150	0	3.00-3.49	0	D	0						
Grad.	2	3.50-4.00	0	F	0	Electives	0	**** - Means the	ere are not	enough responses	
				Р	0			to be significant			
				Ι	0	Other	0				
				?	3						

Course-Section: PSYC 620 1			Term	ı - Fal	<mark>l 201</mark>	1						Enro	llment:	10
Title: Methods Of Assessment I											Q	uestion	naires:	10
Instructor: Schiffman,Jason														
				Fre	quen	cies		In	structor	Course	Org	UMBC	Level	Sect
Questions	NR	NA	1	2	3	4	5	Mean	Rank	Mean	Mean	Mean	Mean	Mean
General		-		-			-							
1. Did you gain new insights, skills from this course	0	0	0	0	1	3	6	4.50	607/1520	4.50	4.41	4.31	4.39	4.50
2. Did the instructor make clear the expected goals	0	0	0	0	0	5	5	4.50	584/1520	4.50	4.33	4.27	4.28	4.50
3. Did the exam questions reflect the expected goals	0	4	0	2	0	1	3	3.83	1064/1291	3.83	4.31	4.33	4.38	3.83
4. Did other evaluations reflect the expected goals	0	0	0	1	0	4	5	4.30	747/1483	4.30	4.24	4.23	4.25	4.30
5. Did assigned readings contribute to what you learned	0	0	0	0	2	2	6	4.40	473/1417	4.40	4.27	4.08	4.13	4.40
6. Did written assignments contribute to what you learned	0	0	0	0	0	6	4	4.40	506/1405	4.40	4.12	4.12	4.24	4.40
7. Was the grading system clearly explained	0	0	0	0	3	3	4	4.10	916/1504	4.10	4.33	4.16	4.21	4.10
8. How many times was class cancelled	0	0	0	0	0	0	10	5.00	1/1519	5.00	4.71	4.70	4.77	5.00
9. How would you grade the overall teaching effectiveness	3	0	0	0	0	2	5	4.71	181/1495	4.71	4.09	4.11	4.20	4.71
Lecture														
1. Were the instructor's lectures well prepared	0	0	0	0	0	1	9	4.90	199/1459	4.90	4.50	4.47	4.48	4.90
2. Did the instructor seem interested in the subject	0	0	0	0	0	0	10	5.00	1/1460	5.00	4.77	4.74	4.77	5.00
3. Was lecture material presented and explained clearly	0	0	0	0	0	1	9	4.90	163/1455	4.90	4.39	4.32	4.31	4.90
4. Did the lectures contribute to what you learned	0	0	0	0	1	1	8	4.70	453/1456	4.70	4.38	4.34	4.32	4.70
5. Did audiovisual techniques enhance your understanding	0	0	0	0	2	3	5	4.30	489/1316	4.30	4.14	4.03	3.86	4.30
Discussion														
1. Did class discussions contribute to what you learned	0	0	0	0	0	2	8	4.80	200/1243	4.80	4.15	4.17	4.23	4.80
2. Were all students actively encouraged to participate	0	0	0	0	0	2	8	4.80	273/1241	4.80	4.28	4.33	4.39	4.80
3. Did the instructor encourage fair and open discussion	0	0	0	0	0	0	10	5.00	1/1236	5.00	4.37	4.40	4.47	5.00

Course-Section:	PSYC 620 1			Term	- Fall	201	L						Enro	llment:	10
Title:	Methods Of Assessment I							,				Q	uestion	naires:	10
Instructor:	Schiffman,Jason														
					Fre	quene	cies		Ins	structor	Course	Org	UMBC	Level	Sect
	Questions	NR	NA	1	2	3	4	5	Mean	Rank	Mean	Mean	Mean	Mean	Mean
	Discussion														
4. Were special techniqu	es successful	0	0	0	0	0	2	8	4.80	91/889	4.80	4.01	4.02	4.06	4.80

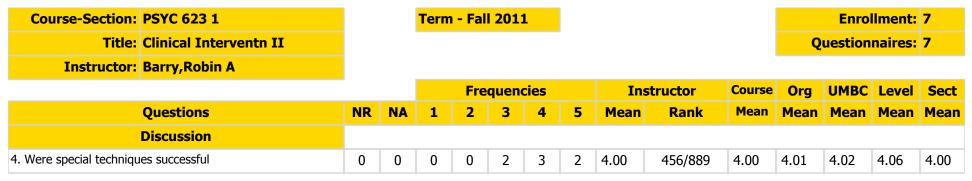
Credits E	arned	Cum. GP/	4	Expected	Grades	Reasons		Туре		Majors	
00-27	3	0.00-0.99	1	А	9	Required for Majors	9	Graduate	6	Major	0
28-55	0	1.00-1.99	0	В	1						
56-83	0	2.00-2.99	0	С	0	General	0	Under-grad	4	Non-major	10
84-150	0	3.00-3.49	0	D	0						
Grad.	6	3.50-4.00	0	F	0	Electives	1	**** - Means the	ere are not	enough responses	
				Р	0			to be significant	t		
				I	0	Other	0				
				?	0						

Course-Section: PSYC 621 01			Term	- Fal	<mark> 201</mark> :	1						Enro	lment:	5
Title: Methods Of Assessment II											Q	uestion	naires:	5
Instructor: O'Connor,David														
				Fre	quen	cies		Ins	structor	Course	Org	UMBC	Level	Sect
Questions	NR	NA	1	2	3	4	5	Mean	Rank	Mean	Mean	Mean	Mean	Mean
General														
1. Did you gain new insights, skills from this course	0	0	0	0	0	1	4	4.80	230/1520	4.80	4.41	4.31	4.39	4.80
2. Did the instructor make clear the expected goals	0	0	0	0	0	1	4	4.80	192/1520	4.80	4.33	4.27	4.28	4.80
3. Did the exam questions reflect the expected goals	0	4	0	0	0	0	1	5.00	****/1291	****	4.31	4.33	4.38	****
4. Did other evaluations reflect the expected goals	0	0	0	0	0	0	5	5.00	1/1483	5.00	4.24	4.23	4.25	5.00
5. Did assigned readings contribute to what you learned	0	0	0	0	1	4	0	3.80	1010/1417	3.80	4.27	4.08	4.13	3.80
6. Did written assignments contribute to what you learned	0	0	0	0	0	2	3	4.60	283/1405	4.60	4.12	4.12	4.24	4.60
7. Was the grading system clearly explained	0	0	0	0	0	1	4	4.80	148/1504	4.80	4.33	4.16	4.21	4.80
8. How many times was class cancelled	0	0	0	0	0	3	2	4.40	1214/1519	4.40	4.71	4.70	4.77	4.40
9. How would you grade the overall teaching effectiveness	0	0	0	0	0	0	5	5.00	1/1495	5.00	4.09	4.11	4.20	5.00
Lecture														
1. Were the instructor's lectures well prepared	0	0	0	0	1	3	1	4.00	1230/1459	4.00	4.50	4.47	4.48	4.00
2. Did the instructor seem interested in the subject	0	0	0	0	0	0	5	5.00	1/1460	5.00	4.77	4.74	4.77	5.00
3. Was lecture material presented and explained clearly	0	0	0	0	0	2	3	4.60	525/1455	4.60	4.39	4.32	4.31	4.60
4. Did the lectures contribute to what you learned	0	0	0	0	1	1	3	4.40	788/1456	4.40	4.38	4.34	4.32	4.40
5. Did audiovisual techniques enhance your understanding	0	1	0	0	1	3	0	3.75	927/1316	3.75	4.14	4.03	3.86	3.75
Discussion						-	-	-						
1. Did class discussions contribute to what you learned	1	0	0	0	0	1	3	4.75	235/1243	4.75	4.15	4.17	4.23	4.75
2. Were all students actively encouraged to participate	1	0	0	0	0	0	4	5.00	1/1241	5.00	4.28	4.33	4.39	5.00
3. Did the instructor encourage fair and open discussion	1	0	0	0	0	0	4	5.00	1/1236	5.00	4.37	4.40	4.47	5.00

Course-Section:	PSYC 621 01			Term	- Fal	<mark>l 201</mark> :	1						Enro	llment:	5
Title:	Methods Of Assessment II											Q	uestion	naires:	5
Instructor:	O'Connor,David														
					Fre	quen	cies		Ins	tructor	Course	Org	UMBC	Level	Sect
	Questions	NR	NA	1	2	3	4	5	Mean	Rank	Mean	Mean	Mean	Mean	Mean
	Discussion														
4. Were special technique	es successful	1	1	0	0	1	1	1	4.00	456/889	4.00	4.01	4.02	4.06	4.00

Credits Ea	arned	Cum. GP/	4	Expected	Grades	Reasons		Туре		Majors	
00-27	2	0.00-0.99	0	А	4	Required for Majors	5	Graduate	2	Major	0
28-55	0	1.00-1.99	0	В	1						
56-83	0	2.00-2.99	0	С	0	General	0	Under-grad	3	Non-major	5
84-150	0	3.00-3.49	0	D	0						
Grad.	2	3.50-4.00	2	F	0	Electives	0	**** - Means the	ere are not	enough responses	
				Р	0			to be significant			
				Ι	0	Other	0				
				?	0						

Course-Section: PSYC 623 1			Term	ı - Fal	<mark>l 201</mark> :	1						Enro	llment:	7
Title: Clinical Interventn II											Q	uestion	naires:	7
Instructor: Barry,Robin A														
				Fre	quen	cies		In	structor	Course	Org	UMBC	Level	Sect
Questions	NR	NA	1	2	3	4	5	Mean	Rank	Mean	Mean	Mean	Mean	Mean
General														
1. Did you gain new insights, skills from this course	0	0	0	0	2	3	2	4.00	1118/1520	4.00	4.41	4.31	4.39	4.00
2. Did the instructor make clear the expected goals	0	0	0	0	1	4	2	4.14	989/1520	4.14	4.33	4.27	4.28	4.14
3. Did the exam questions reflect the expected goals	0	0	0	0	0	4	3	4.43	666/1291	4.43	4.31	4.33	4.38	4.43
4. Did other evaluations reflect the expected goals	0	1	0	0	1	4	1	4.00	1010/1483	4.00	4.24	4.23	4.25	4.00
5. Did assigned readings contribute to what you learn	ned 0	0	0	0	2	1	4	4.29	587/1417	4.29	4.27	4.08	4.13	4.29
6. Did written assignments contribute to what you le	arned 1	0	0	0	2	1	3	4.17	742/1405	4.17	4.12	4.12	4.24	4.17
7. Was the grading system clearly explained	0	0	0	0	1	4	2	4.14	870/1504	4.14	4.33	4.16	4.21	4.14
8. How many times was class cancelled	0	0	0	0	0	0	7	5.00	1/1519	5.00	4.71	4.70	4.77	5.00
9. How would you grade the overall teaching effective	eness 1	0	0	0	1	4	1	4.00	891/1495	4.00	4.09	4.11	4.20	4.00
Lecture														
1. Were the instructor's lectures well prepared	0	0	0	0	2	4	1	3.86	1304/1459	3.86	4.50	4.47	4.48	3.86
2. Did the instructor seem interested in the subject	0	0	0	0	0	3	4	4.57	1142/1460	4.57	4.77	4.74	4.77	4.57
3. Was lecture material presented and explained clea	rly 0	0	0	0	1	4	2	4.14	1002/1455	4.14	4.39	4.32	4.31	4.14
4. Did the lectures contribute to what you learned	0	0	0	1	2	3	1	3.57	1293/1456	3.57	4.38	4.34	4.32	3.57
5. Did audiovisual techniques enhance your understa	nding 0	0	0	0	1	3	3	4.29	508/1316	4.29	4.14	4.03	3.86	4.29
Discussion						-	-					_	-	
1. Did class discussions contribute to what you learned	ed 0	0	0	0	1	3	3	4.29	603/1243	4.29	4.15	4.17	4.23	4.29
2. Were all students actively encouraged to participa	te O	0	0	0	1	1	5	4.57	502/1241	4.57	4.28	4.33	4.39	4.57
3. Did the instructor encourage fair and open discuss	ion 0	0	0	0	1	1	5	4.57	589/1236	4.57	4.37	4.40	4.47	4.57



Credits Ea	arned	Cum. GP/	4	Expected	Grades	Reasons		Туре		Majors	
00-27	2	0.00-0.99	0	А	6	Required for Majors	5	Graduate	2	Major	0
28-55	0	1.00-1.99	0	В	0						
56-83	0	2.00-2.99	0	С	0	General	0	Under-grad	5	Non-major	7
84-150	0	3.00-3.49	0	D	0						
Grad.	2	3.50-4.00	3	F	0	Electives	0	**** - Means the	ere are not	enough responses	
				Р	0			to be significant			
				Ι	0	Other	0				
				?	1						

Course-Section:	PSYC 635 01			Term	ı - Fal	<mark>l 201</mark>	1						Enro	llment:	18
Title:	Community Psychology											Q	uestion	naires:	16
Instructor:	Maton,Kenneth														
					Fre	quen	cies		In	structor	Course	Org	UMBC	Level	Sect
	Questions	NR	NA	1	2	3	4	5	Mean	Rank	Mean	Mean	Mean	Mean	Mean
	General														
1. Did you gain new insi	ghts,skills from this course	0	0	1	0	1	6	8	4.25	924/1520	4.25	4.41	4.31	4.39	4.25
2. Did the instructor mal	ke clear the expected goals	0	0	0	0	5	8	3	3.88	1206/1520	3.88	4.33	4.27	4.28	3.88
3. Did the exam question	ns reflect the expected goals	1	13	0	0	0	0	2	5.00	****/1291	****	4.31	4.33	4.38	****
4. Did other evaluations	reflect the expected goals	0	0	0	0	7	5	4	3.81	1177/1483	3.81	4.24	4.23	4.25	3.81
5. Did assigned readings	contribute to what you learned	0	0	0	0	2	4	10	4.50	362/1417	4.50	4.27	4.08	4.13	4.50
6. Did written assignmer	nts contribute to what you learned	0	0	0	0	4	9	3	3.94	925/1405	3.94	4.12	4.12	4.24	3.94
7. Was the grading syste	em clearly explained	0	0	0	1	4	6	5	3.94	1070/1504	3.94	4.33	4.16	4.21	3.94
8. How many times was	class cancelled	0	0	0	0	0	0	16	5.00	1/1519	5.00	4.71	4.70	4.77	5.00
9. How would you grade	the overall teaching effectiveness	0	0	0	0	2	8	6	4.25	661/1495	4.25	4.09	4.11	4.20	4.25
	Lecture														
1. Were the instructor's	lectures well prepared	1	0	0	0	0	6	9	4.60	712/1459	4.60	4.50	4.47	4.48	4.60
2. Did the instructor see	m interested in the subject	2	0	0	0	0	0	14	5.00	1/1460	5.00	4.77	4.74	4.77	5.00
3. Was lecture material	presented and explained clearly	1	0	0	0	1	3	11	4.67	450/1455	4.67	4.39	4.32	4.31	4.67
4. Did the lectures contr	ibute to what you learned	1	0	0	1	0	3	11	4.60	579/1456	4.60	4.38	4.34	4.32	4.60
5. Did audiovisual techni	iques enhance your understanding	1	13	0	0	1	0	1	4.00	****/1316	****	4.14	4.03	3.86	****
	Discussion		_	-	-	-		-				_			
1. Did class discussions	contribute to what you learned	0	0	0	0	2	5	9	4.44	482/1243	4.44	4.15	4.17	4.23	4.44
2. Were all students acti	vely encouraged to participate	0	0	0	1	0	2	13	4.69	395/1241	4.69	4.28	4.33	4.39	4.69
3. Did the instructor enc	ourage fair and open discussion	0	0	0	0	1	3	12	4.69	486/1236	4.69	4.37	4.40	4.47	4.69
4. Were special techniqu	ies successful	0	0	0	1	3	6	6	4.06	436/889	4.06	4.01	4.02	4.06	4.06

Course-Section:	PSYC 635 01			Term	ı - Fal	l 201	L						Enro	llment:	18
Title:	Community Psychology							2				Q	uestion	naires:	16
Instructor:	Maton,Kenneth														
					Fre	quen	cies		Ins	tructor	Course	Org	UMBC	Level	Sect
	Questions	NR	NA	1	2	3	4	5	Mean	Rank	Mean	Mean	Mean	Mean	Mean
	Seminar														
1. Were assigned topics	relevant to the announced theme	2	0	0	0	1	3	10	4.64	43/67	4.64	4.80	4.60	4.62	4.64
2. Was the instructor ava	ailable for individual attention	2	0	0	0	0	6	8	4.57	40/66	4.57	4.19	4.55	4.62	4.57
3. Did research projects	contribute to what you learned	2	0	0	0	0	7	7	4.50	42/62	4.50	4.77	4.54	4.59	4.50
4. Did presentations con	tribute to what you learned	2	0	0	1	3	4	6	4.07	56/68	4.07	4.64	4.59	4.62	4.07
5. Were criteria for grad	ing made clear	2	0	0	1	2	6	5	4.07	36/66	4.07	4.03	4.20	4.26	4.07

Credits E	Earned	Cum. GP/	4	Expected	Grades	Reasons		Туре		Majors	
00-27	3	0.00-0.99	2	А	4	Required for Majors	11	Graduate	10	Major	0
28-55	0	1.00-1.99	0	В	11						
56-83	0	2.00-2.99	0	С	0	General	1	Under-grad	6	Non-major	16
84-150	0	3.00-3.49	2	D	0						
Grad.	10	3.50-4.00	4	F	0	Electives	4	**** - Means the	ere are not	enough responses	
				Р	0			to be significan	t		
				I	0	Other	0				
				?	1						

Course-Section: PSYC 653 01			Term	ı - Fal	<mark>l 201</mark>	1						Enro	llment:	8
Title: Cultural Hum Devel											Q	uestion	naires:	7
Instructor: Cheah,Charissa														
				Fre	quen	cies		Ins	structor	Course	Org	UMBC	Level	Sect
Questions	NR	NA	1	2	3	4	5	Mean	Rank	Mean	Mean	Mean	Mean	Mean
General														
1. Did you gain new insights, skills from this course	0	0	0	0	0	2	5	4.71	335/1520	4.71	4.41	4.31	4.39	4.71
2. Did the instructor make clear the expected goals	0	0	0	0	0	3	4	4.57	485/1520	4.57	4.33	4.27	4.28	4.57
3. Did the exam questions reflect the expected goals	0	5	0	0	0	2	0	4.00	974/1291	4.00	4.31	4.33	4.38	4.00
4. Did other evaluations reflect the expected goals	0	0	0	1	1	3	2	3.86	1153/1483	3.86	4.24	4.23	4.25	3.86
5. Did assigned readings contribute to what you learned	0	0	0	0	0	2	5	4.71	186/1417	4.71	4.27	4.08	4.13	4.71
6. Did written assignments contribute to what you learned	d 0	0	0	0	1	2	4	4.43	481/1405	4.43	4.12	4.12	4.24	4.43
7. Was the grading system clearly explained	0	0	0	0	1	3	3	4.29	715/1504	4.29	4.33	4.16	4.21	4.29
8. How many times was class cancelled	0	0	0	0	0	2	5	4.71	899/1519	4.71	4.71	4.70	4.77	4.71
9. How would you grade the overall teaching effectiveness	s O	0	0	0	0	4	3	4.43	457/1495	4.43	4.09	4.11	4.20	4.43
Lecture														
1. Were the instructor's lectures well prepared	0	0	0	1	1	0	5	4.29	1070/1459	4.29	4.50	4.47	4.48	4.29
2. Did the instructor seem interested in the subject	0	0	0	0	0	0	7	5.00	1/1460	5.00	4.77	4.74	4.77	5.00
3. Was lecture material presented and explained clearly	0	0	0	0	0	3	4	4.57	558/1455	4.57	4.39	4.32	4.31	4.57
4. Did the lectures contribute to what you learned	0	0	0	1	0	2	4	4.29	918/1456	4.29	4.38	4.34	4.32	4.29
5. Did audiovisual techniques enhance your understandin	g 0	1	1	0	0	0	5	4.33	462/1316	4.33	4.14	4.03	3.86	4.33
Discussion					-									-
1. Did class discussions contribute to what you learned	0	0	0	0	1	2	4	4.43	493/1243	4.43	4.15	4.17	4.23	4.43
2. Were all students actively encouraged to participate	0	0	0	1	0	0	6	4.57	502/1241	4.57	4.28	4.33	4.39	4.57
3. Did the instructor encourage fair and open discussion	0	0	0	0	0	0	7	5.00	1/1236	5.00	4.37	4.40	4.47	5.00

Course-Section:	PSYC 653 01			Term	- Fall	201	L						Enro	llment:	8
Title:	Cultural Hum Devel											Q	uestion	naires:	7
Instructor:	Cheah,Charissa														
					Fre	queno	cies		Ins	tructor	Course	Org	UMBC	Level	Sect
	Questions	NR	NA	1	2	3	4	5	Mean	Rank	Mean	Mean	Mean	Mean	Mean
	Discussion														
4. Were special technique	les successful	0	4	0	0	1	1	1	4.00	456/889	4.00	4.01	4.02	4.06	4.00

Credits Ea	arned	Cum. GP/	4	Expected	Grades	Reasons		Туре		Majors	
00-27	0	0.00-0.99	2	А	3	Required for Majors	4	Graduate	5	Major	0
28-55	0	1.00-1.99	0	В	3						
56-83	0	2.00-2.99	0	С	0	General	0	Under-grad	2	Non-major	7
84-150	0	3.00-3.49	0	D	0						
Grad.	5	3.50-4.00	1	F	0	Electives	3	**** - Means the	ere are not	enough responses	
				Р	0			to be significant			
				I	0	Other	0				
				?	1						

Course-Section:	PSYC 655 01			Term	ı - Fal	<mark>l 201</mark>	1						Enro	llment:	11
Title:	Adv Top A Behav An											Q	uestion	naires:	11
Instructor:	Deleon,Iser G														
					Fre	quen	cies		In	structor	Course	Org	UMBC	Level	Sect
	Questions	NR	NA	1	2	3	4	5	Mean	Rank	Mean	Mean	Mean	Mean	Mean
	General														
1. Did you gain new insig	ghts,skills from this course	0	0	0	0	0	1	10	4.91	140/1520	4.91	4.41	4.31	4.39	4.91
2. Did the instructor make	ke clear the expected goals	0	0	0	0	0	2	9	4.82	184/1520	4.82	4.33	4.27	4.28	4.82
3. Did the exam question	ns reflect the expected goals	0	10	0	0	0	0	1	5.00	****/1291	****	4.31	4.33	4.38	****
4. Did other evaluations	reflect the expected goals	0	2	0	0	0	2	7	4.78	201/1483	4.78	4.24	4.23	4.25	4.78
5. Did assigned readings	contribute to what you learned	0	0	0	0	0	3	8	4.73	179/1417	4.73	4.27	4.08	4.13	4.73
6. Did written assignmer	nts contribute to what you learned	0	0	0	0	0	6	5	4.45	445/1405	4.45	4.12	4.12	4.24	4.45
7. Was the grading syste	em clearly explained	0	1	0	0	0	3	7	4.70	233/1504	4.70	4.33	4.16	4.21	4.70
8. How many times was	class cancelled	0	0	0	0	0	11	0	4.00	1435/1519	4.00	4.71	4.70	4.77	4.00
9. How would you grade	the overall teaching effectiveness	2	1	0	0	0	3	5	4.63	247/1495	4.63	4.09	4.11	4.20	4.63
	Lecture														
1. Were the instructor's	lectures well prepared	8	0	0	0	0	1	2	4.67	616/1459	4.67	4.50	4.47	4.48	4.67
2. Did the instructor see	m interested in the subject	9	0	0	0	0	0	2	5.00	****/1460	****	4.77	4.74	4.77	****
3. Was lecture material p	presented and explained clearly	9	0	0	0	0	1	1	4.50	****/1455	****	4.39	4.32	4.31	****
4. Did the lectures contri	ibute to what you learned	9	0	0	0	0	0	2	5.00	****/1456	****	4.38	4.34	4.32	****
5. Did audiovisual techni	ques enhance your understanding	9	0	0	0	0	2	0	4.00	****/1316	****	4.14	4.03	3.86	****
	Discussion														
1. Did class discussions of	contribute to what you learned	0	0	0	0	0	1	10	4.91	128/1243	4.91	4.15	4.17	4.23	4.91
2. Were all students acti	vely encouraged to participate	0	0	0	0	0	2	9	4.82	262/1241	4.82	4.28	4.33	4.39	4.82
3. Did the instructor enc	ourage fair and open discussion	0	0	0	0	0	0	11	5.00	1/1236	5.00	4.37	4.40	4.47	5.00

Course-Section:	PSYC 655 01			Term	- Fall	201	L						Enro	llment:	11
Title:	Adv Top A Behav An											Q	uestion	naires:	11
Instructor:	Deleon, Iser G														
					Fre	quene	cies		Ins	tructor	Course	Org	UMBC	Level	Sect
	Questions	NR	NA	1	2	3	4	5	Mean	Rank	Mean	Mean	Mean	Mean	Mean
	Discussion														
4. Were special technique	es successful	0	3	0	0	1	1	6	4.63	150/889	4.63	4.01	4.02	4.06	4.63

Credits Ea	arned	Cum. GP/	4	Expected	Grades	Reasons		Туре		Majors	
00-27	0	0.00-0.99	0	А	10	Required for Majors	11	Graduate	7	Major	9
28-55	0	1.00-1.99	0	В	0						
56-83	0	2.00-2.99	0	С	0	General	0	Under-grad	4	Non-major	2
84-150	0	3.00-3.49	0	D	0						
Grad.	7	3.50-4.00	5	F	0	Electives	0	**** - Means the	ere are not	enough responses	
				Р	0			to be significant			
				I	0	Other	0				
				?	1						

Course-Section: PSYC 670 1			Term	ı - Fal	<mark>l 201</mark>	1						Enro	lment:	24
Title: I/O Psychology											Q	uestion	naires:	24
Instructor: Rosen,Theodore														
				Fre	quen	cies		In	structor	Course	Org	UMBC	Level	Sect
Questions	NR	NA	1	2	3	4	5	Mean	Rank	Mean	Mean	Mean	Mean	Mean
General														
1. Did you gain new insights, skills from this course	1	0	0	3	3	5	12	4.13	1033/1520	4.13	4.41	4.31	4.39	4.13
2. Did the instructor make clear the expected goals	1	0	0	2	3	9	9	4.09	1034/1520	4.09	4.33	4.27	4.28	4.09
3. Did the exam questions reflect the expected goals	1	0	0	3	2	13	5	3.87	1051/1291	3.87	4.31	4.33	4.38	3.87
4. Did other evaluations reflect the expected goals	1	0	1	1	3	12	6	3.91	1112/1483	3.91	4.24	4.23	4.25	3.91
5. Did assigned readings contribute to what you learned	1	0	2	1	3	5	12	4.04	779/1417	4.04	4.27	4.08	4.13	4.04
6. Did written assignments contribute to what you learned	1	0	0	1	2	13	7	4.13	767/1405	4.13	4.12	4.12	4.24	4.13
7. Was the grading system clearly explained	1	0	0	1	2	8	12	4.35	644/1504	4.35	4.33	4.16	4.21	4.35
8. How many times was class cancelled	1	0	0	0	0	2	21	4.91	532/1519	4.91	4.71	4.70	4.77	4.91
9. How would you grade the overall teaching effectiveness	4	1	0	0	5	8	6	4.05	856/1495	4.05	4.09	4.11	4.20	4.05
Lecture														
1. Were the instructor's lectures well prepared	1	0	0	1	3	9	10	4.22	1124/1459	4.22	4.50	4.47	4.48	4.22
2. Did the instructor seem interested in the subject	1	0	0	0	2	2	19	4.74	942/1460	4.74	4.77	4.74	4.77	4.74
3. Was lecture material presented and explained clearly	1	0	0	1	5	5	12	4.22	955/1455	4.22	4.39	4.32	4.31	4.22
4. Did the lectures contribute to what you learned	1	0	1	3	2	5	12	4.04	1077/1456	4.04	4.38	4.34	4.32	4.04
5. Did audiovisual techniques enhance your understanding	1	1	0	2	3	8	9	4.09	674/1316	4.09	4.14	4.03	3.86	4.09
Discussion						-				-				
1. Did class discussions contribute to what you learned	1	0	1	0	1	6	15	4.48	438/1243	4.48	4.15	4.17	4.23	4.48
2. Were all students actively encouraged to participate	1	0	0	1	2	4	16	4.52	546/1241	4.52	4.28	4.33	4.39	4.52
3. Did the instructor encourage fair and open discussion	1	0	0	0	0	5	18	4.78	366/1236	4.78	4.37	4.40	4.47	4.78

Course-Section:	PSYC 670 1			Term	- Fal	l 201	L						Enro	liment:	24
Title:	I/O Psychology											Q	uestion	naires:	24
Instructor:	Rosen, Theodore														
					Fre	quene	cies		Ins	tructor	Course	Org	UMBC	Level	Sect
	Questions	NR	NA	1	2	3	4	5	Mean	Rank	Mean	Mean	Mean	Mean	Mean
	Discussion														
4. Were special technique	es successful	1	1	1	0	0	6	15	4.55	174/889	4.55	4.01	4.02	4.06	4.55

Credits E	arned	Cum. GP/	4	Expected	Grades	Reasons		Туре		Majors	
00-27	3	0.00-0.99	1	А	18	Required for Majors	19	Graduate	7	Major	19
28-55	0	1.00-1.99	0	В	2						
56-83	0	2.00-2.99	0	С	0	General	0	Under-grad	17	Non-major	5
84-150	0	3.00-3.49	0	D	0						
Grad.	7	3.50-4.00	2	F	0	Electives	0	**** - Means the	ere are not	enough responses	
				Р	0			to be significan	t		
				I	0	Other	1				
				?	4						

Course-Section: PSYC 671 01			Term	ı - Fal	l 201	1						Enro	llment:	14
Title: Seminar in Social Psycl	10										Q	uestion	naires:	13
Instructor: Lasson,Elliot D														
				Fre	quen	cies		In	structor	Course	Org	UMBC	Level	Sect
Questions	NR	NA	1	2	3	4	5	Mean	Rank	Mean	Mean	Mean	Mean	Mean
General														
1. Did you gain new insights, skills from this course	3	0	0	1	0	3	6	4.40	755/1520	4.40	4.41	4.31	4.39	4.40
2. Did the instructor make clear the expected goals	2	0	0	0	3	4	4	4.09	1028/1520	4.09	4.33	4.27	4.28	4.09
3. Did the exam questions reflect the expected goals	2	0	0	1	1	1	8	4.45	621/1291	4.45	4.31	4.33	4.38	4.45
4. Did other evaluations reflect the expected goals	2	1	0	1	1	1	7	4.40	636/1483	4.40	4.24	4.23	4.25	4.40
5. Did assigned readings contribute to what you learn	ed 2	0	0	1	0	4	6	4.36	511/1417	4.36	4.27	4.08	4.13	4.36
6. Did written assignments contribute to what you lea	rned 2	0	1	0	2	2	6	4.09	798/1405	4.09	4.12	4.12	4.24	4.09
7. Was the grading system clearly explained	2	0	0	0	1	4	6	4.45	503/1504	4.45	4.33	4.16	4.21	4.45
8. How many times was class cancelled	2	0	0	0	0	3	8	4.73	887/1519	4.73	4.71	4.70	4.77	4.73
9. How would you grade the overall teaching effective	ness 6	2	0	0	3	0	2	3.80	1099/1495	3.80	4.09	4.11	4.20	3.80
Lecture														
1. Were the instructor's lectures well prepared	2	0	0	0	4	2	5	4.09	1195/1459	4.09	4.50	4.47	4.48	4.09
2. Did the instructor seem interested in the subject	2	0	0	0	3	2	6	4.27	1330/1460	4.27	4.77	4.74	4.77	4.27
3. Was lecture material presented and explained clear	ly 2	0	0	1	3	1	6	4.09	1032/1455	4.09	4.39	4.32	4.31	4.09
4. Did the lectures contribute to what you learned	2	0	0	1	2	3	5	4.09	1056/1456	4.09	4.38	4.34	4.32	4.09
5. Did audiovisual techniques enhance your understan	ding 2	3	4	1	2	0	1	2.13	1306/1316	2.13	4.14	4.03	3.86	2.13
Discussion		-			-	-				-				-
1. Did class discussions contribute to what you learned	d 3	0	0	0	1	3	6	4.50	405/1243	4.50	4.15	4.17	4.23	4.50
2. Were all students actively encouraged to participate	e 3	0	0	0	1	1	8	4.70	375/1241	4.70	4.28	4.33	4.39	4.70
3. Did the instructor encourage fair and open discussion	on 3	0	0	0	1	0	9	4.80	341/1236	4.80	4.37	4.40	4.47	4.80

Course-Section:	PSYC 671 01			Term	- Fall	l 201:	L						Enro	llment:	14
Title:	Seminar in Social Psycho											Q	uestion	naires:	13
Instructor:	Lasson,Elliot D														
					Fre	quen	cies		Ins	tructor	Course	Org	UMBC	Level	Sect
	Questions	NR	NA	1	2	3	4	5	Mean	Rank	Mean	Mean	Mean	Mean	Mean
	Discussion														
4. Were special technique	es successful	3	3	0	1	2	0	4	4.00	456/889	4.00	4.01	4.02	4.06	4.00

Credits E	arned	Cum. GP/	4	Expected	Grades	Reasons		Туре		Majors	
00-27	1	0.00-0.99	1	А	9	Required for Majors	8	Graduate	6	Major	8
28-55	0	1.00-1.99	0	В	0						
56-83	0	2.00-2.99	0	С	0	General	0	Under-grad	7	Non-major	5
84-150	0	3.00-3.49	0	D	0						
Grad.	6	3.50-4.00	3	F	0	Electives	1	**** - Means the	ere are not	enough responses	
				Р	0			to be significant			
				I	0	Other	0				
				?	4						

Course-Section:	PSYC 672 01			Term	- Fal	l 201	1						Enro	llment:	28
Title:	Intro to Dat Anlytc Proc											Q	uestion	naires:	20
Instructor:	Griffith,James														
					Fre	quen	cies		In	structor	Course	Org	UMBC	Level	Sect
	Questions	NR	NA	1	2	3	4	5	Mean	Rank	Mean	Mean	Mean	Mean	Mean
	General														
1. Did you gain new insi	ghts,skills from this course	1	0	0	6	4	5	4	3.37	1450/1520	3.37	4.41	4.31	4.39	3.37
2. Did the instructor mal	ke clear the expected goals	1	0	2	5	6	5	1	2.89	1496/1520	2.89	4.33	4.27	4.28	2.89
3. Did the exam question	ns reflect the expected goals	1	0	1	4	6	5	3	3.26	1243/1291	3.26	4.31	4.33	4.38	3.26
4. Did other evaluations	reflect the expected goals	2	0	1	5	6	3	3	3.11	1438/1483	3.11	4.24	4.23	4.25	3.11
5. Did assigned readings	contribute to what you learned	2	0	3	1	6	7	1	3.11	1326/1417	3.11	4.27	4.08	4.13	3.11
6. Did written assignmer	nts contribute to what you learned	2	1	2	3	4	6	2	3.18	1310/1405	3.18	4.12	4.12	4.24	3.18
7. Was the grading system	em clearly explained	1	0	1	4	5	1	8	3.58	1299/1504	3.58	4.33	4.16	4.21	3.58
8. How many times was	class cancelled	1	0	0	0	0	5	14	4.74	875/1519	4.74	4.71	4.70	4.77	4.74
9. How would you grade	the overall teaching effectiveness	6	1	0	1	6	4	2	3.54	1275/1495	3.54	4.09	4.11	4.20	3.54
	Lecture														
1. Were the instructor's	lectures well prepared	2	0	1	1	7	3	6	3.67	1361/1459	3.67	4.50	4.47	4.48	3.67
2. Did the instructor see	m interested in the subject	1	0	0	0	1	2	16	4.79	845/1460	4.79	4.77	4.74	4.77	4.79
3. Was lecture material	presented and explained clearly	2	0	2	5	6	2	3	2.94	1410/1455	2.94	4.39	4.32	4.31	2.94
4. Did the lectures contr	ibute to what you learned	1	0	4	5	2	5	3	2.89	1418/1456	2.89	4.38	4.34	4.32	2.89
5. Did audiovisual techni	iques enhance your understanding	2	3	2	3	5	3	2	3.00	1210/1316	3.00	4.14	4.03	3.86	3.00
	Discussion		-	-			-	-							
1. Did class discussions	contribute to what you learned	2	0	1	5	2	6	4	3.39	1098/1243	3.39	4.15	4.17	4.23	3.39
2. Were all students acti	vely encouraged to participate	2	0	3	3	5	2	5	3.17	1191/1241	3.17	4.28	4.33	4.39	3.17
3. Did the instructor enc	ourage fair and open discussion	2	0	2	1	6	1	8	3.67	1091/1236	3.67	4.37	4.40	4.47	3.67
4. Were special techniqu	ies successful	2	6	1	2	5	1	3	3.25	778/889	3.25	4.01	4.02	4.06	3.25

Course-Section:	PSYC 672 01			Term	ı - Fal	l 201:	L						Enro	llment:	28
Title:	Intro to Dat Anlytc Proc											Q	uestion	naires:	20
Instructor:	Griffith,James														
					Fre	quen	cies		Ins	structor	Course	Org	UMBC	Level	Sect
	Questions	NR	NA	1	2	3	4	5	Mean	Rank	Mean	Mean	Mean	Mean	Mean
	Seminar														
1. Were assigned topics	relevant to the announced theme	19	0	0	0	0	1	0	4.00	****/67	****	4.80	4.60	4.62	****
2. Was the instructor ava	ailable for individual attention	19	0	0	0	0	0	1	5.00	****/66	****	4.19	4.55	4.62	****
3. Did research projects	contribute to what you learned	19	0	0	0	0	1	0	4.00	****/62	****	4.77	4.54	4.59	****
4. Did presentations cont	tribute to what you learned	19	0	0	0	0	1	0	4.00	****/68	****	4.64	4.59	4.62	****
5. Were criteria for gradi	ng made clear	19	0	0	0	0	1	0	4.00	****/66	****	4.03	4.20	4.26	****

Credits E	arned	Cum. GP/	4	Expected	Grades	Reasons		Туре		Majors	
00-27	1	0.00-0.99	1	А	10	Required for Majors	14	Graduate	6	Major	10
28-55	0	1.00-1.99	0	В	4						
56-83	0	2.00-2.99	0	С	0	General	0	Under-grad	14	Non-major	10
84-150	0	3.00-3.49	0	D	0						
Grad.	6	3.50-4.00	3	F	0	Electives	0	**** - Means the	ere are not	enough responses	
				Р	0			to be significan	t		
				I	0	Other	0				
				?	6						

Course-Section: PSYC 742 01			Term	ı - Fal	<mark>l 201</mark>	1						Enro	llment:	7
Title: Sem Child Health Psyc											Q	uestion	naires:	6
Instructor: Dahlquist,Lynnd														
				Fre	quen	cies		In	structor	Course	Org	UMBC	Level	Sect
Questions	NR	NA	1	2	3	4	5	Mean	Rank	Mean	Mean	Mean	Mean	Mean
General														
1. Did you gain new insights, skills from this course	0	0	0	0	0	0	6	5.00	1/1520	5.00	4.41	4.31	4.39	5.00
2. Did the instructor make clear the expected goals	0	0	0	0	0	1	5	4.83	168/1520	4.83	4.33	4.27	4.28	4.83
3. Did the exam questions reflect the expected goals	1	4	0	0	0	0	1	5.00	****/1291	****	4.31	4.33	4.38	****
4. Did other evaluations reflect the expected goals	0	4	0	0	0	0	2	5.00	1/1483	5.00	4.24	4.23	4.25	5.00
5. Did assigned readings contribute to what you learned	0	0	0	0	0	0	6	5.00	1/1417	5.00	4.27	4.08	4.13	5.00
6. Did written assignments contribute to what you learned	0	0	0	0	0	0	6	5.00	1/1405	5.00	4.12	4.12	4.24	5.00
7. Was the grading system clearly explained	0	0	0	0	1	1	4	4.50	437/1504	4.50	4.33	4.16	4.21	4.50
8. How many times was class cancelled	0	0	0	0	0	0	6	5.00	1/1519	5.00	4.71	4.70	4.77	5.00
9. How would you grade the overall teaching effectiveness	2	0	0	0	0	0	4	5.00	1/1495	5.00	4.09	4.11	4.20	5.00
Lecture														
1. Were the instructor's lectures well prepared	1	0	0	0	0	0	5	5.00	1/1459	5.00	4.50	4.47	4.48	5.00
2. Did the instructor seem interested in the subject	1	0	0	0	0	0	5	5.00	1/1460	5.00	4.77	4.74	4.77	5.00
3. Was lecture material presented and explained clearly	1	0	0	0	0	0	5	5.00	1/1455	5.00	4.39	4.32	4.31	5.00
4. Did the lectures contribute to what you learned	1	0	0	0	0	0	5	5.00	1/1456	5.00	4.38	4.34	4.32	5.00
5. Did audiovisual techniques enhance your understanding	1	1	0	0	0	1	3	4.75	145/1316	4.75	4.14	4.03	3.86	4.75
Discussion														
1. Did class discussions contribute to what you learned	0	0	0	0	0	1	5	4.83	178/1243	4.83	4.15	4.17	4.23	4.83
2. Were all students actively encouraged to participate	0	0	0	0	0	1	5	4.83	241/1241	4.83	4.28	4.33	4.39	4.83
3. Did the instructor encourage fair and open discussion	0	0	0	0	0	0	6	5.00	1/1236	5.00	4.37	4.40	4.47	5.00
4. Were special techniques successful	0	1	0	0	0	1	4	4.80	91/889	4.80	4.01	4.02	4.06	4.80

Course-Section: PSYC 742 01				Term	ı - Fal	l 201	L						Enro	llment:	7
Title:	Sem Child Health Psyc											Q	uestion	naires:	6
Instructor:	structor: Dahlquist,Lynnd														
				Fre	quen	cies		Ins	tructor	Course	Org	UMBC	Level	Sect	
	NR	NA	1	2	3	4	5	Mean	Rank	Mean	Mean	Mean	Mean	Mean	
	Seminar														
1. Were assigned topics	1. Were assigned topics relevant to the announced theme			0	0	0	0	5	5.00	1/67	5.00	4.80	4.60	4.62	5.00
2. Was the instructor ava	2. Was the instructor available for individual attention			0	0	1	1	3	4.40	47/66	4.40	4.19	4.55	4.62	4.40
3. Did research projects	3. Did research projects contribute to what you learned		0	0	0	0	1	4	4.80	26/62	4.80	4.77	4.54	4.59	4.80
4. Did presentations contribute to what you learned			0	0	0	0	1	4	4.80	27/68	4.80	4.64	4.59	4.62	4.80
5. Were criteria for grading made clear			0	0	1	0	0	4	4.40	29/66	4.40	4.03	4.20	4.26	4.40

Credits E	arned	Cum. GP/	4	Expected	Grades	Reasons		Туре		Majors	
00-27	0	0.00-0.99	0	А	2	Required for Majors	2	Graduate	1	Major	0
28-55	0	1.00-1.99	0	В	1						
56-83	0	2.00-2.99	0	С	0	General	1	Under-grad	5	Non-major	6
84-150	0	3.00-3.49	0	D	0						
Grad.	1	3.50-4.00	2	F	0	Electives	0	**** - Means the			
				Р	0			to be significant			
				I	0	Other	0				
				?	2						

Course-Section:			Term	ı - Fal	<mark>l 201</mark>	1						Enro	llment:	9	
Title: Interv:Infancy/E Childhd								9				Q	uestion	naires:	6
Instructor:	Hussey-Gardner,														
					Fre	quen	cies		In	structor	Course	Org	UMBC	Level	Sect
	Questions	NR	NA	1	2	3	4	5	Mean	Rank	Mean	Mean	Mean	Mean	Mean
	General														
1. Did you gain new insi	ghts,skills from this course	0	0	0	0	0	1	5	4.83	203/1520	4.83	4.41	4.31	4.39	4.83
2. Did the instructor ma	ke clear the expected goals	0	0	0	0	1	0	5	4.67	360/1520	4.67	4.33	4.27	4.28	4.67
3. Did the exam question	ns reflect the expected goals	0	5	0	0	0	1	0	4.00	****/1291	****	4.31	4.33	4.38	****
4. Did other evaluations	reflect the expected goals	0	0	0	0	0	1	5	4.83	151/1483	4.83	4.24	4.23	4.25	4.83
5. Did assigned readings	s contribute to what you learned	0	0	0	2	3	0	1	3.00	1348/1417	3.00	4.27	4.08	4.13	3.00
6. Did written assignmer	nts contribute to what you learned	0	0	0	0	2	2	2	4.00	843/1405	4.00	4.12	4.12	4.24	4.00
7. Was the grading system	em clearly explained	0	0	0	0	0	2	4	4.67	272/1504	4.67	4.33	4.16	4.21	4.67
8. How many times was	8. How many times was class cancelled				0	0	0	6	5.00	1/1519	5.00	4.71	4.70	4.77	5.00
9. How would you grade	e the overall teaching effectiveness	0	0	0	0	0	3	3	4.50	351/1495	4.50	4.09	4.11	4.20	4.50
	Lecture														
1. Were the instructor's	lectures well prepared	0	0	0	0	0	1	5	4.83	321/1459	4.83	4.50	4.47	4.48	4.83
2. Did the instructor see	m interested in the subject	0	0	0	0	0	0	6	5.00	1/1460	5.00	4.77	4.74	4.77	5.00
3. Was lecture material	presented and explained clearly	0	0	0	0	0	0	6	5.00	1/1455	5.00	4.39	4.32	4.31	5.00
4. Did the lectures contr	ibute to what you learned	0	0	0	0	0	1	5	4.83	280/1456	4.83	4.38	4.34	4.32	4.83
5. Did audiovisual techn	5. Did audiovisual techniques enhance your understanding				1	0	1	4	4.33	462/1316	4.33	4.14	4.03	3.86	4.33
		-		-	-	-								c	
1. Did class discussions contribute to what you learned			0	0	0	1	1	3	4.40	516/1243	4.40	4.15	4.17	4.23	4.40
2. Were all students acti	1	0	0	0	0	0	5	5.00	1/1241	5.00	4.28	4.33	4.39	5.00	
3. Did the instructor enc	ourage fair and open discussion	1	0	0	0	0	0	5	5.00	1/1236	5.00	4.37	4.40	4.47	5.00
4. Were special techniqu	ies successful	1	1	0	0	0	1	3	4.75	105/889	4.75	4.01	4.02	4.06	4.75

Course-Section: PSYC 784 01				Term	- Fal	l 201	1						Enro	llment:	9
Title:	Interv:Infancy/E Childhd							2				Q	uestion	naires:	6
Instructor:	Hussey-Gardner,														
				Fre	quen	cies		Ins	structor	Course	Org	UMBC	Level	Sect	
	NR	NA	1	2	3	4	5	Mean	Rank	Mean	Mean	Mean	Mean	Mean	
	Seminar														
1. Were assigned topics	1. Were assigned topics relevant to the announced theme			0	0	0	1	0	4.00	****/67	****	4.80	4.60	4.62	****
2. Was the instructor ava	2. Was the instructor available for individual attention			0	0	0	0	1	5.00	****/66	****	4.19	4.55	4.62	****
3. Did research projects	3. Did research projects contribute to what you learned			0	0	0	1	0	4.00	****/62	****	4.77	4.54	4.59	****
4. Did presentations contribute to what you learned			0	0	0	0	1	0	4.00	****/68	****	4.64	4.59	4.62	****
5. Were criteria for grading made clear			0	0	0	0	0	1	5.00	****/66	****	4.03	4.20	4.26	****

Credits E	Credits Earned Cum.		Cum. GPA		Grades	Reasons		Туре		Majors		
00-27	0	0.00-0.99	0	А	6	Required for Majors	1	Graduate	3	Major	0	
28-55	0	1.00-1.99	0	В	0							
56-83	0	2.00-2.99	0	С	0	General	0	Under-grad	3	Non-major	6	
84-150	0	3.00-3.49	0	D	0							
Grad.	3	3.50-4.00	3	F	0	Electives	5	**** - Means the	enough responses			
				Р	0			to be significant				
				I	0	Other	0					
				?	0							